Towards a better insight of RDF triples Ontology-guided Storage system abilities

Olivier Curé¹, David Faye^{1,2}, Guillaume Blin¹

 ¹ Université Paris-Est, LIGM - UMR CNRS 8049, France {ocure, gblin}@univ-mlv.fr
 ² Université Gaston Berger de Saint-Louis, LANI, Sénégal dfaye@igm.univ-mlv.fr

Abstract. The vision of the Semantic Web is becoming a reality with billions of RDF triples being distributed over multiple queryable endpoints (e.g. Linked Data). Although there has been a body of work on RDF triples persistent storage, it seems that, considering reasoning dependent queries, the problem of providing an efficient, in terms of performance, scalability and data redundancy, partitioning of the data is still open. In regards to recent data partitioning studies, it seems reasonable to think that data partitioning should be guided considering several directions (e.g. ontology, data, application queries). This paper proposes several contributions: describe an overview of what a roadmap for data partitioning for RDF data efficient and persistent storage should contain, present some preliminary results and analysis on the particular case of ontology-guided (property hierarchy) partitioning and finally introduce a set of semantic query rewriting rules to support querying RDF data needing OWL inferences.

1 Introduction

The generally encountered use of ontologies consists in performing data inferences and validation using a Semantic Web compliant reasoner. The corresponding reasoning mechanism can be used to generate a set of queries executed over the appropriate data sets. For example, this approach was designed in a medical application [4] where inferences on chemical molecules were needed to highlight contra indications, side effects of pharmaceutical products. As mentioned in [4], results of queries with both inference on property (*i.e.* rdf:property) and concept (*i.e.* rdf:class) hierarchies are required by the application as well as by data quality or data exchange external tools.

In regards to large ontologies (e.g. **OpenGalen** or **SNOMED** in the medical domain) and data sets (e.g. Linked Data), providing efficient performances to reasoning dependent queries is an important issue. We believe that to enable efficient response time to such queries, one has to give a special attention to the storage system associated to the triples. In fact, **RDF** is basically a data model and its recommendation does not guide to a preferred storage solution. The related work about **RDF** data management systems can be subdivided into two categories: the ones involving a mapping to a Relational DataBase Management System (RDBMS) and the ones that do not. In this paper, we do not focus on the latter one.

A set of techniques have been proposed for storing RDF data in relational databases. Several research groups think that this is likely the best performing approach for their persistent data store, since a great amount of work has been done on making relational systems efficient, extremely scalable and robust. Efficient storage of RDF data has already been discussed in the literature with different physical organization techniques based on partitioning (cf. Figure 1).

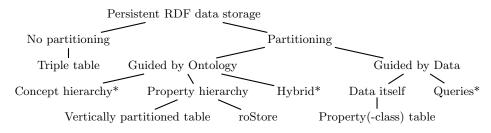


Fig. 1. Physical organization of RDF data based on partitioning. (*) no known study yet.

On one hand, there exists tools such as Sesame [2], Jena [10], Oracle [3] and 3store [6] which rely on a straightforward mapping of RDF into an RDBMS – called *triple table* approach. Each RDF statement of the form (*subject*, *predicate*, *object*) is stored as an entry of one large table with a three-columns schema (*i.e.* a column for each the *subject*, *predicate* and *object*). Indexes are then added for each of the columns in order to make joins less expensive. However, since the collection of triples are stored in one single table, the queries may be very slow to execute. Indeed when the number of triples scales, the table may exceed memory size (inducing costly disk-RAM transfers). Nevertheless, simple *statement-based* queries can be satisfactorily processed by such systems, although they do not represent the most important way of querying RDF data. Still, this storage system scales poorly since complex queries with multiple triple patterns require many self-joins over this single large table as pointed out in [10,9,7].

Whereas this specific approach does not use partitioning at all, on the other hand, some recent research highlighted two efficient main trends depending on the information one uses to guide the partitioning: guided by (1) the underlying ontology or (2) the data itself. Intuitively, one would expect that a well suited data partitioning will induce a better response time to queries (at least SELECT ones). Indeed, data partitioning will allow queries to be made on smaller sets of entries which, given an adapted RDF data clustering, should be faster. The counterpart of this storage system will be some possible worst performance for data updates.

2 The roStore approach

As a first step to an efficient RDF storage road map, we propose an intermediate ontology-guided approach – namely roStore – which lies between the two extremes: triple and vertically partitioned tables. The aim of this approach is to try to analyse the efficiency of a compromise approach where less partitions are used. Intuitively, such physical organization will take benefits of requiring less joins in practical queries and with less risk of unmappable table in memory.

As already mentioned, we believe that there should not be a unique generic solution to RDF storage and that depending on the data itself, the underlying ontology, application queries, better performance may be obtained by considering alternative and several dedicated approaches. The major aim of roStore is to provide some clue of this belief. We will demonstrate that roStore is one of them and may, in specific cases, induce better efficiency. In this context, we consider roStore as one among other interesting physical organizations based on property hierarchy that should be present in the RDF storage road map.

Our storage approach derives from the vertically partitioned one and extends this last by putting back together into a single table data related to a *topproperty* of a property hierarchy. Given a hierarchy, we say that a *predicate* is a top-property if it is only an rdf:subPropertyOf of itself. For each such topproperty P^T , a three-columns table is created by (1) merging all the two-columns tables corresponding to *predicates* being rdf:subPropertyOf P^T and (2) adding a third column indicating from which *predicate* the entry *(subject, object)* was retrieved (cf. Figure 2).

Let us first notice that, providing with this definition, any *predicate* that is not an rdf:subPropertyOf of a top-property will still be stored in a twocolumns table. This induces an insignificant expense of the space complexity of this novel approach. Moreover, in case of a cyclic property hierarchy, all predicates are necessarily all semantically equivalent. Hence selecting a single canonical predicate and rewriting triples accordingly is sufficient. Despite the fact that considering top-property seems to be the most natural, one may, depending on the topology of the hierarchy, define other physical organizations inducing better performance too for specific cases. Our preliminiary results demonstrate that an evolutive physical organizations guided by the queries may be efficient. The main impact of merging some tables is obtaining better performance of queries requiring joins over *predicates* belonging to the same "sub-hierarchy" of the property hierarchy. This is typically the case when one wants to retrieve all the information concerning a family of *predicates* of the property hierarchy; since they will be quite related. In the following, we will denote by vpStore (resp. roStore) the vertically partitioned (resp. our) approach.

Example 1: Let us consider a small data set (Figure 2b) defined over a given property hierarchy (Figure 2a). With **vpStore**, the triples would be distributed over six different tables as displayed in Figure 2c. Comparatively, in **roStore**, one obtains only two different tables (Figure 2d): a single relation named after the top-property **pa** and a relation named after the property **pf**.

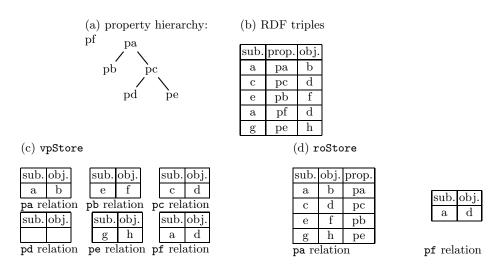


Fig. 2. Storage comparison of vpStore and roStore

Thus, if we consider an ontology consisting of n (e.g. 2 in our example) property hierarchies with an average of k (e.g. 3 in our example) properties in each hierarchy, the roStore approach will store k times less tables than a vpStore approach. Moreover, with this approach it is very unlikely to generate tables with no tuples (e.g. pd with vpStore in Example 1). Moreover, the set of tuples stored is the same as in vpStore and only their distribution over database tables is modified (*i.e.* physical organization).

We now consider the following query: one wants to retrieve all *objects* involved in a triple with a *predicate* of the **pa** hierarchy. Considering **vpStore**'s physical design, the following SQL query is needed:

SELECT object FROM pa UNION (SELECT object FROM pb UNION (SELECT object FROM pc UNION (SELECT object FROM pd UNION (SELECT object FROM pe))));

while the same query is answered far more efficiently considering roStore's physical design with:

SELECT object FROM pa;

Such example highlights the kind of (1) reasoning dependent queries and (2) corresponding improvement one can obtain by using an intermediate physical organization such as **roStore** over **vpStore** when property hierarchies are present in the ontology.

In order to analyse more deeply the corresponding efficiency of **roStore** approach, we will first compare it to the **vpStore** approach on the LUBM benchmark and on some specific queries that highlight limits of vertically partitioning. In this work, as a first contribution, we focus only on SELECT queries. We are currently investigating the possibly negative impact of partitioning on UPDATE

queries. As far as we went on this track, it seems that this impact is reasonable. First, we will discuss how to take benefits of the ontology based structure of the data without the needs of heavy inference mechanisms.

Indeed, compared to classical table schema, the ontology is far more meaningfull and can thus be used to enhance the performance even without needing knowledge inference. We propose an efficient use of Semantic Query Rewriting (SQR) adaptable to and usable by most of the data storage approaches. Our semantic query rewriting aims are, first, to guarantee the exhaustiveness of results returned when requiring data that should include rdf:subClassOf and rdf:subPropertyOf; and, a query validation mechanism simply based on the domain and range information related to *predicates*, *i.e.* resp. rdfs:domain and rdfs:range. One has to note that the mechanisms we propose are not really needing heavy reasoning nor data inference mechanisms. Indeed, they can be considered as an efficient use of the right-away available information of the ontology.

The semantic aspect of this rewriting is provided by a thorough usage of the OWL entailment mechanism, on one hand, to detect if the answer set of a query will be empty or not, on the other hand, to optimize query in order to guarantee exhaustiveness of the solution returned. The rules can be decomposed into two sets: (i) a set of rules, denoted subsume, dealing with concept and property subsumptions; (ii) a set of rules, denoted propertyCheck, dealing with the rdfs:range and rdfs:domain of a given *predicate*. The rules processed by the subsume procedure are using the OWL inferences to compute all the subconcepts (resp. sub-properties) of a given concept (resp. property). In fact, the query studied in Example 1 was already using the subsume procedure.

Example 2: Consider that the rdfs:range of the *predicate* pb of Example 1 is of rdf:type ClassA which is the top-concept in the following concept hierarchy:

$ClassC \sqsubseteq ClassA, ClassB \sqsubseteq ClassA and ClassC \sqsubseteq \neg ClassB$

That is ClassA has two sub-concepts which are disjoint. Consider a query asking for all *subjects* and *objects* of triples where pb is the *predicate* and all *subjects* belong to the ClassA hierarchy. Using subsume, the query can be translated in the following SQL query:

```
SELECT subject, object FROM pa, type WHERE type.subject =
pa.subject AND pa.property = 'pb' AND type.object IN
('ClassA','ClassB', 'ClassC');
```

Thus this approach enables to generate a singe SQL query whatever the size of the concept hierarchy is. Note that it also applies to the property hierarchy.

The rules of propertyCheck are being processed as follows: first the SPARQL query is parsed and for each *predicate* explicitly mentioned in the query with a typed (rdf:type) *subject* or *object*, we store a structure containing the *predicate* name and the rdf:type of the *subject* and/or *object*. Then for each *subject* (resp.

object) in the structure, we search if there is a direct or indirect (via subsumptions) correspondence with the type of the rdfs:domain (resp. rdfs:range) defined in the ontology for this property.

Example 3: Let us consider the property hierarchy of Figure 3, dealing with contra indications and the corresponding roStore organization.

contraIndication					
diseaseContraIndication	moleculeContraIndication	stateContraIndication			

$\mathbf{subject}$	object	property
Ibuprofen	Ticlopidin	moleculeContraIndication
Ibuprofen	Clopidrogel	moleculeContraIndication
Ibuprofen	Breast feeding	stateContraIndication
Ibuprofen	Pregnant	stateContraIndication
Ibuprofen	Hypertensive heart	diseaseContraIndication

Fig. 3. Sample of the contraIndication relation

Moreover, consider the following ontology axioms: (1) rdf:range of disease ContraIndication is an instance of the Disease concept, (2) Disease \sqsubseteq Top, (3) Molecule \sqsubseteq Top and (4) Disease $\sqsubseteq \neg$ Molecule. Intuitively, axioms (2) to (4) state that the Disease and Molecule concepts are a sub-concept of the Top concept and are disjoint. Consider the following SPARQL query:

```
SELECT ?s ?o WHERE {?s :diseaseContraIndication ?o.
?o rdf:type :Molecule.}
```

which asks for *subjects* and *objects* involved in triples where the *predicate* is diseaseContraIndication and the *object* has a rdf:type Molecule. Clearly the answer set to this query is empty since the rdf:domain of the *predicate* can not be a Molecule in this ontology.

Example 4: Consider the following query in the context of Example 3:

```
SELECT ?s ?o WHERE {?s :diseaseContraIndication ?o.
?o rdf:type :Disease.}
```

The query is satisfiable since there is a model where its answer set is not empty. Anyhow, the query can be optimized. In fact, it is not necessary to check the rdf:type of the *object* because it corresponds exactly to the one defined as rdf:range in the ontology. Thus this query is rewritten in:

SELECT ?s ?o WHERE {?s :diseaseContraIndication ?o.}

which once translated into SQL does not require any join and will thus perform far more efficiently than the orginal query. Note that this simplification does not work for property with multiple-range/domain. Those examples demonstrate that it is worth to efficiently use the basic knowledge available directly in the concept and property hierarchies.

3 Evaluation

3.1 Experimental settings

All our experiments have been conducted on four synthetic databases. They all have been generated from the Lehigh University Benchmark (LUBM) [5] which has been developed to facilitate the evaluation of Semantic Web repositories in a standard and systematic way. The RDF data sets generated with LUBM all commit to a single realistic ontology dealing with the university domain. This ontology is composed of 43 concepts, 25 object properties (*i.e.* relating objects to objects) and 7 data type properties (relating objects to literals).

This ontology serves as the schema underlying the four data sets we have created. This is an important requisite for our evaluation since our set of queries will be executed on all data sets in order to provide information on scalability issues. Table 1 summarizes the main characteristics of these data sets in terms of overall number of triples, number of concept and property instances.

Table	1.	Synthetic	data	sets
-------	----	-----------	------	-----------------------

DB name	# Universities	# Concept instances	# Property instances	# Triples
lubm1	1	15195	60859	100868
lubm2	2	62848	189553	236336
lubm5	5	114535	456137	643435
lubm10	10	263427	1052895	1296940

The RDF data sets are later translated into the different physical organization models we would like to evaluate. They are decomposed into the two main approaches vpStore and roStore. In order to emphasize the efficiency of our solution on queries needing reasoning, we had to test these settings in a context similar to [1]. More precisely, we evaluated each approach on a row store and a column store RDBMS. This yields the four following approaches: vpStore resp. on a row (vpRStore) and column (vpCStore) store and roStore resp. on a row (roRStore) and column (roCStore) store. Hence a total of sixteen databases are generated (each data set is implemented on each physical approach).

We have selected postgreSQL and MonetDB as the RDBMS resp. for the row-oriented and the column-oriented databases. We retained MonetDB instead of C-store (the column store used for evaluation in [1]) essentially due to (1) the lack of maintenance of the latter one, (2) the open-source licence of MonetDB and (3) the fact that MonetDB is considered state of the art in column-oriented databases. The tests were run on MonetDB server version 5 and postgreSQL version 8.3.1. The benchmarking system is an Intel Pentium 4 (2.8 GHz) operated by a Linux Ubuntu 9.10, with 512 Mbytes of memory, 1MB L2 cache and one disk of 60 Gbyte spinning at 7200rpm. The disk can read cold data at a rate of approximatively 55MB/sec.

For the vpRStore, there is a clustered B+ tree index on the *subject* and an unclustered B+ tree on the *object*. Similarly, for the roRStore, a clustered B+ tree index is created on the *property* column and unclustered B+ trees on the *subject* and *object*. As noted in [8], MonetDB does not include user defined indices. Hence, we relied on the ordering of the data on *property*, *subject* and *object* values. More precisely, any two columns table of roCStore and vpCStore is ordered on *subject* and *object*; while any three columns table (of roCStore) is ordered on *property*, *subject* and *object*.

Our evaluation contains fifteen queries out of which eleven are coming from the LUBM benchmark and four tackling the LUBM ontology to evaluate some particular aspects of **roStore**. An interesting aspect using LUBM Benchmark queries is that do not aim to emphasize on the performances of a given storage model. Moreover, these queries tackle a wide range of possibilities on volume of input (number of tuples retrieved) and selectivity rate (*i.e.* number of conditions in the WHERE clause of a query). Among the eleven evaluated queries, three do not require any form of reasoning (#1, #2 and #14) and the eight remaining queries can be divided in two groups whether they are involving reasoning on the concept hierarchy (#3,#4,#6,#7,#9,#10) or both concept/property hierarchies (#5,#8). We now present the purpose of each of these queries:

Q1: retrieves instances of the GraduateStudent class who have taken the course http://www.Department0.University0.edu/GraduateCourse0.

Q2: retrieves three instances of respectively the GraduateStudent, University and Department concepts for those students that are member of a department, this department is a sub-organization of a University and this student has an undergraduate degree from this university.

Q3: selects all kinds of publications which have been authored by a given assistant professor.

Q4: retrieves all kinds of professors, their name, email address and telephone number for those professors working for a given department.

Q5: the result contains instances of the Person concept hierarchy for those persons that are related to a given department by either the memberOf, workingFor or headOf properties.

Q6: displays URIs of instances of the Student concept hierarchy.

Q7: retrieves instances of all kind of students and all kinds of courses for courses that are related by the takesCourse property for those courses that are taught by a given professor.

Q8: displays instances of all kinds of students with their email addresses and department instances of a given university these students are member of.

Q9: the retrieved dataset contains instances of the Student, Faculty and Course concept hierarchies for those students that are advised by faculties, have taken some courses taught by those faculties.

Q10: selects instances of all the **Student** class hierarchy who have taken a given course.

Q14: selects all undergraduate students.

We have introduced **Q15** to emphasize roStore performances when values are needed for a property hierarchy. In fact, it retrieves all *subjects* involved in triples where the *predicate* is one of the properties of the memberOf property hierarchy, i.e. memberOf, headOf and worksFor. This query is similar to Q5 but does not refer to any concepts.

Finally, the following three queries aim to highlight the efficiency of our SQR approach. **Q16:** selects the *subject* and *object* in triples where the *predicate* is teacherOf and *subject* is of rdf:type AdministrativeStaff. This query returns an empty answer set since the rdfs:domain of teacherOf is the Faculty concept which is disjoint with AdministrativeStaff. In the next section, we confront the performances of this query to the simple detection of unsatisfiability of our SQR solution.

Q17: selects the *subject* and the *object* in triples where the *predicate* is teacherOf and *subject* is of rdf:type Faculty. This query requires a join.

Q18: has the same purpose as Q17 but exploits one of our rewriting rules to improve its performances. In fact, the join in Q17 is not necessary if one knows that the rdfs:domain of teacherOf is the concept Faculty.

In the experiments, we will store the LUBM ontology in main-memory and perform reasoning using the Jena framework. We provide more details concerning the experimental settings and results on the following web site: http://sites.google.com/site/wwwrostore.

3.2 Experimental results

The results presented in this section correspond to the average of 5 hot runs (i.e. repeated runs of the same query without stopping the DBMS) of real time (i.e. execution time of a query defined as the wall clock passed between the server receiving the query and before returning the results to the client) executions. All performance times, except for query Q16 and Q17, include the time needed to perform the inferences. Finally, in order to highlight the differences in terms of performances between the various approaches, we either present the results in bar or line diagrams.

Analysis of Q1. Not surprisingly, column stores outperform row stores. Indeed, the results will only contain a unique column which will clearly benefit column store advantage. Moreover, since the query does not involve sub-properties, the performances of vpStore and roStore are quite similar.

Analysis of Q2. This time, the row stores are more efficient than the column ones. The results require, in this case, to retrieve two columns of three tables, hence in a row store both columns will be transfered from the hard drive to main memory in a single step while two transfers will be needed for column stores. Moreover, two out of these three tables corresponds to *predicates* being part of a group of related predicates in the property hierarchies, namely memberOf and undergraduateDegreeFrom. Since we voluntarily decided to perform no inferences on these two *predicates*³ (*i.e.* not including sub-properties in the query),

 $^{^{3}}$ since it will be specifically considered in query Q15.

it is not surprising that vpStore outperforms roStore since each *predicate* corresponds in the vpStore to a table.

Analysis of Q3. Despite the fact that this query has a similar structure as Q1 (*i.e.* only two triples are present in the WHERE clause), it requires to retrieve all concepts of a wide hierarchy. Due to the ordered organization of tuples, column stores outperform row ones which rely on indices and on a less effective I/O transfers. In a similar manner to Q1, the difference between vpStore and roStore is not significant.

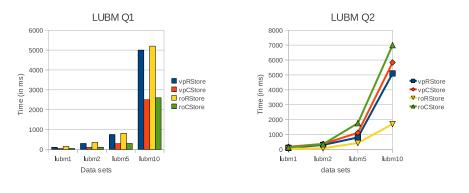


Fig. 4. Performance results for Q1

Fig. 5. Performance results for Q2

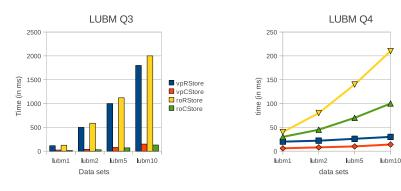


Fig. 6. Performance results for Q3

Fig. 7. Performance results for Q4

■ vpRStore
◆ vpCStore
▼ roRStore

roCStore

Analysis of Q4. Once again, in this query, we do not use inference on the worksFor *predicate* to include results on sub-properties of this last. This is motivated by the will to emphasize on the weaknesses of the roStore approach. As expected, vpStore is, in this context, outperforming roStore. In fact, even

vpRStore is outperforming roCStore; which can be induced by the high selectivity nature of the query (four attributes in result set).

Analysis of Q5. Due to the exploitation of the sub-properties of the *predicate* memberOf in this query, it is not surprising that roStore outperforms vpStore. Indeed in vpStore, the results of the query comes from the union of three distinct queries (one for each *predicates* involved) while roStore only requires a single query.

Analysis of Q6. This query retrieves the subjects from a two columns table (i.e. type). Because the column stores primarily order these relations on the subject, they are more efficient than their row store counterparts. This is due to better I/O efficiency. Similarly to Q3, the roStore approach outperforms vpStore.

Analysis of Q7. Again query processes in roStore (resp. column store) is more efficient than vpStore (resp. row store). The reasons are similar to the ones for Q3.

Analysis of Q8. The analysis of the results for this query confirm the ones of Q5.

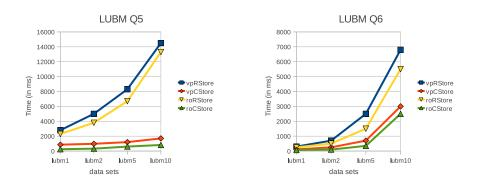


Fig. 8. Performance results for Q5

Fig. 9. Performance results for Q6

Analysis of Q9. This query does not require inferences on property hierarchies but some on several concept ones. As seen previously, in this situation column stores is more efficient than row stores. On column stores, vpStore and roStore have close performance results, with roStore slighty better than vpStore.

Analysis of Q10. The results are similar to Q9.

Analysis of Q14. This query has large input and low selectivity with no inferences. As expected, roCStore is faster than vpCstore which is more efficient than roRStore; the less effective being vpRStore. Note that this is due to distinguished variable being placed at the *subject* position of the only triple of the WHERE clause. A similar query pattern with the distinguished variable mapped to the *object* position of a triple would emphasize the superiority of the vpStore approach.

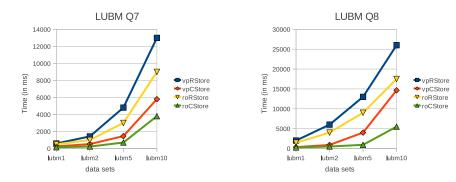


Fig. 10. Performance results for Q7

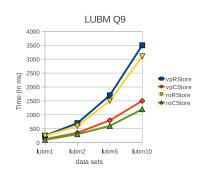


Fig. 11. Performance results of Q8

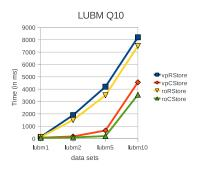


Fig. 12. Performance results for Q9

Fig. 13. Performance results of Q10

Analysis of Q15. This query clearly demonstrates the efficiency of roStore over vpStore. Even the row oriented roStore outperforms the column oriented vpStore. This is due to the presence of UNION SQL operators in the queries executed on the vpStore while roStore only requires a complete scan of the tuples of one table.

Analysis of Q16, Q17 and Q18. Finally, queries Q16, Q17 and Q18 emphasize the importance of reasoning over the ontology before executing queries over any of the store solutions. Figure 16 displays the duration times for all databases, ranging from approximately 42ms (column store with 1 university) to 1450ms (row store with 10 universities). This can be considered rather long to propose an empty answer set since, according to the ontology, the query is incoherent. Comparatively, the propertyCheck method we have implemented needs an average time of 1ms to reply that the query is coherent or not. Hence, a system implemented on top of an OWL compliant reasoner is able to determine almost instantly if the answer set is empty.

Moreover, it could also provide some explanations concerning the inconsistency of the query. We believe that such optimization are quite useful especially when end-users are not confident with all the details of a given ontology. The

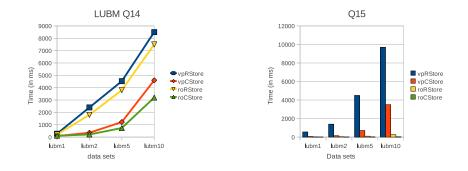


Fig. 14. Performance results for Q14

Fig. 15. Performance results of Q15

performance results of Q17 and Q18 are provided together in Figure 17 in order to highlight their comparisons. The purpose of Q17 and Q18 is to emphasize the importance of analyzing *predicate* rdfs:domain and rdfs:range in a property table approach. The execution of Q17 does not perform any optimization while Q18 checks that the concept Faculty is the rdfs:domain of the teacherOf *predicate* and hence a join to the rdf:type relation is not necessary.

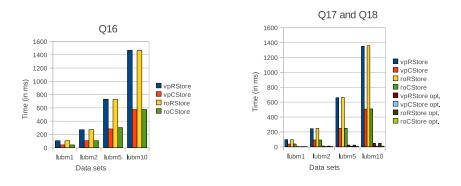


Fig. 16. Performance results for Q16

Fig. 17. Q17 and Q18 performance results

Summary: Several conclusions can be drawn from our evaluation. Considering the adoption of a database solution, we confirm the evaluations of [1] and [8] stating that column stores outperform row stores for RDF triple storage. The only exception in our experiments consists in Q2 which is rather due to the partitioning approach.

Concerning the partitioning approach, all our intuitions were confirmed by this evaluation. That is **roStore** outperforms **vpStore** whenever queries retrieve information from triples where properties belong a given property hierarchy (e.g. Q5 and Q15). On the contrary, **vpStore** is more efficient than **roStore** where only a subset of the properties of a property hierarchy are necessary to reply to a query (e.g. Q2). This result was expected since the **roStore** approach then requires to add additional conditions on the properties one wants to retrieve from a 'top property' relation.

Finally, the SQR approach seems to be quite useful since it does not slow down the processing of satisfiable queries and enables to detect unsatisfiable queries efficiently (e.g. Q17 and Q18). Anyhow, we consider that more evaluations need to be conducted on larger ontologies to confirm these results.

4 Conclusion

The first contribution of this paper is to show that depending on the type of applications and queries asked to the RDF triple stores, different partitioning approaches can be considered. Between the two extremes of triple and vertical partitioning, we introduced the **roStore** approach which is particularly advantageous for a certain class of queries, *i.e.* those relying on deep property hierarchies (e.g. the OpenGalen ontology contains a property hierarchy of depth 6). Moreover, this novel approach is a simple extension to the existing RDF column store work and can thus be easily adopted by other RDF stores. A second contribution of this work is to propose a semantic query rewritting solution that can be adopted by most of the RDF triples we have presented in this paper (triples tables, vertical partitioning, **roStore**, property-class tables). This approach seems promising since it can be quite useful to detect unsatisfiable queries and optimizing other queries by analyzing property domains and ranges.

Our list of future works is large since we consider that several investigations need to be performed to complete the road map on efficient and persistent RDF triple storage. The first directions we would like to follow are ontology schema evolution in roStore (e.g. a new property hierarchy emerges or is removed from the ontology) and the consideration of concept hierarchies at the storage and querying levels.

References

- D. J. Abadi, A. M. 0002, S. Madden, and K. Hollenbach. Sw-store: a vertically partitioned dbms for semantic web data management. *VLDB J.*, 18(2):385–406, 2009.
- J. Broekstra, A. Kampman, and F. v. Harmelen. Sesame: A generic architecture for storing and querying rdf and rdf schema. In *Proceedings of the First International Semantic Web Conference on The Semantic Web*, ISWC '02, pages 54–68, London, UK, UK, 2002. Springer-Verlag.
- E. I. Chong, S. Das, G. Eadon, and J. Srinivasan. An efficient sql-based rdf querying scheme. In *Proceedings of the 31st international conference on Very large data* bases, VLDB '05, pages 1216–1227. VLDB Endowment, 2005.
- O. Curé. Semi-automatic data migration in a self-medication knowledge-based system. In Proceedings of the Third Biennial conference on Professional Knowledge Management, WM'05, pages 373–383, Berlin, Heidelberg, 2005. Springer-Verlag.

- Y. Guo, Z. Pan, and J. Heflin. Lubm: A benchmark for owl knowledge base systems. J. Web Sem., 3(2-3):158–182, 2005.
- S. Harris and N. Gibbins. 3store efficient bulk rdf storage. In Proc. 1st Int. Workshop on Practical and Scalable Semantic Systems (PSSS'03), pages 1–20, Sanibel Island, FL, USA, 2003.
- 7. D. Kolas, I. Emmons, and M. Dean. Efficient linked-list rdf indexing in parliament, 2009.
- L. Sidirourgos, R. Goncalves, M. L. Kersten, N. Nes, and S. Manegold. Columnstore support for rdf data management: not all swans are white. *PVLDB*, 1(2):1553–1563, 2008.
- 9. C. Weiss, P. Karras, and A. Bernstein. Hexastore: sextuple indexing for semantic web data management. *Proc. VLDB Endow.*, 1(1):1008–1019, Aug. 2008.
- K. Wilkinson, C. Sayers, H. Kuno, D. Reynolds, and J. Database. Efficient rdf storage and retrieval in jena2. In *EXPLOITING HYPERLINKS 349*, pages 35–43, 2003.