48

50

51

52

von Kármán energy decay and heating of protons and electrons in a kinetic plasma

P. Wu¹,* M. Wan¹, W. H. Matthaeus¹,[†] M. A. Shay¹, and M. Swisdak²

¹Department of Physics and Astronomy, Bartol Research Institute,

University of Delaware, Newark, Delaware, 19716

²Institute for Research in Electronics and Applied Physics,

University of Maryland, College Park, Maryland, USA

(Dated: June 6, 2019)

Decay in time of undriven weakly collisional kinetic plasma turbulence in systems large compared to the ion kinetic scales is investigated using fully electromagnetic particle-in-cell simulations initiated with transverse flow and magnetic disturbances, constant density, and a strong guide field. The observed energy decay is consistent with the von Kármán hypothesis of similarity decay, in a formulation adapted to magnetohydrodyamics (MHD). Kinetic dissipation occurs at small scales, but the overall rate is apparently controlled by large scale dynamics. At small turbulence amplitude the electrons are preferentially heated. At larger amplitudes proton heating is the dominant effect. In the solar wind and corona the protons are typically hotter, suggesting that these natural systems are in large amplitude turbulence regime.

In turbulence theory, the standard cascade scenario be- 55 gins with energy supplied at a large (outer) scale, which 56 transfers by a series of approximately local-in-scale non- 57 linear interaction to smaller (inner) scales where it is dis-58 sipated by nonideal microscopic mechanisms. In hydro-59 dynamics this picture is well studied and widely accepted, 60 with energy decay assumed to be independent of viscos- 61 ity, leading to the von Kármán-Howarth decay law in 62 which dissipation rates are controlled by dynamics at the 63 outer scale. Turbulence and cascade are also invoked in 64 numerous discussions of dynamics and heating in space 65 and astrophysical plasmas such as the solar corona [1-66 4], the solar wind [5-8], and the interstellar medium [9-67] 11]. Current research on the solar wind often focuses on 68 power law inertial range cascades and microscopic dis- 69 sipation processes. However the basic underpinnings of 70 the plasma turbulence picture rest on the von Kármán-71 Howarth decay conjecture, which has not been directly 72 evaluated for a collisonless magnetized plasma. The ex- 73tension of this conjecture to plasma dynamics necessarily 74 involves causal detachment of the cascade rate from the 75dissipation mechanisms. However a baseline question, 76 independent of specific mechanisms, remains as to which 77 microscopic reservoir of internal energy – protons or elec-78 trons – is the ultimate repository of energy received from 79 the cascade. This letter examines these two questions in 80 a low collisionality plasma: von Kármán-Howarth energy 81 decay, and heating of protons and electrons. Similarity 82 decay for this kinetic plasma is found, in essentially the 83 form expected for magnetohydrodynamics, while higher 84 amplitude turbulence favors dissipation by protons. This 85 confirms and extends basic principles of turbulence the-86 ory to a growing list of applications in space and astrophysical plasmas.

Similarity decay of energy in hydrodynamics was sug- 89 gested by Taylor[12], and made precise by von Kármán 90 and Howarth [13] who introduced the notion of self- 91 preservation of the functional form of the two point ve- 92

locity correlation during the decay. Conditions for consistency require that energy (u^2) decays as $du^2/dt =$ $-\alpha u^3/L$ while a characteristic length L evolves as $dL/dt = \beta u$, for time t, constants α and β , and similarity variables u (characteristic flow velocity) and L (characteristic eddy size). This familiar formulation has numerous implications for turbulence theory, including ensuring that the dissipation rate is independent of viscosity as required for derivation of the exact third order law[21]. Extensions to energy decay in magnetohydrodynamics (MHD) is often based on dimensional analysis, which provides physically plausible, but non-unique formulations (see e.g., [14–16]). When based on the self-preservation principle, MHD similarity decay involves two Elsässer energies Z_{+}^{2} and Z_{-}^{2} and two similarity length scales L_{+} and L_{-} [17]. This formulation is based on two conservation laws (energy and cross helicity) in incompressible single fluid MHD, and therefore while it is more complex than hydrodynamics, very little of the richness of kinetic plasma behavior is captured. Its applicability for plasma turbulence might therefore be deemed questionable. On the other hand, there are plausible expectations that MHD is a good description of kinetic plasma dynamics at low frequencies and long wavelengths, e.g., in the solar wind [18]). We see no compelling reason to reject this argument, but even if true, this does not imply that MHD similarity decay is obtained in the plasma case if kinetic effects control dissipation. Therefore we inquire here whether energy decay in a kinetic plasma is consistent with the MHD similarity principle, proceeding numerically, employing a electromagnetic Particle-in-Cell (PIC) method.

As a step towards plasma behavior, consider the constant density incompressible MHD equation, written in terms of solenoidal velocity ${\bf v}$ and magnetic field ${\bf b}$ in Alfvén speed units, pressure p, viscosity ν and resistivity μ . The model includes, a momentum equation $\frac{\partial {\bf v}}{\partial t} + {\bf v} \cdot \nabla {\bf v} = -\nabla p + (\nabla \times {\bf b}) \times {\bf b} + \nu \nabla^2 {\bf v}$ and a mag-

netic induction equation $\frac{\partial \mathbf{b}}{\partial t} = \nabla \times (\mathbf{v} \times \mathbf{b}) + \mu \nabla^2 \mathbf{b}$. 144
For ideal MHD the total energy, kinetic plus magnetic 145 $E = \frac{1}{2} \langle |\mathbf{v}|^2 + |\mathbf{b}|^2 \rangle$, and the cross helicity $H_c = \langle \mathbf{v} \cdot \mathbf{b} \rangle$ are 146
conserved. These are equivalent to the Elsässer energies 147 $Z_{\pm}^2 = \langle |z_{\pm}|^2 \rangle = \langle |\mathbf{v} \pm \mathbf{b}|^2 \rangle$ (where z_{\pm} is the Elsässer vari-148
ables) which may be viewed as the cascaded quantities in 149
MHD turbulence theory. Based on assumptions of finite 150
energy decay at large Reynolds numbers [13] and preser-151
vation of the functional form of the correlation functions, 152
for MHD one finds four conditions for consistency of the 153
assumption of similarity decay of energy [17], namely, 154

94

96

98

100

101

102

103

104

105

106

107

108

109

110

111

112

113

114

115

116

118

120

121

122

123

124

125

126

127

128

129

130

131

132

133

135

137

138

139

141

$$\frac{dZ_{+}^{2}}{dt} = -\alpha_{+} \frac{Z_{+}^{2} Z_{-}}{L_{+}}; \quad \frac{dZ_{-}^{2}}{dt} = -\alpha_{-} \frac{Z_{-}^{2} Z_{+}}{L_{-}}$$
(1)₁₅₆

$$\frac{dL_{+}}{dt} = \beta_{+}Z_{-}; \qquad \frac{dL_{-}}{dt} = \beta_{-}Z_{+} \qquad (2)_{159}^{158}$$

This generalizes the von Kármán-Howarth result [13]. 160 Simulations. To test the hypothesis that a turbulent 161 kinetic plasma might follow von Kármán-Howarth energy 162 decay in the MHD form, we carry out a set of PIC simula- 163 tions. We opt for 2.5 dimensional (D) geometry (2D wave 164 vectors and 3D velocity and magnetic fields) in order to 165 attain sufficient scale separation, equivalent to large effec- 166 tive Reynolds numbers, typically regarded as a condition 167 for similarity decay [19]. Here scale separation requires 168 that the outer scales L_{\pm} are substantially greater than 169 the dissipative scales, nominally associated with the ion 170 inertial scale d_i .

The fully electromagnetic PIC simulations [20] em-¹⁷² ployed here solve the kinetic equations using super-¹⁷³ particles that respond to the Lorentz force, coupled to¹⁷⁴ Maxwell's equations. The simulation is normalized to¹⁷⁵ reference parameters: density $n_r = 1$, magnetic field¹⁷⁶ $B_r = 1$, and mass (ion mass) $m_i = 1$; as well as derived¹⁷⁷ (from n_r, B_r, m_i) parameters, the ion inertial length d_i ,¹⁷⁸ the ion cyclotron time Ω_i^{-1} , the Alfvén speed v_{Ar} , and¹⁷⁹ the temperature scale $T_r = m_i v_{Ar}^2$. For simplicity, in the¹⁸⁰ following, we will employ dimensionless units.

A summary of run parameters is given in Table I. Run¹⁸² 2 (the reference run) is in a $(25.6d_i)^2$ box, with 2048^2 grid 183 points. Initially, there are 300 particles per cell (5192De-184 by square) with uniform density $n_0 = 1$. The initial¹⁸⁵ temperature of ions and electrons is $T_0 = 1.25$ (nor-186 malized to $m_i v_{Ar}^2$). The Debye length, $\lambda_D = 0.105$, is 187 more than $4\times$ grid scale. The electron mass and speed₁₈₈ of light are $m_e = 0.04$, and c = 30, respectively. The 189 time step is $\delta t = 0.0025$. A strong out-of-plane guide₁₉₀ field $B_z = 5$ is imposed to reduce compressibility, which 191 gives the system an Alfvén speed $v_A \sim 5v_{Ar}$, an ion cy-192 clotron time $\omega_{ci}^{-1}\sim 5\Omega_i^{-1}$ and a plasma beta $\beta=0.2$.193 Initial turbulence is solenoidal velocity, transverse to₁₉₄ \mathbf{B}_z ("Alfvén mode") with unit total fluctuation energy, 195 controlled cross helicity H_c , and controlled Alfvén ratio₁₉₆ $r_A = E_v/E_B = 1.0$; see Table. We initialize a Fourier 197 spectrum: $E(k) \sim [1 + (k/k_0)^{8/3}]^{-1}$, for wavenumbers₁₉₈ $k = [2, 4]2\pi/25.6$ with $k_0 = 6 \times 2\pi/25.6$.

The selected Runs differ from the reference Run 2 by the highlighted bold parameters (Table I). In run 4, the Alfvén ratio is $r_A = 1.0$ as in Run 2 but the in-plane fluctuating magnetic and velocity are doubled. Run 5 only differs from Run 2 in system size, being $(51.2d_i)^2$ (4096² grid points), therefore the corresponding wavenumbers are $k = [2, 4]2\pi/51.2$ with $k_0 = 6 \times 2\pi/51.2$.

Results. To study energy decay we examine the time variation of the Elsässer energies $Z_+^2(t)$ and $Z_-^2(t)$. At each time t of the analysis we compute the two-point correlation functions for the Elsässer variables z_\pm , that is, $R_\pm(r) = \langle \mathbf{z}_\pm(\mathbf{x}) \cdot \mathbf{z}_\pm(\mathbf{x}+\mathbf{r}) \rangle$ for spatial average $\langle \ldots \rangle$ and spatial lag \mathbf{r} . We find the lag values L_\pm that solve $R_+(L_+) = 1/\mathrm{e}$ and $R_-(L_-) = 1/\mathrm{e}$ where $\mathrm{e} = 2.71828...$ This defines the outer scales $L_\pm(t)$ at each time. According to the MHD decay hypothesis, the evolution of $Z_+^2(t)$ and $Z_-^2(t)$ depends on $Z_+^2(t)$, $Z_-^2(t)$, L_+ , and L_- , with the variations due to all other effects relegated to implicit dependence of the von Kármán constants α_+ and α_- .

Proceeding in this manner, Figure 1, top panel, shows the time history of the Elsässer energies for the 12 runs listed in Table I. Both $Z_{+}^{2}(t)$ and $Z_{-}^{2}(t)$ are shown. The emphasis in this illustration is not the specific behavior of any individual run, but rather the general trend and time scales of energy decay, and the substantial spread in values in the different runs. To compare with the MHD similarity decay, we examine the decay rate of the energies by numerical evaluation of $dZ_{+}^{2}(t)/dt$ and $dZ_{-}^{2}(t)/dt$ from each run and combining them to obtain the empirical value of the sum dZ^2/dt . In MHD the theoretical expectation is that the decay rate, assuming for simplicity that $\alpha_{+} = \alpha_{-}$, is proportional to $D_{th} \equiv Z_+^2 Z_-/L_+ + Z_-^2 Z_+/L_-.$ Normalizing the empirical decay rate by the theoretical expectation D_{th} permits evaluation of the similarity hypothesis. The result of this normalization is shown in the second panel of Fig. 1. The result is encouraging with regard to the accuracy of similarity decay as it applies to an ensemble of runs, as some case-to-case variability is always expected in turbulence. It is also likely that the values of α_{\pm} , both expected to be O(1), are generally unequal, a possibility we defer to a later time. The level of variability seen here is comparable to analogous variability seen in similarity decay in hydrodynamics [21], in electron fluids [22] and in MHD runs [15]. Therefore we can conclude that the von Kármán-MHD similarity theory provides a reasonable baseline description of the scaling in time of the energy decay.

This examination may be taken a step further by optimizing the von Kármán constants for each run, which then takes into account the variation of physical parameters such as Alfvén ratio, Reynolds number, etc., that are not represented explicitly in the similarity theory. In principle this could be a massive effort, requiring many times the number of runs we exhibit here. However a simple way to proceed is to normalize each run by the average

TABLE I. Runs: differences from run 2 are highlighted in bold The nonlinear time $t_{nl} = (L_{+}(0) + L_{-}(0))/2/z(0)$ (where
$z(0) = \sqrt{\langle z_+(0)^2 \rangle + \langle z(0)^2 \rangle}$ is listed in the unit of the system cyclotron time ω_{ci}^{-1} .

Runs	1	2	3	4	5	6	7	8	9	10	11	12
Z_0^2	2	2	2	8	2	8	4.5	18	8	2	2	12.5
r_A	0.2	1.0	5.0	1.0	1.0	0.2	1.0	1.0	5.0	1.0	1.0	1.0
size	25.6	25.6	25.6	25.6	51.2	25.6	25.6	25.6	25.6	25.6	102.4	25.6
H_c	0.0	0.0	0.0	0.0	0.0	0.0	0.0	0.0	0.0	0.8	0.0	0.0
t_{nl}	19.1	14.9	11.6	7.4	29.7	9.6	9.9	5.0	5.8	12.9	59.5	6.0

221

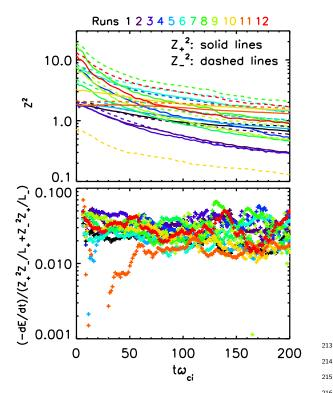


FIG. 1. (Top) Time history of Elsässer energies $Z_+^2(t)$ (solid₂₁₇ lines) and $Z_-^2(t)$ (dashed lines) and (bottom) simulated decay rates dE/dt over their respective theoretical expectation $D_{th} \equiv Z_+^2 Z_-/L_+ + Z_-^2 Z_+/L_-$ for all 12 runs (in 12 colors).

value of its effective decay constant $\alpha^* = (dZ^2/dt)/D_{th}^{223}$ where each quantity is computed from the run for all²²⁴ times after $\Omega_{ci}t=50$. In effect this eliminates variability²²⁵ due to possible weak dependence of α_{\pm} on other param-²²⁶ eters. The result of this analysis on the same 12 runs is²²⁷ shown in Fig. 2. The time series now have an average²²⁸ values of 1 by construction, but it is also apparent that²²⁹ (i) the variability of the heating rates is reduced; and (ii)²³⁰ the series are all visibly stationary and without trend.²³¹ We conclude that after a transient startup phase, the en-²³² semble of kinetic plasma turbulence runs exhibits energy²³³ decay that is consistent with the MHD extension of the²³⁴ von Kármán similarity decay hypothesis.

200

201

202

203

204

205

206

207

208

210

212

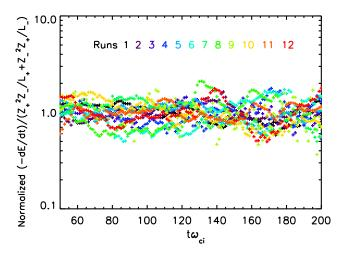
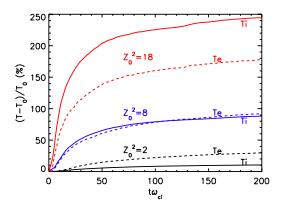


FIG. 2. Normalized (by the average value of each run's effective decay constant $\alpha^* = (dZ^2/dt)/D_{th}$) decay rates dE/dt over theoretical expectations $D_{th} \equiv Z_+^2 Z_-/L_+ + Z_-^2 Z_+/L_-$.

In MHD the loss of energy from fluid scales is due to viscosity and resistivity and known dissipation functions. However for a low collisionality plasma, the dissipation function is unknown, and dissipation may involve many processes. This is an active area of interest in space physics and astrophysics [23–28]. The basic question of how dissipated energy is partitioned between protons and electrons [29] is readily addressed using the set of PIC runs employed above, for which $T_i = T_e$ initially. Fig. 3 shows the temperatures evolution for three runs: For the low initial energy case the T_e increases more than T_i . For the intermediate energy case the increases in T_i and T_e are almost equal. Finally, for the strongest turbulence case, the proton heating is greater. A summary of this result is given in Fig. 4 which shows Q_i/Q_e , the ratio of time averaged heat functions (\propto temperature change) for protons and electrons for all cases. It is apparent that there is a systematic increase of proton heating relative to electron heating as turbulence level is increased.

Conclusions. Adopting an empirical approach based on PIC runs, we have demonstrated that a low collisionality kinetic proton-electron plasma experiences decay of total fluid scale fluctuation energy according to a von



256

257

258

259

260

262

264

FIG. 3. Time evolution of ion (solid) and electron (dash)²⁶⁷ temperatures (T_i, T_e) increments overs the initial value $T_{0.268}$ for runs 2 (black, low initial Elsässer energy $Z_0^2 = 2$), 4 (blue, medium initial Elsässer energy $Z_0^2 = 8$), and 8 (red, high initial Elsässer energy $Z_0^2 = 18$).

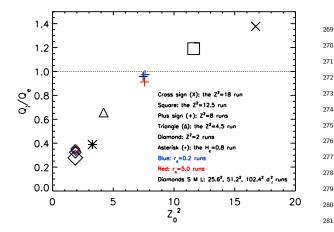


FIG. 4. Time averaged heat functions $Q_i/Q_e = \Delta T_i/\Delta T_e$, where ΔT is the temperature change from t=0 to $t=200\omega_{ci}^{-1}$, for protons and electrons for all 12 runs.

237

238

239

241

242

243

244

245

246

247

248

250

251

252

254

Kármán similarity law. The specific decay law that we^{287} employed is derived for incompressible MHD based on²⁸⁸ the assumption that the shape of two point correlation²⁸⁹ functions remains unchanged during decay, which implies²⁹⁰ the decay laws given in Eqs. (1-2). The approximate va-291 lidity of this approach provides a strong basis for treat-292 ments of plasma turbulence, as it does for hydrodynamics²⁹³ [21]. This principle assumes that energy decay does not²⁹⁴ depend on details of the microscopic kinetic dissipation²⁹⁵ processes. It leaves open the question of the proportion²⁹⁶ of dissipated energy that goes into the electrons and pro-297 tons. We employed the same set of runs to address this 298 question, and arrived at the potentially important con-299 clusion that more energy goes into the electron heating₃₀₀ for low turbulence energies, and more into protons at₃₀₁ high initial turbulence levels. The crossover value of the $_{302}$ turbulence amplitude occurs when the initial turbulence₃₀₃ is such that $\delta b/B_0 \approx 2/5$.

There has been somewhat of a puzzle regarding solar₃₀₅

wind and coronal heating, in that observed proton temperatures are usually found to be greater than electron temperatures, but familiar mechanisms such as Landau damping mainly heat electrons. The present work clarifies this situation in an agreeable way, without any contradiction of prior ideas. At small amplitudes the present result is consistent with linear Vlasov theory, finding dominant heating of electrons. Increased proton heating for stronger turbulence strongly suggests an involvement of coherent structures in kinetic processes, also reported in various recent plasma simulation studies [30–34].

A simple understanding is provided by appealing to the structure of the Kolmogorov refined similarity hypothesis, from which we expect that

$$|\delta_r z|^3 \sim \epsilon_r r \tag{3}$$

where ϵ_r is the total dissipation in a sphere of radius r at position x, and $\delta_r z = \mathbf{e_r} \cdot (\mathbf{z}(\mathbf{x} + \mathbf{r}) - \mathbf{z}(\mathbf{x}))$ is the longitudinal increment of an Elsässer field at spatial lag r (where e_r is the unit vector in **r** direction). Stronger turbulence will have larger ϵ_r and therefore larger increments $\delta_r z$. This corresponds to stronger gradients, in particular at coherent structures such as current sheets. However, it is established [35] that protons interact strongly with currents sheets having a typical scale of the ion inertial length. Stronger current sheets at this scale will open up more channels for kinetic couplings and instabilities. Having more such channels, the protons will be heated more. At lower turbulence levels, there are less couplings at ion scales, and the energy cascade more readily passes through the proton scales without producing dissipation. In that case more of the energy arrives at electron scales where damping will occur. The same basic physical argument has been previously stated [36] in regard the variation of the Taylor microscale, and the dependence of subion-inertial scale spectral slope on cascade rate[37]. The idea that additional ion dissipation channels open up at larger turbulence level/cascade rate is, as far as we know, the only explanation that has been offered for these observed phenomena. Here, the same rationale provides a preliminary explanation for the result that stronger cascades preferentially heats protons. Further work is needed to support and explain this hypothesis, and if it is correct, it may lead to further studies in turbulence theory, plasma processes, simulations and observations. Some results will be forthcoming from these efforts, while we also await attempts to extend these findings.

Acknowledgements. This work is supported in part by NSF (AGS-1063439, ATM-0645271, AGS-1156094), and by NASA (NNX09AG31G, NNX11AJ44G, NNX13AD72G, MMS-IDS NNX08A083G, MMS Theory and modeling Team, ISIS/Solar Probe Plus). Simulations were done on NCAR Yellowstone supercomputers.

penny@udel.edu whm@udel.edu

306

307

308

309

310

311

312

313

314

315

316

317

318

319

320

321

322

323

324

325

326

327

328

330

331

332

333

334

335

- E. N. Parker. Astrophys. J., 174:499-510, 1972.
- G. Einaudi, M. Velli, H. Politano, and A. Pouquet. As_{-347} trophys. J., 457:L113, 1996.
- W. H. Matthaeus, G. P. Zank, S. Oughton, D. J. Mullan, 349 and P. Dmitruk. Astrophys. J., 523:L93-L96, 1999. 350
- A. Verdini, M. Velli, W. H. Matthaeus, S. Oughton, and 351 P. Dmitruk. Astrophys. J., 708:L116–L120, 2010. 352
- P. J. Coleman. Astrophys. J., 153:371–388, 1968.
- C.-Y. Tu, Zu-Yin Pu, and Feng-Si Wei. J. Geophys. Res., $_{354}$ 89:9695-9702, 1984. 355
- J. V. Hollweg. J. Geophys. Res., 91:4111, 1986.
- 356 [8] W. H. Matthaeus, G. P. Zank, C. W. Smith, and_{357} S. Oughton. Phys. Rev. Lett., 82:3444–3447, 1999.
- J. Armstrong, J.M. Cordes, and B.J. Rickett. Nature, 359 291:561, 1981. 360
- [10] M. Mac Low. ApJ, 524:169–178, 1999.
- [11] B. G. Elmegreen and J. Scalo. Annu. Rev. Astron. As-362 trophys., 42:211-273, 2004.
- G. I. Taylor. Proc. Roy. Soc. Lond. A, 151:421-444, 1935.364
- [13] T. de Kármán and L. Howarth. Proc. Roy. Soc. London₃₆₅ Ser. A, 164:192–215, 1938.
- D. Biskamp. Cambridge U. Press, Cambridge, UK, 2003. 367 329
 - [15] M. Hossain, P. C. Gray, Jr. D. H. Pontius, W. H. $_{368}^{-1}$ Matthaeus & S. Oughton, *Phys. Fluids*, 7, 2886, 1995. 369
 - W. H. Matthaeus, G. P. Zank, and S. Oughton. J. Plasma₃₇₀ Physics, 56 (3):659-675, 1996.
 - M. Wan, S. Oughton, S. Servidio, and W.H. Matthaeus. 372 Journal of Fluid Mechanics, 697:296, 2012.
- C.-Y. Tu and E. Marsch. Space Sci. Rev., 73:1–210, 1995. 336
- Theodore von Kármán and C. C. Lin. Rev. Mod. Phys., 375 337 21:516-519, Jul 1949. 338
- A. Zeiler, D. Biskamp, J. F. Drake, B. N. Rogers, M. A. 377 339 Shay, and M. Sholer. J. Geophys. Res., 107:1230, 2002. 340

[21] A. S. Monin and A. M. Yaglom. MIT Press, Cambridge, Mass., 1971, 1975.

341

342

343

344

345

346

353

- [22] D. J. Rodgers, W. H. Matthaeus, T. B. Mitchell & D. C. Montgomery. Phys. Rev. Lett., 105, 234501, 2010.
- [23] R. J. Leamon, W. H. Matthaeus, and C. W. Smith. ApJ, 507:L181-L184, 1998.
- S. P. Gary and C. W. Smith. J. Geophys. Res., 114, 2009.
- S. D. Bale, P. J. Kellogg, F. S. Mozer, T. S. Horbury, and H. Reme. Phys. Rev. Lett., 94:215002-1, 2005.
- L. Matteini, P. Hellinger, S. Landi, P. M. Travnicek, and M. Velli. Space Sci. Rev., 172:373-396, 2012.
- AA Schekochihin, SC Cowley, W Dorland, GW Hammett, GG Howes, E Quataert & T Tatsuno. Astrophys. J. Supp., 182(1):310, 2009.
- [28] S. Servidio, F. Valentini, F. Califano, and P. Veltri. Phys. Rev. Lett., 108:045001, 2012.
- [29] S. R. Cranmer, W. H. Matthaeus, B. A. Breech, and J. C. Kasper. Astrophys. J., 702:1064–1614, 2009.
- [30] T. N. Parashar, M. A. Shay, P. A. Cassak, and W. H. Matthaeus. Phys. Plasmas, 16(3):032310, 2009.
- S. A. Markovskii and B. J. Vasquez. Phys. Plasmas, 17:112902, 2010.
- [32] M. Wan, W. H. Matthaeus, H. Karimabadi, V. Roytershteyn, M. Shay, P. Wu, W. Daughton, B. Loring & S. C. Chapman. Phys. Rev. Lett., 109, 195001 (2012).
- H. Karimabadi, V. Roytershteyn, M. Wan, W. H. Matthaeus, P. Wu W. Daughton, M. A. Shay, B. Loring, J. Borovsky, E. Leonardis, S. C. Chapman & T. K. M. Nakamura, Phys. Plasmas, 012303, 2013.
- P. Wu, S. Perri, K. Osman, M. Wan, W. H. Matthaeus, M. A. Shay, M. L. Goldstein, H. Karimabadi, and S. Chapman. Astrophys. J. Lett., 763, L30 (2013).
- [35] P. Dmitruk, W. H. Matthaeus, and L. J. Lanzerotti. Geophys. Res. Lett., 31:21805, November 2004.
- [36] W. H. Matthaeus, S. Oughton, and Y. Zhou. Phys. Rev. E, 79(3):035401, March 2009.
- C. W. Smith, K. Hamilton, and B. J. Vasquez. Astrophys. J., 645:L85–L88, 2006.