# A new probe of dark matter properties: gravitational waves from an intermediate mass black hole embedded in a dark matter mini-spike

Kazunari Eda,\* Yousuke Itoh, and Sachiko Kuroyanagi Research center for the early universe, School of Science, University of Tokyo, Tokyo, 113-0033, Japan

# Joseph Silk

Institut d'Astrophysique, UMR 7095, CNRS, UPMC Univ. Paris VI, 98 bis Boulevard Arago, Paris 75014, France
Department of Physics and Astronomy, The Johns Hopkins University Homewood Campus, Baltimore, MD 21218, USA and
Beecroft Institute for Particle Astrophysics and Cosmology, Department of Physics,
University of Oxford, Keble Road, Oxford, OX1 3RH, United Kingdom

An intermediate-mass black hole (IMBH) may have a dark-matter (DM) minihalo around it and develop a spiky structure within less than a parsec from the IMBH. When a stellar mass object is captured by the minihalo, it eventually infalls into such an IMBH due to gravitational wave back reaction which in turn could be observed directly by future space-borne gravitational wave experiments such as eLISA and NGO. In this paper, we show that the gravitational wave (GW) detectability strongly depends on the radial profile of the DM distribution. So if the GW is detected, the power index, that is, the DM density distribution would be determined very accurately. The DM density distribution obtained would make it clear how the IMBH has evolved from a seed black hole and whether the IMBH has experienced major mergers in the past. Unlike the  $\gamma$ -ray observations of DM annihilation, GW is just sensitive to the radial profile of the DM distribution and even to noninteracting DM. Hence, the effect we demonstrate here can be used as a new and powerful probe into DM properties.

#### I. INTRODUCTION

A large number of astrophysical and cosmological observations provide convincing evidence for the existence of dark matter (DM). The origin and nature of DM remain largely unknown, and are among the most challenging problems in current cosmology and most likely in particle physics.

Recently, the distribution of DM around a black hole (BH) has been under discussion in the context of indirect searches for DM annihilation signals with  $\gamma$ -ray observations. Gondolo and Silk [1] first suggested that the adiabatic growth of a BH creates a high density DM region, called the "spike", which enhances the DM annihilation rate. Subsequent work showed that the existence of a DM spike around a supermassive black hole turns out to be unlikely when one considers the effects of major merger events of the host galaxies [2], off-center formation of the seed BH [3], and scattering of dark matter particles by surrounding stars [4, 5]. On the other hand, a DM "minispike" around an intermediate-mass black hole (IMBH), with a mass range between  $10^2$  and  $10^6 \mathrm{M}_{\odot}$ , may survive if the IMBH never experienced any major mergers [6, 7], as is expected to be the case for the many IMBHs that have failed to merge into a supermassive BH.

The existence of such a spike structure is strongly dependent on the details of BH formation and the history of major mergers, which are far from clear. In this paper, we propose that future gravitational wave (GW) experiments can be used to probe the DM distribution around BHs. The existence of the dense DM region changes the gravitational potential and affects the orbit of an object around the BH. We consider GWs from the coalescence event of a compact binary consisting of a small mass object and an IMBH and evaluate the modification of the GW signal by the existence of a DM minispike associated with the IMBH. Such an event may be observed by future space-based interferometers such as the evolved Laser Interferometer Space Antenna (eLISA), the New Gravitational Wave Observatory (NGO) [8], and DECi-hertz Interferometer Gravitational wave Observatory (DECIGO) [9]. We further discuss whether the eLISA-NGO experiment is sensitive to the modification of the signal by the DM minispike.

Note that, while  $\gamma$ -ray observations can find the signal of DM annihilation if DM is a weakly interacting massive particle, the observation of GWs is just sensitive to the gravitational potential of the DM halo and applicable even for noninteracting DM. Therefore, future GW experiments offer a unique opportunity for testing the existence of the DM spike around BHs. Recently the GW signatures of the DM has also been considered by Macedo  $et\ al.[10]$ .

Let us describe the radial profile of the DM spike by a single power law  $\rho \propto r^{-\alpha}$  assuming a spherically symmetric distribution of DM. The adiabatic growth of the BH produces a dense spike in the inner region of the minihalo within a radius of  $r_{\rm sp} \sim 0.2r_h$ , where  $r_h$  is the radius of gravitational influence of the BH defined by  $M(< r_h) =$ 

 $4\pi \int_0^{r_h} \rho(r) r^2 dr = 2M_{\rm BH}$ , with  $M_{\rm BH}$  being the BH mass [4]. The final density profile of the spike depends on the power law index  $\alpha_{\rm ini}$  of the inner region of the initial minihalo as  $\alpha = (9 - 2\alpha_{\rm ini})/(4 - \alpha_{\rm ini})$  [1, 14]. If we assume the Navarro, Frenk, and White profile [11] for the initial condition ( $\alpha_{\rm ini} = 1$ ), we get  $\alpha = 7/3$ . A Very steep slope is generically predicted as we find  $2.25 < \alpha < 2.5$  for  $0 < \alpha_{\rm ini} < 2$ . Indeed, the largest plausible value of  $\alpha$  corresponds to an initially isothermal darkmatter profile  $\alpha_{\rm ini} = 2$ . Le Delliou *et al.* [12] have given an analytic estimate of the radial distribution of the profile. To be conservative, we restrict  $\alpha$  to below 3 throughout this paper.

In summary, in this paper, we assume the DM distribution of a minispike is described by

$$\rho(r) = \rho_{\rm sp} \left(\frac{r_{\rm sp}}{r}\right)^{\alpha} \quad (r_{\rm min} \le r \le r_{\rm sp}),\tag{1}$$

where  $\rho_{\rm sp}$  is the normalization of the DM density. For an IMBH with the mass of  $M_{\rm BH}=10^3 M_{\odot}$  and the total mass of the DM minihalo of  $M_{\rm halo}=10^6 M_{\odot}$ , we get  $\rho_{\rm sp}=379~M_{\odot}/{\rm pc}^3$  and  $r_{\rm sp}=0.33{\rm pc}$ . Beyond the spike radius  $r_{\rm sp}$ , the DM distribution obeys the NFW profile with the concentration parameter c=6.6 estimated based on the fitting formula given, e.g., in [13]. The minimum radial distance is taken to be  $r_{\rm min}=r_{\rm ISCO}$  where  $r_{\rm ISCO}$  is the innermost stable circular orbit (ISCO) given by  $r_{\rm min}=r_{\rm ISCO}=6GM_{\rm BH}/c^2$ .

#### II. FORMULATION

#### GWs from binary inspiral

Let us consider gravitational waves from a binary system consisting of an IMBH with a mass of  $M_{\rm BH} \sim 10^3 M_{\odot}$  and a compact object with a mass of  $\mu \sim 1 M_{\odot}$ . For simplicity, we make the following idealization. First, we treat the star as a test particle and we call it a "particle" in the following. Second, we assume that the DM density is unperturbed even when the star orbits in the DM minispike. Gravitational heating of the DM minispike due to the particle may be noticeable within the Hill sphere of the particle because of the gravity of the central IMBH. In the case of our  $1 M_{\odot}$ - $10^3 M_{\odot}$  binary, the Hill radius is 10% of the orbital radius and we ignore possible heating effects in the first order approximation. Then, the equation of motion for the particle is written as

$$\frac{d^2r}{dt^2} = -\frac{GM_{\text{eff}}}{r^2} - \frac{F}{r^{\alpha - 1}} + \frac{l^2}{r^3},\tag{2}$$

where l is the angular momentum of the particle per its mass, and  $M_{\text{eff}}$  and F are

$$M_{\text{eff}} = \begin{cases} M_{\text{BH}} - \frac{4\pi r_{\text{sp}}^{\alpha} \rho_{\text{sp}}}{3 - \alpha} r_{\text{min}}^{3 - \alpha}, & F = \begin{cases} \frac{4\pi G r_{\text{sp}}^{\alpha} \rho_{\text{sp}}}{3 - \alpha} & (r_{\text{min}} \le r \le r_{\text{sp}}), \\ 0 & (r < r_{\text{min}}). \end{cases}$$
(3)

In the first term of the right-hand side of Eq. (2), the DM minispike modifies the effective mass of the central IMBH. The second term contains information of the DM minispike radial distribution. The third term represents a centrifugal force. Note that the DM particles do not exist stably within  $r_{\rm min} = r_{\rm ISCO}$  and we assume  $\rho = 0$ . For  $r_{\rm min} \le r \le r_{\rm sp}$ , F represents the effect of DM assuming that the DM distribution is given by Eq. (1) for  $0 \le r \le r_{\rm sp}$ . Instead, the effective mass of the BH  $M_{\rm eff}$  is reduced to offset the extra mass in  $0 < r < r_{\rm min}$ .

If we assume that the second term is much smaller than the first term,

$$\varepsilon \left(\frac{r}{r_{\min}}\right)^{3-\alpha} \ll 1 \quad \left(\varepsilon \equiv \frac{Fr_{\min}^{3-\alpha}}{GM_{\text{eff}}}\right),$$

we can treat the term which involves information on the DM minispike as a perturbation and expand equations in powers of  $\varepsilon$ , which is a dimensionless parameter depending on the power index  $\alpha$ .

When the particle stably orbits around the IMBH at a constant radius R, the left-hand side of the equation of motion vanishes. In this case, the GW waveforms are given by

$$h_{+} = \frac{1}{r} \frac{4G\mu\omega_{s}^{2}R^{2}}{c^{4}} \frac{1 + \cos^{2}\iota}{2} \cos(2\omega_{s}t), \qquad (4)$$

$$h_{\times} = \frac{1}{r} \frac{4G\mu\omega_s^2 R^2}{c^4} \cos\iota \sin(2\omega_s t) \tag{5}$$

to the lowest order approximation where  $\iota$  is the inclination which is the angle between the normal to the orbit and the line of sight, and  $2\omega_s$  is the GW frequency.

### Waveforms including GW back-reaction

Next, we include the effect of the GW backreaction within the linearized theory of Einstein's general relativity. The orbital radius and frequency are no longer constant, because GW radiation energy  $E_{\rm GW}$  is taken from the orbital energy  $E_{\rm orbit}$  of the particle. The relation between the orbital radius R and the time t is given by the energy balance (e.g., Chap. 4 of [15]),

$$\frac{dE_{\text{orbit}}}{dt} = -\frac{dE_{\text{GW}}}{dt},\tag{6}$$

where

$$\frac{dE_{\text{orbit}}}{dt} = \left(\frac{G\mu M_{\text{eff}}}{2R^2} + \frac{4-\alpha}{2} \frac{\mu F}{R^{\alpha-1}}\right) \frac{dR}{dt} \tag{7}$$

$$\frac{dE_{\rm GW}}{dt} = \frac{32}{5} \frac{G\mu^2}{c^5} R^4 \omega_s^6.$$
 (8)

Using this relation, we can compute the orbital frequency  $\omega_s$  and R as a function of time. To include the GW backreaction in the GW waveforms, we replace the constant parameters  $\omega_s$  and R in Eqs. (4) and (5) by time-dependent functions  $\omega_s(t)$  and R(t). Then, we perform the Fourier transform  $\tilde{h}(f) = \int h(t) \exp(i2\pi ft) dt$  to compare the theoretical waveforms with GW experiments. The stationary phase approximation enables us to obtain the GW waveforms in Fourier space expanded in  $\varepsilon$  (e.g., Chap. 4 of [15]),

$$\tilde{h}_{+}(f) = \left(\frac{5}{24}\right)^{1/2} \frac{e^{i\Psi(f)}}{\pi^{2/3} f^{7/6}} \frac{c}{r} \left(\frac{GM_c}{c^3}\right)^{5/6} \frac{1 + \cos^2 \iota}{2} \left[1 + \frac{7 - 2\alpha}{3} \left(\frac{GM_{\text{eff}}}{\pi^2 r_{\min}^3 f^2}\right)^{(3-\alpha)/3} \varepsilon + \cdots\right],\tag{9}$$

$$\tilde{h}_{\times}(f) = \left(\frac{5}{24}\right)^{1/2} \frac{ie^{i\Psi(f)}}{\pi^{2/3} f^{7/6}} \frac{c}{r} \left(\frac{GM_c}{c^3}\right)^{5/6} \cos \iota \left[1 + \frac{7 - 2\alpha}{3} \left(\frac{GM_{\text{eff}}}{\pi^2 r_{\min}^3 f^2}\right)^{(3-\alpha)/3} \varepsilon + \cdots\right],\tag{10}$$

$$\Psi = 2\pi f \left( t_c + \frac{r}{c} \right) - \Phi_0 - \frac{\pi}{4} + 2 \left( \frac{GM_c}{c^3} 8\pi f \right)^{-5/3} + \Delta \Psi, \tag{11}$$

with

$$\Delta\Psi = 2\left(\frac{GM_c}{c^3}8\pi f\right)^{-5/3} \left[\frac{10}{3} \frac{2\alpha - 5}{2\alpha - 11} \left(\frac{GM_{\rm eff}}{\pi^2 r_{\rm min}^3 f^2}\right)^{(3-\alpha)/3} \varepsilon - \frac{5}{9} \frac{(2\alpha - 1)(4\alpha - 11)}{4\alpha - 17} \left(\frac{GM_{\rm eff}}{\pi^2 r_{\rm min}^3 f^2}\right)^{[2(3-\alpha)]/3} \varepsilon^2 + \cdots\right],\tag{12}$$

where  $t_c$  is the value of retarded time at coalescence,  $\Phi_0$  is the value of the phase at coalescence,  $M_c = \mu^{3/5} M_{\text{eff}}^{2/5}$  is the chirp mass, and  $\Psi = \int 2\omega_s(t)dt$  is the phase of the GW waveform. These expansions are valid for the frequency f for which higher order terms are negligible.

In Eq. (11), the phase of the GW is modified by the presence of the DM, which is expanded in powers of  $\varepsilon$ . Since GW interferometers are very sensitive to the phase of the signal, this phase difference is crucial for distinguishing the existence of the DM minispike. In Fig. 1, we plot the phase difference  $\Delta\Psi$  caused by the DM minispike, taking into account terms up to second order in  $\varepsilon$ . We see  $\Delta\Psi$  increases for low frequencies and for large  $\alpha$ . This can be explained by the fact that the orbit of the object is affected only by the DM mass inside the orbital radius. More phase difference is produced when the inner mass is large. As shown in Fig. 2, the enclosed DM mass increases as the radius or  $\alpha$  increases. Since a low frequency of the GW corresponds to a large orbital radius, a large phase difference is produced at low frequencies. A larger value of  $\alpha$ , or equivalently a steeper density distribution, leads to a larger inner mass, which also results in a larger phase difference.

## III. OBSERVATION OF GWS

#### Matched filtering

Let us discuss whether or not this effect is testable by future GW experiments. The search for GW signals is performed by matched filtering analysis, in which one correlates detector output with theoretical template. The

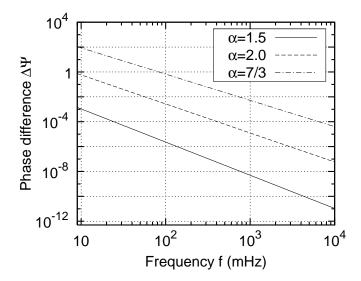


FIG. 1: Phase difference  $\Delta\Psi$  against frequency. Solid line is for  $\alpha=1.5$ , dashed line is for  $\alpha=2.0$ , and dot-dashed line is for  $\alpha=7/3$ .

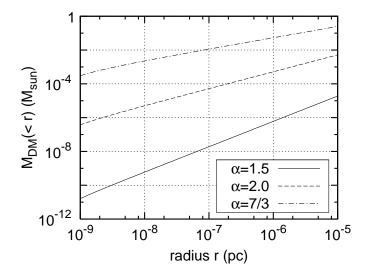


FIG. 2: Mass of DM minispike within orbital radius r. A steeper density distribution contains more DM mass within the radius r. The solid line is  $\alpha = 1.5$ , the dashed line is  $\alpha = 2.0$ , and the dot-dashed line is  $\alpha = 7/3$ .

signal-to-noise ratio obtained in the matched filtering technique is defined by

$$\left(\frac{S}{N}\right)^{2} = \frac{\left[\int_{f_{\text{ini}}}^{\infty} df \, \frac{\tilde{h}\left(f\right)\tilde{h}_{t}^{*}\left(f\right) + \tilde{h}^{*}\left(f\right)\tilde{h}_{t}\left(f\right)}{S\left(f\right)}\right]^{2}}{\int_{f_{\text{ini}}}^{\infty} df \, \frac{\left|\tilde{h}_{t}\left(f\right)\right|^{2}}{S\left(f\right)}},\tag{13}$$

where  $\tilde{h}(f)$  is the GW signal coming to the detector,  $\tilde{h}_t(f)$  is the template, S(f) is the spectral density of the detector noise, and  $f_{\text{ini}}$  is the frequency of the inspiral GW when the observation started. In the following example, we assume the eLISA experiment, whose noise spectrum is given in Ref. [8].

In Eq. (13), the numerator is a noise-weighted correlation between the template and the true signal, and the denominator is the renormalization factor. When the template matches the true waveform, S/N is maximized. Thus,

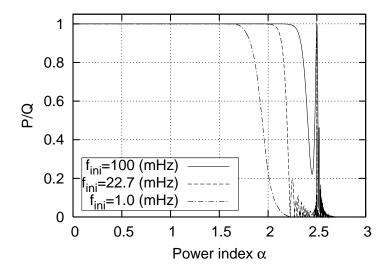


FIG. 3: P/Q against power index  $\alpha$ . Three different curves show P/Q for three different values of initial frequency  $f_{\rm ini}$ , namely different observation time. The solid line is for  $f_{\rm ini} = 100$  mHz, the dashed line is for  $f_{\rm ini} = 22.7$  mHz and the dot-dashed line is for  $f_{\rm ini} = 1.0$  mHz.

S/N is an indicator to tell us whether the waveform of the template is present in the detector or not. We would claim detection of GW if the associated S/N ratio is larger than the predefined threshold value. In the literature, e.g., Ref. [16], S/N > 8 is required to claim detection.

### Detectability of the effect of a DM minispike around an IMBH

Let us consider an observation of GWs from the  $1M_{\odot}$  particle inspiraling into the  $10^3 M_{\odot}$  IMBH, which would be detectable by the eLISA experiment. We assume this binary is surrounded by a DM mini-spike whose distribution is given by Eq. (1). In this setup, a frequency integration from  $f_{\rm ini} = 22.7$  mHz corresponds to a 5.0 yr observation until the coalescence (corresponding roughly to the expected eLISA frequency band and observation time). Note that when  $f_{\rm ini} = 22.7$ mHz, the particle is about  $10^{-8}$  pc away from the IMBH and well within the minispike.

In Fig. 3, we show how much the S/N is degraded when one applies a template predicted without considering the DM effect on the signal with the DM effect. The vertical axis represents a degradation rate P/Q, where P is S/N calculated assuming a template of a waveform without the DM effect ( $\varepsilon \to 0$ ) and Q is S/N calculated with a template including the DM effect up to the second order. If the effect of the DM is small, there is little difference between the two templates and P/Q becomes 1. Conversely, if DM potential induces significant phase difference, the value of P decreases, since the template and the signal have less correlation.

As discussed in the previous section, the phase difference becomes significant for large  $\alpha$ , and, from Fig. 3, we find P/Q largely deviates from 1 for  $\alpha \gtrsim 2$ . This means that in order to extract inspiral signals under the effect of a DM minispike, we must prepare templates including the DM effect when  $\alpha \gtrsim 2$ . For example, a GW signal that gives S/N=8 when we use the correct template would then give S/N=0.8 if we use the incorrect one and P/Q=0.1. We miss this signal if we do not take account of the effect of a DM minispike. This result in turn indicates that GW observation can distinguish whether a DM minispike of  $\alpha \gtrsim 2$  exists around the IMBH.

In Fig. 3, we also plot the cases for different initial integration frequencies, which corresponds to different observation time. Since the phase difference becomes larger at low frequency, P/Q is suppressed for smaller value of  $\alpha$  when one observes a longer time period. The peak seen at  $\alpha = 2.5$  originates from the zero crossing of the first term of Eq. (12).

#### IV. CONCLUSION

It has been expected that  $\gamma$ -ray and/or neutrino observations on DM halos enable us to study properties of anni-

hilating DM particles (e.g., Ref. [17]). In this paper, we proposed a new method to explore a dense DM minihalo, the so-called DM minispike, using GW signals that is more powerful when DM does not annihilate. Namely, we have demonstrated a method to probe the DM distribution around an IMBH by using GW direct detection experiments. Considering a GW signal from a compact object inspiraling into an IMBH, we have computed how the GW waveform is modified by the gravitational potential of the DM halo. Thanks to the fact that a GW interferometer measures the phase of the signal with very good accuracy, we found that a GW experiment such as eLISA and NGO is sensitive to the phase shift caused by the DM potential. Indeed, we found that the GW observation can detect the DM effect when DM does not annihilate and its profile is steep enough. Therefore, GW observation would be a complementary method for testing the existence of a DM distribution: while  $\gamma$ -ray and/or neutrino observations are powerful to probe annihilating DM particles, the GW test offers a unique opportunity to detect the presence of nonannihilating DM. This may even offer hints to the formation history of BHs, since formation of DM spikes strongly depends on how BHs evolved.

In future work, we plan to extend the investigation for different values of mass distribution parameters, such as the power index  $\alpha$  and the mass of the compact objects and the halo. We will also estimate to what degree future GW experiments can determine the mass distribution by computing expected errors on the parameters.

We thank Jun'ichi Yokoyama for his valuable comments. This work is supported by JSPS KAKENHI Grant No. 23340058 and No. 25103504. S.K. is partially supported by the Grant-in-Aid for Scientific Research No. 24740149. The work of J.S. is supported in part by ERC Project No. 267117 (DARK) hosted by Université Pierre et Marie Curie - Paris 6.

- \* Electronic address: eda@resceu.s.u-tokyo.ac.jp
- P. Gondolo and J. Silk, Phys. Rev. Lett. 83, 1719 (1999).
- [2] D. Merritt, M. Milosavljevic, L. Verde and R. Jimenez, Phys. Rev. Lett. 88, 191301 (2002).
- [3] P. Ullio, H.S. Zhao and M. Kamionkowski, Phys. Rev. D 64, 043504 (2001).
- [4] D. Merritt, Phys. Rev. Lett. 92, 201304 (2004).
- [5] G. Bertone and D. Merritt, Phys. Rev. D 72, 103502 (2005).
- [6] H. -S. Zhao and J. Silk, Phys. Rev. Lett. 95, 011301 (2005).
- [7] G. Bertone, A. R. Zentner, and J. Silk, Phys. Rev. D 72, 103517 (2005).
- [8] P. Amaro-Seoane, S. Aoudia, S. Babak, P. Binetruy, E. Berti, A. Bohe, C. Caprini, M. Colpi, et al., arXiv:1201.3621.
- [9] S. Kawamura, M. Ando, N. Seto, S. Sato, T. Nakamura, K. Tsubono, N. Kanda, T. Tanaka et al., Classical Quantum Gravity 28, 094011 (2011).
- [10] C. F. B. Macedo, P. Pani, V. Cardoso, and L. C. B. Crispino, arXiv:1302.2646.
- [11] J. F. Navarro, C. S. Frenk, and S. D. M. White, Astrophys. J. 462, 563 (1996).
- [12] M. Le Delliou, R. N. Henriksen, and J. D. MacMillan, Astron. Astrophys. 526, A13 (2011).
- [13] A. R. Duffy, S. Joop, S. T. Kay, and C. Dalla Vecchia, Mon. Not. R. Astron. Soc. 390, L64 (2008).
- [14] G. D. Quinlan, L. Hernquist, and S. Sigurdsson, Astrophys. J. 440, 554 (1995).
- [15] M. Maggiore, Gravitational Waves: Theory and Experiments (Oxford University Press, 2007), Vol. 1.
- [16] B. Abbott et. al. (LIGO Scientific Collaboration) Phys. Rev. D 78, 042002 (2008).
- [17] M. Ackermann et. al. (Fermi-LAT Collaboration), Astrophys. J. 761, 91A (2012).