

Planet Hunters. V. A Confirmed Jupiter-Size Planet in the Habitable Zone and 42 Planet Candidates from the *Kepler* Archive Data¹

Ji Wang², Debra A. Fischer², Thomas Barclay^{3,4}, Tabetha S. Boyajian², Justin R. Crepp⁵, Megan E. Schwamb^{6,7}, Chris Lintott^{8,9}, Kian J. Jek¹⁰, Arfon M. Smith⁹, Michael Parrish⁹, Kevin Schawinski¹¹, Joseph R. Schmitt², Matthew J. Giguere², John M. Brewer², Stuart Lynn⁹, Robert Simpson⁸, Abe J. Hoekstra¹⁰, Thomas Lee Jacobs¹⁰, Daryll LaCourse¹⁰, Hans Martin Schwengeler¹⁰, Mike Chopin¹⁰ Rafal Herszkowicz¹⁰

ji.wang@yale.edu

ABSTRACT

We report the latest Planet Hunter results, including PH2 b, a Jupiter-size ($R_{\text{PL}} = 10.12 \pm 0.56 R_{\oplus}$) planet orbiting in the habitable zone of a solar-type star. PH2 b was elevated from candidate status when a series of false positive tests yielded a 99.9% confidence level that transit events detected around the star KIC 12735740 had a planetary origin. Planet Hunter volunteers have also discovered 42 new planet candidates in the *Kepler* public archive data, of which 33 have at least three transits recorded. Most of these transit candidates have orbital periods longer than 100 days and 20 are potentially located in the habitable zones of their host stars. Nine candidates were detected with only two transit events and the prospective periods are longer than 400 days. The

¹This publication has been made possible by the participation of more than 200,000 volunteers in the Planet Hunters project. Their contributions are individually acknowledged at <http://www.planethunters.org/authors>

²Department of Astronomy, Yale University, New Haven, CT 06511 USA

³NASA Ames Research Center, M/S 244-30, Moffett Field, CA 94035, USA

⁴Bay Area Environmental Research Institute, Inc., 560 Third Street West, Sonoma, CA 95476, USA

⁵Department of Physics, University of Notre Dame, 225 Nieuwland Science Hall, Notre Dame, IN 46556, USA

⁶Department of Physics, Yale University, P.O. Box 208121, New Haven, CT 06520, USA

⁷Yale Center for Astronomy and Astrophysics, Yale University, P.O. Box 208121, New Haven, CT 06520, USA

⁸Oxford Astrophysics, Denys Wilkinson Building, Keble Road, Oxford OX1 3RH

⁹Adler Planetarium, 1300 S. Lake Shore Drive, Chicago, IL 60605, USA

¹⁰Planet Hunters

¹¹Institute for Astronomy, Department of Physics, ETH Zurich, Wolfgang-Pauli-Strasse 16, CH-8093 Zurich, Switzerland

photometric models suggest that these objects have radii that range between Neptune to Jupiter. These detections nearly double the number of gas giant planet candidates orbiting at habitable zone distances. We conducted spectroscopic observations for nine of the brighter targets to improve the stellar parameters and we obtained adaptive optics imaging for four of the stars to search for blended background or foreground stars that could confuse our photometric modeling. We present an iterative analysis method to derive the stellar and planet properties and uncertainties by combining the available spectroscopic parameters, stellar evolution models, and transiting light curve parameters, weighted by the measurement errors. Planet Hunters is a citizen science project that crowd-sources the assessment of NASA *Kepler* light curves. The discovery of these 43 planet candidates demonstrates the success of citizen scientists at identifying planet candidates, even in longer period orbits with only two or three transit events.

Subject headings: Planets and satellites: detection - surveys

1. Introduction

The past two decades have ushered in a new subfield in astronomy with the discovery of exoplanets. More than 800 exoplanets have been detected as of October 2012 (Wright et al. 2011; Schneider et al. 2011). The majority of known exoplanets have been discovered by one of two methods, the Doppler (radial velocity) technique or photometric transit measurements. The combination of these two methods is particularly powerful since it yields both planet mass and radius, which cannot be obtained by using either of the methods alone. This information helps to reveal the planet composition and structure (Madhusudhan et al. 2012; Fortney & Nettelmann 2010), and provides insight about planet formation and evolution (Carter-Bond et al. 2012; Boué et al. 2012; Rice et al. 2012).

The NASA *Kepler* spacecraft was launched on March 7, 2009. The mission is monitoring $\sim 160,000$ stars with a relative photometric precision of ~ 20 ppm in 6.5 h for $K_p=12$ mag stars to search for exoplanets (Koch et al. 2010). More than 2300 planet candidates have been announced by analyzing the first 16 month *Kepler* data (Batalha et al. 2012). By most estimates, the fraction of actual planets among the planet candidates is greater than 90% (Lissauer et al. 2012; Morton & Johnson 2011). Most of the *Kepler* planet candidates have radii that are comparable to or smaller than Neptune (Borucki et al. 2011; Batalha et al. 2012). If the planet masses are also comparable to Neptune, the induced stellar velocity amplitudes will be small, presenting an observational challenge for Doppler follow-up to measure the planet mass. As a result, only $\sim 1 - 2\%$ of *Kepler* planet candidates have been confirmed by radial velocity measurements. In some rare cases, transit timing variations (TTVs) of multi-planet systems have been modeled to confirm the planetary status of *Kepler* candidates (Holman et al. 2010; Lissauer et al. 2011; Ford et al. 2012). Recently, statistical analysis has been used to estimate false positive probabilities for whether a

transiting object is planetary in nature; for very high confidence levels, candidates have been promoted to *bona fide* planet status (Fressin et al. 2013).

The *Kepler* team uses a wavelet-based algorithm called transit planet search (TPS) (Jenkins et al. 2002, 2010; Tenenbaum et al. 2012) to detect transits of exoplanets. Transit-like signals with a detection significance greater than 7.1σ and at least three transits are visually examined by the *Kepler* team in order to confirm or reject spurious results. While the algorithms are effective and efficient, a small fraction of planet candidates can slip past the TPS algorithm. In principle, human observers could also detect many of the transit events; however, the sheer number of light curves is daunting. There are currently more than two million quarter-year light curves for the 160,000 stars in the *Kepler* field.

The Planet Hunters project¹ is one of the Zooniverse projects² (Lintott et al. 2008, 2011; Fortson et al. 2012) and was launched on 2010 December 16 to search for transiting planets in the first quarter of *Kepler* public archive data (Fischer et al. 2012). As of 2012 November, 13 quarters of data have been released by the *Kepler* Mission into a public archive hosted by the Mikulski Archive for Space Telescopes (MAST³) at the Space Telescope Science Institute and by the NASA Exoplanet Archive⁴. These data are being processed on the Planet Hunters site and the collective of more than 200,000 volunteers around the globe has contributed ~ 100 man-years to the visual inspection of *Kepler* light curves.

In this paper, we present an update of the research progress by the Planet Hunters participants: 43 new planet candidates have been discovered, including 40 candidates with periods longer than 100 days. One of these objects has a planet confidence level of 99.92%, high enough to be considered a confirmed planet and we identify this object as PH2 b. At least three transits have been detected for 34 of the candidates. For nine planet candidates, only two transits were found in the light curves and a watch list has been established with the predicted time for expected future transit events. Twenty of the candidates are potentially in the habitable zone and model fits of the light curves suggest that their radii range from a few to more than ten times the radius of the Earth (a Neptune to Jupiter range of radii). We obtained follow-up observations for nine of the brighter stars including spectra from Keck HIRES (Vogt et al. 1994) to improve the stellar parameters and we obtained high spatial resolution imaging of four host stars using Keck NIRC2 adaptive optics (Wizinowich et al. 2000a).

We briefly introduce the Planet Hunters project in §2 and describe our false positive tests in §3, follow-up spectroscopy in §4 and orbit modeling in §5. In §6, we discuss the discovery of 43 new planet candidates, including a Jupiter-size planet orbiting in the habitable zone of its host star

¹<http://www.planethunters.org/>

²<https://www.zooniverse.org/>

³<http://archive.stsci.edu>

⁴<http://exoplanetarchive.ipac.caltech.edu>

and new multi-planet systems. We discuss the overlap between these candidates and the transit crossing events (TCEs) identified by Tenenbaum et al. (2012) in §7.

2. Planet Hunters: A Citizen Science Partnership

In the past two years, Planet Hunters have identified hundreds of planet candidates that were also found by the *Kepler* TPS algorithms. Because those detections had already been announced by the *Kepler* team, we did not publish independent detections. However, a few unique systems were identified that had been overlooked by the *Kepler* automatic detection and validation pipeline. Fischer et al. (2012) reported two planet candidates, KIC 10905746 b and KIC 6185331 b. Lintott et al. (2012) announced KIC 4552729 b, which shows evidence of transit timing variations, and KIC 10005758 c, which is a second candidate to the host star of a *Kepler*-detected planet candidate, KIC 10005758 b (Batalha et al. 2012). Schwamb et al. (2012a) discovered PH1 b, a confirmed circumbinary planet in a ~ 137 day orbit around an eclipsing binary (EB) in a quadruple stellar system. Schwamb et al. (2012b) carried out a systematic analysis and showed that participants on the Planet Hunter site are most effective at detecting transiting planet candidates with radii larger than 4 Earth radii; smaller planets tend to be lost in the noise and are best retrieved with mathematical algorithms.

For each star in a *Kepler* observation quarter, the light curve is cut into three equal pieces with 5 day overlap at the ends. This ~ 30 -day light curves are presented to participants for identifying possible planet candidate. Currently, data from Q1, Q2, Q3, Q4, Q5, and Q7 have been uploaded and screened. The inspections are randomly distributed among all stars with approximately 10 people viewing each light curve in Q1 and 5 people viewing each light curve in Q2, Q3, Q4, Q5 and Q7. Transit identifications by Planet Hunter volunteers are extracted from the database by weighting the results from multiple participants (Schwamb et al. 2012b) and are then inspected by the science team. We used Q1, Q2, Q3, Q4, Q5 and Q7 to discover the candidates. After identification of planet candidates, we used Q1-Q13 data to derive orbital and stellar parameters for these systems.

Another effective tool for identifying candidates is the object-orientated discussion, *Talk*⁵, which is integrated into the Planet Hunters classification interface. *Talk* is designed to enable discussion amongst Planet Hunters volunteers and to facilitate volunteer-led analysis of interesting light curves that can then be easily brought to the attention of the science team. Forum-style message boards are hosted on *Talk* where each ~ 30 -day light curve presented on the main Planet Hunters classification interface has a dedicated page. Volunteers can write comments, add searchable Twitter-like hash tags, create longer side discussions, and group similar light curves together

⁵<http://talk.planethunters.org> - The code is available under an open-source license at <https://github.com/zooniverse/Talk>

in collections. Inside of *Talk*, Planet Hunters volunteers can examine all of the additional light curve data (not just the 30-day segment) available for interesting targets.

For Planet Hunters who opt to use *Talk* after classifying a light curve, there is significant expertise available from a core of dedicated volunteers. Co-authors Kian Jek, Abe J. Hoekstra, Thomas Lee Jacobs, Daryll LaCourse, and Hans Martin Schwengeler have led an effort to collect transit candidates and to carry out transit modeling and initial vetting for false positives. Their vetted lists contained the 43 candidates presented in this paper.

3. Vetting the Transit Candidates: False Positive Tests

After transit candidates are detected by volunteers, the science team carries out an extensive effort to eliminate false positives that can occur from background blends or on-source grazing and eclipsing binaries (Batalha et al. 2010; Prša et al. 2011; Rowe et al. 2010). A number of techniques have been developed to identify these interlopers (Torres et al. 2011). As a first step, we reject light curves that have a V-shape, suggesting an eclipsing binary star. We examined all of the prospective transit curves for changing transit depths that can occur when a nearby star contributes a variable amount of flux to eclipsing binaries. Often the background variability is quarter-dependent, changing as the instrumental point spread function (PSF) varies. Another clear sign of an eclipsing binary star is variation in the transit depth for even and odd transits or a strong signal during secondary eclipse. In addition to these checks, we developed code to check for pixel centroid offsets during the time of the prospective transit that are diagnostic of an off-target source. Although we were limited in our follow-up efforts by the availability of telescope time (for both spectroscopic and adaptive optics observations), we obtained follow-up observations for nine of our transit candidates.

3.1. Pixel Centroid Offset Analysis

The *Kepler* light curve files contain information on both the position of the star at a given time (flux-weighted centroids, called MOM_CENTR1 and MOM_CENTR2) and the predicted position the star should be in based on the position of reference stars (called POS_CORR1 and POS_CORR2). By subtracting one from the other we can find how much the position of the star differs from its predicted position. We measured the flux difference during the prospective transit and immediately after transit to search for centroid shifts. If the transit occurs on a star other than the target star the centroid position should move in the direction away from that star by an amount proportional to the transit depth (Bryson et al. 2013). The magnitude of the shift can be used to calculate how far away this source is from the target. Table 4 reports the pixel centroid offset significance: the ratio of pixel centroid offset and the measurement error. Even if no obvious shift is seen, we can still calculate a confusion region around the star. In our false positive analysis we use the $3\text{-}\sigma$ confusion radius as the outer limit on the separation between the target and a false

positive source.

Pixelated flux time series measurements are available from the target pixel files. This provides another false positive test. If flux changes take place outside *Kepler* aperture, this is a strong indication that the observed flux change within aperture is a result of contamination rather than planet transit. We used the PyKE analysis tool (Still & Barclay 2012) for this analysis.

3.2. Transit Depth Variation and Secondary Eclipse Search

The light curve of an eclipsing binary will show different transit depths if the two stars do not have identical radii. Thus, eclipsing binary stars are likely to exhibit transit variations depending on whether the transiting body is the primary or secondary star. We therefore search for possible transit depth variations between odd and even numbered transits. No significant variations were detected in light curves for the planet candidate presented here.

For many eclipsing binaries, a secondary eclipse could also be detected since the stellar signal is so strong (compared to secondary eclipse of a planet). We perform a secondary eclipse search using a phase-folded light curve with stellar photometric variability removed. PyKE (Still & Barclay 2012) is used to flatten and fold the light curve in phase. We only find one larger than $3\text{-}\sigma$ detection, which is for KIC 4760478 at the phase of 0.437 (assuming primary transit takes place at the phase of 0) with a significance of 3.3σ . The depth of the secondary transit for KIC 4760478 is 2518 ± 758 ppm. Other than that, we do not detect any significant sign of a secondary eclipse signal, which is a necessary condition for the planetary origin of the transit.

3.3. Adaptive Optics Imaging

To help rule out false-positive scenarios, we acquired high spatial resolution images for four stars: KIC 4820550, KIC 4947556, KIC 9958387, and KIC 12735740 using NIRC2 (instrument PI: Keith Matthews) and the Keck II Adaptive Optics (AO) system (Wizinowich et al. 2000b). The AO images were obtained on UT 2012 October 21 with excellent seeing of less than 0.3 arcsec. Our observations consist of dithered frames obtained with the K filter. We used the narrow camera setting (10 mas pix^{-1} plate scale) to provide fine spatial sampling of the instrument point-spread function. For each star, we acquired at least 90 seconds of on-source integration time. Complementary data taken with the J-filter helped to distinguish between speckles and off-axis sources in several cases.

Raw NIRC2 data was processed using standard techniques to replace hot pixels, flat-field the array, subtract thermal background radiation, and align and co-add frames. The primary star was not saturated in any individual image. We did not find any evidence for neighboring sources in either the raw or processed data (Figure 1). Our diffraction-limited observations rule out the

presence of companions and background sources as listed in Table 1 for several characteristic angular separations. Contrast is calculated by measuring the flux from scattered light relative to the stellar peak. Specifically, we calculate the standard deviation of intensity inside a box of size 3×3 FWHM (full-width at half-maximum), where the FWHM corresponds to the spatial scale of a speckle (≈ 45 mas). The results from each box are then azimuthally averaged to produce a radial profile. We nominally achieve (at least) 4 magnitudes of contrast (10σ) at $0.5''$.

4. Stellar Properties

For most of the planet candidates, we adopted stellar parameters from the *Kepler* Input Catalog (KIC). According to Brown et al. (2011), stellar radii from KIC have typical error bars of 0.2 dex, corresponding to a percentage error of 58%; typical error bars are 0.5 dex for $\log g$ and 200 K for T_{eff} .

For one star, KIC 8012732, there were no available KIC parameters so we estimated the effective temperature for this star from the $g - r$ color, using the color-temperature relations from Pinsonneault et al. (2012). We do not know the amount of reddening for this star and we found that adopting reddening values in the range 0.0 to 0.1 translates to a large uncertainty for T_{eff} values, from 5536 K to 6517 K. We adopted an intermediate T_{eff} of 6000 K with an error bar of 500 K. We also arbitrarily adopt a corresponding main sequence value for $\log g$ of 4.3 ± 0.5 and $[\text{Fe}/\text{H}]$ of 0.0 ± 0.5 .

4.1. Spectroscopic analysis

We obtained spectra for nine relatively bright stars using Keck HIRES (Vogt et al. 1994) on UT 2012 October 07: KIC 2581316, KIC 4472818, KIC 4820550, KIC 4947556, KIC 9147029, KIC 9958387, KIC 11253827, KIC 11392618 and KIC 12735740. The spectra have a resolution of $\sim 55,000$ with signal-to-noise ratios typically greater than ~ 50 at around 5160 \AA . We used Spectroscopy Made Easy (SME) (Valenti & Piskunov 1996; Valenti & Fischer 2005) to model our observed spectra and to derive best-fit stellar parameters for T_{eff} , $\log g$, $[\text{Fe}/\text{H}]$, $[\alpha/\text{Fe}]$ and $v \sin i$. The parameter uncertainties were estimated by running a grid of models with different initial guesses for T_{eff} and either using the standard deviation of the output model parameters or the error analysis of Valenti & Fischer (2005) (whichever was larger). The SME results are summarized in Table 2. Figure 2 shows the comparison of $\log g$, T_{eff} and $[\text{Fe}/\text{H}]$ between SME results and KIC values. They are generally in agreement within reported error bars.

Although we have metallicity measurement precisions ranging from 0.03 to 0.09 dex for nine stars with SME analysis, given the median measurement uncertainty of ~ 0.5 dex from the KIC for other host stars, no definitive conclusion can be made with regards to correlation between planet occurrence and stellar metallicity.

4.2. Isochrone interpolation

We used KIC values or (when available) the output of SME as input for Yonsei-Yale Isochrone interpolation (Demarque et al. 2004) in order to infer stellar properties such as mass, radius and luminosity. A total of 1000 Monte Carlo trials were run using input parameters (T_{eff} , $\log g$, $[\text{Fe}/\text{H}]$ and $[\alpha/\text{Fe}]$), randomly drawn from a Gaussian distribution scaled to the standard deviation of stellar parameter uncertainties. Stellar age and $[\alpha/\text{Fe}]$ are also required inputs for the isochrone interpolation. We included a wide stellar age range of 0.08 to 15 Gyr and a range in $[\alpha/\text{Fe}]$ of 0.0 to 0.5 for our Monte Carlo trials in order to explore a large parameter space. The lower right panel of Figure 2 shows the comparison between Yonsei-Yale model inferred stellar radii and those from KIC. The stellar radii from these two sources are generally consistent with each other within error bars. Stellar mass, radius and luminosity were then inferred based on the mean and standard deviation of the outputs from the Yonsei-Yale Isochrone interpolation.

4.3. Chromospheric activity and photometric activity

The Ca II H&K core emission is commonly used as a diagnostic of chromospheric activity in stars (Gray & Nagar 1985; Gunn et al. 1998; Gizis et al. 2002; Isaacson & Fischer 2010) and this feature is included in the spectral format of our Keck HIRES observations. To account for different continuum flux levels near the Ca II lines for stars of different spectral types, the core emission is often parameterized as $\log R'_{\text{HK}}$, a logarithmic fraction of the flux in the H & K line cores to photospheric contributions from the star. Chromospheric activity declines with stellar age (typically, subgiants show very low activity), so cluster stars of known ages have been used to calibrate $\log R'_{\text{HK}}$ to rotation periods and ages (Noyes et al. 1984). Because the Kepler field stars tend to be faint and the obtained spectra have low signal-to-noise ratios, our usual pipeline analysis of chromospheric activity often fails. Therefore we used stars on the California Planet Search (CPS) programs as a comparison library. Matching with stars with similar effective temperatures, we carried out a visual inspection of the Ca II H&K core emission to estimate $\log R'_{\text{HK}}$ for the set of nine stars with HIRES spectra. Figure 3 shows our Keck HIRES spectra centered on the Ca II H lines (3968.5 Å) for the Sun and the nine stars observed at Keck.

In addition to Chromospheric activity, we checked the photometric activity of the stars in our sample. The light curve of each quarter was normalized to its median and then stitched using PyKE (Still & Barclay 2012). The photometric variability is indicated by the ratio of out-of-transit flux standard deviation and the median flux. The adopted stellar parameters and properties for all 43 stars are summarized in Table 3.

5. An Iterative Approach to Stellar and Planet Property Determination

Kepler light curves for quarters 1–13 were de-trended and normalized for all planet candidates that passed the false positive tests. The light curves for these 43 stars were phase-folded and fitted with a model described by Mandel & Agol (2002). The free parameters in our model include orbital period, eccentricity e , argument of periastron ω , inclination i , the ratio of semi-major axis and stellar radius a/R_* , the radius ratio of planet and star R_{PL}/R_* , mid transit time, linear limb darkening and quadratic limb darkening parameters. A Levenberg-Marquardt least squares algorithm was used to find the best-fit parameters. Uncertainties associated with parameters were estimated with a bootstrapping process in which the data points in transit light curves are perturbed based on photometric measurement uncertainty and the initial guess is perturbed based on standard deviation of previous runs.

There are often several types of data that offer constraints on the stellar attributes and orbital parameters. Unfortunately, the data quality is uneven and some data may be missing altogether. We developed a code to consider the data quality and to combine all available information in order to obtain self-consistent determinations of stellar and orbital parameters along with uncertainties. We iterate between a photometric determination of a/R_* and an estimate of a/R_* derived from the stellar parameters. Time-series photometry observations yield a distribution for the value of a/R_* that we derive from the transit light curve model. The uncertainty of the stellar parameters and the quality of the mass and radius from the isochrone analysis lead to a separate distribution for the “evolution-model-determined” value for a/R_* . One set of a/R_* distribution helps to constrain parameter space that leads to the other set of a/R_* distribution. After few iterations, two sets of a/R_* distribution converge and a self-consistent stellar and orbital solution is thus obtained. This code was used to evaluate all planet candidates in this paper and the derived orbital parameters are listed in Table 4 and the phase-folded light curves are presented in Figures 4 and 5.

Figure 6 shows the comparison of $\log g$, T_{eff} , $[\text{Fe}/\text{H}]$ and stellar radius between the iterative method and KIC or SME values (when available). T_{eff} and $[\text{Fe}/\text{H}]$ are generally consistent except for one outlier, KIC 4902202. KIC 4902202 is at the fainter end of our planet candidates with a Kep mag of 15.58. We suspect that the stellar characterization error is probably due to the faintness of the star. The tendency for overestimated $\log g$ values in the KIC catalog has been noted by Brown et al. (2011) and Verner et al. (2011), this results in underestimated stellar radii in the KIC data.

5.1. Equilibrium Temperature

The planet candidate equilibrium temperature is calculated after running the iterative code discussed above. Two parameters, T_{eff} and a/R_* , are used to infer the equilibrium temperature

with the following equation:

$$T_{\text{PL}} = T_{\text{eff}} \cdot \left(\frac{1 - \alpha}{4\varepsilon} \right)^{\frac{1}{4}} \cdot \left(\frac{a}{R_*} \right)^{-\frac{1}{2}}, \quad (1)$$

where α is albedo and ε is emissivity. We adopt $\alpha = 0.3$ and $\varepsilon = 0.9$, which are typical values for Neptune and Jupiter in the solar system. Because orbital eccentricity is barely constrained for most of the systems, zero eccentricity is assumed in calculation; a moderate eccentricity does not significantly change the value of T_{PL} but changes the uncertainties.

Figure 7 shows the distribution of planet candidates with equilibrium temperatures that range from 218 K to 525 K. Depending on the orbital eccentricity or atmospheric albedo or emissivity, some of these planet candidates may have equilibrium temperatures consistent with habitable planets for at least a fraction of their orbits. The smallest of these candidates is KIC 4947556 b ($R_P = 2.60 \pm 0.08 R_{\oplus}$, $T_{\text{PL}} = 277 \pm 6\text{K}$). Eight other candidates are also smaller than Neptune but have larger uncertainties in their radii. The median metallicity (i.e., $[\text{Fe}/\text{H}]$) of the stellar hosts is -0.08 dex.

6. New Planet Candidates

Table 4 contains only three planet candidates with orbital periods shorter than 100 days: KIC 4472818 (70.97 d) and two planet candidates around KIC 11253827 (44.99 d and 88.5 d).

Forty of our planet candidates have orbital periods longer than 100 days. We note that nine of these candidates have only two transits detected in the 13 quarters of *Kepler* data and so would not meet the detection criteria of TPS algorithm (Tenenbaum et al. 2012), which used Q1-12. The derived orbital period for these nine candidates yields a prediction for when the next transit should occur and these objects are on a watch list on the Planet Hunters web site, however with only two transits, the orbital parameters for these candidates may have significant uncertainties.

Long period candidates are particularly interesting because these planets may reside in or near the so-called habitable zone where liquid water could pool on the surface of a rocky planet. The temperature range defining the habitable zone is adopted from Batalha et al. (2012) as T_{PL} between 185 and 303 K. Excluding the nine candidates with only two observed transits (and therefore with relatively large uncertainties in the prospective orbital parameters), we find that 15 of our candidates may reside in habitable zone orbits. Of course, these planets may not be habitable, especially since the modeled radii suggest that they are likely gas giant planets. However, these 15 detections add to the 19 planet candidates announced by Batalha et al. (2012) with radii between Neptune and Jupiter and nearly double the set of gas-giants planet candidates in the habitable zone.

6.1. Planet Confidence Levels

Four of our stars have high quality follow-up (spectroscopic analysis and AO imaging) that allows us to quantify the false positive probabilities for planet candidates using a method called planetary synthesis validation (PSV). The PSV technique is based on the work of Fressin et al. (2012) and Barclay et al. (2013) and has been used to confirm substellar planet candidates (Barclay et al. 2013b). The goal is to restrict the parameter space where false positives can exist and then to quantify the probability that we find a false positive in this space. This false positive probability is then compared in a Bayesian manner to the probability of finding a planet of the size measured, known as the planet prior. The ratio of the planet prior to the sum of false positive probability and the planet prior yields a confidence level for whether a particular source is a *bone fide* planet. A specific example is PH2 b, presented in §6.4.

The parameter space we consider is a two dimensional plane with axes of projected spatial distance between our target source and any false positive source, which we refer to as separation, and the difference in brightness between our target and a false positive source, which we refer to as ΔK_P . We primarily consider background and foreground systems that are either eclipsing binaries (EBs) or background transiting planet host stars. False positive scenarios involving a stellar hierarchical triple systems rarely provide a good fit to the observed light curve (Fressin et al. 2012) and are not considered here. As our goal here is to determine the probability that the that the source we detect is substellar in nature and physically associated with the host star, we also do not consider planets orbiting a physical companion to be false positives in this study.

6.2. Using Galactic Models to Quantify False Positive Rates

We use the Bessançon Galaxy model simulation (Robin et al. 2003) to estimate the number of undetected background and foreground stars. First, we calculate a model population of stars within 1 deg^2 of the target star. Then, for each ΔK_P not excluded by the CCF or by transit depth, in steps of 0.5 in K_P , we count how many stars are in the 1 deg^2 box. For example, for $\Delta K_P = 3.0$, we count how many stars have a $\Delta K_P = 3.0 \pm 0.25$. By using the separation constraints from centroids and AO imaging we scale the number within 1 deg^2 to find the number within our confusion limit using the equation

$$N_{\text{sep}} = \pi(S/3600)^2 N_{\text{deg}^2} \quad (2)$$

where S is the separation in arcseconds and the number of stars within 1 deg^2 is N_{deg^2} . Then the total number of background stars is found by integrating over the individual ΔK_P bins.

6.3. Calculating the Planet Prior and Confidence in the Planetary Interpretation

In order to determine a confidence level that a particular transit is planetary in nature, we must compare this to the probability of finding a real planet. This planet prior (Fressin et al. 2012; Barclay et al. 2013) makes use of the occurrence and false positive rates derived by Fressin et al. (2013) for various sizes ranges of planets. For example, there are 223 giant planets ($6.0 < R_{\oplus} < 22.0$) in the *Kepler* planet catalog and the false positive rate is 17.7%. There is no correction for completeness because in the case of large planets, all are expected to be detected (Fressin et al. 2013). Therefore, there the occurrence rate for giant planets is $(1 - 0.177) * 223 = 184$ giant planets per 1.6×10^5 stars (the number of stars observed by *Kepler*).

The confidence level that a particular source is a *bona fide* planet is determined by the ratio of the planet prior to the sum of false positive probability and the planet prior. We use the *Kepler* eclipsing binary catalog (Slawson et al. 2011) and planet catalog (Batalha et al. 2012) and assume all of the sources in these catalogs are either detached EBs on the target source (not background EBs) or transiting planets. We do not include contact binaries, which do not mimic planetary transit light curves. We find that 2.6% of stars host are either EB's or hosts of transiting planet candidate. The planet confidence is calculated as:

$$C = pp / ((fp_{stars} * 0.026 * N_{stars}) + pp) \quad (3)$$

where pp is the planet prior (e.g., 184 for giant planets), fp_{stars} is the false positive rate, and the number of stars is $N_{stars} = 1.6 \times 10^5$.

We were able to derive confidence levels for the four candidate planets where both AO imaging and spectroscopic analysis was carried out on the host stars: KIC 4820550 (88%), KIC 4947556 (76%) KIC 9958387 (86%) and KIC 1235740 (99.92%). The high confidence rate for KIC 1235740 seems sufficient to suggest that the light curve dips are caused by a transiting exoplanet. These four systems are discussed in more detail subsequently.

6.4. PH2 b (KIC 12735740)

KIC 12735740 is relatively bright with a *Kepler* magnitude of 12.62. The background photometric variability in the *Kepler* light curves is less than 0.5% and our evaluation of the emission in the cores of the Ca II H line for KIC 12735740 suggests that this is a chromospherically inactive star with an estimated $\log R'_{HK} \leq -4.9$. Our Keck HIRES spectrum have a signal-to-noise ratio of ~ 50 and we derive $T_{\text{eff}} = 5629^{+42}_{-45}$ K and $\log g = 4.408 \pm -0.044$ for KIC 12735740. The star has a roughly solar metallicity with $[\text{Fe}/\text{H}] = -0.07 \pm 0.05$ and is slowly rotating with $v \sin i = 1.43 \pm 0.8$ km s⁻¹.

Four transits of KIC 12735740 were detected by Planet Hunters with a period of 282.5255 ± 0.0010 d, starting on the MJD of 55195.5709. Our best fit model for the transit light curves suggest

that this is a Jupiter-size planet ($10.12 \pm 0.56 R_{\oplus}$) with a temperature at the top of its atmosphere of $T_{\text{PL}} = 281 \pm 7$ K. This gas giant planet appears to reside in the habitable zone as defined by the temperature limits of Batalha et al. (2012).

We obtain a 99.92% confidence level for a planetary nature and therefore interpret this as a *bona fide* planet and assign it the designation PH2 b.

We carried out the false positive tests described in §3 for KIC 12735740 and place tight constraints on the possibility of contamination from a background or foreground star. In Figure 8 we show the centroid offsets for KIC 12735740 in the $3\text{-}\sigma$ confusion region. The difference in the flux center in and out of transit was calculated by taking the weighted average of the individual measurements using the variance to define the weights. The $3\text{-}\sigma$ uncertainty radius, R , is defined by

$$R = 3 \times \frac{\sqrt{\sum^n \sigma^2}}{n}. \quad (4)$$

The $3\text{-}\sigma$ uncertainty radius is 0.20 arcsec for KIC 12735740.

To derive the lower limit in ΔK_P we assume the worst case scenario: that the transit is caused by a diluted total eclipse. With this assumption, the brightest the eclipsed star can be is

$$\Delta K_P = -2.5 \log(2T_d) \quad (5)$$

where T_d is the observed transit depth. For KIC 12735740 we determine ΔK_P cutoff to be 5.01.

We can also place some constraints on the presence of a background/foreground star with our SME analysis. If two blended stars have nearly the same radial velocity, the spectral lines will be perfectly aligned; this scenario of physically aligned stars with the same radial velocity would be difficult to exclude, however it is also highly unlikely that two stars with chance alignment will also have the same radial velocity. We expect that a contaminating source is more likely to either broaden the observed spectral lines or to produce well separated lines. However, the spectral lines for KIC 12735740 are narrow (consistent with low $v_{\text{sin}i}$) and we do not see any evidence for extra flux at the blue or red edges of the spectral lines. In addition, at the level of the noise in our spectra we do not see any evidence for a second set of well-separated spectral lines. Unless nature has conspired against us so that the radial velocities are nearly identical, the flux contribution of any background/foreground star is less than signal-to-noise ratio of 50 in our Keck/HIRES spectra for KIC 12735740. This constrains a putative interloper to have a magnitude difference that is ≥ 4.2 magnitudes.

If there is a faint binary companion and we reason that this companion star is on the same isochrone as KIC 12735740, the limit on stellar magnitude allows us to infer a maximum mass of $0.67 M_{\odot}$ using a Dartmouth 4 Gyr isochrone (Dotter et al. 2008) and suggests that the putative interloper is a late K or M dwarf star with $T_{\text{eff}} \sim 4300$ K. Only three stars cooler than 4300 K in the *Kepler* planet candidates list host gas giant ($> 6.0 R_{\oplus}$) transiting planet candidates (Batalha et al. 2012). Qualitatively, this makes the scenario of a transiting planet around a low mass binary

companion unlikely. Furthermore, a dilution of 90% would result in a transit depth of 0.098, which equates to an approximate scaled planet radius of $R_p/R_\star = 0.3$. This results in a planet size that is not sub-stellar. Hence, we dismiss this scenario. We can also use this reasoning to dismiss the (unlikely) scenario that the transit is owing to a hierarchical stellar triple because we would detect a secondary eclipse.

Figure 9 shows the regions of parameter space we can exclude. For KIC 12735740, the number of background or foreground stars in the galaxy that might reside in the non-excluded space is statistically 0.000035. However, not all these background stars are likely to be eclipsing binaries or bright stars with transiting planets. According to Equation 3, our planet confidence for KIC 12735740 is therefore 99.92%.

We obtained 4 RV data points for KIC 12735740 using Keck HIRES from UT 2013 June 3rd to 2013 June 25th, spanning 22 days. The results are reported in Table 5. The uncertainties of RV measurements are $\sim 2 \text{ m s}^{-1}$. Neither periodical signal nor linear trend is detected, the rms of measurements is 14.0 m s^{-1} . The rms indicates that KIC 12735740 has a large RV jitter level at $\sim 15 \text{ m s}^{-1}$. We conducted Monte Carlo simulations to test the scenario of the transiting object being an EB. In simulations, we adopted the orbital solution obtained in this study (Table 4). The argument of periastron is randomized with a uniform distribution between 0 and 2π because it is poorly constrained. The mass of the companion is assumed to be $80 M_J$, a rough dividing line between a low-mass star and a Brown Dwarf (BD). We compared the range of the simulated RV curve and the rms of the measurements for the same time span as the HIRES observation. If the RV range is three times more than the rms, then the EB scenario is excluded at 3-sigma significance. We found the EB scenario is excluded in 95.7% of simulations, implying that such possibility is low. We also considered zero eccentricity in simulations, and the possibility of the EB scenario is even lower. We also considered companions of lower mass, e.g., BD or planet scenario. The results are reported in Table 6. We found a large fraction of simulations in which the BD scenario is excluded, although the fraction is smaller than that for the EB scenario. At current rms level, no strong constraint can be set on the planet scenario.

Stellar companions are found around 46% of solar-type stars (Raghavan et al. 2010), and 2.8% of the companions (M6V-M9V) have similar radii to the Jupiter, confusing the nature of PH2 b. However, the stellar companion (EB) scenario is excluded at high confidence by the Keck HIRES observations. BD companions are very rare compared to stellar companions and giant planets (Grether & Lineweaver 2006). The occurrence rate is less than 1% for BDs (Marcy & Butler 2000), 1.3% ($46\% \times 2.8\%$) for M6V-M9V companions (Duquennoy & Mayor 1991; Raghavan et al. 2010) and 5% for planets (Fischer & Valenti 2005; Udry & Santos 2007; Johnson et al. 2007). In addition, BDs with mass of more than $20 M_J$ is excluded by the HIRES observations at a relatively high confidence. Given the $\sim 1:50$ relative probability of a BD to a giant planet (Grether & Lineweaver 2006) and the high planet confidence, PH2 b should be a giant planet with a very high likelihood.

6.5. KIC 4820550

The *Kepler* magnitude for KIC 4820550 is 13.9. The star exhibits modest variability of $\sim 2\%$ in the *Kepler* light curve data. The isochrone analysis suggests a stellar radius of $0.77R_{\odot}$. We compared the Ca II line core emission in the spectra of KIC 4820550 to CPS stars with similar T_{eff} of 5682 K and found that the Ca II H line core emission for HD 103432, a star with moderate chromospheric activity and $\log R'_{\text{HK}}$ of -4.63, was an excellent match. Five transits for KIC 4820550 were identified by Planet Hunters beginning with MJD 55124.54794, yielding an orbital period of 202.1175 ± 0.0009 d. The radius of this planet candidates is modeled to be $5.13 \pm 0.32 R_{\oplus}$ and the planet confidence level was assessed at 88%.

6.6. KIC 4947556

According to the *Kepler* Input Catalog, KIC 4947556 has a *Kepler* magnitude of 13.336 and g-r color of 0.806. We derived $T_{\text{eff}} = 5122_{-96}^{+95}$ K, $\log g = 4.655_{-0.032}^{+0.022}$ and $[\text{Fe}/\text{H}] = +0.258_{-0.049}^{+0.067}$ for KIC 4947556 using SME analysis of the Keck HIRES spectrum. Our iterative isochrone analysis yields a stellar radius of $0.73_{-0.02}^{+0.01} R_{\odot}$. The emission of Ca H&K line is comparable to the chromospherically active K dwarf, Epsilon Eridani (HD 22049), which has a chromospheric activity indicator $\log R'_{\text{HK}} = -4.44$. The photometry of KIC 4947556 shows $\sim 6\%$ variability from star spots. Against the backdrop of this light curve variability, the Planet Hunters were able to detect transit signals with a depth of about 0.13% at a period of 140.6091 ± 0.0045 d.

Iterative analysis indicates a radius of $2.60 \pm 0.08 R_{\oplus}$, making this a SuperEarth or mini-Neptune candidate in the habitable zone with $T_{\text{PL}} = 277 \pm 6$ K. This is the smallest planet candidate reported in this paper. Unfortunately, it would be challenging to obtain radial velocity followup to determine the planet candidate mass and composition because of the faintness of the star and the small reflex velocity expected for the 141 d orbital period of this planet candidate. Tenenbaum et al. (2012) reported a TCE for this star with a 13.0268 d period and a transit depth of 425 ppm.

6.7. KIC 9958387

KIC 9958387 has a *Kepler* magnitude of 13.5. Our spectroscopic analysis is consistent with the KIC parameters of $T_{\text{eff}}=6159$ K, $\log g=4.339$ and $[\text{Fe}/\text{H}]=-0.263$. However, we derive a significantly different stellar radius. The KIC stellar radius is listed as $1.168 R_{\odot}$ while our analysis indicates a larger radius of $1.67_{-0.11}^{+0.13} R_{\odot}$. We estimate an upper limit for $\log R'_{\text{HK}}$ of -4.7 for KIC 9958387 by comparing it with spectra of CPS stars, so this is a relatively inactive star. Planet Hunter volunteers discovered five transits in the Q1 - 13 light curves, yielding an orbital period of 237.7886 ± 0.0053 d with the first detected transit at MJD of 55029.46560 day. Adopting our larger stellar radius of

$1.67^{+0.13}_{-0.11} R_{\odot}$, the planet radius is estimated to be $8.78 \pm 0.81 R_{\oplus}$.

6.8. Planet Candidates in Multi-planet systems

Discoveries of transits of additional objects within the same system reduces the probability of false positive because it is rare to have multiple false positive signals that mimic transiting planets. The detection of two planet candidates around a single star increases the likelihood that a transit signal is a planet by a factor of ~ 25 (Lissauer et al. 2011). Lissauer et al. (2012) further pointed out that almost all *Kepler* multiple-planet candidates are true planets. The Planet Hunter volunteers discovered seven new multi-planet candidates; three of these were second planet candidates in systems that had already been announced by the *Kepler* team. Figure 10 shows five multiple-planet candidate systems with both planets discovered by the Planet Hunters or the second candidate discovered by the Planet Hunters in addition to a KOI (Kepler Object of Interest).

KIC 5437945 has an effective temperature of 6093 K according to the KIC. Planet Hunter volunteers identified a pair of planet candidates in a 2:1 commensurability with orbital periods of 220.1344 d and 440.7704 d. In this case, the period ratio of 2.003 further increases confidence for the planet interpretation for the transit light curve. Both planet candidates have Jupiter-like radii consistent with the interpretation that these are prospective gas giant planets. This pair of planets were also independently found by Huang et al. (2012).

KIC 11253827 is the brightest star among our multi-planet candidate systems, with a *Kepler* magnitude of 11.92. We obtained a Keck HIRES spectrum to derive the stellar properties and find that this is a sunlike star. With our stellar radius measurement ($R_{*} = 0.90^{+0.06}_{-0.05} R_{\odot}$), we derive radii for the two transiting planet candidates of 2.63 ± 0.24 and $4.42 \pm 0.32 R_{\oplus}$ respectively. The orbital periods are 42.99d and 88.5d; a period ratio of 2.06. Huang et al. (2012) independently found this pair of candidates.

Planet Hunters also identified transiting planet candidates around three stars that were already known to have one other transit candidate (KOI 1788, KOI 179 and KOI 1830). A second planet candidate with a period of 369.1 d (nearly one Earth year) was discovered around KIC 2975770 (KOI 1788). The first planet candidate was announced by the *Kepler* team with an orbital period of 71.5 d and a radius estimate of ($R_P = 5.44 \pm 0.31 R_{\oplus}$) (Batalha et al. 2012). The new candidate, KIC 2975770 c, appears to similar in size to Neptune with $4.22 \pm 2.50 R_{\oplus}$. The equilibrium temperature for this outer planet is 243 ± 44 K. The configuration of the two candidates, KIC 2975770 b and c, is close to a 5:1 mean motion resonance.

The *Kepler* team discovered a planet candidate with $3.07 \pm 0.14 R_{\oplus}$ in a 20.7 d orbit around KOI 179 system (KIC 9663113) (Batalha et al. 2012) and Planet Hunter volunteers discovered two transits that appear to arise from a second candidate with $10.93 \pm 1.38 R_{\oplus}$ in a 572.4 d orbit. Ofir & Dreizler (2012) announced a single transit for this outer planet, however their estimated planet radius is about half of our value.

Planet Hunters found a more distant transit candidate with a radius of $4.25 \pm 1.03 R_{\oplus}$ in a 198.7 d orbit orbiting KIC 3326377 (KOI 1830). The *Kepler* team had announced a super-Earth candidate with $1.76 \pm 0.09 R_{\oplus}$ in a 13.2 d orbit about this same star. The outer planet in this system with a 198.7 d orbit was also announced by Huang et al. (2012).

A pair of planets initially on coplanar circular orbits will be stable if they do not develop crossing orbits, which will be true when the following condition is met (Lissauer et al. 2011):

$$\Delta = \frac{a_2 - a_1}{R_H} > 2\sqrt{3}, \quad (6)$$

where R_H is the mutual Hill sphere and $(a_2 - a_1)$ is the difference in the semi-major axes for the two planets. We find that this condition is strongly met for the 5 multi-planet systems presented here: KIC 2975770 ($\Delta = 21.2$), KIC 3326377 ($\Delta = 43.7$), KIC 9663113 ($\Delta = 32.8$), KIC 5437945 ($\Delta = 7.1$), and KIC 11253827 ($\Delta = 15.6$).

According to a recent paper by Tenenbaum et al. (2012), KIC 4947556 and KIC 6878240 also have TCEs with different periods than were found here. These may represent two more multi-planet candidate systems.

7. Summary and Discussion

In this paper, we provide a progress report of 43 new discoveries emerging from Planet Hunters. We have developed an iterative algorithm to combine stellar evolution model and transiting light curve analysis to obtain self-consistent stellar and orbital properties and model these systems (Table 4) and carry out a false positive check for these candidates.

The remaining planet candidates have three or more identified transits and most have orbital periods that exceed 100 days. This contribution increases by $\sim 30\%$ the sample of gas giant planet candidates (Batalha et al. 2012) with orbital periods longer than 100 d and with radii that range between Neptune and Jupiter.

Among these new candidates, twenty appear to orbit at distances where the temperature at the top of the atmosphere would be consistent with temperatures in habitable zones. Most of these habitable zone planet candidates have radii comparable to or larger than Neptune; however, one candidate (KIC 4947556) has a radius of $2.60 \pm 0.08 R_{\oplus}$ and may be a SuperEarth or mini-Neptune.

At least nine of our planet candidates are members of (seven) multi-planet systems. The detection of multiple transit signals in a given light curve raises the confidence level that prospective transits are truly planets (Lissauer et al. 2012). We were able to place severe limits on false positive probabilities for one of our candidates with follow-up spectroscopic analysis and AO imaging, pixel centroid analysis, galactic population synthesis and Bayesian planet priors. The planet confidence level for KIC 12735740 is 99.92%, high enough that this seems to be a *bona fide* planet and we assign the designation PH2 b for this planet. PH2 b is a Jupiter-size planet orbiting in the habitable

zone of KIC 12735740, a solar-type star.

Despite of residing in the habitable zone, PH2 b itself may not be habitable because of its gas giant planetary nature. However, exo-moons around PH2 b may be suitable for life to survive and evolve (Heller & Barnes 2013) and such exo-moons are not rare according to Sasaki et al. (2010) in a study on the formation of the Jupiter and the Saturn satellite systems. What is more, Kipping (2009a,b) has shown that an exo-moon with a mass of more than 20% of Earth mass can be detected in the *Kepler* mission. And the first result of searching for exo-moons is reported in Kipping et al. (2013). As the time baseline of the *Kepler* mission increases, PH2 b and other candidates reported in this paper may become suitable for exo-moon search in the near future.

Tenenbaum et al. (2012) recently presented detections of potential transit signals in the first twelve quarters of *Kepler* mission data and provided a list of TCEs (Threshold Crossing Events). Figure 11 plots the planet candidates presented in this paper that are also on the TCEs list. Among our 43 new candidates, 28 are included in the TCEs list with orbital parameters that agree and 15 are unique findings.

Planet Hunters found 6 additional planet candidates with periods shorter than 525 d (the boundary imposed by the requirement that at least three transits must be detected by the Kepler TCE pipeline) that have three or more transits: KIC 3634051, KIC 8012732, KIC 9147029, KIC 9166700, KIC 9425139 and KIC 11026582. The other nine of the unique candidates have prospective periods longer than 400 d so only two transits were found in the Q1 - 13 data; therefore, these would not have been detected by the TCE pipeline. However, the estimated orbital periods for these nine candidates allow us to establish a watch list on the Planet Hunters site to intensify the search for subsequent transits.

Acknowledgements

The data presented in this paper are the result of the efforts of the Planet Hunters volunteers, without whom this work would not have been possible. Their contributions are individually acknowledged at <http://www.planethunters.org/authors>. The authors thank the Planet Hunters volunteers who participated in identifying and analyzing the candidates presented in this paper. They are individually recognized at <http://www.planethunters.org/LongPeriodCandidates>

DF acknowledges funding support for PlanetHunters.org from Yale University and support from the NASA Supplemental Outreach Award, 10-OUTRCH.210-0001 and the NASA ADAP12-0172. MES is supported by an NSF Astronomy and Astrophysics Postdoctoral Fellowship under award AST-100325 and in part by an American Philosophical Society Grant. KS gratefully acknowledges support from Swiss National Science Foundation Grant PP00P2_138979/1. The Zooniverse is supported by The Leverhulme Trust and by the Alfred P. Sloan foundation. Planet Hunters is supported in part by NASA JPL's PlanetQuest program. The Talk system used by Planet Hunters was built during work supported by the National Science Foundation under Grant No. DRL-0941610. We gratefully acknowledge the dedication and achievements of *Kepler* science team and all those who contributed to the success of the mission. We acknowledge use of public release

data served by the NASA/IPAC/NEExSci Star and Exoplanet Database, which is operated by the Jet Propulsion Laboratory, California Institute of Technology, under contract with the National Aeronautics and Space Administration. This research has made use of NASAs Astrophysics Data System Bibliographic Services. This paper includes data collected by the *Kepler* spacecraft, and we gratefully acknowledge the entire *Kepler* mission teams efforts in obtaining and providing the light curves used in this analysis. Funding for the *Kepler* mission is provided by the NASA Science Mission directorate. The publicly released *Kepler* light curves were obtained from the Multimission Archive at the Space Telescope Science Institute (MAST). STScI is operated by the Association of Universities for Research in Astronomy, Inc., under NASA contract NAS5-26555. Support for MAST for non-HST data is provided by the NASA Office of Space Science via grant NNX09AF08G and by other grants and contracts.

REFERENCES

- Barclay et al. 2013, *Nature*, submitted
- Batalha, N. M., et al. 2010, *ApJ*, 713, L103
- . 2012, ArXiv e-prints
- Borucki, W. J., et al. 2011, *ApJ*, 736, 19
- Boué, G., Figueira, P., Correia, A. C. M., & Santos, N. C. 2012, *A&A*, 537, L3
- Brown, T. M., Latham, D. W., Everett, M. E., & Esquerdo, G. A. 2011, *AJ*, 142, 112
- Bryson et al. 2013, *PASP*, submitted
- Carter-Bond, J. C., O’Brien, D. P., & Raymond, S. N. 2012, *ApJ*, 760, 44
- Demarque, P., Woo, J.-H., Kim, Y.-C., & Yi, S. K. 2004, *ApJS*, 155, 667
- Dotter, A., Chaboyer, B., Jevremović, D., Kostov, V., Baron, E., & Ferguson, J. W. 2008, *ApJS*, 178, 89
- Duquennoy, A., & Mayor, M. 1991, *A&A*, 248, 485
- Fischer, D. A., & Valenti, J. 2005, *ApJ*, 622, 1102
- Fischer, D. A., et al. 2012, *MNRAS*, 419, 2900
- Ford, E. B., et al. 2012, *ApJ*, 756, 185
- Fortney, J. J., & Nettelmann, N. 2010, *Space Sci. Rev.*, 152, 423

- Fortson, L., et al. 2012, in *Advances in Machine Learning and Data Mining for Astronomy*, CRC Press, Taylor & Francis Group, Eds.: Michael J. Way, Jeffrey D. Scargle, Kamal M. Ali, Ashok N. Srivastava, p. 213-236, ed. M. J. Way, J. D. Scargle, K. M. Ali, & A. N. Srivastava, 213–236
- Fressin, F., et al. 2012, *Nature*, 482, 195
- Fressin et al. 2013, *ApJ*, submitted
- Gizis, J. E., Reid, I. N., & Hawley, S. L. 2002, *AJ*, 123, 3356
- Gray, D. F., & Nagar, P. 1985, *ApJ*, 298, 756
- Grether, D., & Lineweaver, C. H. 2006, *ApJ*, 640, 1051
- Gunn, A. G., Mitrou, C. K., & Doyle, J. G. 1998, *MNRAS*, 296, 150
- Heller, R., & Barnes, R. 2013, *Astrobiology*, 13, 18
- Holman, M. J., et al. 2010, *Science*, 330, 51
- Huang, X., Bakos, G. Á., & Hartman, J. D. 2012, *MNRAS*, 415
- Isaacson, H., & Fischer, D. 2010, *ApJ*, 725, 875
- Jenkins, J. M., Caldwell, D. A., & Borucki, W. J. 2002, *ApJ*, 564, 495
- Jenkins, J. M., et al. 2010, in *Society of Photo-Optical Instrumentation Engineers (SPIE) Conference Series*, Vol. 7740, Society of Photo-Optical Instrumentation Engineers (SPIE) Conference Series
- Johnson, J. A., Butler, R. P., Marcy, G. W., Fischer, D. A., Vogt, S. S., Wright, J. T., & Peek, K. M. G. 2007, *ApJ*, 670, 833
- Kipping, D. M. 2009a, *MNRAS*, 392, 181
- . 2009b, *MNRAS*, 396, 1797
- Kipping, D. M., Hartman, J., Buchhave, L. A., Schmitt, A. R., Bakos, G. Á., & Nesvorný, D. 2013, *ArXiv e-prints*
- Koch, D. G., et al. 2010, *ApJ*, 713, L79
- Lintott, C., et al. 2011, *MNRAS*, 410, 166
- Lintott, C. J., et al. 2008, *MNRAS*, 389, 1179
- . 2012, *ArXiv e-prints*

- Lissauer, J. J., et al. 2011, *ApJS*, 197, 8
- . 2012, *ApJ*, 750, 112
- Madhusudhan, N., Lee, K. K. M., & Mousis, O. 2012, *ApJ*, 759, L40
- Mandel, K., & Agol, E. 2002, *ApJ*, 580, L171
- Marcy, G. W., & Butler, R. P. 2000, *PASP*, 112, 137
- Morton, T. D., & Johnson, J. A. 2011, *ApJ*, 738, 170
- Noyes, R. W., Hartmann, L. W., Baliunas, S. L., Duncan, D. K., & Vaughan, A. H. 1984, *ApJ*, 279, 763
- Ofir, A., & Dreizler, S. 2012, *ArXiv e-prints*
- Pinsonneault, M. H., An, D., Molenda-Żakowicz, J., Chaplin, W. J., Metcalfe, T. S., & Bruntt, H. 2012, *ApJS*, 199, 30
- Prša, A., et al. 2011, *AJ*, 141, 83
- Raghavan, D., et al. 2010, *ApJS*, 190, 1
- Rice, W. K. M., Veljanoski, J., & Collier Cameron, A. 2012, *MNRAS*, 425, 2567
- Robin, A. C., Reylé, C., Derrière, S., & Picaud, S. 2003, *A&A*, 409, 523
- Rowe, J. F., et al. 2010, *ApJ*, 713, L150
- Sasaki, T., Stewart, G. R., & Ida, S. 2010, *ApJ*, 714, 1052
- Schneider, J., Dedieu, C., Le Sidaner, P., Savalle, R., & Zolotukhin, I. 2011, *A&A*, 532, A79
- Schwamb, M. E., et al. 2012a, *ArXiv e-prints*
- . 2012b, *ApJ*, 754, 129
- Slawson, R. W., et al. 2011, *AJ*, 142, 160
- Still, M., & Barclay, T. 2012, *Astrophysics Source Code Library*, 8004
- Tenenbaum, P., et al. 2012, *ArXiv e-prints*
- Torres, G., et al. 2011, *ApJ*, 727, 24
- Udry, S., & Santos, N. C. 2007, *ARA&A*, 45, 397
- Valenti, J. A., & Fischer, D. A. 2005, *ApJS*, 159, 141

Valenti, J. A., & Piskunov, N. 1996, *A&AS*, 118, 595

Verner, G. A., et al. 2011, *ApJ*, 738, L28

Vogt, S. S., et al. 1994, in *Society of Photo-Optical Instrumentation Engineers (SPIE) Conference Series*, Vol. 2198, *Society of Photo-Optical Instrumentation Engineers (SPIE) Conference Series*, 362–+

Wizinowich, P., et al. 2000a, *PASP*, 112, 315

Wizinowich, P. L., Acton, D. S., Lai, O., Gathright, J., Lupton, W., & Stomski, P. J. 2000b, in *Society of Photo-Optical Instrumentation Engineers (SPIE) Conference Series*, Vol. 4007, *Society of Photo-Optical Instrumentation Engineers (SPIE) Conference Series*, ed. P. L. Wizinowich, 2–13

Wright, J. T., et al. 2011, *PASP*, 123, 412

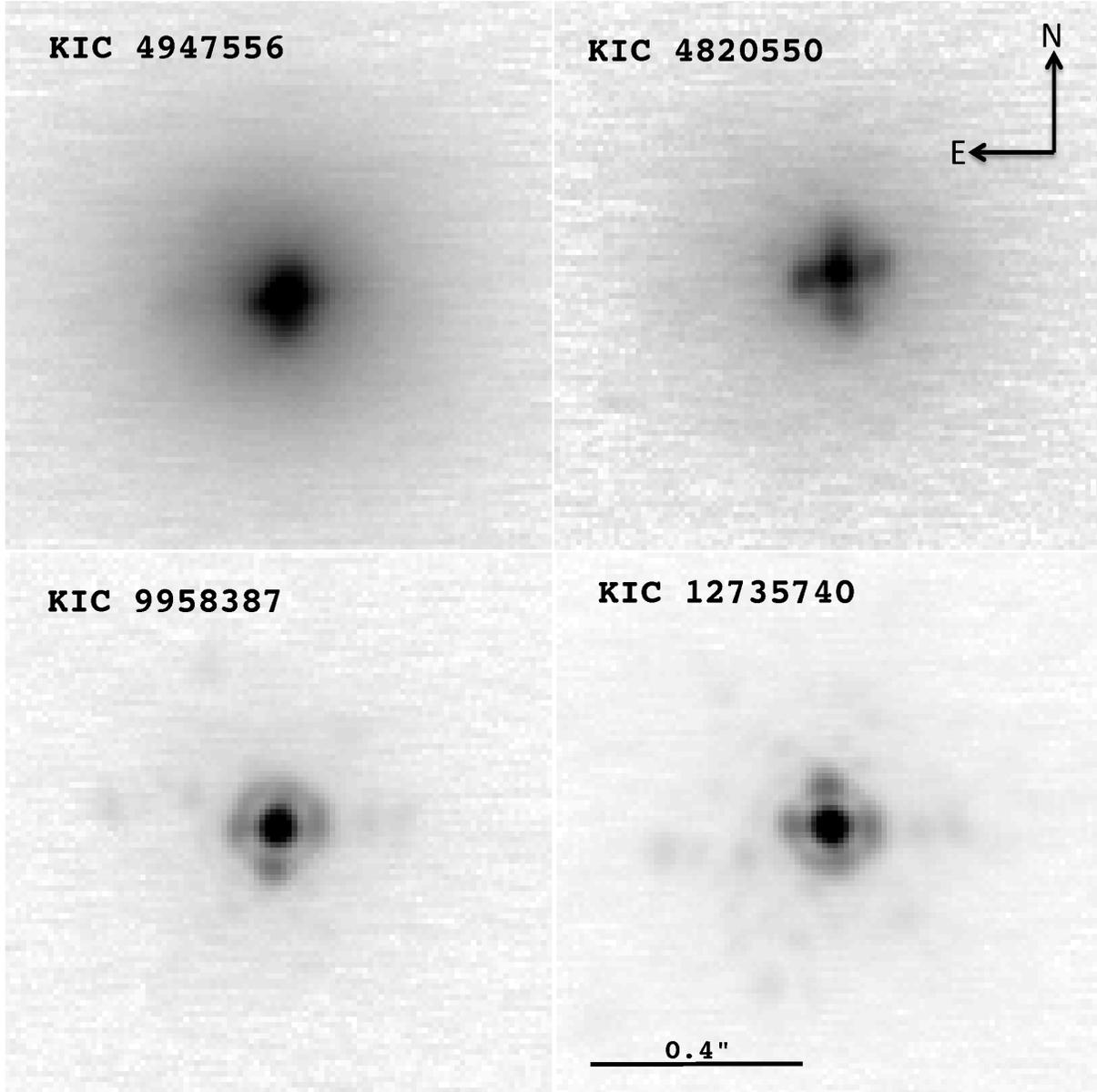


Fig. 1.— AO images for KIC 4947556, KIC 4820550, KIC 9958387 and KIC 12735740. North is up and east to the left. Horizontal bar is about 0.4 arcsec. Negative square root scale is used to show off-axis features. No additional sources were observed down to the magnitude limits listed in Table 1.

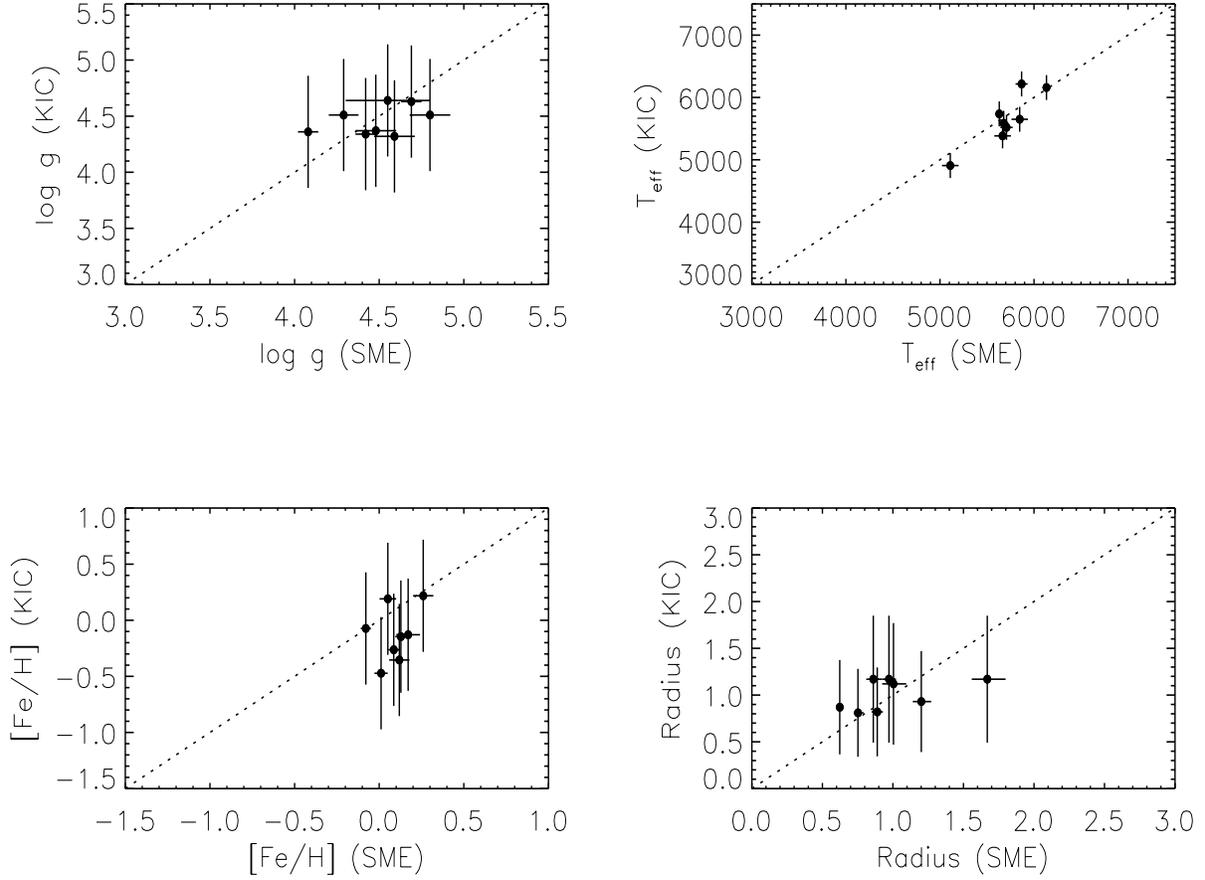


Fig. 2.— Comparison of $\log g$, T_{eff} , $[\text{Fe}/\text{H}]$ and stellar radius between SME and KIC values for 9 stars with Keck HIRES spectra. The parameters are consistent with each other within reported error bars. Stellar radii are inferred based on Yonsei-Yale isochrone interpreter (Demarque et al. 2004).

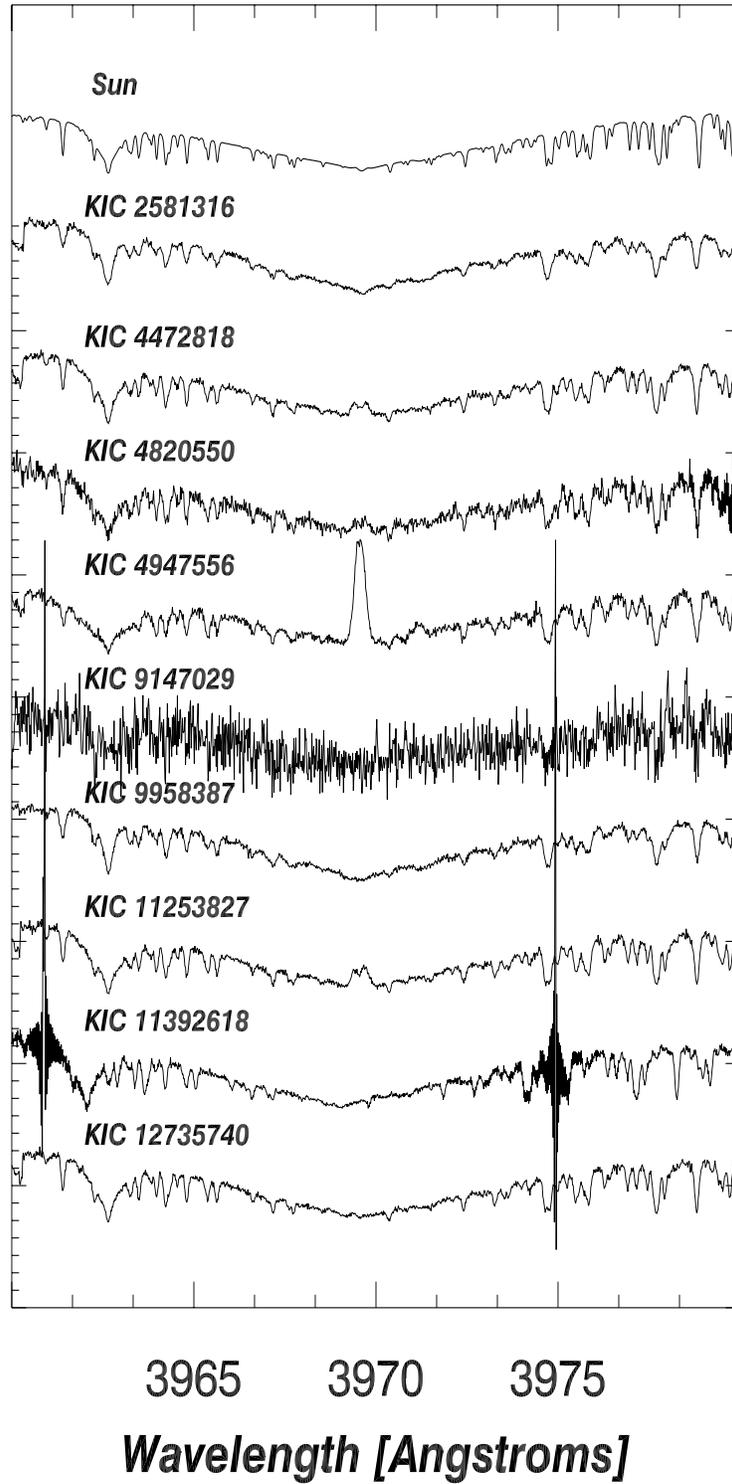


Fig. 3.— Ca II H line (3968.5 Å) for the Sun and our nine stars with Keck spectra: KIC 2581316, KIC 4472818, KIC 4820550, KIC 4947556, KIC 9147029, KIC 9958387, KIC 11253827, KIC 11392618, and KIC 12735740. The Ca II H&K lines are a diagnostic for chromospheric activity and are tied to the stellar age.

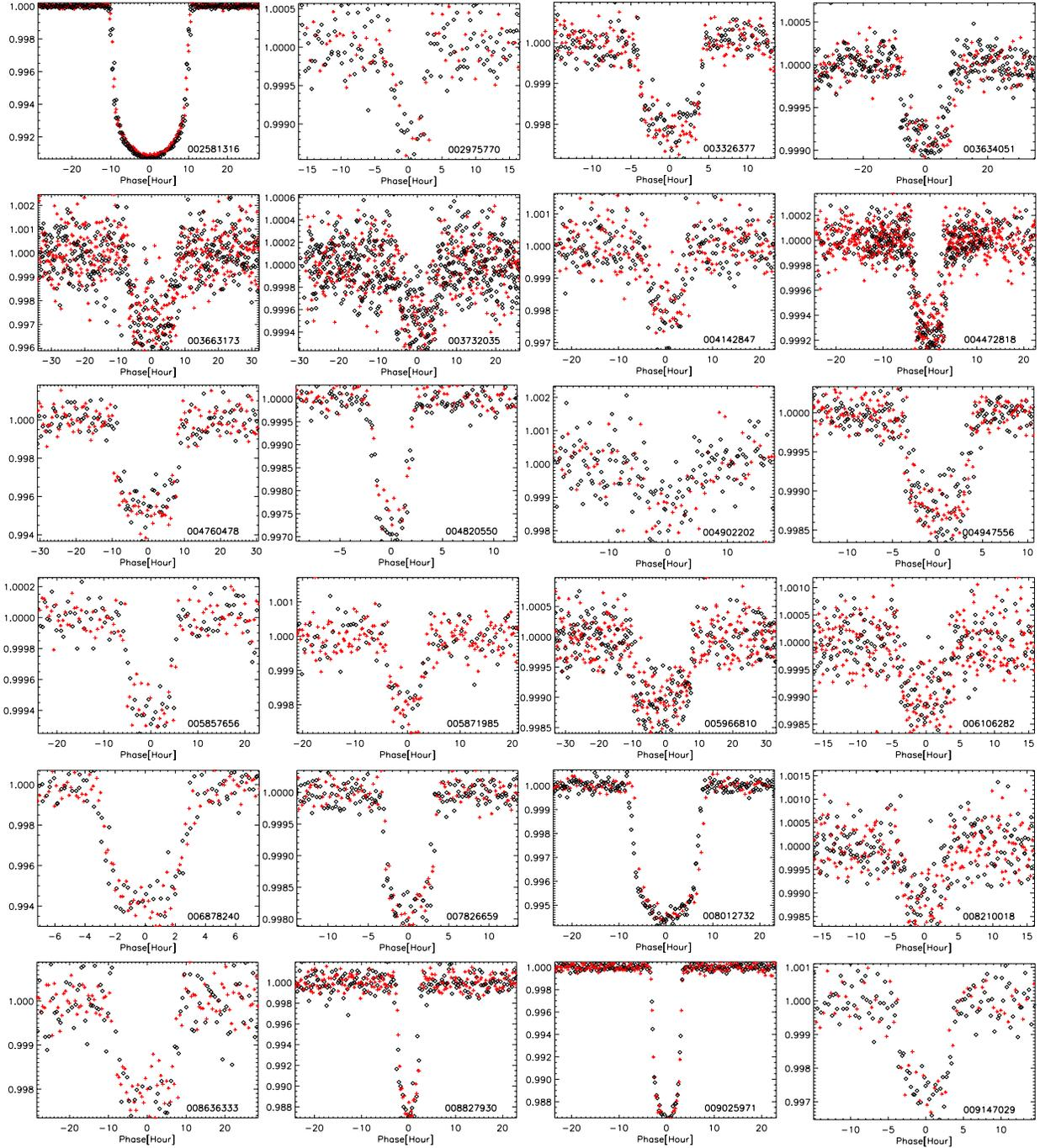


Fig. 4.— Phase folded light curves for planet candidates discovered by the Planet Hunters project. Stellar and orbital information can be found in Table 3 and 4. Black diamonds are data points from odd number transits and red pluses are data points from even number transits.

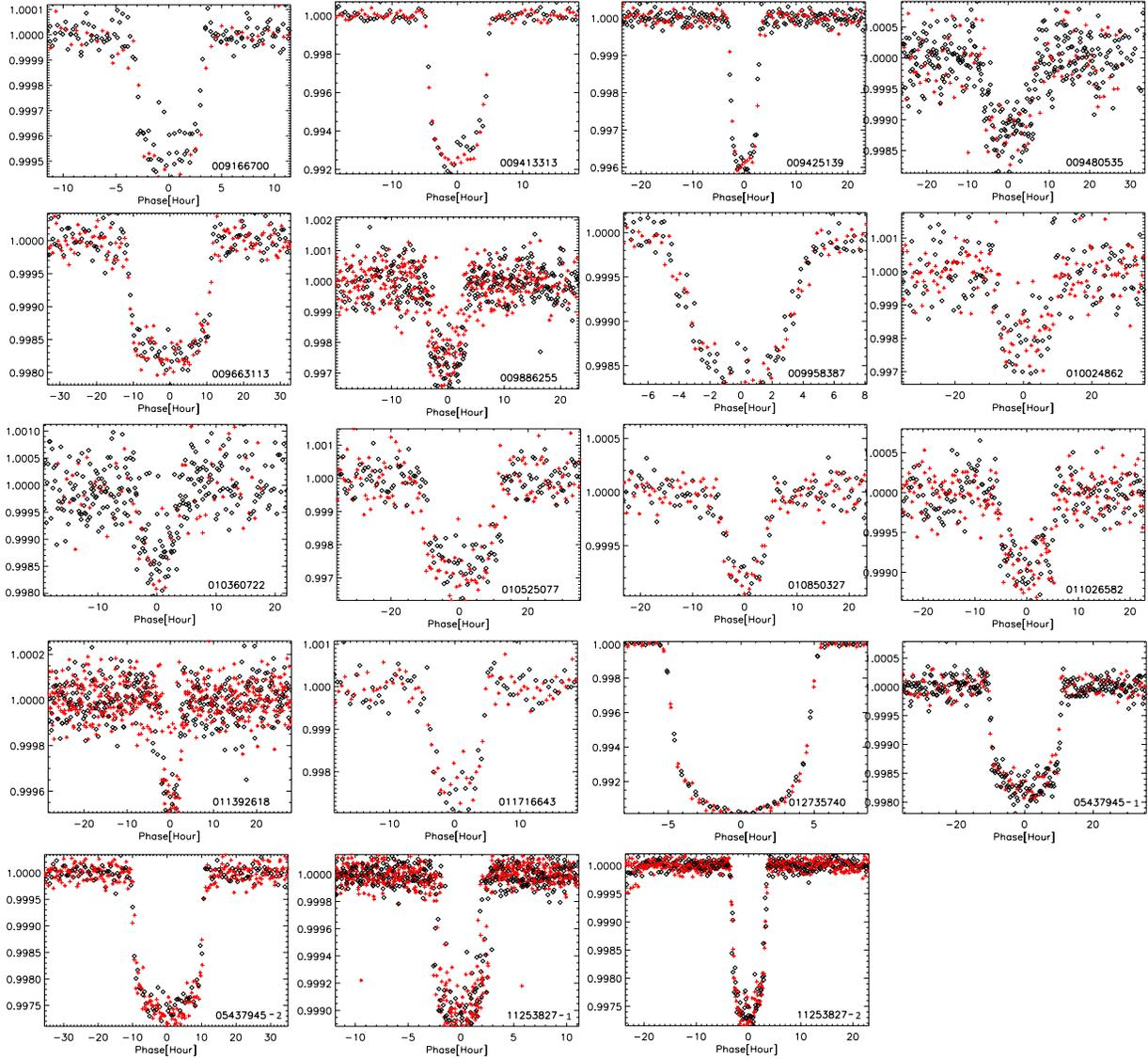


Fig. 5.— Phase folded light curves for planet candidates discovered by the Planet Hunters project. Stellar and orbital information can be found in Table 3 and 4. Black diamonds are data points from odd number transits and red pluses are data points from even number transits.

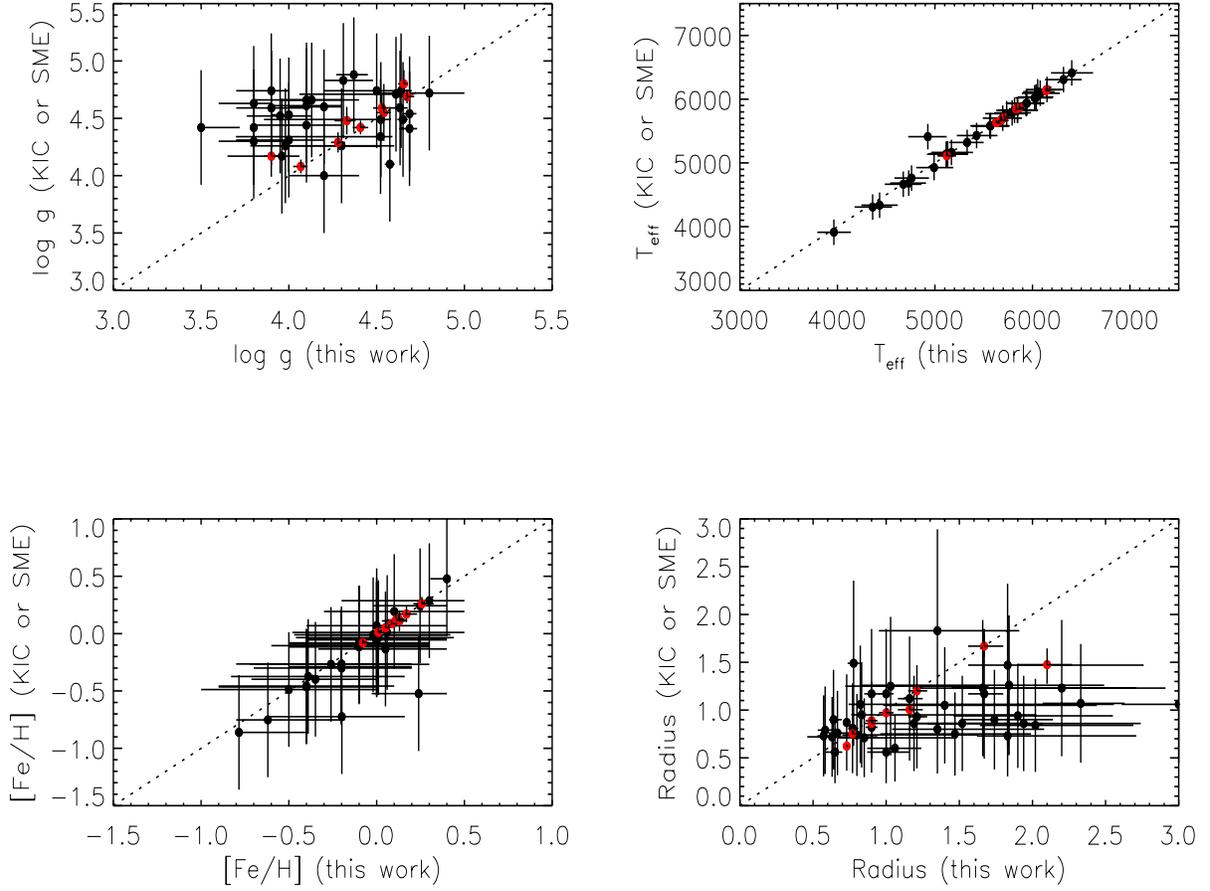


Fig. 6.— Comparison of $\log g$, T_{eff} , $[\text{Fe}/\text{H}]$ and stellar radius between results from iterative algorithm (see §5 for details) and KIC (marked as black dots) or (when available) SME values (marked as red dots). The $\log g$ from KIC appear to be systematically overestimated and likely explains why stellar radii from KIC are smaller than the values we derive.

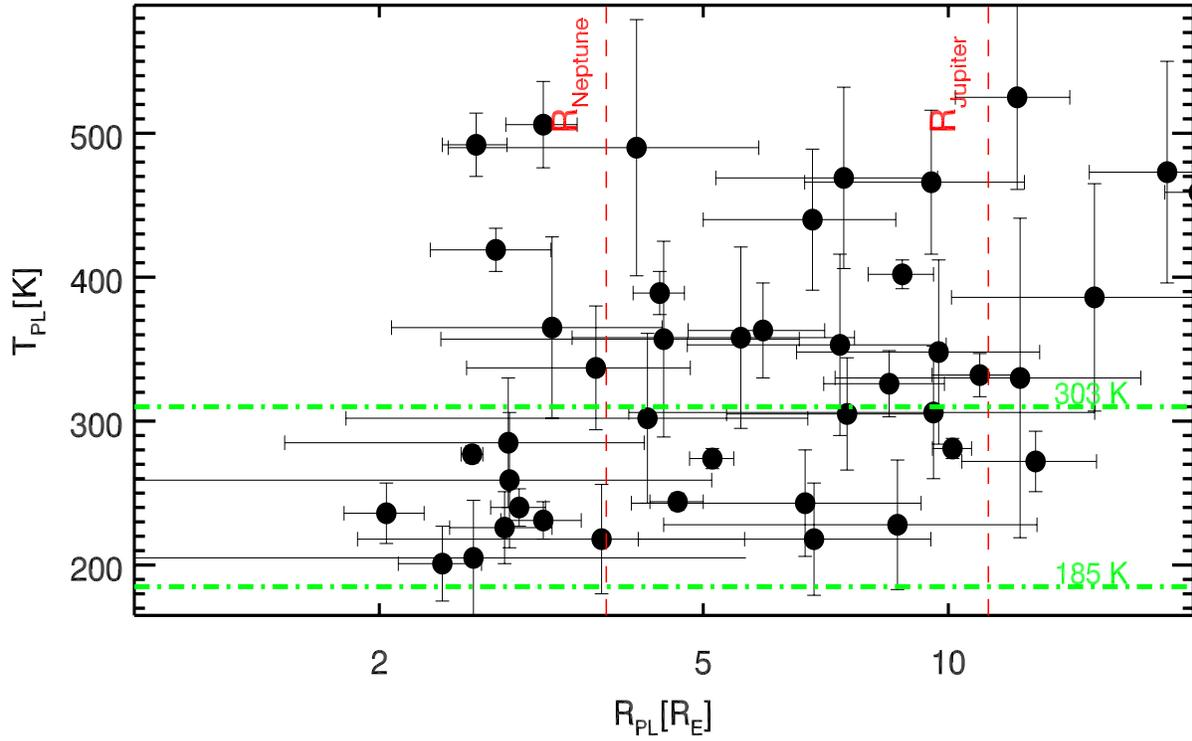


Fig. 7.— Equilibrium temperature vs. planet radius digram for the 43 planet candidates. The boundaries for Neptune and Jupiter radii are plotted as red dashed lines and the hot and cold boundaries of habitable zone temperatures are limited by the green dash-dotted lines. Most of the planet candidates are gas-giant planets and 20 candidates appear to reside in the habitable zone (as defined in Batalha et al. (2012)).

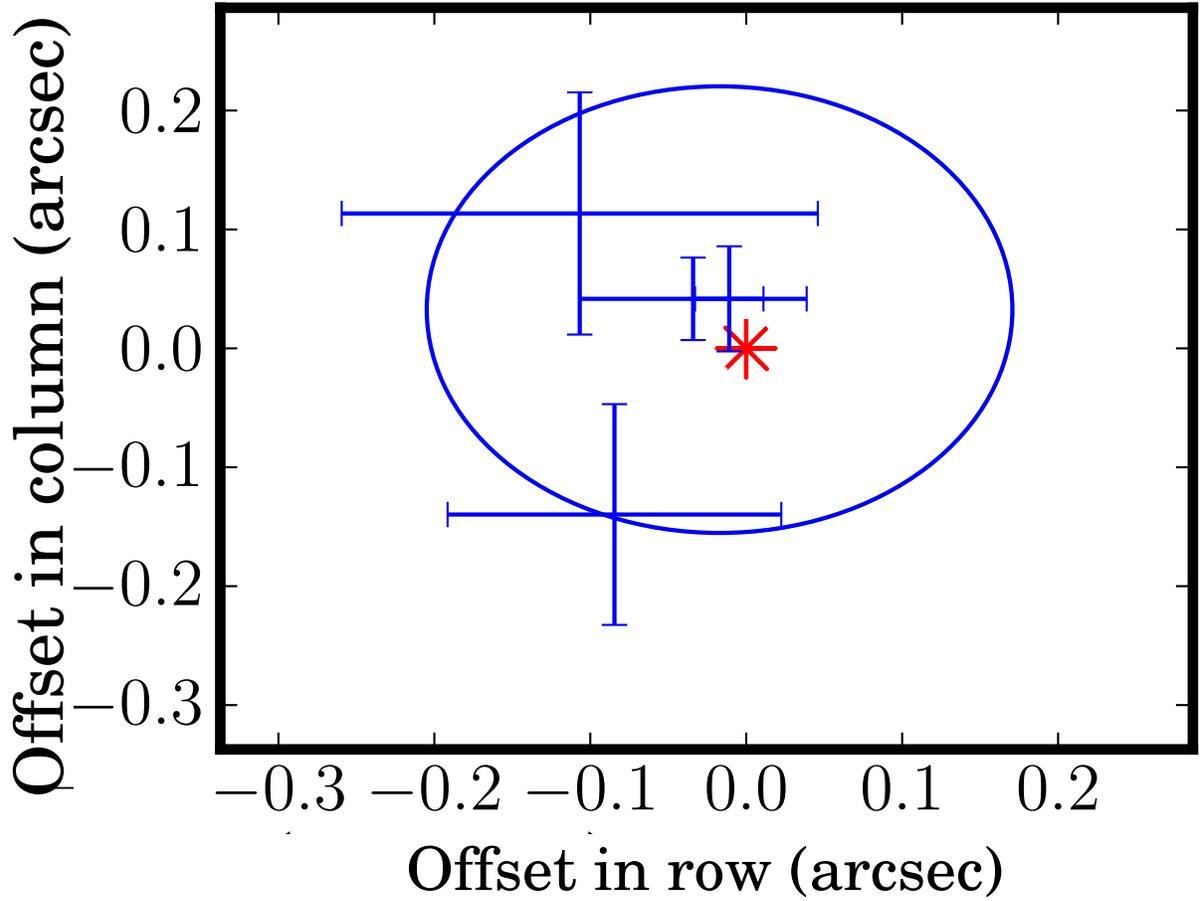


Fig. 8.— Centroids offsets for KIC 12735740. The red star shows the position of the star, the blue points are the centroid position in transit relative to out of transit with associated uncertainty. The blue circle is the $3\text{-}\sigma$ uncertainty radius of confusion. All centroids are consistent with the transit being on the target, although we cannot exclude false positives from sources within the blue circle.

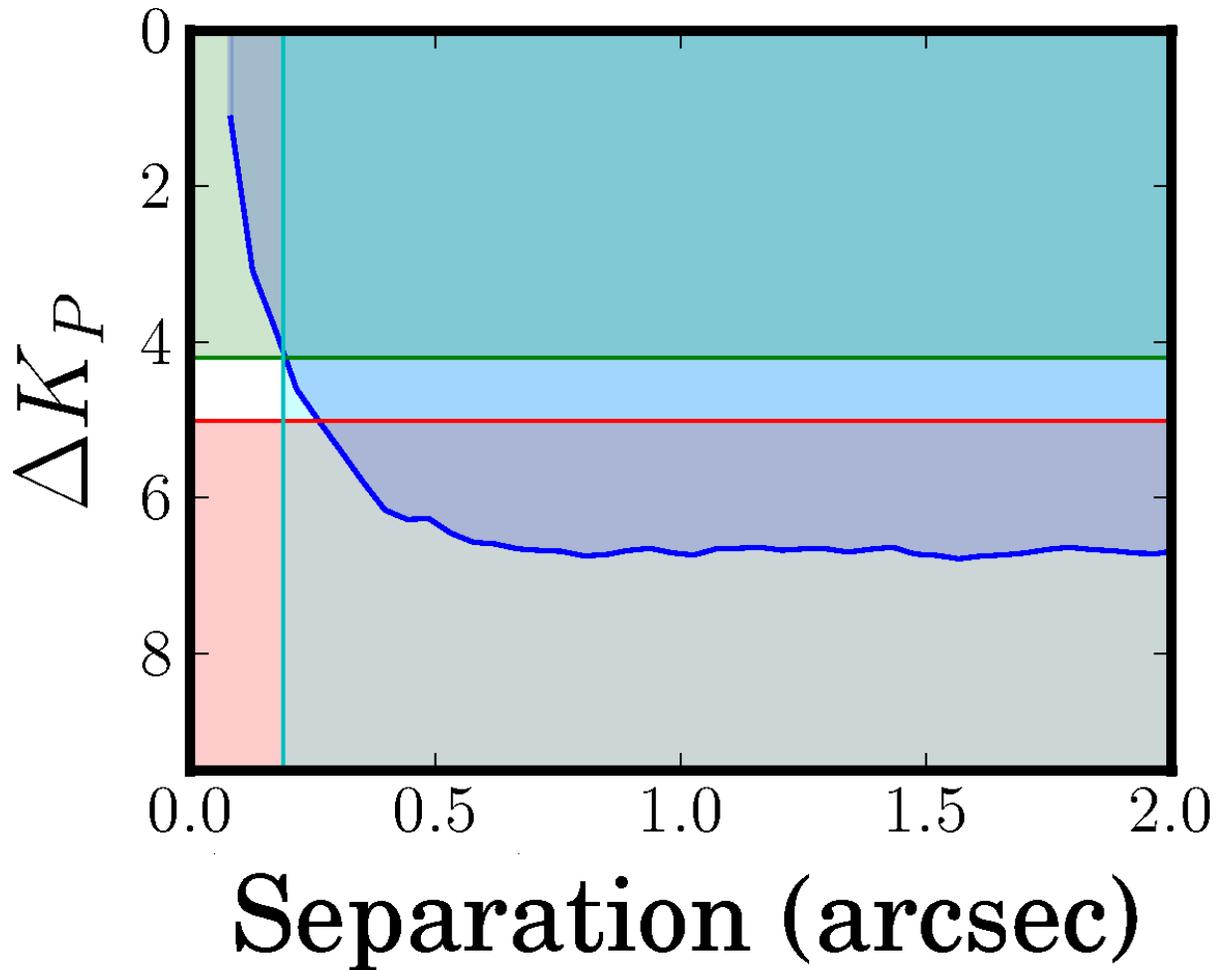


Fig. 9.— Regions excluded from our false positive calculations for KIC 12735740. We exclude parameter space using spectroscopic inspection (green), AO imaging (blue), the transit curve analysis (red) and pixel centroid analysis (cyan). Only the remaining white region is not excluded and we determine our false positive probability by estimating how many stars are statistically likely to appear in this space.

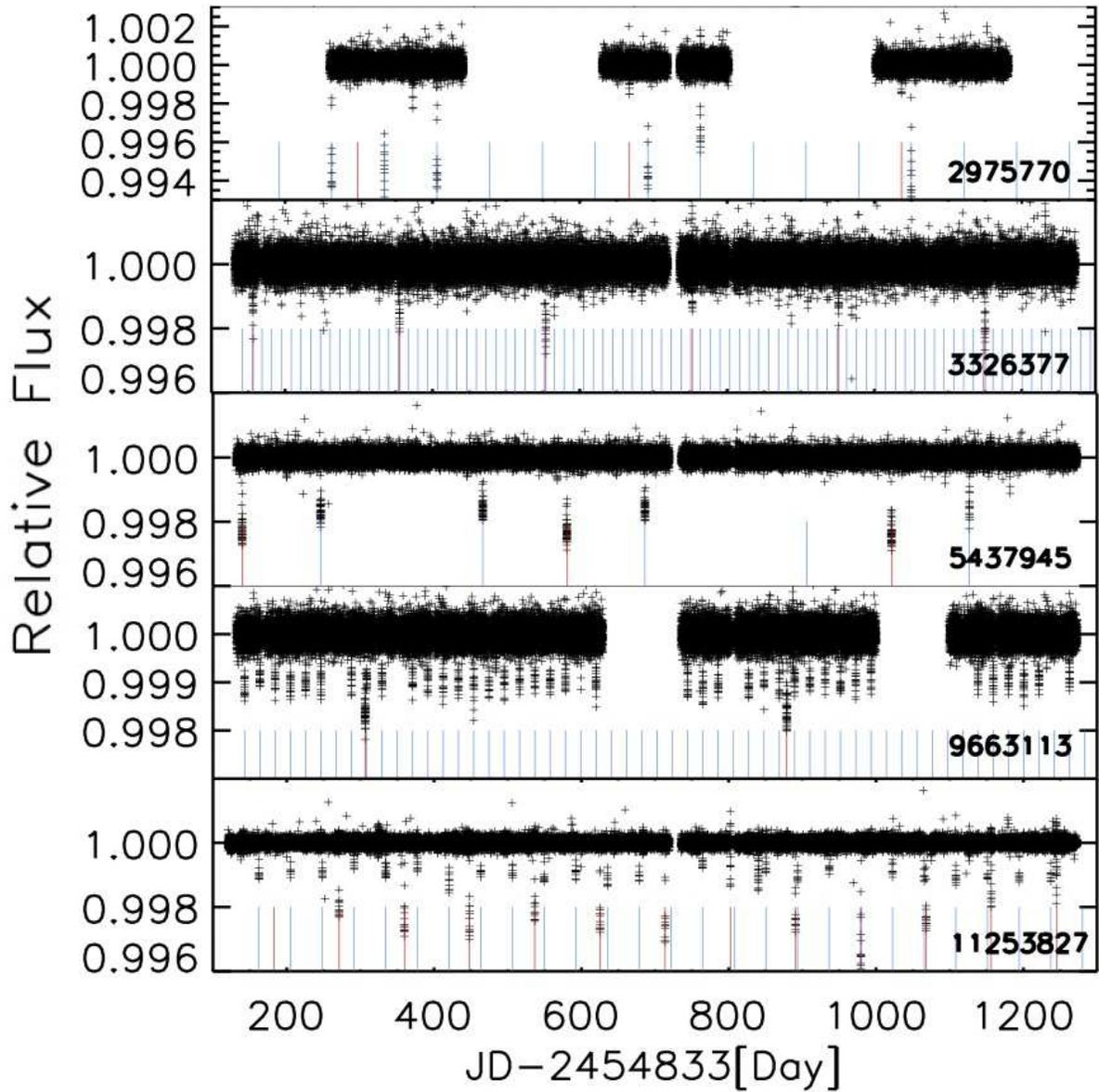


Fig. 10.— De-trended time series data for the multi-planet candidates, KIC 2975770, KIC 3326377, KIC 5437945, KIC 9663113 and KIC 11253827. Blue lines mark the transit times of the inner planet candidate, red lines mark the transit times of the outer candidate.

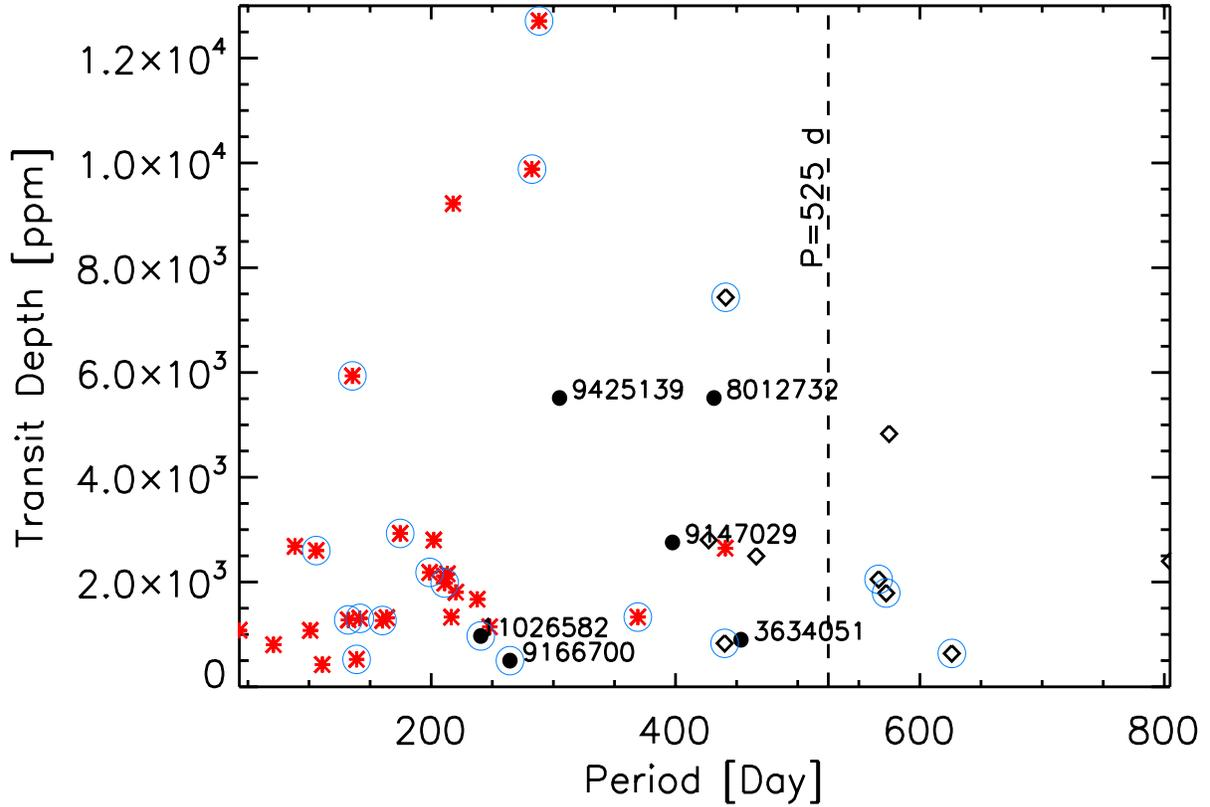


Fig. 11.— Transit depth and orbital period scatter plot for 43 planet candidates presented in this paper. Red asterisks are candidates also included by the *Kepler* TCEs list (Tenenbaum et al. 2012). Black solid circles marked with KIC numbers are discoveries not included on the TCEs list but with at least 3 transits identified by Planet Hunter participants. Diamonds are long period candidates where only two transits were found by Planet Hunter volunteers. Planet candidates that appear to reside in the habitable zone are circled in blue.

Table 1. ΔK magnitude AO exclusion limits.

Star Name KIC	0.25 (arcsec)	0.50 (arcsec)	1.00 (arcsec)	1.50 (arcsec)	2.00 (arcsec)	2.50 (arcsec)
4947556	2.48	4.17	4.91	4.84	4.85	4.79
4820550	2.87	3.96	4.15	4.12	4.09	4.10
9958387	4.67	5.62	5.56	5.57	5.62	5.54
12735740	4.91	6.32	6.72	6.73	6.68	6.63

Table 2. SME results.

Star Name KIC	T_{eff} (K)	$\log g$ (cgs)	[Fe/H] (dex)	[α /Fe] (dex)	$V \sin i$ (km s ⁻¹)
KIC2581316	6148 ± 132	4.170 ± 0.180	0.111 ± 0.090	0.033 ± 0.174	7.35 ± 1.50
KIC4472818	5848 ± 88	4.480 ± 0.120	0.119 ± 0.060	-0.035 ± 0.116	2.64 ± 1.44
KIC4820550	5678 ± 50	4.686 ± 0.060	0.128 ± 0.033	0.021 ± 0.075	0.95 ± 0.95
KIC4947556	5110 ± 88	4.800 ± 0.120	0.260 ± 0.060	-0.113 ± 0.144	5.80 ± 1.00
KIC9147029	5868 ± 64	4.551 ± 0.248	0.051 ± 0.049	0.090 ± 0.330	0.32 ± 0.50
KIC9958387	6133 ± 44	4.078 ± 0.060	0.086 ± 0.030	0.034 ± 0.058	5.22 ± 0.53
KIC11253827	5666 ± 88	4.594 ± 0.120	0.171 ± 0.070	-0.022 ± 0.132	3.31 ± 1.00
KIC11392618	5708 ± 65	4.288 ± 0.088	0.011 ± 0.039	0.094 ± 0.078	1.62 ± 1.04
KIC12735740	5631 ± 44	4.418 ± 0.060	-0.079 ± 0.030	0.020 ± 0.062	1.43 ± 0.78

Table 3. Stellar Parameters

Star (KIC)	α (h m s)	δ (d m s)	KIC						Derived Values					v sin <i>i</i> (km s ⁻¹)	$\delta f/f$ (...)	
			Kp^\dagger (mag)	$(g-r)^\dagger$ (mag)	T_{eff}^\dagger (K)	[Fe/H] [†] (dex)	log <i>g</i> [†] (cgs)	T_{eff} (K)	log <i>g</i> (cgs)	M_* (M _⊙)	R_* (R _⊙)	L_* (L _⊙)	ρ_* (g cm ⁻³)			[Fe/H] (dex)
2581316 ^{††}	19 30 30.590	+37 51 36.51	11.69	0.680	6147 ⁺¹⁴⁷ ₋₁₀₄	3.90 ^{+0.04} _{-0.04}	1.29 ^{+0.31} _{-0.35}	2.10 ^{+0.17} _{-0.20}	2.84 ^{+1.19} _{-1.32}	0.19 ± 0.07	0.13 ^{+0.04} _{-0.10}	7.35(1.50)	2.00e-04
2975770	19 10 57.014	+38 06 52.42	14.52	0.951	4683	0.24	4.34	4730 ⁺¹⁷⁷ ₋₁₈₉	4.52 ^{+0.07} _{-0.82}	0.87 ^{+0.34} _{-0.11}	0.82 ^{+1.73} _{-0.08}	0.35 ^{+3.14} _{-2.12}	2.19 ± 7.27	0.25 ^{+0.15} _{-0.27}	...	7.44e-03
3326377	19 06 13.939	+38 24 19.33	14.44	0.703	4926	-0.86	4.49	4991 ⁺¹⁹⁷ ₋₁₈₃	4.65 ^{+0.3} _{-0.3}	0.67 ^{+0.06} _{-0.06}	0.64 ^{+0.06} _{-0.03}	0.24 ^{+0.08} _{-0.05}	3.61 ± 0.80	-0.78 ^{+0.40} _{-0.02}	...	6.62e-03
3634051	19 11 54.110	+38 44 25.01	13.44	0.478	5831	-0.08	4.30	5846 ⁺²¹¹ ₋₁₉₈	3.8 ^{+0.2} _{-0.2}	1.13 ^{+0.32} _{-0.14}	2.20 ^{+0.71} _{-0.75}	3.04 ^{+4.02} _{-1.48}	0.1 ± 0.2	-0.1 ^{+0.4} _{-0.4}	...	2.39e-04
3663173	19 42 40.594	+38 47 45.02	15.91	0.525	6116	0.19	4.74	6054 ⁺¹⁷³ ₋₁₅₀	3.9 ^{+0.2} _{-0.2}	1.14 ^{+0.26} _{-0.12}	1.83 ^{+0.80} _{-0.21}	2.74 ^{+1.02} _{-1.02}	0.3 ± 0.2	0.1 ^{+0.4} _{-0.4}	...	1.26e-03
3732035	19 06 27.288	+38 53 31.09	14.21	0.464	5786	-0.47	4.59	5791 ⁺¹⁹³ ₋₁₈₀	3.9 ^{+0.2} _{-0.2}	1.09 ^{+0.27} _{-0.13}	1.94 ^{+0.80} _{-0.66}	3.69 ^{+3.33} _{-2.31}	0.2 ± 0.2	-0.4 ^{+0.4} _{-0.5}	...	3.78e-04
4142847	19 09 12.677	+39 17 22.88	15.20	0.823	4762	-0.40	4.59	4759 ⁺¹⁷⁹ ₋₁₇₅	4.63 ^{+0.3} _{-0.3}	0.69 ^{+0.09} _{-0.06}	0.67 ^{+0.08} _{-0.06}	0.20 ^{+0.09} _{-0.05}	3.29 ± 1.13	-0.35 ^{+0.36} _{-0.36}	...	3.99e-03
4472818 ^{††}	19 35 32.496	+39 31 11.32	12.72	0.489	5650	-0.35	4.37	5834 ⁺⁹⁶ ₋₇₅	4.33 ^{+0.05} _{-0.07}	1.09 ^{+0.05} _{-0.09}	1.16 ^{+0.09} _{-0.08}	1.28 ^{+0.31} _{-0.20}	0.97 ± 0.23	0.11 ^{+0.06} _{-0.05}	2.64(1.44)	5.53e-03
4760478	19 41 43.044	+39 53 11.54	15.76	0.646	5430	-0.27	4.53	5427 ⁺²¹⁵ ₋₂₀₂	3.72 ^{+0.20} _{-0.20}	1.15 ^{+0.63} _{-0.63}	2.39 ^{+2.21} _{-0.54}	4.51 ^{+11.58} _{-1.94}	0.12 ± 0.2	-0.2 ^{+0.4} _{-0.6}	...	8.97e-04
4820550 ^{††,†††}	19 07 05.146	+39 59 01.75	13.92	0.535	5586	-0.15	4.63	5682 ⁺⁴⁶ ₋₄₁	4.673 ^{+0.04} _{-0.04}	1.02 ^{-0.03} _{-0.03}	0.77 ^{+0.03} _{-0.03}	0.98 ^{+1.10} _{-0.13}	3.1 ± 0.4	0.125 ^{+0.032} _{-0.028}	0.95(0.95)	3.53e-03
4902202	18 54 46.440	+40 01 04.87	15.58	0.595	5412	-0.52	4.49	4926 ⁺¹⁹⁴ ₋₂₀₀	4.52 ^{+0.3} _{-0.3}	0.87 ^{+0.18} _{-0.08}	0.83 ^{+1.19} _{-0.07}	0.40 ^{+1.83} _{-0.12}	2.12 ± 4.85	0.24 ^{+0.16} _{-0.27}	...	9.52e-04
4947556 ^{††,†††}	19 50 18.506	+40 01 39.76	13.34	0.806	4907	0.22	4.51	5122 ⁺⁹⁶ ₋₉₆	4.655 ^{+0.32} _{-0.32}	0.89 ^{+0.03} _{-0.03}	0.73 ^{+0.02} _{-0.02}	0.43 ^{+0.06} _{-0.06}	3.0 ± 0.2	0.258 ^{+0.067} _{-0.049}	5.80(1.00)	1.08e-02
5437945	19 13 53.962	+40 39 04.90	13.77	0.410	6093	-0.37	4.17	6079 ⁺²⁰¹ ₋₁₈₈	3.96 ^{+0.10} _{-0.31}	1.13 ^{+0.23} _{-0.23}	1.83 ^{+0.93} _{-0.27}	3.54 ^{+3.43} _{-1.57}	0.25 ± 0.26	-0.39 ^{+0.55} _{-0.44}	...	2.44e-04
5857656	18 58 38.453	+41 06 32.18	12.84	0.429	5937	-0.06	4.31	5943 ⁺¹⁷⁹ ₋₁₈₉	3.95 ^{+0.24} _{-0.24}	1.16 ^{+0.79} _{-0.8}	1.87 ^{+3.36} _{-0.83}	3.74 ^{+26.14} _{-2.10}	0.25 ± 0.78	-0.0 ^{+0.4} _{-0.4}	...	2.03e-04
5871985	19 21 30.315	+41 09 02.66	15.17	1.058	4308	-0.75	4.54	4360 ⁺¹⁹⁹ ₋₁₈₅	4.69 ^{+0.3} _{-0.3}	0.58 ^{+0.07} _{-0.04}	0.57 ^{+0.06} _{-0.04}	0.11 ^{+0.04} _{-0.03}	4.39 ± 1.27	-0.62 ^{+0.44} _{-0.18}	...	2.94e-03
5966810	19 35 16.390	+41 12 41.26	14.95	0.414	6152	-0.49	4.63	6149 ⁺¹⁷⁴ ₋₂₁₈	3.8 ^{+0.1} _{-0.2}	1.13 ^{+0.24} _{-0.15}	2.02 ^{+0.67} _{-0.38}	4.01 ^{+3.14} _{-1.88}	0.2 ± 0.2	-0.5 ^{+0.5} _{-0.5}	...	5.34e-04
6106282	19 01 23.988	+41 27 07.96	15.13	1.368	3912	-0.13	4.41	3963 ⁺¹⁶⁹ ₋₁₆₉	4.69 ^{+0.3} _{-0.3}	0.60 ^{-0.06} _{-0.05}	0.58 ^{+0.05} _{-0.05}	0.08 ^{+0.02} _{-0.02}	4.29 ± 1.42	0.05 ^{+0.35} _{-0.38}	...	2.78e-03
6878240	19 43 34.586	+42 22 49.62	16.00	0.733	5144	-0.04	4.88	5131 ⁺¹⁹⁴ ₋₁₉₃	4.37 ^{+0.08} _{-0.10}	0.87 ^{+0.11} _{-0.10}	1.00 ^{+0.16} _{-0.13}	0.45 ^{+0.26} _{-0.16}	1.2 ± 0.6	0.01 ^{+0.43} _{-0.47}	...	8.38e-04
7826659	19 33 11.606	+43 33 21.13	13.86	0.969	4665	0.48	4.10	4675 ⁺¹⁸⁶ ₋₁₈₉	4.58 ^{+0.3} _{-0.3}	0.82 ^{+0.06} _{-0.05}	0.78 ^{+0.04} _{-0.04}	0.29 ^{+0.07} _{-0.07}	2.47 ± 0.42	0.40 ^{+0.09} _{-0.09}	...	1.34e-03
8012732 ^{††††}	18 58 55.079	+43 51 51.18	...	0.511	6035 ⁺⁴³⁷ ₋₃₈₉	3.99 ^{+0.06} _{-0.37}	1.17 ^{+0.25} _{-0.12}	1.86 ^{+1.03} _{-0.20}	2.98 ^{+2.41} _{-1.07}	0.25 ± 0.25	-0.06 ^{+0.4} _{-0.4}	...	3.09e-04
8210018	18 42 02.822	+44 09 33.66	15.03	1.053	4337	-0.72	4.74	4432 ⁺¹⁸⁶ ₋₁₈₆	4.64 ^{+0.3} _{-0.3}	0.67 ^{+0.06} _{-0.06}	0.65 ^{+0.05} _{-0.05}	0.15 ^{+0.05} _{-0.05}	3.41 ± 0.97	-0.20 ^{+0.36} _{-0.42}	...	2.07e-03
8636333	19 43 47.585	+44 45 11.23	15.29	0.459	6034	-0.30	4.66	6038 ⁺¹⁷⁶ ₋₁₈₇	4.1 ^{+0.3} _{-0.3}	1.06 ^{-0.14} _{-0.14}	1.35 ^{+0.31} _{-0.31}	1.93 ^{+2.47} _{-0.82}	0.6 ± 0.7	-0.2 ^{+0.4} _{-0.5}	...	6.40e-04
8827930	19 40 49.663	+45 05 53.48	16.00	0.649	5581	0.29	4.72	5570 ⁺¹⁹⁷ ₋₂₀₇	4.8 ^{+0.2} _{-0.3}	0.97 ^{+0.11} _{-0.10}	0.63 ^{+0.31} _{-0.17}	0.88 ^{+0.45} _{-0.30}	5.4 ± 6.3	0.3 ^{+0.2} _{-0.5}	...	9.05e-04
9025971	19 33 07.574	+45 18 34.81	14.52	0.524	5702	-0.08	4.71	5695 ⁺¹⁹⁸ ₋₂₀₅	4.61 ^{+0.10} _{-0.55}	1.00 ^{-0.13} _{-0.10}	0.80 ^{+0.10} _{-0.10}	1.12 ^{+1.24} _{-0.50}	2.6 ± 4.6	-0.1 ^{+0.4} _{-0.4}	...	4.81e-04
9147029 ^{††}	19 13 44.594	+45 31 11.46	15.31	0.437	6216	0.19	4.64	5867 ⁺⁴³ ₋₄₂	4.54 ^{+0.040} _{-0.39}	1.04 ^{+0.02} _{-0.04}	0.90 ^{+0.04} _{-0.04}	1.23 ^{+0.14} _{-0.16}	1.9 ± 0.2	0.051 ^{+0.027} _{-0.031}	0.32(0.50)	5.64e-04
9166700	19 45 21.149	+45 32 42.40	11.15	0.311	6307	-0.11	4.00	6318 ⁺¹⁸⁶ ₋₁₈₉	4.2 ^{+0.2} _{-0.2}	1.08 ^{+0.20} _{-0.12}	1.35 ^{+0.56} _{-0.40}	2.12 ^{+1.33} _{-0.49}	0.6 ± 0.7	-0.1 ^{+0.4} _{-0.5}	...	1.79e-04
9413313	19 41 40.915	+45 54 12.56	14.12	0.713	5165	-0.01	4.26	5169 ⁺²²¹ ₋₂₀₆	4.3 ^{+0.3} _{-0.3}	0.92 ^{+0.20} _{-0.13}	1.03 ^{+0.67} _{-0.31}	0.61 ^{+1.86} _{-0.28}	1.2 ± 1.7	-0.0 ^{+0.4} _{-0.4}	...	7.92e-03
9425139	19 55 58.822	+45 54 34.24	13.38	0.635	5321	-0.09	4.26	5330 ⁺¹⁶⁹ ₋₁₈₄	3.98 ^{+0.54} _{-0.20}	1.07 ^{+0.34} _{-0.20}	1.84 ^{+0.65} _{-1.01}	2.3 ^{+3.3} _{-1.85}	0.27 ± 0.32	-0.1 ^{+0.4} _{-0.4}	...	2.50e-04
9480535	19 49 39.461	+46 03 38.95	15.13	0.520	5825	-0.27	4.52	5847 ⁺²⁰⁹ ₋₂₁₈	3.95 ^{+0.18} _{-0.19}	1.15 ^{+0.24} _{-0.14}	1.90 ^{+0.65} _{-0.44}	3.71 ^{+2.65} _{-2.07}	0.2 ± 0.2	-0.26 ^{+0.45} _{-0.46}	...	4.86e-04
9663113	19 48 10.901	+46 19 43.32	13.96	0.483	5827	-0.29	4.42	5816 ⁺²³⁰ ₋₁₄₁	3.8 ^{+0.1} _{-0.1}	1.21 ^{+0.39} _{-0.19}	2.33 ^{+0.30} _{-0.26}	4.56 ^{+5.07} _{-2.28}	0.1 ± 0.1	-0.2 ^{+0.4} _{-0.3}	...	2.43e-04
9886255	19 19 28.714	+46 43 46.96	15.80	0.730	5137	0.01	4.83	5115 ⁺¹⁹⁶ ₋₁₉₆	4.31 ^{+0.17} _{-0.11}	0.88 ^{+0.10} _{-0.09}	1.06 ^{+0.19} _{-0.16}	0.51 ^{+0.16} _{-0.16}	1.1 ± 0.6	0.06 ^{+0.44} _{-0.54}	...	1.85e-03
9958387 ^{††,†††}	19 39 01.848	+46 49 52.03	13.46	0.387	6159	-0.26	4.36	6137 ⁺⁴⁰ ₋₄₆	4.068 ^{+0.038} _{-0.44}	1.21 ^{+0.14} _{-0.16}	1.67 ^{+0.13} _{-0.11}	2.64 ^{+1.45} _{-0.89}	0.32 ± 0.1	0.085 ^{+0.029} _{-0.030}	5.22(0.53)	2.00e-04
10024862	19 47 12.602	+46 56 04.42	15.88	0.434	6412	0.07	4.61	6403 ⁺²¹⁸ ₋₂₁₃	4.1 ^{+0.2} _{-0.2}	1.11 ^{+0.25} _{-0.12}	1.52 ^{+0.55} _{-0.64}	2.38 ^{+2.07} _{-0.64}	0.4 ± 0.4	0.0 ^{+0.4} _{-0.4}	...	8.13e-04
10360722	19 55 35.702	+47 27 47.12	15.03	0.725	5144	-0.01	4.66	5124 ⁺¹⁹⁹ ₋₁₇₅	4.13 ^{+0.27} _{-0.18}	1.03 ^{+0.21} _{-0.19}	1.47 ^{+0.52} _{-0.51}	1.45 ^{+2.06} _{-1.03}	0.5 ± 0.5	-0.02 ^{+0.44} _{-0.45}	...	5.58e-04
10525077	19 09 30.737	+47 46 16.28	15.36	0.536	5773	-0.05	4.42	5736 ⁺²¹³ ₋₂₂₀	3.50 ^{+0.22} _{-0.00}	1.16 ^{+0.62} _{-0.14}	3.00 ^{+0.56} _{-0.39}	3.4 ^{+10.4} _{-1.6}	0.06 ± 0.03	0.0 ^{+0.4} _{-0.4}	...	5.52e-04
10850327	19 06 21.895	+48 13 12.97	13.01	0.382	6021	-0.46	4.44	6022 ⁺¹⁹⁸ ₋₁₉₈	4.1 ^{+0.3} _{-0.3}	1.04 ^{-0.14} _{-0.14}	1.40 ^{+0.42} _{-0.42}	1.97 ^{+3.09} _{-0.89}	0.5 ± 0.8	-0.4 ^{+0.5} _{-0.5}	...	3.25e-04
11026582	19 21 00.202	+48 33 31.32	14.47	0.450	5931	-0.27	4.60	5934 ⁺¹⁸³ ₋₁₇₉	4.2 ^{+0.1} _{-0.2}	1.04 ^{+0.14} _{-0.16}	1.19 ^{+0.49} _{-0.23}	1.62 ^{+1.18} _{-0.70}	0.9 ± 0.8	-0.2 ^{+0.5} _{-0.6}	...	3.48e-04
11253827 ^{††}	19 44 31.877	+48 58 38.64	11.92	0.567	5384	-0.13	4.32	5670 ⁺⁸¹ ₋₈₁	4.53 ^{+0.04} _{-0.05}	1.02 ^{+0.06} _{-0.06}	0.90 ^{+0.05} _{-0.05}	0.96 ^{+0.15} _{-0.15}	1.94 ± 0.39	0.17 ^{+0.05} _{-0.05}	3.31(1.00)	8.20e-03
11392618 ^{††}	19 03 37.454	+49 17 15.07	12.04	0.490	5520	-0.47	4.51	5710 ⁺³⁹ ₋₄₃	4.28 ^{+0.04} _{-0.04}	1.02 ^{+0.03} _{-0.03}						

Table 4. Orbital Parameters

Star (KIC)	T_0 (MJD)	Period (d)	Impact Parameter	R_{PL}/R_*	e	ω (radian)	R_{PL} (R_{\oplus})	Inclination (deg)	a/ R_*	a (AU)	T_{PL} (K)	Depth (ppm)	Dur (hr)	Sig (σ)
2581316	55071.3190	217.8320 ± 0.0063	0.245 ^{+0.068} _{-0.028}	0.0886 ^{+0.0002} _{-0.0002}	0.27 ^{+0.09} _{-0.27}	0.04 ^{+0.36} _{-0.94}	20.31 ± 1.86	89.82 ^{+0.02} _{-0.08}	78.9 ^{+2.4} _{-21.8}	0.772 ± 0.067	459 ± 18	9224 ± 82	21.4	1.2
2975770	55130.8673	369.0771 ± 0.0081	1.00 ^{+0.00} _{-0.61}	0.029 ^{+0.001} _{-0.001}	0.71 ^{+0.06} _{-0.47}	0.45 ^{+0.21} _{-0.45}	2.61 ± 3.03	89.72 ^{+0.17} _{-0.98}	246.3 ^{+21.8} _{-156.4}	0.961 ± 0.082	205 ± 40	1302 ± 300	6.0	0.1
3326377	54989.0207	198.7133 ± 0.0012	0.00 ^{+0.27} _{-0.00}	0.043 ^{+0.002} _{-0.003}	0.00 ^{+0.37} _{-0.00}	0.00 ^{+0.09} _{-0.00}	2.97 ± 0.23	90.00 ^{+0.00} _{-0.08}	195.5 ^{+7.3} _{-9.4}	0.584 ± 0.016	240 ± 13	2209 ± 312	8.2	0.6
3634051	55192.5939	453.5264 ± 0.0699	0.811 ^{+0.066} _{-0.804}	0.0306 ^{+0.0024} _{-0.0042}	0.01 ^{+0.267} _{-0.006}	0.00 ^{+1.449} _{-0.00}	7.36 ± 2.58	89.63 ^{+0.372} _{-0.124}	124.0 ^{+60.40} _{-22.16}	1.205 ± 0.082	353 ± 63	898 ± 162	18.6	0.3
3663173	55191.6724	174.6258 ± 0.0077	0.000 ^{+0.778} _{-0.000}	0.0476 ^{+0.0014} _{-0.0004}	0.28 ^{+0.234} _{-0.280}	0.65 ^{+0.989} _{-0.650}	9.53 ± 2.87	90.00 ^{+0.000} _{-0.856}	71.2 ^{+14.63} _{-25.17}	0.640 ± 0.036	466 ± 50	2928 ± 965	15.7	1.2
3732035	54986.4187	138.9450 ± 0.0256	0.714 ^{+0.383} _{-0.433}	0.0195 ^{+0.0059} _{-0.0004}	0.35 ^{+0.043} _{-0.346}	1.57 ^{+0.179} _{-1.574}	4.14 ± 1.71	89.27 ^{+0.541} _{-0.503}	56.0 ^{+31.94} _{-11.09}	0.541 ± 0.034	490 ± 89	523 ± 230	11.9	0.6
4142847	55133.2200	210.6358 ± 0.0013	0.00 ^{+0.61} _{-0.00}	0.039 ^{+0.007} _{-0.001}	0.00 ^{+0.55} _{-0.00}	0.00 ^{+0.00} _{-0.00}	2.85 ± 0.41	90.00 ^{+0.00} _{-0.21}	197.9 ^{+13.2} _{-14.7}	0.613 ± 0.023	226 ± 25	2048 ± 653	8.4	0.3
4472818	55086.1529	70.9663 ± 0.0213	0.552 ^{+0.121} _{-0.154}	0.0251 ^{+0.0016} _{-0.0016}	0.00 ^{+0.11} _{-0.00}	0.00 ^{+0.26} _{-0.00}	3.18 ± 0.32	89.46 ^{+0.18} _{-0.20}	58.6 ^{+6.4} _{-7.1}	0.345 ± 0.008	506 ± 30	803 ± 131	7.0	0.7
4760478 [†]	55468.6953	287.42680 ± 0.00466	0.66 ^{+0.27} _{-0.45}	0.057 ^{+0.011} _{-0.007}	0.00 ^{+0.26} _{-0.00}	0.00 ^{+1.84} _{-0.00}	14.82 ± 8.82	89.55 ^{+0.35} _{-0.72}	79.2 ^{+20.6} _{-32.4}	0.894 ± 0.108	393 ± 86	3826 ± 883	20.0	1.5
4820550	55124.5479	202.1175 ± 0.0009	0.893 ^{+0.017} _{-0.032}	0.0609 ^{+0.0002} _{-0.0040}	0.00 ^{+0.04} _{-0.00}	0.00 ^{+0.16} _{-0.00}	5.13 ± 0.32	89.72 ^{+0.02} _{-0.02}	189.2 ^{+9.2} _{-9.5}	0.678 ± 0.007	274 ± 7	2801 ± 200	4.6	1.0
4902202	55224.3199	216.4667 ± 0.0057	0.00 ^{+0.68} _{-0.00}	0.032 ^{+0.004} _{-0.004}	0.01 ^{+0.01} _{-0.01}	0.00 ^{+1.12} _{-0.00}	2.89 ± 2.23	90.00 ^{+0.00} _{-0.47}	172.4 ^{+12.7} _{-95.6}	0.673 ± 0.034	259 ± 47	1319 ± 705	10.4	0.2
4947556	55022.7737	141.6091 ± 0.0045	0.095 ^{+0.053} _{-0.095}	0.0324 ^{+0.0006} _{-0.0004}	0.00 ^{+0.01} _{-0.00}	0.00 ^{+0.04} _{-0.00}	2.60 ± 0.08	89.96 ^{+0.03} _{-0.02}	149.8 ^{+4.1} _{-5.2}	0.512 ± 0.006	277 ± 6	1306 ± 195	6.9	0.2
5437945.01	55078.4788	220.1344 ± 0.0080	0.690 ^{+0.144} _{-0.144}	0.0407 ^{+0.0009} _{-0.0009}	0.34 ^{+0.24} _{-0.24}	0.22 ^{+1.36} _{-0.22}	12.15 ± 1.95	89.33 ^{+0.21} _{-0.97}	59.5 ^{+9.3} _{-8.6}	0.748 ± 0.072	525 ± 64	1804 ± 153	20.7	1.6
5437945.02	54971.8491	440.7704 ± 0.0015	0.530 ^{+0.823} _{-0.530}	0.0486 ^{+0.0005} _{-0.0017}	0.17 ^{+0.53} _{-0.17}	0.36 ^{+1.22} _{-0.36}	9.73 ± 3.22	89.77 ^{+0.23} _{-0.93}	134.4 ^{+29.1} _{-68.7}	1.18 ± 0.067	348 ± 64	2646 ± 159	21.8	1.7
5857656 [†]	55241.1260	313.06282 ± 0.00909	1.00 ^{+0.00} _{-0.54}	0.024 ^{+0.008} _{-0.001}	0.55 ^{+0.27} _{-0.27}	1.51 ^{+1.96} _{-1.42}	4.81 ± 5.10	89.29 ^{+0.56} _{-1.19}	107.0 ^{+39.1} _{-59.9}	0.948 ± 0.132	396 ± 104	630 ± 107	12.0	0.5
5871985	55313.8940	213.2582 ± 0.0043	0.29 ^{+0.39} _{-0.29}	0.038 ^{+0.002} _{-0.002}	0.00 ^{+0.30} _{-0.00}	0.00 ^{+0.00} _{-0.00}	2.39 ± 0.28	89.92 ^{+0.08} _{-0.21}	219.2 ^{+10.1} _{-13.9}	0.584 ± 0.018	201 ± 26	1968 ± 438	7.6	0.8
5966810	54966.4768	247.8919 ± 0.0041	0.000 ^{+0.690} _{-0.00}	0.0308 ^{+0.0014} _{-0.0011}	0.30 ^{+0.311} _{-0.299}	0.99 ^{+0.634} _{-0.986}	6.81 ± 1.81	90.00 ^{+0.000} _{-0.563}	81.7 ^{+23.84} _{-20.65}	0.804 ± 0.051	440 ± 49	1144 ± 329	20.2	0.4
6106282	55048.0109	101.1144 ± 0.0012	0.00 ^{+0.27} _{-0.00}	0.032 ^{+0.001} _{-0.001}	0.00 ^{+0.00} _{-0.00}	0.00 ^{+0.51} _{-0.00}	2.04 ± 0.23	90.00 ^{+0.00} _{-0.13}	132.4 ^{+10.4} _{-10.4}	0.359 ± 0.013	236 ± 21	1065 ± 452	6.4	0.4
6878240	55066.1900	135.4985 ± 0.0124	0.796 ^{+0.108} _{-0.109}	0.0771 ^{+0.0029} _{-0.0086}	0.00 ^{+0.30} _{-0.00}	0.00 ^{+1.60} _{-0.00}	8.46 ± 1.43	89.57 ^{+0.08} _{-0.14}	108.6 ^{+8.1} _{-18.3}	0.493 ± 0.021	326 ± 23	5935 ± 636	6.7	5.3
7826659	55111.6075	211.0387 ± 0.0011	0.37 ^{+0.31} _{-0.37}	0.037 ^{+0.004} _{-0.004}	0.36 ^{+0.19} _{-0.19}	0.56 ^{+2.29} _{-1.42}	3.18 ± 0.36	89.88 ^{+0.12} _{-0.10}	180.2 ^{+7.3} _{-6.2}	0.650 ± 0.014	231 ± 13	2009 ± 194	6.5	0.4
8012732	55224.1613	431.469 ± 0.257	1.00 ^{+0.00} _{-0.27}	0.0741 ^{+0.0007} _{-0.0018}	0.44 ^{+0.23} _{-0.45}	0.60 ^{+1.23} _{-0.60}	15.12 ± 5.03	89.37 ^{+0.35} _{-1.20}	107.7 ^{+45.4} _{-38.1}	1.18 ± 0.06	386 ± 79	5513 ± 248	15.5	1.4
8210018	55226.3825	132.1730 ± 0.00315	0.536 ^{+0.395} _{-0.536}	0.0290 ^{+0.0068} _{-0.0007}	0.00 ^{+0.355} _{-0.000}	0.06 ^{+1.494} _{-0.959}	2.88 ± 1.35	89.69 ^{+0.310} _{-0.560}	89.9 ^{+35.70} _{-37.69}	0.434 ± 0.029	285 ± 45	1277 ± 62	5.5	0.3
8636333 [†]	55104.3899	804.7057 ± 0.0107	0.487 ^{+0.424} _{-0.461}	0.0450 ^{+0.0005} _{-0.0005}	0.36 ^{+0.358} _{-0.358}	1.07 ^{+0.516} _{-1.066}	6.67 ± 2.59	89.89 ^{+0.182} _{-0.182}	251.2 ^{+102.1} _{-82.45}	1.729 ± 0.095	243 ± 37	2396 ± 515	18.8	2.0
8827930	55207.3096	288.3082 ± 0.0074	0.574 ^{+0.337} _{-0.574}	0.0992 ^{+0.0048} _{-0.0071}	0.15 ^{+0.269} _{-0.152}	0.57 ^{+1.034} _{-0.565}	6.84 ± 2.68	89.90 ^{+0.100} _{-0.131}	326.6 ^{+82.04} _{-105.2}	0.847 ± 0.033	218 ± 39	12711 ± 782	5.7	1.0
9025971	55512.4290	141.2412 ± 0.0006	0.482 ^{+0.827} _{-0.194}	0.1086 ^{+0.0007} _{-0.0038}	0.25 ^{+0.44} _{-0.25}	0.00 ^{+1.59} _{-0.00}	9.59 ± 5.54	89.82 ^{+0.08} _{-0.86}	152.1 ^{+9.9} _{-80.7}	0.532 ± 0.025	306 ± 46	13712 ± 277	7.2	0.9
9147029	55251.2605	397.4995 ± 0.0043	0.577 ^{+0.222} _{-0.571}	0.0469 ^{+0.0042} _{-0.0011}	0.51 ^{+0.12} _{-0.50}	0.55 ^{+1.14} _{-0.55}	4.65 ± 0.35	89.87 ^{+0.12} _{-0.05}	254.5 ^{+12.5} _{-11.3}	1.075 ± 0.012	244 ± 6	2755 ± 500	7.8	0.7
9166700	54967.4761	264.4510 ± 0.046	0.775 ^{+0.156} _{-0.756}	0.0220 ^{+0.0015} _{-0.0022}	0.01 ^{+0.460} _{-0.007}	0.00 ^{+1.554} _{-0.000}	3.26 ± 1.19	89.78 ^{+0.216} _{-0.197}	201.2 ^{+86.17} _{-67.70}	0.829 ± 0.041	365 ± 63	499 ± 50	9.3	0.5
9413313 [†]	55318.1058	441.0176 ± 0.0036	0.340 ^{+0.334} _{-0.279}	0.0769 ^{+0.0008} _{-0.0013}	0.14 ^{+0.498} _{-0.135}	0.37 ^{+1.232} _{-0.367}	8.66 ± 4.19	89.94 ^{+0.091} _{-0.146}	316.4 ^{+31.72} _{-135.0}	1.104 ± 0.069	228 ± 45	7435 ± 255	10.0	1.0
9425139	55126.5676	305.0620 ± 0.0900	1.00 ^{+0.00} _{-0.60}	0.0633 ^{+0.0003} _{-0.0031}	0.46 ^{+0.24} _{-0.46}	0.83 ^{+0.80} _{-0.83}	12.25 ± 4.99	89.52 ^{+0.33} _{-0.96}	164.8 ^{+103.9} _{-58.9}	0.92 ± 0.07	330 ± 111	4007 ± 156	6.4	0.2
9480535	55035.9784	160.1288 ± 0.0076	0.712 ^{+0.074} _{-0.712}	0.0357 ^{+0.0001} _{-0.0070}	0.00 ^{+0.44} _{-0.00}	0.00 ^{+1.61} _{-0.00}	7.44 ± 2.26	89.40 ^{+0.59} _{-0.20}	68.3 ^{+20.3} _{-15.3}	0.606 ± 0.033	469 ± 63	1266 ± 393	16.2	0.3
9663113 [†]	55138.9999	572.3753 ± 0.0141	0.727 ^{+0.125} _{-0.069}	0.0429 ^{+0.0001} _{-0.0020}	0.00 ^{+0.258} _{-0.00}	0.00 ^{+1.497} _{-0.00}	10.93 ± 1.38	89.69 ^{+0.051} _{-0.102}	136.1 ^{+11.74} _{-16.79}	1.438 ± 0.117	332 ± 15	1790 ± 186	23.0	0.2
9886255	55120.5100	105.9561 ± 0.0041	0.709 ^{+0.084} _{-0.539}	0.0510 ^{+0.0007} _{-0.0059}	0.00 ^{+0.28} _{-0.00}	0.52 ^{+1.00} _{-0.52}	5.92 ± 1.13	89.53 ^{+0.36} _{-0.13}	87.2 ^{+14.3} _{-13.8}	0.422 ± 0.016	363 ± 33	2601 ± 569	8.5	1.8
9958387	55029.4656	237.7886 ± 0.0053	0.866 ^{+0.028} _{-0.020}	0.0479 ^{+0.0022} _{-0.0026}	0.00 ^{+0.09} _{-0.00}	0.00 ^{+0.00} _{-0.00}	8.78 ± 0.81	89.51 ^{+0.04} _{-0.05}	102.4 ^{+4.7} _{-5.4}	0.800 ± 0.033	402 ± 10	1671 ± 147	10.4	0.1
10024862 [†]	55192.1622	566.1537 ± 0.0047	0.758 ^{+0.145} _{-0.522}	0.0450 ^{+0.0003} _{-0.0030}	0.24 ^{+0.230} _{-0.243}	0.27 ^{+1.322} _{-0.271}	7.51 ± 2.17	89.77 ^{+0.171} _{-0.160}	192.2 ^{+49.29} _{-66.86}	1.388 ± 0.079	305 ± 39	2051 ± 707	20.0	0.1
10360722	55071.2671	163.6915 ± 0.0078	0.963 ^{+0.039} _{-0.837}	0.0346 ^{+0.0030} _{-0.0038}	0.55 ^{+0.52} _{-0.52}	1.56 ^{+0.46} _{-1.55}	5.56 ± 2.11	89.38 ^{+0.53} _{-0.31}	90.2 ^{+46.8} _{-21.7}	0.593 ± 0.038	358 ± 63	1319 ± 484	9.3	0.9
10525077 [†]	55167.7516	427.1250 ± 0.8830	1.028 ^{+0.452} _{-0.257}	0.0566 ^{+0.0078} _{-0.0054}	0.195 ^{+0.382} _{-0.195}	0.99 ^{+0.92} _{-0.99}	18.57 ± 3.67	89.16 ^{+0.4} _{-1.1}	64.7 ^{+22.8} _{-18.4}	1.17 ± 0.13	473 ± 77	2803 ± 540	26.0	0.2
10850327 [†]	55302.8600	440.1651 ± 0.0500	0.809 ^{+0.152} _{-0.378}	0.0279 ^{+0.0085} _{-0.0042}	0.16 ^{+0.093} _{-0.159}	0.54 ^{+0.59} _{-0.54}	4.27 ± 2.45	89.76 ^{+0.154} _{-0.281}	189.6 ^{+78.17} _{-77.46}	1.148 ± 0.063	302 ± 59	830 ± 114	11.7	1.4
11026582	55071.9925	240.5778 ± 0.0258	0.000 ^{+0.659} _{-0.000}	0.0282 ^{+0.0014} _{-0.0003}	0.33 ^{+0.266} _{-0.325}	0.73 ^{+0.868} _{-0.732}	3.69 ± 1.13	90.00 ^{+0.000} _{-0.318}	133.4 ^{+38.13} _{-33.99}	0.768 ± 0.038	337 ± 43			

Table 5. Keck HIRES Doppler measurement results for KIC 12735740.

Time (MJD)	RV (m s ⁻¹)	uncertainty (m s ⁻¹)
56446.894462	3.56	1.81
56449.918787	18.26	1.72
56451.065853	-9.81	1.75
56468.937706	-12.00	2.18

Table 6. Fraction of simulations in which a companion with a given mass is excluded at $3\text{-}\sigma$ level based on Keck HIRES observations of KIC 12735740.

Mass (M_J)	Fraction (%)
80	95.7
40	91.0
20	79.7
10	55.5

