arXiv:1209.5860v2 [stat.ML] 4 Mar 2013

Reversible MCMC on Markov equivalence classes of sparse directed acyclic graphs^{*}

Yangbo He⁻¹, Jinzhu Jia² and Bin Yu³

¹School of Mathematical Sciences and Center of Statistical Science, LMAM, LMEQF Peking University e-mail: heyb@math.pku.edu.cn

²School of Mathematical Sciences and Center of Statistical Science, LMAM Peking University Department of Statistics, UC, Berkeley,CA 94720 e-mail: jzjia@math.pku.edu.cn

> ³Department of Statistics UC, Berkeley,CA 94720 e-mail: binyu@stat.berkeley.edu

Abstract:

Graphical models are popular statistical tools which are used to represent dependent or causal complex systems. Statistically equivalent causal or directed graphical models are said to belong to a Markov equivalent class. It is of great interest to describe and understand the space of such classes. However, with currently known algorithms, sampling over such classes is only feasible for graphs with fewer than approximately 20 vertices. In this paper, we design reversible irreducible Markov chains on the space of Markov equivalent classes by proposing a *perfect* set of operators that determine the transitions of the Markov chain. The stationary distribution of a proposed Markov chain has a closed form and can be computed easily. Specifically, we construct a concrete perfect set of operators on sparse Markov equivalence classes by introducing appropriate conditions on each possible operator. Algorithms and their accelerated version are provided to efficiently generate Markov chains and to explore properties of Markov equivalence classes of sparse directed acyclic graphs (DAGs) with thousands of vertices. We find experimentally that in most Markov equivalence classes of sparse DAGs, (1) most edges are directed, (2) most undirected subgraphs are small, and (3) the number of these undirected subgraphs grows approximately linearly with the number of vertices.

Keywords and phrases: Sparse graphical model, Reversible Markov chain, Markov equivalence class.

^{*}This work was supported partially by NSFC (11101008,11101005, 71271211), 973 Program-2007CB814905, DPHEC-20110001120113, US NSF grants DMS-0907632,CCF-0939370, DMS-0605165, DMS-1107000, SES-0835531 (CDI), ARO grant W911NF-11-10114, US NSF Science and Technology Center, LMAM, and LMEQF.

1. Introduction

Graphical models based on directed acyclic graphs (DAGs, denoted as \mathcal{D}) are widely used to represent causal or dependent relationships in various scientific investigations, such as bioinformatics, epidemiology, sociology and business [12, 13, 19, 20, 24, 30, 34]. A DAG encodes the independence and conditional independence restrictions (Markov properties) of variables. However, because different DAGs can encode the same set of independencies or conditional independencies, most of the time we cannot distinguish DAGs via observational data [31]. A Markov equivalence class is used to represent all DAGs that encode the same dependencies and independencies [2, 6, 32]. A Markov equivalence class can be visualized (or modeled) and uniquely represented by a completed partial directed acyclic graph (completed PDAG for short) [6] which possibly contains both directed edges and undirected edges [22]. There exists a one-to-one correspondence between completed PDAGs and Markov equivalence classes [2]. The completed PDAGs are also called essential graphs by Andersson et al. [2] and maximally oriented graphs by Meek [26].

A set of completed PDAGs can be used as a model space. The modeling task is to discover a proper Markov equivalence class in the model space [3, 4, 8, 9, 18, 25]. Understanding the set of Markov equivalence classes is important and useful for statistical causal modeling [14, 15, 21]. For example, if the number of DAGs is large for Markov equivalence classes in the model space, searching based on unique completed PDAGs could be substantially more efficient than searching based on DAGs [6, 25, 27]. Moreover, if most completed PDAGs in the model space have many undirected edges (with non-identifiable directions), many interventions might be needed to identify the causal directions [11, 16].

Because the number of Markov equivalence classes increases superexponentially with the number of vertices (eg. more than 10^{18} classes with 10 vertices)[15], it's hard to study sets of Markov equivalence classes. To our knowledge, only completed PDAGs with a small given number of vertices (≤ 10) have been studied thoroughly in the literature [14, 15, 29]. Moreover, these studies focus on the size of Markov equivalence classes, which is defined as the number of DAGs in a Markov equivalence class. Gillispie and Perlman [15] obtain the true size distribution of all Markov equivalence classes with a given number (10 or fewer) of vertices by listing all classes. Peña [29] designs a Markov chain to estimate the proportion of the equivalence classes containing only one DAG for graphs with 20 or fewer vertices.

In recent years, sparse graphical models have become popular tools for fitting high-dimensional multivariate data. The sparsity assumption introduces restrictions on the model space; a standard restriction is that the number of edges in the graph be less than a small multiple of the number of vertices. It is thus both interesting and important to be able to explore the properties of subsets of graphical models, especially with sparsity constraints on the edges.

In this paper, we propose a reversible irreducible Markov chain on Markov equivalence classes. We first introduce a perfect set of operators that determine the transitions of the chain. Then we obtain the stationary distribution of the chain by counting (or estimating) all possible transitions for each state of the chain. Finally, based on the stationary distribution of the chain (or estimated stationary distribution), we re-weigh the samples from the chain. Hence these reweighed samples can be seen as uniformly (or approximately uniformly) generated from the Markov equivalence classes of interest. Our proposal allows the study of properties of the sets that contain sparse Markov equivalence classes in a computationally efficient manner for sparse graphs with thousands of vertices.

1.1. A Markov equivalence class and its representation

In this section, we give a short overview for the representations of a Markov equivalence class.

A graph \mathcal{G} is defined as a pair (V, E), where $V = \{x_1, \dots, x_p\}$ denotes the vertex set with p variables and E denotes the edge set. Let $n_{\mathcal{G}} = |E|$ be the number of edges in \mathcal{G} . A directed (undirected) edge is denoted as \rightarrow or \leftarrow (-). A graph is directed (undirected) if all of its edges are directed (undirected). A sequence (x_1, x_2, \dots, x_k) of distinct vertices is called a *path* from x_1 to x_k if either $x_i \rightarrow x_{i+1}$ or $x_i - x_{i+1}$ is in E for all $i = 1, \dots, k-1$. A path is partially directed if at least one edge in it is directed. A path is directed (undirected) if all edges are directed (undirected).

A directed acyclic graph (DAG), denoted by \mathcal{D} , is a directed graph which does not contain any directed cycle. Let τ be a subset of V. The subgraph $\mathcal{D}_{\tau} = (\tau, E_{\tau})$ induced by the subset τ has vertex set τ and edge set E_{τ} , the subset of E which contains the edges with both vertices in τ . A subgraph $x \to z \leftarrow y$ is called a *v*-structure if there is no edge between x and y. An acyclic partially directed graph (PDAG), denoted by \mathcal{P} , is a graph with no directed cycle.

A graphical model consists of a DAG and a joint probability distribution. With the graphical model, in general, the conditional independencies implied by the joint probability distribution can be read from the DAG. These conditional independencies are called Markov properties of the DAG [31]. A Markov equivalence class (MEC) is a set of DAGs that have the same Markov properties. Let the skeleton of an arbitrary graph \mathcal{G} be the undirected graph with the same vertices and edges as \mathcal{G} , regardless of their directions. Verma and Pearl [35] proved the following characterization of Markov equivalence classes:

Lemma 1 (Verma and Pearl [35]). Two DAGs are Markov equivalent if and only if they have the same skeleton and the same v-structures.

This lemma implies that, among DAGs in an equivalence class, some edge orientations may vary, while others will be preserved (for example, those involved in a v-structure). Consequently, a Markov equivalence class can be represented uniquely by a *completed PDAG*, defined as follows:

Definition 1 (Completed PDAG [6]). The completed PDAG of a DAG \mathcal{D} , denoted as \mathcal{C} , is a PDAG that has the same skeleton as \mathcal{D} , and an edge is directed in \mathcal{C} if and only if it has the same orientation in every equivalent DAG of \mathcal{D} .

In other words, a completed PDAG of a DAG \mathcal{D} has the same skeleton as \mathcal{D} and keeps the v-structures of \mathcal{D} . Another popular name of a completed PDAG is "essential graph" introduced by Andersson et al. [2], who show that all directed edges in a completed PDAG must be "strongly protected", defined as follows:

Definition 2. Let $\mathcal{G} = (V, E)$ be a graph. A directed edge $v \to u \in E$ is strongly protected in \mathcal{G} if $v \to u \in E$ occurs in at least one of the four induced subgraphs of \mathcal{G} in Figure 1:

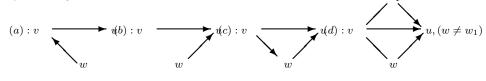


FIG 1. Four configurations where $v \to u$ is strongly protected in \mathcal{G} .

Andersson et al. [2] also introduce necessary and sufficient conditions for a graph to be an essential graph (equivalently, a completed PDAG), which we include in the supplemental article [17].

If we delete all directed edges from a completed PDAG, we are left with several isolated undirected subgraphs. Each isolated undirected subgraph is a *chain component* of the completed PDAG. Observational data is not sufficient to learn the directions of undirected edges of a completed PDAG; one must perform additional intervention experiments. In general, the size of a chain component is a measure of "complexity" of causal learning; the larger chain components the more interventions necessary to learn the underlying causal graph [16].

In learning graphical models [6] or studying Markov equivalence classes [29], Markov chains on completed PDAGs play an important role. We briefly introduce the existing methods to construct Markov chains on completed PDAGs in the next subsection.

1.2. Markov chains on completed PDAGs

To construct a Markov chain on completed PDAGs, we need to generate the transitions among them. In general, an *operator* that can modify the initial completed PDAG locally can be used to carry out a transition [6, 27, 29, 33]. Let C be a completed PDAG. We consider six types of operators on C: inserting an undirected edge (denoted by InsertU), deleting an undirected edge (DeleteU), inserting a directed edge (InsertD), deleting a directed edge (DeleteD), making a v-structure (MakeV) and removing a v-structure (RemoveV). We call InsertU, DeleteU, InsertD, DeleteD, MakeV, and RemoveV the *types* of operators. An operator on a given completed PDAG is determined by two parts: its type and the modified edges. For example, the operator "InsertU x - y" on C represents inserting an undirected edge x - y to C, and x - y is the modified edge of the operator. A *modified graph* of an operator is the same as the initial completed

PDAG, except for the modified edges of the operator. A modified graph might (not) be a completed PDAG (see Example 1 in Section 2.1, Supplementary Material [17]).

Madigan et. al. [25], Perlman [33], and Peña [29] introduce several Markov chains based on the modified graphs of operators. At each state of these Markov chains, say C, they move to the modified graph of an operator on C only when the modified graph happens to be a completed PDAG, otherwise, stay at C. In order to move to new completed PDAGs, Madigan et.al. [25] search the operators whose modified graphs are completed PDAG by checking Andersson's conditions [2] one by one. Perlman [33] introduces an alternative search approach that is more efficient by "exploiting further" Andersson's conditions.

When the modified graphs of an operator on C is not a completed PDAG, the operator might result in a transition from one completed PDAG C to another. This operator also results in a "valid" transition. To obtain valid transitions, Chickering [6, 7] introduces the concept of *validity* for an operator on C. Before defining "valid operator", we need a concept *consistent extension*. A *consistent extension* of a PDAG \mathcal{P} is a directed acyclic graph (DAG) on the same underlying set of edges, with the same orientations on the directed edges of \mathcal{P} and the same set of v-structures [10, 36]. According to Lemma 1, all consistent extensions of a PDAG \mathcal{P} , if they exist, belong to a unique Markov equivalence class. Hence if the modified graph of an operator is a PDAG and has a consistent extension, it can result in a completed PDAG that corresponds to a unique Markov equivalence class. We call it the *resulting* completed PDAG of the operator. Now A valid operator is defined as below.

Definition 3 (Valid operator). An operator on C is valid if (1) the modified graph of the operator is a PDAG and has a consistent extension, and (2) all modified edges in the modified graph occur in the resulting completed PDAG of the operator.

The first condition in Definition 3 guarantees that a valid operator results in a completed PDAG. The second condition guarantees that the valid operator is "effective"; that is, the change brought about by the operator occurs in the resulting completed PDAG. Here we notice that the second condition is implied by the context in Chickering [6]. Below we briefly introduce how to obtain the resulting completed PDAG of a valid operator from the modified graph.

Verma and Pearl [36] and Meek [26] introduce an algorithm for finding the completed PDAG from a "pattern" (given skeleton and v-structures). This method can be used to create the completed PDAG from a DAG or a PDAG. They first undirect every edge, except for those edges that participate in a v-structure. Then they choose one of the undirected edges and direct it if the corresponding directed edge is strongly protected, as shown in Figure 1 (a), (c) or (d). The algorithm terminates when there is no undirected edge that can be directed.

Chickering [6] propose an alternative approach to obtain the completed PDAG of a valid operator from its modified graph (see Example 2, Section 2.1, Supplementary Material [17]). The method includes two steps. The first step generates

a consistent extension (a DAG) of the modified graph (a PDAG) using the algorithm described in Dor and Tarsi [10]. The second step creates a completed PDAG corresponding to the consistent extension [5, 6]. We describe Dor and Tarsi's algorithm and Chickering's algorithms in Section 1.3, Supplementary Material [17].

The approach proposed by Chickering [5, 6] is "more complicated but more efficient" [26] than Meek's method described above. Hence when constructing a Markov chain, we use Chickering's approach to obtain the resulting completed PDAG of a given valid operator from its modified graph.

With a set of valid operators, a Markov chain on completed PDAGs can be constructed. Let S_p be the set of all completed PDAGs with p vertices, S be a given subset of S_p . For any completed PDAG $C \in S$, let \mathcal{O}_C be a set of valid operators of interest to be defined later on C in Equation (3.2). A set of valid operators on S is defined as

$$\mathcal{O} = \bigcup_{\mathcal{C} \in \mathcal{S}} \mathcal{O}_{\mathcal{C}}.$$
 (1.1)

Here we notice that each operator in \mathcal{O} is specific to the completed PDAG that the operator applies to. A Markov chain $\{e_t\}$ on \mathcal{S} based on the set \mathcal{O} can be defined as follows.

Definition 4 (A Markov Chain $\{e_t\}$ on S). The Markov Chain $\{e_t\}$ determined by a set of valid operators O is generated as follows: start at an arbitrary completed PDAG, denoted as $e_0 = C_0 \in S$, and repeat the following steps for $t = 0, 1, \cdots$,

- 1. At the t-th step we are at a completed PDAG e_t .
- 2. We choose an operator o_{e_t} uniformly from \mathcal{O}_{e_t} ; if the resulting completed PDAG \mathcal{C}_{t+1} of o_{e_t} is in \mathcal{S} , move to \mathcal{C}_{t+1} and set $e_{t+1} = \mathcal{C}_{t+1}$, otherwise we stay at e_t and set $e_{t+1} = e_t$.

Given the same operator set, the Markov chain in Definition 4 has more new transition states for any completed PDAG than those based on the modified graphs of operators [25, 29, 33]. This is because some valid operators will result in new completed PDAGs even if their modified graphs are not completed PDAGs. Consequently, the transitions, which are generated by these operators, are not contained in Markov chains based on the modified graphs.

The set S is the finite state space of chain $\{e_t\}$. Clearly, the sequence of completed PDAGs $\{e_t : t = 0, 1, \dots\}$ in Definition 4 is a discrete-time Markov chain [23, 28]. Let $p_{cc'}$ be the one-step transition probability of $\{e_t\}$ from C to C' for any two completed PDAGs C and C' in S. A Markov chain $\{e_t\}$ is *irreducible* if it can reach any completed PDAG starting at any state in S. If $\{e_t\}$ is irreducible, there exists a unique distribution $\pi = (\pi_c, C \in S)$ satisfying balance equations (see Theorem 1.7.7 and 1.5.6 in [28])

$$\pi_{c} = \sum_{\mathcal{C}' \in \mathcal{S}} \pi_{c'} p_{c'c} \text{ for all } \mathcal{C} \in \mathcal{S}.$$
(1.2)

An irreducible chain e_t is *reversible* if there exists a probability distribution π such that

$$\pi_{c} p_{cc'} = \pi_{c'} p_{c'c}, \text{ for all } \mathcal{C}, \mathcal{C}' \in \mathcal{S}.$$

$$(1.3)$$

It is well known that π is the unique stationary distribution of the discretetime Markov chain $\{e_t\}$ if it is finite, reversible, and irreducible (see Lemma 1.9.2 in [28]). Moreover, the stationary probabilities π_c can be calculated efficiently if the Markov chain satisfies Equation (1.3).

The properties of the Markov chain $\{e_t\}$ given in Definition 4 depend on the operator set \mathcal{O} . To implement score-based searching in the whole set of Markov equivalence classes, Chickering [6] introduces a set of operators with types of InsertU, DeleteU, InsertD, DeleteD, MakeV, or ReverseD (reversing the direction of a directed edge), subject to some validity conditions. Unfortunately, the Markov chain in Definition 4 is not reversible if the set of Chickering's operators is used. Our goal is to design a reversible Markov chain, as it makes it easier to compute the stationary distribution, and thereby to study the properties of a subset of Markov equivalence classes.

In section 2, we first discuss the properties of an operator set \mathcal{O} needed to guarantee that the Markov chain is reversible. Section 2 also explains how to use the samples from the Markov chain to study properties of any given subset of Markov equivalence classes. In Section 3 we focus on studying sets of sparse Markov equivalence classes. Finally, in Section 4, we report the properties of directed edges and chain components in sparse Markov equivalence classes with up to one thousand of vertices.

2. Reversible Markov chains on Markov equivalence classes

Let S be any subset of the set S_p that contains all completed PDAGs with p vertices, and \mathcal{O} be a set of operators on S defined in Equation (1.1). As in Definition 4, we can obtain a Markov chain denoted by $\{e_t\}$. We first discuss four properties of \mathcal{O} that guarantee that $\{e_t\}$ is reversible and irreducible. They are validity, distinguishability, irreducibility and reversibility. We call a set of operators perfect if it satisfies these four properties. Then we give the stationary distribution of $\{e_t\}$ when \mathcal{O} is perfect and show how to use $\{e_t\}$ to study properties of S.

2.1. A reversible Markov chain based on a perfect set of operators

Let $p_{cc'}$ be a one-step transition probability of $\{e_t\}$ from \mathcal{C} to \mathcal{C}' for any two completed PDAGs \mathcal{C} and \mathcal{C}' in \mathcal{S} . In order to formulate $p_{cc'}$ clearly, we introduce two properties of \mathcal{O} : Validity and Distinguishability.

Definition 5 (Validity). Given S and any completed PDAG C in S, a set of operators O on S is valid if for any operator o_c (o without confusion below) in $\mathcal{O}_{\mathcal{C}}$, o is valid according to Definition 3 and the resulting completed PDAG obtained by applying o to C is also in S.

According to Definition 5, if a set of operators \mathcal{O} on \mathcal{S} is valid, we can move to a new completed PDAG in each step of $\{e_t\}$ and the one-step transition probability of any completed PDAG to itself is zero:

$$p_{cc} = 0$$
, for any completed PDAG $\mathcal{C} \in \mathcal{S}$. (2.1)

For a set of valid operators \mathcal{O} and any completed PDAG \mathcal{C} in \mathcal{S} , we define the resulting completed PDAGs of the operators in $\mathcal{O}_{\mathcal{C}}$ as the *direct successors* of \mathcal{C} . For any direct successor of \mathcal{C} , denoted by \mathcal{C}' , we obtain $p_{cc'}$ clearly as in Equation (2.2) if \mathcal{O} has the following property.

Definition 6 (Distinguishability). A set of valid operators \mathcal{O} on \mathcal{S} is distinguishable if for any completed PDAG \mathcal{C} in \mathcal{S} , different operators in $\mathcal{O}_{\mathcal{C}}$ will result in different completed PDAGs.

If \mathcal{O} is distinguishable, for any direct successor of \mathcal{C} , denoted by \mathcal{C}' , there is a unique operator in $\mathcal{O}_{\mathcal{C}}$ that can transform \mathcal{C} to \mathcal{C}' . Thus, the number of operators in $\mathcal{O}_{\mathcal{C}}$ is the same as the number of direct successors of \mathcal{C} . Sampling operators from $\mathcal{O}_{\mathcal{C}}$ uniformly generates a uniformly random transition from \mathcal{C} to its direct successors. By denoting $M(\mathcal{O}_{\mathcal{C}})$ as the number of operators in $\mathcal{O}_{\mathcal{C}}$, we have

$$p_{_{\mathcal{CC}'}} = \begin{cases} 1/M(\mathcal{O}_{\mathcal{C}}), & \mathcal{C}' \text{ is a direct successor of } \mathcal{C} \in \mathcal{S}; \\ 0, & \text{otherwise.} \end{cases}$$
(2.2)

We introduce this property because it makes computation of p'_{CC} efficient: if \mathcal{O} is distinguishable, we know $p_{cc'}$ right away from $M(\mathcal{O}_{\mathcal{C}})$.

In order to make sure the Markov chain $\{e_t\}$ is irreducible and reversible, we introduce two more properties of \mathcal{O} : irreducibility and reversibility.

Definition 7 (Irreducibility). A set of operators \mathcal{O} on \mathcal{S} is irreducible if for any two completed PDAGs $\mathcal{C}, \mathcal{C}' \in \mathcal{S}$, there exists a sequence of operators in \mathcal{O} such that we can obtain \mathcal{C}' from \mathcal{C} by applying these operators sequentially.

If \mathcal{O} is irreducible, starting at any completed PDAG in \mathcal{S} , we have positive probability to reach any other completed PDAG via a sequence of operators in \mathcal{O} . Thus, the Markov chain $\{e_t\}$ is irreducible.

Definition 8 (Reversibility). A set of operators \mathcal{O} on \mathcal{S} is reversible if for any completed PDAG $\mathcal{C} \in \mathcal{S}$ and any operator $o \in \mathcal{O}_{\mathcal{C}}$ with \mathcal{C}' being the resulting completed PDAG of o, there is an operator $o' \in \mathcal{O}_{\mathcal{C}'}$ such that \mathcal{C} is the resulting completed PDAG of o'.

If the set of operators \mathcal{O} on \mathcal{S} is valid, distinguishable and reversible, for any pair of completed PDAGs $\mathcal{C}, \mathcal{C}' \in \mathcal{S}, \mathcal{C}$ is also a direct successor of \mathcal{C}' if \mathcal{C}' is a direct successor of \mathcal{C} . For any $\mathcal{C} \in \mathcal{S}$ and any of its direct successors \mathcal{C}' , we have

$$p_{cc'} = 1/M(\mathcal{O}_{\mathcal{C}})$$
 and $p_{c'c} = 1/M(\mathcal{O}_{\mathcal{C}'}).$ (2.3)

Let $\mathcal{T} = \sum_{\mathcal{C} \in \mathcal{S}} M(\mathcal{O}_{\mathcal{C}})$, and define a probability distribution as

$$\pi_{\mathcal{C}} = M(\mathcal{O}_{\mathcal{C}})/\mathcal{T}.$$
(2.4)

Clearly, Equation (1.3) holds for π_c in Equation (2.4) if \mathcal{O} is valid, distinguishable and reversible. π_c is the unique stationary distribution of $\{e_t\}$ if it is also irreducible [1, 23, 28].

In the following proposition, we summarize our results about the Markov Chain $\{e_t\}$ on S, and give its stationary distribution.

Proposition 1 (Stationary distribution of $\{e_t\}$). Let S be any given set of completed PDAGs. The set of operators is defined as $\mathcal{O} = \bigcup_{\mathcal{C} \in S} \mathcal{O}_{\mathcal{C}}$ where $\mathcal{O}_{\mathcal{C}}$ is a set of operators on \mathcal{C} for any \mathcal{C} in S. Let $M(\mathcal{O}_{\mathcal{C}})$ be the number of operators in $\mathcal{O}_{\mathcal{C}}$. For the Markov chain $\{e_t\}$ on S generated according to Definition 4, if \mathcal{O} is perfect, that is, the properties – validity, distinguishability, reversibility and irreducibility hold for \mathcal{O} , then

- 1. the Markov chain $\{e_t\}$ is irreducible and reversible,
- 2. the distribution π_c in Equation (2.4) is the unique stationary distribution of $\{e_t\}$ and $\pi_c \propto M(\mathcal{O}_c)$.

The challenge is to construct a concrete perfect set of operators. In Section 3, we carry out such a construction for a set of Markov equivalence classes with sparsity constraints and provide algorithms to obtain a reversible Markov chain. We now show that a reversible Markov chain can be used to compute interesting properties of a completed PDAG set S.

2.2. Estimating the properties of S by a perfect Markov chain

For any $C \in S$, let f(C) be a real function describing any property of interest of C, and the random variable u be uniformly distributed on S. In order to understand the property of interest, we compute the distribution of f(u).

Let's consider one example in the literature. The proportion of Markov equivalence classes of size one (equivalently, completed PDAGs that are directed) in S_p is studied in the literature [14, 15, 29]. For this purpose, we can define f(u)as the size of Markov equivalence classes represented by u and obtain the proportion by computing the probability of $\{f(u) = 1\}$.

Let A be any subset of \mathbb{R} , the probability of $\{f(u) \in A\}$ is

$$\mathbb{P}\left(f(u) \in A\right) = \frac{\left|\left\{\mathcal{C} : f(\mathcal{C}) \in A, \mathcal{C} \in \mathcal{S}\right\}\right|}{|\mathcal{S}|} = \frac{\sum_{\mathcal{C} \in \mathcal{S}} I_{\left\{f(\mathcal{C}) \in A\right\}}}{|\mathcal{S}|}, \qquad (2.5)$$

where $|\mathcal{S}|$ is the number of elements in the set \mathcal{S} and I is an indicator function.

Let $\{e_t\}_{t=1,\dots,N}$ be a realization of Markov chain $\{e_t\}$ on S based on a perfect operator set \mathcal{O} according to Definition 4 and $M_t = M(\mathcal{O}_{e_t})$. Let $\pi(e_t)$ be the stationary probability of Markov chain $\{e_t\}$. From Proposition 1, we have $\pi(e_t) \propto M_t$ for $t = 1, \dots, N$. We can use $\{e_t, M_t\}_{t=1,\dots,N}$ to estimate the probability of $\{f(u) \in A\}$ by

$$\hat{\mathbb{P}}_{N}\left(f(u)\in A\right) = \frac{\sum_{t=1}^{N} I_{\{f(e_{t})\in A\}} M_{t}^{-1}}{\sum_{t=1}^{N} M_{t}^{-1}}$$
(2.6)

From the ergodic theory of Markov chains (see Theorem 1.10.2 in [28]), we can get Proposition 2 directly.

Proposition 2. Let S be a given set of completed PDAGs, and assume the set of operators \mathcal{O} on S is perfect. The Markov chain $\{e_t\}_{t=1,\dots,N}$ is obtained according to Definition 4. Then, the estimator $\hat{\mathbb{P}}_N(\{f(u) \in A\})$ in Equation (2.6) converges to $\mathbb{P}(\{f(u) \in A\})$ in Equation (2.5) with probability one, that is,

$$\mathbb{P}\left(\hat{\mathbb{P}}_N\left(f(u)\in A\right)\to\mathbb{P}\left(f(u)\in A\right)as\ N\to\infty\right)=1.$$
(2.7)

Proposition 2 shows that the estimator defined in Equation (2.6) is a consistent estimator of $\mathbb{P}(f(u) \in A)$. We can study any given subset of Markov equivalence classes via Equation (2.6) if we can obtain $\{e_t\}_{t=1,\dots,N}$ and $\{M_t\}_{t=1,\dots,N}$. We now turn to construct a concrete perfect set of operators for a set of completed PDAGs with sparsity constraints and then introduce algorithms to run a reversible Markov chain.

3. A Reversible Markov chain on completed PDAGs with sparsity constraints

We define a set of Markov equivalence classes S_p^n with p vertices and at most n edges as follows:

 $S_p^n = \{ \mathcal{C} : \mathcal{C} \text{ is a completed PDAG with } p \text{ vertices and } n_c \leq n \}, (3.1)$

where $n_{\mathcal{C}}$ is the number of edges in \mathcal{C} . Recall that \mathcal{S}_p denotes the set of all completed PDAGs with p vertices. Clearly, $\mathcal{S}_p^n = \mathcal{S}_p$ when $n \ge p(p-1)/2$.

We now construct a perfect set of operators on S_p^n . Notice that our constructions can be extended to adapt to some other sets of completed PDAGs, say, a set of completed PDAGS with a given maximum degree. In Section 3.1, we construct the perfect set of operators for any completed PDAG in S_p^n . In Section 3.2, we propose algorithms and their accelerated version for efficiently obtaining a Markov chain based on the perfect set of operators. We finally provide the proofs of all theorems in this section in Appendix B.

3.1. Construction of a perfect set of operators on \mathcal{S}_{p}^{n}

In order to construct a perfect set of operators, we need to define the set of operators on each completed PDAG in S_p^n . Let C be a completed PDAG in S_p^n . We consider six types of operators on C that were introduced in Section 1.2: InsertU, DeleteU, InsertD, DeleteD, MakeV, and RemoveV. The operators on C with the same type but different modified edges constitute a set of operators. We introduce six sets of operators on C denoted by $InsertU_C$, $DeleteU_C$, $InsertD_C$, $DeleteD_C$, $MakeV_C$ and $RemoveV_C$ in Definition 9. In addition to the conditions that guarantee validity, for each type of operators, we also introduce other constraints to make sure that all operators are reversible.

First we explain some notation used in Definition 9. Let x and y be any two distinct vertices in C. The neighbor set of x denoted by N_x consists of every vertex y with x - y in C. The common neighbor set of x and y is defined as $N_{xy} = N_x \cap N_y$. x is a *parent* of y and y is a *child* of x if $x \to y$ occurs in C. A vertex u is a common child of x and y if u is a child of both x and y. Π_x represents the set of all parents of x.

Definition 9 (Six sets of operators on C). Let C be a completed PDAG in S_p^n and n_C be the number of edges in C. We introduce six sets of operators on C: Insert U_C Delete U_C , Insert D_C , Delete D_C , Make V_C and Remove V_C as follows.

- (a) For any two vertices x, y that are not adjacent in C, the operator "InsertUx - y" on C is in $InsertU_C$ if and only if $(iu_1) n_C < n$; (iu_2) "InsertUx - y" is valid; (iu_3) for any u that is a common child of x, y in C, both $x \to u$ and $y \to u$ occur in the resulting completed PDAG of "InsertUx - y".
- (b) For any undirected edge x − y in C, the operator "Delete U x − y" on C is in DeleteU_C if and only if (du₁) "Delete U x − y" is valid.
- (c) For any two vertices x, y that are not adjacent in C, the operator "InsertD x → y" on C is in InsertD_C if and only if (id₁) n_C < n; (id₂) "InsertD x → y" is valid; (id₃) for any u that is a common child of x, y in C, y → u occurs in the resulting completed PDAG of "InsertD x → y".
- (d) For any directed edge $x \to y$ in C, operator "DeleteD $x \to y$ " on C is in $DeleteD_{C}$ if and only if (dd_{1}) "DeleteD $x \to y$ " is valid; (dd_{2}) for any v that is a parent of y but not a parent of x, directed edge $v \to y$ in C occurs in the resulting completed PDAG of "DeleteD $x \to y$ ".
- (e) For any subgraph x − z − y in C, the operator "MakeV x → z ← y" on C is in MakeV_C if and only if (mv₁) "MakeV x → z ← y" is valid.
- (f) For any v-structure $x \to z \leftarrow y$ of C, the operator "RemoveV $x \to z \leftarrow y$ " on C is in RemoveV_C if and only if $(\mathbf{rv}_1) \ \Pi_x = \Pi_y$; $(\mathbf{rv}_2) \ \Pi_x \cup N_{xy} = \Pi_z \setminus \{x, y\}$; (\mathbf{rv}_3) every undirected path between x and y contains a vertex in N_{xy} .

Munteanu and Bendou [27] discuss the constraints for the first five types of operators such that each one can transform one completed PDAG to another. Chickering [6] introduces the necessary and sufficient conditions such that these five types of operators are valid. We list the conditions introduced by Chickering [6] in Section 1.2, Supplementary Material [17], and employ them to guarantee that the conditions \mathbf{iu}_2 , \mathbf{du}_1 , \mathbf{id}_2 , \mathbf{dd}_1 and \mathbf{mv}_1 in Definition 9 hold.

The set of operators on $\mathcal C$ denoted by $\mathcal O_{\mathcal C}$ is defined as follows.

$$\mathcal{O}_{\mathcal{C}} = InsertU_{\mathcal{C}} \cup DeleteU_{\mathcal{C}} \cup InsertD_{\mathcal{C}} \cup DeleteD_{\mathcal{C}} \cup MakeV_{\mathcal{C}} \cup RemoveV_{\mathcal{C}}.$$
 (3.2)

Taking the union over all completed PDAGs in S_p^n , we define the set of operators on S_p^n as

$$\mathcal{O} = \bigcup_{\mathcal{C} \in \mathcal{S}_p^n} \mathcal{O}_{\mathcal{C}},\tag{3.3}$$

where $\mathcal{O}_{\mathcal{C}}$ is the set of operators in Equation (3.2). In main result of this paper, we show that \mathcal{O} in Equation (3.3) is a perfect set of operators on \mathcal{S}_{p}^{n} .

Theorem 1 (A perfect set of operators on S_p^n). \mathcal{O} defined in Equation (3.3) is a perfect set of operators on S_p^n .

Here we notice that \mathbf{iu}_3 , \mathbf{id}_3 and \mathbf{dd}_2 are key conditions in Definition 9 to guarantee that \mathcal{O} is reversible. Without these three conditions, there are operators that are not reversible (see Example 3, Section 2.1 in Supplementary Material [17]).

The preceding section showed how to construct a perfect set of operators. A toy example is provided as Example 4 in Section 2.1, Supplementary Material [17]. Based on the perfect set of operators we can obtain a finite irreducible reversible discrete-time chain. In the next subsection, we provide detailed algorithms for obtaining a Markov chain on S_p^n and their accelerated version.

3.2. Algorithms

In this subsection, we provide the algorithms in detail to generate a Markov chain on S_p^n , defined in Definition 4 based on the perfect set of operators defined in Equation (3.3). A sketch of Algorithm 1 is shown below; some steps of this algorithm are further explained in the subsequent algorithms.

Algorithm 1: Road map to construct a Markov chain on \mathcal{S}_p^n				
Input:				
p, the number of vertices; n , the maximum number of edges; N , the length of Markov				
chain.				
Output:				
$\{e_t, M_t\}_{t=1,\dots,N}$, where $\{e_t\}$ is Markov chain and M_t is the number of operators in				
$\mathcal{O}_{e_t}.$				
1 Initialize e_0 as any completed PDAG in \mathcal{S}_p^n ;				
2 for $t \leftarrow 0$ to N do				
Step A Construct the set of operators \mathcal{O}_{e_t} in Equation (3.2) via Algorithm 1.1;				
Step B Let M_t be the number of operators in \mathcal{O}_{e_t} ;				
Step C Randomly choose an operator o uniformly from \mathcal{O}_{e_t} ;				
Step D Apply operator o to e_t . Set e_{t+1} as the resulting completed PDAG of o.				
3 return $\{e_t, M_t\}_{t=1} \dots N$.				

Step A of Algorithm 1 constructs the sets of operators on completed PDAGs in the chain $\{e_t\}$. It is the most difficult step and dominates the time complexity of Algorithm 1. Step B and Step C can be implemented easily after \mathcal{O}_{e_t} is obtained. Step D can be implemented via Chickering's method [6] that was mentioned in Section 1.2. We will show that the time complexity of obtaining a Markov chain on S_p^n with length N ($\{e_t\}_{t=1,\dots,N}$) is approximate $O(Np^3)$ if nis the same order of p. For large p, we also provide an accelerated version that, in some cases, can run hundreds of times faster. The rest of this section is arranged as follows. In Section 3.2.1, we first introduce the algorithms to implement Step A. In Section 3.2.2 we discuss the time complexity of our algorithm, and provide an acceleration method to speed up Algorithm 1.

3.2.1. Implementation of Step A in Algorithm 1

A detailed implementation of Step A (to construct \mathcal{O}_{e_t}) is described in Algorithm 1.1. To construct \mathcal{O}_{e_t} in Algorithm 1.1, we go through all possible operators on e_t and choose those satisfying the corresponding conditions in Definition 9.

The conditions in Algorithm 1.1 include: iu_1 , iu_2 , iu_3 , du_1 , id_1 , id_2 , id_3 , dd_1 , dd_2 , rm_1 , rv_1 , rv_2 and mv_1 . For each possible operator, we check the corresponding conditions shown in Algorithm 1.1 one-by-one until one of them fails. Below, we introduce how to check these conditions.

Algorithm 1.1: Construct \mathcal{O}_{e_t} for a completed PDAG e_t .

```
Input: A completed PDAG e_t with p vertices.
    Output: Operator set \mathcal{O}_{e_t}.
    // All sets of possible modified edges of e_t used below, for example
         Undirected-edges_{e_t}, are generated according to Definition 9.
 1 Set \mathcal{O}_{e_t} as empty set
    for each undirected edge x - y in Undirected-edges<sub>et</sub> do
 \mathbf{2}
     consider operator DeleteU x - x, add it to \mathcal{O}_{e_t} if \mathbf{du}_1 holds,
 з
 4 for each directed edge x \rightarrow y in Directed-edges<sub>et</sub> do
     consider DeleteD x \to x, add it to \mathcal{O}_{e_t} if both \mathbf{dd}_1 and \mathbf{dd}_2 hold;
 5
 6 for each v-structure x \to z \leftarrow y in V-structures<sub>et</sub> do
      consider RemoveV x_k \to x_i \leftarrow x_l, add it to \mathcal{O}_{e_t} if \mathbf{rv}_1, \mathbf{rv}_2 and \mathbf{rv}_3 hold,
 7
 s for each undirected v-structure x - z - y in Undirected-v-structures<sub>et</sub> do
         consider MakeV x_k \to x_i \leftarrow x_l, add it to \mathcal{O}_{e_t} if \mathbf{mv}_1 holds,
10 if n_{e_t} < n (i.e., iu_1 or id_1 holds) then
          for each pair (x, y) in Pairs-nonadj<sub>et</sub> do
11
               consider InsertU x - y, add it to \mathcal{O}_{e_t} if \mathbf{iu}_1, \mathbf{iu}_2, and \mathbf{iu}_3 hold;
12
13
               consider InsertD x \to y, add it to \mathcal{O}_{e_t}, if \mathbf{id}_1, \mathbf{id}_2 and \mathbf{id}_3 hold;
               consider InsertD x \leftarrow y, add it to \mathcal{O}_{e_t} if \mathbf{id}_1, \mathbf{id}_2 and \mathbf{id}_3 hold.
\mathbf{14}
15 return \mathcal{O}_{e_f}
```

The conditions \mathbf{iu}_3 , \mathbf{id}_3 and \mathbf{dd}_2 in Algorithm 1.1 depend on both e_t and the resulting completed PDAGs of the operators. Intuitively, checking \mathbf{iu}_3 , \mathbf{id}_3 or \mathbf{dd}_2 requires that we obtain the corresponding resulting completed PDAGs. We know that the time complexity of getting a resulting completed PDAG of e_t is $O(pn_{e_t})$ [6, 10], where n_{e_t} is the number of edges in e_t . To avoid generating resulting completed PDAG, in Supplement Material [17], we provide three algorithms to check \mathbf{iu}_3 , \mathbf{id}_3 and \mathbf{dd}_2 only based on e_t and in an efficient manner.

The other conditions can be tested via classical graph algorithms. These tests include: (1) whether two vertex sets are equal or not, (2) whether a subgraph

is a clique or not, and (3) whether all partially directed paths or all undirected paths between two vertices contain at least one vertex in a given set. Checking the first two types of conditions is trivial and very efficient, because the sets involved are small for most completed PDAGs in S_p^n when n is of the same order of p. To check the conditions with the third type, we just need to check whether there is a partially directed path or undirected path between two given vertices not through any vertices in the given set. We check this using a depthfirst search from the source vertex. When looking for an undirected path, we can search within the corresponding chain component that includes both the source and the destination vertices.

3.2.2. Time complexity of Algorithm 1 and an accelerated version

We now discuss the time complexity of Algorithm 1. For $e_t \in \mathcal{S}_p^n$, let p and n_t be the number of vertices and edges in e_t resp<tively, k_t be the number of v-structures in e_t , and k'_t be the number of undirected v-structures (subgraphs x - y - z with x and z nonadjacent) in e_t . To construct \mathcal{O}_{e_t} , in Step A of Algorithm 1 (equivalently, Algorithm 1.1), all possible operators we need to go through: n_t deleting operators (DeleteU and DeleteD), $3(p(p-1)/2 - n_t)$ inserting operators (InsertU and InsertD) when the number of edges in e_t is less than n, k_t RemoveV operators and k'_t MakeV operators. There are at most $Q_t = 1.5p(p-1) - 2n_t + k_t + k'_t$ possible operators for e_t . Among all conditions in Algorithm 1.1, the most time-consuming one, which takes time $O(p + n_t)$ [6], is to look for a path via the depth-first search for an operator with type of InsertD. We have that the time complexity of constructing \mathcal{O}_{e_t} in Algorithm 1.1 is $O(Q_t(p+n_t))$ in the worst case and the time complexity of Algorithm 1 is $O(\sum_{t=1}^{N} Q_t(p+n_t))$ in the worst case, where N is the length of Markov chain in Algorithm 1. We know that k_t and k'_t reach the maxima (p-2)/2 *floor(p/2) * ceil(p/2) when e_t is a evenly divided complete bipartite graphs [15]. Consequently, the time complexity of Algorithm 1 are $O(Np^4)$ in the worst case. Fortunately, when n is a few times of p, say n = 2p, all completed PDAGs in \mathcal{S}_p^n are sparse and our experiments show k_t and k'_t are much less than $O(p^2)$ for most completed PDAGs in Markov chain $\{e_t\}_{t=1,\dots,N}$. Hence the time complexity of Algorithm 1 is approximate $O(Np^3)$ on average when n is a few times of p.

We can implement Algorithm 1 efficiently when p is not large (less or around 100 in our experiments). However, when p is larger, we need large N to guarantee the estimates reach convergence. Experiments in Section 4 show $N = 10^6$ is suitable. In this case, cubic complexity $(O(Np^3))$ of Algorithm 1 is unacceptable. We need to speed up the algorithms for a very large p.

Notice that in Algorithm 1, we obtain an irreducible and reversible Markov chain $\{e_t\}$ and a sequence of numbers $\{M_t\}$ by checking all possible operators on each e_t . The sequence $\{M_t\}$ are used to compute the stationary probabilities of $\{e_t\}$ according to Proposition 1. We now introduce an accelerated version of Algorithm 1 to generate irreducible and reversible Markov chains on S_p^n . The basic idea is that we do not check all possible operators but check some random samples. These random samples are then used to estimate $\{M_t\}$.

We first explain some notation used in the accelerated version. For each completed PDAG e_t , if $n_{e_t} < n$, $\mathcal{O}_{e_t}^{(all)}$ is the set of all possible operators on e_t with types of InsertU, DeleteU, InsertD, DeleteD, MakeV, and RemoveV. If $n_{e_t} = n$, the number of edges in e_t reaches the upper bound n, no more edges can be inserted into e_t . Let $\mathcal{O}_{e_t}^{(-insert)}$ be the set of operators obtained by removing operators with types of InsertU and InsertD from $\mathcal{O}_{e_t}^{(all)}$. $\mathcal{O}_{e_t}^{(-insert)}$ is the set of all possible operators on e_t when $n_{e_t} = n$. We can obtain $\mathcal{O}_{e_t}^{(all)}$ and $\mathcal{O}_{e_t}^{(-insert)}$ easily via all possible modified edges introduced in Algorithm 1.1. The accelerated version of Algorithm 1 is shown in Algorithm 2.

Algorithm 2	: An	accelerated	version	of	Algorithm 1	L.
-------------	------	-------------	---------	----	-------------	----

Input: $\alpha \in (0, 1]$:an acceleration parameter; p, n and N, the same as input in Algorithm 1 Output: $\{e_t, \hat{M}_t\}_{t=1,\dots,N}$, where \hat{M}_t is an estimation of $M_t = |\mathcal{O}_{e_t}|$ Initialize e_0 as any completed PDAG in \mathcal{S}_p^n ; 1 for $t \leftarrow 0$ to N do 2 Step A': 3 if $n_{e_t} < n$ then 4 $Set \ \mathcal{O}'_{e_t} = \mathcal{O}^{(all)}_{e_t}$ 5 \mathbf{else} 6 Set $\mathcal{O}'_{e_t} = \mathcal{O}^{(-insert)}_{e_t}$ 7 Set $m_t = |\mathcal{O}'_{e_t}|$ 8 Randomly sample $[\alpha m_t]$ operators without replacement from \mathcal{O}'_{e_*} to generate a 9 set $\mathcal{O}_{e_t}^{(check)}$, where $[\alpha m_t]$ is the integer closest to αm_t . Check all operators in $\mathcal{O}_{e_t}^{(check)}$ and choose perfect operators from it to 10 construct a set of operators $\tilde{\mathcal{O}}_{e_t}$. Set $m_t^{(\tilde{\mathcal{O}})} = |\tilde{\mathcal{O}}_{e_t}|$. If $m_t^{(\tilde{\mathcal{O}})} = 0$, goto Line 9. 11 Step B': 12 Let $\hat{M}_t = m_t \frac{m_t^{(\tilde{\mathcal{O}})}}{[\alpha m_t]},$ 13 Step C': 14 Randomly choose an operator o uniformly from $\tilde{\mathcal{O}}_{e_t}$. 15 Step D: 16 Apply operator o to e_t . Set e_{t+1} as the resulting completed PDAG of o. 17 18 return $\{e_t, M_t\}_{t=1, \dots, N}$.

In Algorithm 2, \mathcal{O}'_{e_t} (either $\mathcal{O}^{(all)}_{e_t}$ or $\mathcal{O}^{(-insert)}_{e_t}$) is the set of all possible operators on e_t , $\alpha \in (0, 1]$ is an acceleration parameter that determine how many operators in \mathcal{O}'_{e_t} are checked, $\mathcal{O}^{(check)}_{e_t}$ is a set of checked operators that are randomly sampled without replacement from \mathcal{O}'_{e_t} , and $\tilde{\mathcal{O}}_{e_t}$ is the set of all perfect operators in $\mathcal{O}^{(check)}_{e_t}$. When $\alpha = 1$, $\tilde{\mathcal{O}}_{e_t} = \mathcal{O}_{e_t}$ and algorithm 2 becomes back to Algorithm 1.

In Algorithm 2, because the operators in \mathcal{O}_{e_t} are i.i.d. sampled from \mathcal{O}_{e_t} in

Step A' and operator o is chosen uniformly from \mathcal{O}_{e_t} in Step C', clearly, o is also chosen uniformly from \mathcal{O}_{e_t} . We have that the following Corollary 1 holds according to Proposition 1.

Corollary 1 (Stationary distribution of $\{e_t\}$ on S_p^n). Let S_p^n , defined in Equation (3.1), be the set of completed PDAGs with p vertices and maximum n of edges, \mathcal{O}_{e_t} , defined in Equation (3.2), be the set of operators on e_t , and M_t be the number of operators in \mathcal{O}_{e_t} . For the Markov chain $\{e_t\}$ on S_p^n obtained via Algorithm 1 or Algorithm 2, then

- 1. the Markov chain $\{e_t\}$ is irreducible and reversible;
- 2. the Markov chain $\{e_t\}$ has a unique stationary distribution π and $\pi(e_t) \propto M_t$.

In Algorithm 2, we provide an estimate of M_t instead of calculating it exactly in Algorithm 1. Let $|\mathcal{O}'_{e_t}| = m_t$, $|\mathcal{O}^{(check)}_{e_t}| = [\alpha m_t]$, and $|\tilde{\mathcal{O}}_{e_t}| = m_t^{(\tilde{\mathcal{O}})}$. Clearly, the ratio $m_t^{(\tilde{\mathcal{O}})}/[\alpha m_t]$ is an unbiased estimator of the population proportion M_t/m_t via sampling without replacement. We can estimate $M_t = |\mathcal{O}_{e_t}|$ in Step B' as

$$\hat{M}_t = m_t \frac{m_t^{(\mathcal{O})}}{[\alpha m_t]}.$$
(3.4)

We have that when $[\alpha m_t]$ is large, the estimator \dot{M}_t has an approximate normal distribution with mean equal to $M_t = |\mathcal{O}_{e_t}|$.

Let the random variable u be uniformly distributed on S_p^n , f(u) be a real function describing a property of interest of u, and A be a subset of \mathbb{R} . By replacing M_t with \hat{M}_t in Equation (2.6), we estimate $\mathbb{P}_N(\{f(u) \in A\})$ via $\{e_t, \hat{M}_t\}_{t=1,\dots,N}$ as follows.

$$\hat{\mathbb{P}}_{N}'(f(u) \in A) = \frac{\sum_{t=1}^{N} I_{\{f(e_{t}) \in A\}} \hat{M}_{t}^{-1}}{\sum_{t=1}^{N} \hat{M}_{t}^{-1}},$$
(3.5)

where \mathbb{P}_N ($f(u) \in A$) is defined in Equation (2.5).

In the accelerated version, only $100\alpha\%$ of all possible operators on e_t are checked. In Section 4, our experiments on S_{100}^{150} show that the accelerated version can speed up the approach nearly $\frac{1}{\alpha}$ times, and that Equation (3.5) provide almost the same results as Equation (2.6) in which $\{e_t, M_t\}_{t=1,\dots,N}$ from Algorithm 1 are used. Roughly speaking, if we set $\alpha = 1/p$, the time complexity of our accelerated version can reduce to $O(Np^2)$.

4. Experiments

In this section, we conduct experiments to illustrate the reversible Markov chains proposed in this paper and their applications for studying Markov equivalence classes. The main points obtained from these experiments are as follows.

1. For S_p with small p, the estimations of our proposed are very close to true values. For S_p^n with large p (up to 1000), the accelerated version of our

proposed approach is also very efficient and the estimations in Equations (2.6) and (3.5) converge quickly as the length of Markov chain increases.

2. For completed PDAGs in S_p^n with sparsity constraints (*n* is a small multiple of *p*), we see that (i) most edges are directed, (ii) the sizes of maximum chain components (measured by the number of vertices) are very small (around ten) even for large *p* (around 1000), and (iii) the number of chain components grows approximately linearly with *p*.

As we know, under the assumption that there are no latent or selection variables present, causal inference based on observational data will give a completed PDAG. Interventions are needed to infer the directions of the undirected edges in the completed PDAG. Our results show that if the underlying completed PDAG is sparse, in the model space of Markov equivalence classes, most graphs have few undirected edges and small chain components. They give hope for learning causal relationships via observational data and for inferring the directions of the undirected edges via interventions.

In Section 4.1, we evaluate our methods by comparing the size distributions of Markov equivalence classes in S_p with small p to true distributions (p = 3, 4)or Gillispie's results (p = 6) [15]. In Section 4.2, we report the proportion of directed edges and the properties of chain components of Markov equivalence classes under sparsity constraints. In Section 4.3, we show experimentally that Algorithm 2 is much faster than Algorithm 1, and that the difference in the estimates obtained is small. Finally, we study the asymptotic properties of our proposed estimators in Section 4.4.

4.1. Size distributions of Markov Equivalence classes in S_p for small p

We consider size distributions of completed PDAGs in S_p for p = 3, 4, and 6 respectively. There are 11 Markov equivalence classes in S_3 , and 185 Markov equivalence classes in S_4 . Here we can get the true size distributions for S_3 and S_4 by listing all the Markov equivalence classes and calculating the size of each explicitly. Gillespie and Perlman calculate the true size probabilities for S_6 by listing all classes; these are denoted as GP-values. We estimate the size probabilities via Equation (2.6) with the Markov chains from Algorithm 1. We ran ten independent Markov Chains using Algorithm 1 to calculate the mean and standard deviation of each estimate. The results are shown in Table 1, where N is the sample size (length of Markov chain). We can see that the means are very close to true values or GP-values and the standard deviations are also very small.

We implemented our proposed method (Algorithm 1, the version without acceleration) in Python, and ran it on a computer with a 2.6 GHZ processor. in Table 1, T is the time used to estimate the size distribution for S_3 , S_4 , or S_6 . We take only several seconds to obtain these results. In comparison, a MCMC method in [29] took several hours (in C++ on a 2.4 GHZ computer) in order to get similar estimates of the proportions of Markov equivalence classes of size

TABLE 1

Size distributions for S_p with p = 3, 4, and 6 respectively. N is sample size, T is the time (seconds) used to estimate the size distributions with a Markov chain, GP-values are obtained by Gillispie and Perlman [15].

condition of complete and i criman [10].							
$p=3, N=10^4, T=2sec$			$p=4, N=10^4, T=3sec$				
True value	Mean(Std)	Size	True value	Mean(Std)			
0.36363^{*}	0.36422(0.00540)	1	0.31892^{*}	0.31859(0.00946)			
0.27273	0.27160(0.00412)	2	0.25946	0.25929(0.00590)			
0.27273	0.27274(0.00217)	3	0.19460	0.19572(0.00635)			
0.0909	0.09144(0.00262)	4	0.10270	0.10229(0.00395)			
	, <u>, </u>	6	0.02162	0.02162(0.00145)			
		8	0.06486	0.06464(0.00291)			
		10	0.03243	0.03249(0.00202)			
		24	0.00540	0.00536(0.00078)			
$p=6, N=10^5, T=60sec$							
e GP-value	Mean(Std)	Size	GP-value	Mean(Std)			
0.28667^*	0.28588(0.00393)	48	0.00013	0.00013(0.00004)			
0.25858	0.25897(0.00299)	50	0.00034	0.00034(0.00007)			
3 0.17064	0.17078(0.00248)	52	0.00017	0.00018(0.00003)			
		54	0.00017	0.00018(0.00004)			
3 0.00017	0.00017(0.00004)	60	0.00019	0.00020(0.00004)			
0.00169	0.00170(0.00017)	72	0.00006	0.00006(0.00002)			
0.00236	0.00238(0.00017)	88	0.00004	0.00004(0.00001)			
6 0.00052	0.00053(0.00008)	144	0.00009	0.00009(0.00003)			
8 0.00034	0.00035(0.00004)	156	0.00006	0.00006(0.00003)			
0.00118	0.00120(0.00010)	216	0.00001	0.00001(0.00002)			
0.00051	0.00052(0.00009)			. ,			
	True value 0.36363^* 0.27273 0.27273 0.27273 0.27273 0.0909 $6, N=10^5, T=$ e GP-value 0.25858 0.17064 8 0.00017 0.00236 6 0.00236 0.00034 0.00034 0.000118	$\overline{N=10^4, T=2 \sec}$ $\overline{True value} Mean(Std)$ $0.36363^* 0.36422(0.00540)$ $0.27273 0.27160(0.00412)$ $0.27273 0.27274(0.00217)$ $0.0909 0.09144(0.00262)$ $\overline{0.0909 0.09144(0.00262)}$ $\overline{0.0909 0.0917(0.0004)}$ $\overline{0.00169 0.0017(0.0004)}$ $\overline{0.000169 0.0017(0.0004)}$ $\overline{0.00052 0.00053(0.00008)}$ $\overline{0.00034 0.00035(0.00004)}$ $\overline{0.00118 0.00120(0.00010)}$	$ \begin{array}{c c c c c c c c c c c c c c c c c c c $	$ \begin{array}{c c c c c c c c c c c c c c c c c c c $			

one. It is worth noting that our estimates are based on a single Markov chain, while the results in [29] are based on 10^4 independent Markov chains with 10^6 steps.

4.2. Markov equivalence classes with sparsity constraints

We now study the sets S_p^n of Markov equivalence classes defined in Equation (3.1). The number of vertices p is set to 100, 200, 500 or 1000 and the maximum edge constraint n is set to rp where r is the ratio of n to p. For each p, we consider three ratios: 1.2, 1.5 and 3. The completed PDAGs in S_p^{rp} are sparse since $r \leq 3$. Define the size of a chain component as the number of vertices it contains. In this section, we report four distributions for completed PDAGs in S_p^{rp} : the distribution of proportions of directed edges, the distribution of the numbers of chain components, and the distribution of the maximum size of chain components. The results about the distribution of the numbers of v-structures are reported in Supplementary Material [17]. In each simulation, given p and r, a Markov chain with length of 10⁶ on S_p^{rp} is generated via Algorithm 2 to estimate the distributions via Equation (3.5). The acceleration parameter α is set to 0.1, 0.05, 0.01 and 0.001 for p = 100, 200, 500 and 1000 respectively.

In Figure 2, twelve distributions of proportions of directed edges are reported for S_p^{rp} with different p and ratio r. We mark the minimums, 5% quartiles (Solid circles below boxes), 1st quartiles, medians, 3rd quartiles and maximums of these distributions. We can see that for a fixed p, the proportion of directed edges increases with the number of edges in the completed PDAG. For example, when the ratio r=1.2, the medians (red lines in boxes) of proportions are near 92%; when the ratio r=1.5, the medians are near 95%; when ratio r=3, the medians are near 98%.

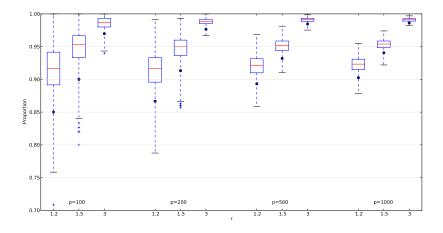


FIG 2. Distribution of proportion of directed edges in completed PDAGs in S_p^{rp} . The lines in the boxes and the solid circles under the boxes indicate the medians and the 5% quartiles respectively.

The distributions of the numbers of chain components of completed PDAGs in S_p^{rp} are shown in Figure 3. We plot the distributions for $S_p^{1.5p}$ in the main window and the distributions for r=1.2 and r=3 in two sub-windows. We can see that the medians of the numbers of chain components are close to 5, 10 ,20, and 40 for completed PDAGs in $S_p^{1.5p}$ with p = 100, 200, 500 and 1000 respectively. It seems that there is a linear relationship between the number of chain components and the number of vertices p. In the insets, similar results are shown in the distributions for r=1.2 and r=3.

The distributions of the maximum sizes of chain components of completed PDAGs in S_p^{rp} are shown in Figure 4. For $S_p^{1.5p}$ in the main window, the medians of the four distributions are approximately 4,5,6 and 7 for p=100, 200, 500, and 1000 respectively. This shows that the maximum size of chain components in a competed PDAG increases very slowly with p. In particular, from the 95% quartiles (solid circles above boxes), we can see that the maximum chain components of more than 95% completed PDAGs in $S_p^{1.5p}$ have at most 8, 9, 10, and 13 vertices for p = 100, 200, 500, and 1000 respectively. This result implies that sizes of chain components in most sparse completed PDAGs are small.

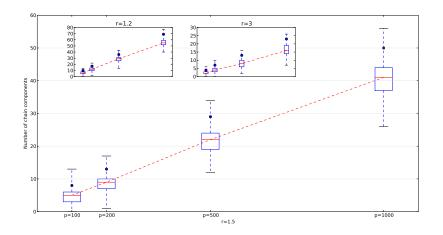


FIG 3. Distributions of numbers of chain components of completed PDAGs in S_p^{rp} . The lines in the boxes and the solid circles above the boxes indicate the medians and the 95% quartiles respectively.

4.3. Comparisons between Algorithm 1 and its accelerated version

In this section, we show experimentally that the accelerated version Algorithm 2 is much faster than Algorithm 1 and the difference of estimates based on two algorithms is small. We have estimated four distributions on S_{100}^{150} in Section 4.2 via Algorithm 2. The four distributions are the distribution of proportions of directed edges, the distribution of the numbers of chain components, the distribution of maximum size of chain components, and the distribution of the numbers of v-structures. To compare Algorithm 1 with Algorithm 2, we reestimate these four distributions for completed PDAGs in S_{100}^{150} via Algorithm 1.

For each distribution, in Figure 5, we report the estimates obtained by Algorithm 1 with lines and the estimates obtained by Algorithm 2 with points in the main windows. The differences of two estimates are shown in the sub-windows. The top panel of Figure 5 displays the cumulative distributions of proportions of directed edges. The second panel of this figure displays the distributions of the numbers of chain components. The third panel displays the distributions of maximum size of chain components. The bottom panel displays the distribution of the numbers of v-structures. We can see that the differences of three pairs of estimates are small.

The average times used to generate a state of the Markov chain of completed PDAGs in $S_p^{1.5p}$ are shown in Table 2, in which α is the acceleration parameter used in Algorithm 2. If $\alpha = 1$, the Markov chain is generated via Algorithm 1. The results suggest that the accelerated version can speed up the approach nearly $\frac{1}{\alpha}$ times when p = 100.

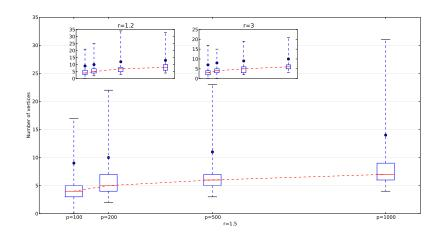


FIG 4. The distributions of the maximum sizes of chain components of completed PDAGs in S_p^{rp} . The lines in the boxes and the solid circles above the boxes indicate the medians and the 95% quartiles respectively.

TABLE 2 The average time used to generate a completed PDAG in $S_p^{1.5p}$, where p is the number of vertices, α is the acceleration parameter, κ is the average time (seconds).

p	100	100	200	500	1000
α	1	0.1	0.05	0.01	0.001
κ (seconds)	0.22	0.032	0.113	0.28	0.72

4.4. Asymptotic properties of proposed estimators

We further illustrate the asymptotic properties of proposed estimators of sparse completed PDAGs via simulation studies. We consider $S_p^{1.5p}$ for p = 100, 200, 500 and 1000 respectively. Let f(u) be a discrete function of Markov equivalence class u, where u is a random variable distributed uniformly in $S_p^{1.5p}$. Let $\mathbb{E}(f)$ be the expectation of f(u), we have

$$\mathbb{E}(f) = \sum_{i} i \mathbb{P}(f = i).$$

Proposition 2 shows that the estimator $\hat{\mathbb{P}}(f=i)$ in Equation (2.6) converges to $\mathbb{P}(f=i)$ with probability one. We also have that the estimator defined as

$$\hat{\mathbb{E}}(f) = \sum_{i} i \hat{\mathbb{P}}(f=i) = \frac{\sum_{i} \sum_{t=1}^{N} i I_{\{f(e_t)=i\}} M_t^{-1}}{\sum_{t=1}^{N} M_t^{-1}} = \frac{\sum_{t=1}^{N} f(e_t) M_t^{-1}}{\sum_{t=1}^{N} M_t^{-1}}$$

converges to $\mathbb{E}(f)$ with probability one, where $\{e_t, M_t\}_{t=1\cdots,N}$ is a Markov chain from Algorithm 1.

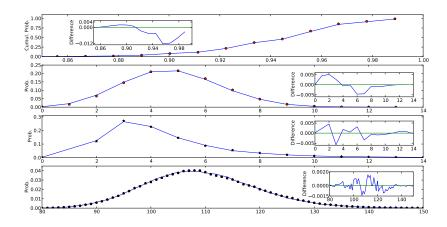


FIG 5. Distributions for completed PDAGs in S_{100}^{150} estimated via Algorithm 1 (plotted in lines) and the accelerated version–Algorithm 2 (plotted in points) are shown in the main windows. The differences are shown in sub-windows. Four panels (from top to bottom) display distributions of directed edges, number of chain components, maximum size of chain components, and v-structures respectively.

We generate some sequences of Markov equivalence classes $\{e_t, \hat{M}_t\}$ with length of $N = 1.25 \times 10^6$ via Algorithm 2 and divide each sequence into 250 blocks. Set f(u) to be the proportion of directed edges in u, we estimate $\mathbb{E}(f)$ using cumulative data in the first k blocks as

$$\hat{\mathbb{E}}(f)_k = \left(\sum_{t=1}^{k \times j} f(e_t) \hat{M}_t^{-1}\right) / \sum_{t=1}^{k \times j} \hat{M}_t^{-1},$$

where $j = 5 \times 10^3$. The simulation results are shown in Figure 6. We can see that the estimates of proportions of directed edges converge quickly as k increases.

5. Conclusions and Discussions

In this paper, we proposed a reversible irreducible Markov chain on Markov equivalence classes that can be used to study various properties of a given set of interesting Markov equivalence classes. Our experiments on Markov equivalence classes with sparse constraints reveal useful information. For examples, we find that proportions of undirected edges and chain components in sparse completed PDAGs are small even for Markov equivalence classes with thousands of vertices.

When some "important" but very rare equivalence classes are of interest, it will be very hard to sample them in the proposed Markov chain. In this case, we can constrain the space appropriately so that these Markov equivalence classes are easy to be sampled. For example, it is nearly impossible to sample equivalence classes with 300 vertices and 1 edge from S_{300} . Fortunately, if we set the space to be S_{300}^2 , sampling graphs with 1 edge is not difficult.

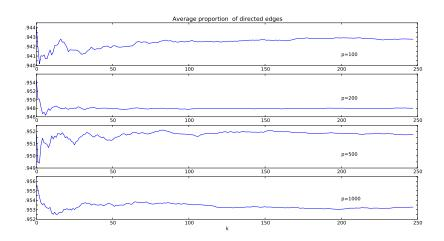


FIG 6. Four sequences of average proportions of directed edges in completed PDAGs in $S_p^{1.5p}$ with p = 100, 200, 500 and 1000, estimated via Algorithm 2 and the first 5000k steps of the Markov chains, where k is shown in x-axis.

The sizes of Markov equivalence classes are the property most widely discussed in the literature. Due to space constraints, we have omitted several details in this paper about determining the size of Markov equivalence classes and calculating further properties of edges and vertices. We will discuss these issues in a follow-up paper. The proposed methods can potentially be extended to study other sets of completed PDAGs besides S_n^p . Some interesting sets include (1) the completed PDAGs in which each vertex has at most d adjacent edges; (2) completed PDAGs in which each pair of vertices is connected by a path along edges in the graph.

Acknowledgements

This work is partly done when Yangbo He was visiting Department of Statistics in UC Berkeley. Yangbo He would like to thank Prof. Lan Wu for her support of this visit. Jinzhu Jia's work was done when he was a postdoc in UC Berkeley. We are very grateful to Adam Bloniarz for his comments that significantly improved the presentation of our manuscript. We also thank Jasjeet Sekhon, the co-editor, the associate editor and the reviewer for their helpful comments and suggestions.

Supplementary Material

Supplement to "Reversible MCMC on Markov equivalence classes of sparse directed acyclic graphs"

(http://arxiv.org/). In this supplementary note, we give some preliminary re-

sults, algorithms, examples, an experiment, and all proofs of the results in this paper.

References

- D. Aldous and J. Fill. Reversible markov chains and random walks on graphs. Website. http://www.stat.berkeley.edu/~aldous/RWG/book. html.
- [2] S.A. Andersson, D. Madigan, and M.D. Perlman. A characterization of Markov equivalence classes for acyclic digraphs. *The Annals of Statistics*, 25(2):505–541, 1997.
- [3] R. Castelo and M.D. Perlman. Learning essential graph Markov models from data. Studies in Fuzziness and Soft Computing, 146:255–270, 2004.
- [4] D. Chickering, D. Geiger, and D. Heckerman. Learning Bayesian networks: Search methods and experimental results. In proceedings of fifth conference on artificial intelligence and statistics, pages 112–128, 1995.
- [5] D.M. Chickering. A transformational characterization of equivalent Bayesian network structures. In UAI95, pages 87–98. Citeseer, 1995.
- [6] D.M. Chickering. Learning equivalence classes of Bayesian-network structures. The Journal of Machine Learning Research, 2:445–498, 2002.
- [7] D.M. Chickering. Optimal structure identification with greedy search. The Journal of Machine Learning Research, 3:507–554, 2003.
- [8] G.F. Cooper and C. Yoo. Causal discovery from a mixture of experimental and observational data. In *In Proc. UAI*, 1999.
- [9] D. Dash and M.J. Druzdzel. A hybrid anytime algorithm for the construction of causal models from sparse data. In *Proceedings of the Fifteenth Conference on Uncertainty in Artificial Intelligence*, pages 142–149. Morgan Kaufmann Publishers Inc., 1999.
- [10] D. Dor and M. Tarsi. A simple algorithm to construct a consistent extension of a partially oriented graph. *Technicial Report R-185, Cognitive Systems Laboratory, UCLA*, 1992.
- [11] F. Eberhardt and R. Scheines. Interventions and causal inference. *Philos-ophy of Science*, 74(5):981–995, 2007.
- [12] M. Finegold and M. Drton. Robust graphical modeling of gene networks using classical and alternative t-distributions. *The Annals of Applied Statis*tics, 5(2A):1057–1080, 2011.
- [13] N. Friedman. Inferring cellular networks using probabilistic graphical models. *Science Signaling*, 303(5659):799, 2004.
- [14] S.B. Gillispie. Formulas for counting acyclic digraph Markov equivalence classes. Journal of Statistical Planning and Inference, 136(4):1410–1432, 2006.
- [15] S.B. Gillispie and M.D. Perlman. The size distribution for Markov equivalence classes of acyclic digraph models. *Artificial Intelligence*, 141(1-2):137– 155, 2002.
- [16] Yangbo He. and Z. Geng. Active learning of causal networks with inter-

vention experiments and optimal designs. *Journal of Machine Learning Research*, 9:2523–2547, 2008.

- [17] Yangbo He, Jinzhu Jia, and Bin Yu. Supplement to "reversible mcmc on markov equivalence classes of sparse directed acyclic graphs". DOI:, 2013.
- [18] D. Heckerman, D. Geiger, and D.M. Chickering. Learning Bayesian networks: The combination of knowledge and statistical data. *Machine learn*ing, 20(3):197–243, 1995.
- [19] D. Heckerman, C. Meek, and G. Cooper. A Bayesian approach to causal discovery. *Computation, causation, and discovery*, pages 143–67, 1999.
- [20] R. Jansen, H. Yu, D. Greenbaum, Y. Kluger, N.J. Krogan, S. Chung, A. Emili, M. Snyder, J.F. Greenblatt, and M. Gerstein. A Bayesian networks approach for predicting protein-protein interactions from genomic data. *Science*, 302(5644):449, 2003.
- [21] Markus Kalisch and Peter Buhlmann. Estimating high-dimensional directed acyclic graphs with the pc-algorithm. J. Mach. Learn. Res., 8:613– 636, 2007.
- [22] S.L. Lauritzen and T.S. Richardson. Chain graph models and their causal interpretations. Journal of the Royal Statistical Society. Series B (Statistical Methodology), 64(3):321–361, 2002.
- [23] L. Lovasz. Random walks on graphs: A survey. Combinatorics, Paul Erdos is Eighty, 2(1):1–46, 1993.
- [24] M.H. Maathuis, M. Kalisch, and P. Bühlmann. Estimating highdimensional intervention effects from observational data. *The Annals of Statistics*, 37(6A):3133–3164, 2009.
- [25] D. Madigan, S.A. Andersson, M.D. Perlman, and C.T. Volinsky. Bayesian model averaging and model selection for markov equivalence classes of acyclic digraphs. *Communications in Statistics-Theory and Methods*, 25(11):2493–2519, 1996.
- [26] C. Meek. Causal inference and causal explanation with background knowledge. In Proceedings of the Eleventh Conference on Uncertainty in Artificial Intelligence, pages 403–410, 1995.
- [27] P. Munteanu and M. Bendou. The eq framework for learning equivalence classes of bayesian networks. In *Data Mining*, 2001. ICDM 2001, Proceedings IEEE International Conference on, pages 417–424. IEEE, 2001.
- [28] J.R. Norris. Markov chains. Cambridge series in statistical and probabilistic mathematics, 1997.
- [29] J.M. Peña. Approximate counting of graphical models via MCMC. In Proceedings of the 11th international conference on artificial intelligence, pages 352–359. Citeseer, 2007.
- [30] J. Pearl. Causality: Models, reasoning, and inference. Cambridge Univ Pr, 2000.
- [31] J. Pearl and G. Shafer. Probabilistic reasoning in intelligent systems: networks of plausible inference. Morgan Kaufmann San Mateo, CA, 1988.
- [32] J. Pearl and T.S. Verma. A theory of inferred causation. In Principles of Knowledge Representation and Reasoning: Proceedings of the Second International Conference, volume 11, pages 441–452, 1991.

- [33] M.D. Perlman. Graphical model search via essential graphs. *Contemporary* Mathematics, 287:255–266, 2001.
- [34] P. Spirtes, C.N. Glymour, and R. Scheines. *Causation, prediction, and search.* The MIT Press, 2001.
- [35] T. Verma and J. Pearl. Equivalence and synthesis of causal models. In Proceedings of the Sixth Annual Conference on Uncertainty in Artificial Intelligence, page 270. Elsevier Science Inc., 1990.
- [36] T. Verma and J. Pearl. An algorithm for deciding if a set of observed independencies has a causal explanation. In *Proceedings of the Eighth international conference on uncertainty in artificial intelligence*, pages 323–330. Morgan Kaufmann Publishers Inc., 1992.