# Galactic Center Radio Constraints on Gamma-Ray Lines from Dark Matter Annihilation

Ranjan Laha, <sup>1, 2, \*</sup> Kenny Chun Yu Ng, <sup>1, 2, †</sup> Basudeb Dasgupta, <sup>1, ‡</sup> and Shunsaku Horiuchi<sup>1, §</sup>

<sup>1</sup>Center for Cosmology and AstroParticle Physics, Ohio State University, Columbus, OH 43210, USA.

<sup>2</sup>Department of Physics, Ohio State University, Columbus, OH 43210, USA.

(Dated: November 8, 2018)

Recent evidence for one or more gamma-ray lines at  $\sim 130\,\mathrm{GeV}$  in the Fermi-LAT data from the Galactic Center has been interpreted as a hint for dark matter annihilation to  $Z\gamma$  or  $H\gamma$  with an annihilation cross section of  $\langle \sigma v \rangle \sim 10^{-27}\mathrm{cm}^3\,\mathrm{s}^{-1}$ . We test this hypothesis by comparing synchrotron fluxes due to the electrons and positrons from decay of the Z or the H bosons only against radio data from the same region in the Galactic Center. We find that the radio data from single-dish telescopes marginally constrain this interpretation of the claimed gamma lines for a contracted NFW profile. Already-operational radio telescopes, such as LWA, VLA-Low and LOFAR, and future radio telescopes like SKA, are sensitive to annihilation cross sections of the order of  $10^{-28}\mathrm{cm}^3\,\mathrm{s}^{-1}$ , and can confirm or rule out this scenario very soon. We discuss the dependencies on the dark matter profile, magnetic fields, and background radiation density profiles, and show that the constraints are relatively robust for any reasonable assumptions. Independent of the above said recent developments, we emphasize that our radio constraints apply to all models where dark matter annihilates to  $Z\gamma$  or  $H\gamma$ .

### PACS numbers: 95.35.+d, 98.35.Jk

### I. INTRODUCTION

The particle identity of dark matter (DM) is one of the outstanding puzzles in contemporary physics. In order to fully understand the particle properties of dark matter, a number of complementary approaches to dark matter searches have been adopted. Indirect detection of dark matter is a promising technique, in which the products of dark matter annihilation are searched for, and gives us information about the DM abundance and annihilation rate at various astrophysical sites [1–6].

Gamma-ray lines from DM self annihilation are believed to be a smoking-gun signature, and have been investigated in considerable detail [7–12]. Despite the relative freedom in DM model-building, if DM self-annihilation is to two-body Standard Model final states, then gamma-ray line(s) can be produced only via the following three channels: (i)  $\chi\chi \to \gamma\gamma$ , (ii)  $\chi\chi \to Z\gamma$ , and (iii)  $\chi\chi \to H\gamma$ , where  $\chi$  denotes the DM, and Z and H denote the Z and Higgs boson, respectively. We take the mass of the Higgs boson to be 125 GeV [13, 14], and allow a heavy DM to annihilate to it.

Recently, evidence for a gamma-ray line from the Galactic Center (GC) has been uncovered in the Fermi-LAT data at  $\sim 130$  GeV [15, 16] and this has given rise to renewed interest in considering the line signal in more detail [17–32].

This statistically significant signal has been tentatively interpreted as arising from DM annihilation. Generally speaking, the signal requires a DM self annihilation

cross section of  $\langle \sigma v \rangle \sim 10^{-27} \, \mathrm{cm^3 \, s^{-1}}$  and the Galactic DM halo described by a standard NFW, Einasto, or a contracted NFW profile. Subsequently, a variety of particle physics models have been proposed to explain the signal [33–55]. It is also found that the line is off-center from the GC by approximately 1.5° [21, 28], which requires the center of the DM halo to be displaced from the baryonic center. This degree of displacement appears reasonable as shown by recent numerical simulations [56].

On the other hand, there are arguments against the DM origin of the gamma-ray line. There are hints that the line is also present in the photons collected from the cascades in the Earth's atmosphere, which is a "pure background" region [21], although this has been claimed to be due to statistical fluctuations [57, 58]. There have been claims of the presence of gamma-ray lines at the same energy, spatially correlated with some Fermi-LAT unassociated sources [25]. However, there are also counterclaims that most of these unassociated sources are consistent with being standard astrophysical objects such as active galactic nuclei or statistical fluctuations [59–61]. Furthermore, it remains possible that the GC line signal is also of an astrophysical origin [18, 62, 63].

The Fermi-LAT collaboration, in their search for  $\gamma$ -ray lines in the 2 year data set [64] did not find a signal as the analysis employed a different search strategy, an older data set and background rejection software, and a larger search region, making it difficult to compare directly with the above claims. However in their most recent search for gamma-ray lines with the 4 year data [65], the Fermi-LAT collaboration has acknowledged the presence of a feature at the GC at 135 GeV (this shift in the energy is due to recalibration but we will assume that the line is at 130 GeV throughout this work). The collaboration also finds a feature at the Earth limb at the same energy [66]. The collaboration states that it does not have a consistent

<sup>\*</sup> laha.1@osu.edu

<sup>†</sup> ng.199@osu.edu

<sup>&</sup>lt;sup>‡</sup> dasgupta.10@osu.edu

<sup>§</sup> horiuchi@mps.ohio-state.edu

interpretation of the Galactic Center feature and that it needs more data to resolve the issue [67]. Given the arguments in favor of and against the DM origin of this signal, this remains a topic of active research.

If the DM annihilates to two-body Standard Model final states, as in (i)-(iii), then we can predict some particle physics model-independent consequences. For a dominant annihilation (i), i.e., to two photons, there are no further interactions of the photons at an appreciable level, with all higher-level amplitudes suppressed by at least  $\alpha \approx 1/137$ . However, if the annihilation proceeds as in (ii) or (iii), i.e., to a photon and a heavy Standard Model boson, the heavy boson decays to other charged particles which can have observable consequences.

The decay of the Z and the H boson produces electrons, protons, neutrons, neutrinos, their antiparticles, as well as photons as final states. almost featureless spectra of these secondary particles poses considerable difficulty in their search above the astrophysical backgrounds. Searches for antimatter benefit from lower cosmic ray backgrounds, therefore one can search for antiprotons and positrons from the Z and the H boson. A search for antiprotons from these decays constrains several particle physics models which can give rise to a gamma-ray line [22], whereas the preexisting unaccounted excess in positrons [68, 69] makes a positron search ambiguous. Neutrinos could, in principle, be used to distinguish between all three final states, but achieved or projected sensitivities in the  $\langle \sigma v \rangle \sim (10^{-22} \,\mathrm{cm}^3 \,\mathrm{s}^{-1} - 10^{-23} \,\mathrm{cm}^3 \,\mathrm{s}^{-1}) \,[70-73]$ will not be able to probe the claimed signal. Secondary photons that are produced in the decay of the Z or the H boson, or in other DM annihilation channels, also constrain these scenarios [22–24], and there are ongoing efforts to confirm this 130 GeV line with future detectors [26, 31].

In this paper, we ask the questions – If the  $130\,\mathrm{GeV}$  signal is indeed from DM annihilation to  $Z\gamma$  or  $H\gamma$ , what other consequences are guaranteed? Can we use these consequences to test this signal? Synchrotron radiation from products of DM annihilation has been argued to provide strong constraints for many DM annihilation channels and scenarios [74–91]. Thus, following these promising leads, we explore our question by calculating the synchrotron radiation in the GC due to the electrons and positrons from Z or H decays only, and comparing it to existing data from radio telescopes.

We first take a very conservative approach, where we compare the DM-induced synchrotron fluxes to the total measured radio flux at 330 MHz in a relatively large region around the GC, and determine that DM annihilation cross sections to these channels cannot be more than  $\langle \sigma v \rangle \sim 10^{-25} {\rm cm}^3 \, {\rm s}^{-1}$ . However, this approach is overly conservative, as the synchrotron fluxes in the GC are modeled accurately with known astrophysics. We argue that the flux due to dark matter must not exceed the uncertainties on the modeled radio fluxes, which provides us with a constraint  $\langle \sigma v \rangle \sim 10^{-26} {\rm cm}^3 \, {\rm s}^{-1}$ .

Constraints obtained by comparing fluxes predicted in smaller regions of interest and upper limits at 408 MHz imply  $\langle \sigma v \rangle \sim 10^{-27} {\rm cm}^3 {\rm s}^{-1}$ , and are already in mild tension with the 130 GeV line. We forecast that the sensitivity can be improved to  $\sim 10^{-28} \text{cm}^3 \text{ s}^{-1}$  with a few hours of observation of the GC at 80 MHz with LWA, the Long Wavelength Array, and at 200 MHz with LOFAR, the LOw-Frequency ARray for radio astronomy, allowing us to constrain interpretations of the 130 GeV line signal in the Fermi-LAT data in terms of DM annihilation to  $Z\gamma$  or  $H\gamma$ . Although this is the main motivation for our present work, the radio constraints we derive are valid regardless of whether this claimed 130 GeV line signal survives further scrutiny or not. These constraints will continue to apply to any future interpretations of gammaray lines at the GC in terms of DM annihilation.

Note that, these sensitivities readily probe the cross section that explains the tentative 130 GeV line signal. More generally, we expect these sensitivities to be able to probe many of the models, not necessarily supersymmetric, that could explain this signal. We also emphasize that since we are looking for the synchrotron radiation from the electrons and positrons produced in the decays of the Z or the H boson only, our constraints are independent of the underlying DM particle physics model. In these two ways, our work is complementary to Ref. [23]. The results here are of course affected by astrophysical uncertainties, e.g., dark matter density profile, magnetic fields, interstellar radiation energy density, and proton density in the Galaxy, and by taking a range of different values for them we try to understand their impact.

The rest of the paper is organized as follows. In Sec. II we discuss the radio data that we use for obtaining our constraints, and the theoretical framework for calculating the flux densities from synchrotron radiation by DM annihilation products. In Sec. III we furnish and justify the astrophysical inputs, i.e., DM density, magnetic fields, and radiation density in the Galaxy, that we use for our calculations. In Sec. IV we show the predicted flux densities for benchmark DM annihilation cross sections, and provide constraints on the DM annihilation cross section as a function of DM mass for the channels  $\chi\chi \to Z\gamma$  and  $\chi\chi \to H\gamma$ , and conclude in Sec. V.

# II. EXPERIMENTAL DATA AND THEORETICAL FRAMEWORK

# A. Radio data and regions of interest

We use radio data at two frequencies, 330 MHz and 408 MHz, to obtain the limits on DM self annihilation cross section from near the GC. We use the projected radio sensitivity of the LWA telescope at 80 MHz [92] to predict the future sensitivity on DM self annihilation cross section to gamma-ray lines that can be probed by radio data. We calculate the synchrotron flux density at

a region offset from the GC in the 200 MHz band, which is an operating frequency band for the LOFAR telescope.

We consider both the LWA and LOFAR telescopes for two reasons. First, the geographical location of LOFAR is not ideal to observe the GC, but it can measure the radio flux away from the GC to derive useful constraints on dark matter properties. Second, LWA is in a much better location to study the GC, but the GC can be opaque at the frequencies the LWA will operate in. The redeeming factor is that the absorptive nature of the GC at these frequencies is patchy and there exists regions that are transparent [93–96]. This argues for region optimization depending on the observed patchiness and sizes.

#### 1. $ROI-2^{\circ}$ : Region of interest $2^{\circ}$ around GC

The radio measurements in the 330 MHz band by the Green Bank telescope are available in a  $6^{\circ} \times 2^{\circ}$ region around the GC [97], and provides us our first region of interest (ROI-2°). We approximate this region to be a circle with a radius 0.034 radians ( $\approx 2^{\circ}$ ), for simplicity. Thus, we approximately match the area of the region of observation in Ref. [97], but the shape is different. We assume that this difference will not change our results significantly. In Ref. [97], the authors present an astrophysical model to explain the data, so we use the uncertainty in their measurement at 330 MHz, i.e.,  $0.05 \times 18000 \,\mathrm{Jy} = 900 \,\mathrm{Jy}$ , to obtain our limits on the self annihilation cross section as a function of the DM mass. The authors in Ref.[97] also use radio data at higher frequencies to construct a GC model. Comparing our calculated synchrotron flux density with the errors in their measurement at every measured frequency we find that the most constraining limit on DM self annihilation cross section comes from the lowest frequency band (330 MHz) and hence we only use the uncertainty in the measurement at 330 MHz to constrain DM properties.

We will also use this ROI to obtain our projected sensitivity on DM particle properties using the future measurement around the GC by the LWA telescope.

# 2. ROI-4": Region of interest 4" around GC

The radio measurement in the 408 MHz band by the Jodrell Bank telescope [98] in a region 4" around the GC provides us with our second region of interest (ROI-4"). At this frequency, the region of interest is a circle of angular radius 4" and the upper limit on the radio flux is 50 mJy. This region is significantly smaller than ROI-2°, and as we will show, is affected differently to our input parameters. Thus it provides a complementary site to testing DM properties.

## 3. ROI-away: Region of interest away from the GC

We also calculate the synchrotron flux within an angular cone of radius  $1^{\circ}$ , at angles  $1.5^{\circ}$  and  $10^{\circ}$  away from the GC. We calculate the synchrotron flux at regions away from the GC at 80 MHz, which is an operating frequency band for the LWA telescope, and at 200 MHz, which is an operating frequency band for the LOFAR telescope. We calculate how the synchrotron flux varies with mass of the DM, for a given  $\langle \sigma v \rangle$ . The advantage of measuring the synchrotron flux away from the GC is that the synchrotron flux depends less on the assumed DM profile and has much smaller backgrounds. Ideally the best sensitivity to DM properties will be found if the radio measurement is done in a radio "cold spot", where no known radio sources exist. On the other hand, due to smaller DM density, the synchrotron flux falls away from the GC. This disadvantage is partially mitigated by the excellent sensitivity of the present and upcoming radio telescopes like LWA, LOFAR and SKA.

Finally, anticipating future radio measurements near the GC, we also estimate the constraints that can be obtained on DM self annihilation channels that produce a gamma-ray line using the projected sensitivity of LWA. We very conservatively assume that LWA can reach a background subtracted sensitivity of 10 Jy at 80 MHz in a circular region of radius 2° around the GC. After the measurement of the radio flux near the GC one has to model the synchrotron flux due to expected astrophysical processes and then use the uncertainty in that measurement to constrain the DM particle properties (as we have done for the 330 MHz band). Although we will only present our calculated synchrotron fluxes in regions away from the GC, these can also be used to measure the DM properties. We remind the reader that although the GC is generally opaque to frequencies  $\lesssim 100 \,\mathrm{MHz}$ , the absorption is patchy and the patchiness can be used to do the GC radio measurements [93–96].

# B. Theoretical framework

To calculate the synchrotron flux from DM self annihilation products, in principle, we need to solve the time-independent diffusion equation for the produced electrons and positrons [77]

$$K(E)\nabla^{2}n_{e}(E,\mathbf{r}) + \frac{\partial}{\partial E} [b(E,\mathbf{r})n_{e}(E,\mathbf{r})]$$
$$= -S(E,\mathbf{r}), \qquad (1)$$

where  $n_e(E, \mathbf{r})$  is the electron density spectrum per unit energy interval, K(E) is the diffusion coefficient,  $b(E, \mathbf{r})$ is the energy-loss rate and  $S(E, \mathbf{r})$  is the source injection spectrum of the electrons. Here E denotes the energy of the electron and  $\mathbf{r}$  denotes the position of the electron.

For ROI-2°, it can be shown that we are in a regime where the GeV electrons will travel only  $\sim 30\,\mathrm{pc}$  [79, 99]

during their cooling lifetime. Since this length is much smaller than the length associated with ROI-2°, we conclude that diffusion will have a small impact on our results. For ROI-4", due to the presence of very high magnetic fields near the GC (see Sec. III B), and consequently high energy loss rates, the diffusion length  $\langle l(E) \rangle \sim \sqrt{KE/b}$ , is very small and diffusion can be safely neglected. However, for increased precision, one may in future improve our results by performing a more detailed numerical study along the lines of [90].

These electrons and positrons then lose energy via the synchrotron process, the inverse Compton process, and the bremsstrahlung process. For our purposes, the total energy loss rate is given by

$$b(E, \mathbf{r}) = b_{\text{sync}}(E, \mathbf{r}) + b_{\text{IC}}(E, \mathbf{r}) + b_{\text{brem}}(E, \mathbf{r}).$$
 (2)

Ionization energy loss is important for electrons and positrons only at lower energies than are considered in this work.

Synchrotron energy losses are due to the interaction of the electron and the positron with the Galactic magnetic field. The energy loss rate due to synchrotron process is given by (all formulae in this section are in SI units) [77]

$$\frac{dE}{dt}\Big|_{\text{sync}} = \frac{4}{3}\sigma_T c U_{\text{mag}}(\mathbf{r})\gamma^2 \beta^2 \qquad (3)$$

$$= 3.4 \times 10^{-17} \text{ GeV s}^{-1} \left(\frac{E}{\text{GeV}}\right)^2 \left(\frac{B(\mathbf{r})}{3\,\mu\text{G}}\right)^2,$$

where  $\sigma_T = e^4/(6\pi\epsilon_0^2 m_e^2 c^4)$  is the Thompson scattering cross section [100],  $U_{\rm mag}$  is the magnetic energy density,  $\gamma = E/m_e$  is the Lorentz factor, and  $\beta = \sqrt{\gamma^2 - 1}/\gamma$ . The photons emitted because of synchrotron energy loss is generally in the radio band.

Inverse Compton energy losses are caused by the up-scattering of the photons in the GC region (which is mainly composed of the CMB and the background starlight) by the more energetic electrons and the positrons. The energy loss rate due to the inverse Compton process is given by [77]

$$\frac{dE}{dt}\Big|_{IC} = \frac{2}{9} \frac{e^4 U_{\text{rad}}(\mathbf{r}) E^2}{\pi \epsilon_0^2 m_e^2 c^7}$$

$$= 10^{-16} \text{ GeV s}^{-1} \left(\frac{E}{\text{GeV}}\right)^2 \left(\frac{U_{\text{rad}}(\mathbf{r})}{\text{eV cm}^{-3}}\right) ,$$
(4)

where  $U_{\rm rad}$  is the radiation energy density. The photons from the CMB and the background starlight is generally up scattered to gamma-ray energies by the energetic electrons and positrons from the decays of the Z-boson and the Higgs boson.

Bremsstrahlung losses are caused by the emission of gamma-ray photons by the electrons and positrons due to their interaction with the nuclei in the Galaxy. The energy loss rate for this process is given by the Bethe-Heitler formula [101]. We assume that the hydrogen nuclei are the dominant nuclei present in the Galaxy.

The energy loss rate due to bremsstrahlung is given by

$$\left. \frac{dE}{dt} \right|_{\rm brem} = 3 \times 10^{-15} \ {\rm GeV \, s^{-1}} \left( \frac{E}{{\rm GeV}} \right) \left( \frac{n_{\rm H}}{3 \, {\rm cm^{-3}}} \right) \, , (5)$$

where we use  $n_{\rm H} \approx 3 \, {\rm cm}^{-3}$  as the number density of hydrogen nuclei in the interstellar matter in the Galaxy.

The source term is due to the particle injection from DM self annihilation

$$S(E, \mathbf{r}) = \frac{1}{2} \langle \sigma v \rangle \left( \frac{\rho_{\chi}(\mathbf{r})}{m_{\chi}} \right)^{2} \frac{dN_{e}}{dE} , \qquad (6)$$

where  $m_{\chi}$  denotes the mass of the DM particle,  $\rho_{\chi}(\mathbf{r})$  denotes the DM density distribution.  $dN_e/dE$  denotes the number of electrons and positrons from the decay of the Z or the H boson per unit energy interval, which we calculate using PYTHIA [102].

Collecting the above mentioned inputs and in the no diffusion limit [79], we can write electron density spectrum per unit energy interval as

$$n_e(E, \mathbf{r}) = -\frac{\int_E^{m_\chi} dE' \ S(E', \mathbf{r})}{b(E, \mathbf{r})}.$$
 (7)

### 1. Flux density in ROI-2°

The synchrotron power density per unit frequency from a spectrum of electrons and positrons is given by [101, 103]

$$L_{\nu}(\mathbf{r}) = \int dE \ n_{e}(E, \mathbf{r})$$

$$\times \left\{ \frac{1}{4\pi\epsilon_{0}} \frac{\sqrt{3}e^{3}B(\mathbf{r})}{m_{e}c} \left( \frac{\nu}{\nu_{c}} \int_{\nu/\nu_{c}}^{\infty} dx \ K_{5/3}(x) \right) \right\}, (8)$$

where the critical frequency,  $\nu_c$ , is given by

$$\nu_c = \frac{3eE^2B}{4\pi m_e^3 c^4} = 16 \,\text{MHz} \left(\frac{E}{\text{GeV}}\right)^2 \left(\frac{B}{\mu \text{G}}\right) \,, \quad (9)$$

and  $K_{5/3}(x)$  denotes the modified Bessel function of order 5/3.

The synchrotron radiation flux density is given by

$$F_{\nu} = \frac{1}{4\pi} \int d\Omega \int dl \ L_{\nu}(\mathbf{r}), \qquad (10)$$

where l denotes the line of sight distance and  $\Omega$  is the angular area of the region of interest.

We have verified that the synchrotron self-absorption is unimportant for these parameters which is generally a problem near the GC at frequencies below approximately 100 MHz but the absorption regions are patchy [93–96].

## 2. Flux density in ROI-4"

For the smaller region of interest of radius 4" around the GC, i.e., ROI-4", we follow the method presented in Ref. [76], which is dependent on the morphology of the magnetic field near the GC black hole. Due to the strong magnetic fields in this region, we assume that the energy loss of the electron is dominated by the synchrotron energy losses. In this case, we approximate

$$\frac{\nu}{\nu_c} \int_{\nu/\nu_c}^{\infty} dx \ K_{5/3}(x) \approx \frac{8\pi}{9\sqrt{3}} \ \delta\left(\frac{\nu}{\nu_c} - \frac{1}{3}\right) \ . \tag{11}$$

The synchrotron flux density in this case is given by [76]

$$F_{\nu} = \frac{1}{4\pi (8.5 \text{ kpc})^2} \frac{\langle \sigma v \rangle}{2m_{\chi}^2} \int dV \rho_{\chi}^2 E \int_E^{m_{\chi}} \frac{dN}{dE'} dE', (12)$$

where the first integral is over the volume of observation and the second integral counts the number of particles above a certain energy E. The value of E in this case can be found by using Eqs. (9) and (11) and is given by

$$E = 433 \,\text{MeV} \sqrt{\left(\frac{\nu}{\text{MHz}}\right) \left(\frac{\mu G}{B}\right)}. \tag{13}$$

### 3. Flux density in ROI-away

We calculate the synchrotron flux in ROI-away in the same way as we do in ROI-2°. To account for the fact that we are now calculating the synchrotron flux away from the GC, we do make some modifications to our input of the interstellar proton density and the interstellar radiation density. For simplicity, we take the number density of hydrogen nuclei in the interstellar medium of our Galaxy to be  $3\,\mathrm{cm}^{-3}$ . We take the variation of the radiation energy density following Ref. [77]. More details about the variation of the radiation energy density is given in Sec. III C.

# III. ASTROPHYSICAL INPUTS FOR CALCULATIONS

# A. DM density profiles

One of the major unknowns near the GC is the DM density profile. Almost all simulations agree on the radial dependence of the DM density profile at large radii from the GC,  $\rho(r) \sim r^{-3}$ . However, due to limited numerical resolution and the complicated astrophysics at the GC, the simulations disagree on the shape of the density profile at small radii.

Observations of elliptical galaxies [104], early-type galaxies [105], M31 [106], and M84 [107] prefer a cuspy profile [108] in contrast to dwarf galaxies which prefer

a cored profile [109]. Given that M31 is a Milky Way like galaxy, we assume that the DM density profile in the Milky Way is not cored and hence we do not consider the cored isothermal profile in our work. In general, the constraints from the indirect detection searches are especially weak for a cored isothermal profile [76, 79].

In this work, we use three different DM profiles which provide reasonable constraints from the radio measurements at the GC. The dark matter density at the solar radius has a value of  $0.3 \pm 0.1 \text{ GeV/cm}^3$  [110]. For concreteness, in this work, we take the benchmark value to be  $0.4 \text{ GeV/cm}^3$  [111, 112]. Note that local dark matter density taken in the papers which discuss the presence of the 130 GeV line at the GC is also  $0.4 \text{ GeV/cm}^3$  (see, e.g., Refs. [15, 17]).

The Einasto dark matter profile [113–116],

$$\rho_{\rm Ein}(r) = \frac{0.08 \text{ GeV cm}^{-3}}{\exp\left[\frac{2}{0.17} \left( \left(\frac{r}{20 \text{ kpc}}\right)^{0.17} - 1 \right) \right]} . (14)$$

is the least cuspy of all the DM profiles considered in this work, and hence we expect this profile to produce least amount of synchrotron radiation, especially when we consider the synchrotron radiation from a region very near the GC.

We then consider the standard NFW profile [117]

$$\rho_{\rm NFW}(r) = \frac{0.35 \text{ GeV cm}^{-3}}{\left(\frac{r}{20 \text{ kpc}}\right) \left(1 + \frac{r}{20 \text{ kpc}}\right)^2} \,. \tag{15}$$

The cuspy nature of this DM density profile will ensure that we get a larger synchrotron radiation flux than what we expect from the Einasto profile when we consider observation from a region very near to the GC.

We finally consider a contracted NFW profile

$$\rho_{\text{con. NFW}}(r) = \frac{0.29 \text{ GeV cm}^{-3}}{\left(\frac{r}{20 \text{ kpc}}\right)^{1.15} \left(1 + \frac{r}{20 \text{ kpc}}\right)^{1.85}}.(16)$$

The steeper inner slope in this case can be due to either a GC black hole [118], or due to adiabatic contraction due to the presence of baryonic matter at the GC [119–122], which have been supported by more recent numerical simulations [108].

These DM profiles are shown in the left panel in Fig. 1. It is evident from the figure that, at small radii, the contracted NFW profile has the steepest slope, and the Einasto profile has the shallowest slope of all the three DM profiles considered in this work. From the figure, one can also infer that the DM density profiles have almost the same shape at large distances from the GC.

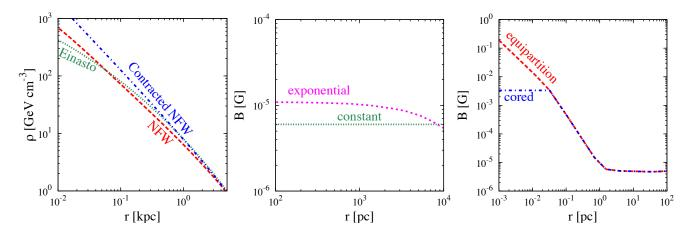


FIG. 1. Galactic dark matter density (left panel) and magnetic field profiles (middle and right panels). (**Left**) We show the various DM profiles used in this work: the Einasto profile (14), the NFW profile (15) and the contracted NFW profile (16). (**Middle**) We show the magnetic field used for calculating the synchrotron flux in ROI-2°, i.e., a region of angular radius 2° around the GC. The constant magnetic field has a value of  $6 \mu$ G everywhere in the Galaxy. The exponential magnetic field is given in Eq. (17) and has a value of  $6 \mu$ G at the solar radius. (**Right**) We show the magnetic field used for calculating the synchrotron flux in ROI-4", i.e., in a region of angular radius 4" around the GC. The "equipartition" magnetic field is given by Eq. (18) and the "cored" magnetic field is given by Eq. (20). Both the fields have been normalized to have a value of  $6 \mu$ G at the solar radius.

#### B. Magnetic fields

The GC magnetic field has both a regular and a turbulent component. For both the components, the normalization and the radial profile is not understood very well. In particular, the magnetic field amplitude near the GC is uncertain, with measured estimates spanning a range of some two orders of magnitude between  $10\,\mu\text{G}$  [123] and  $10^3\,\mu\text{G}$  on scales of a few  $\sim 100\,\text{pc}$  [124]. In order to account for the uncertainty in the magnetic field, we adopt several configurations. In all cases, we initially fix the normalization to a value  $B_{\odot} = 6\,\mu\text{G}$  at the solar system radius  $(r_{\odot} = 8.5\,\text{kpc})$ . This is mid-range among the various estimates of  $B_{\odot}$  which span between  $3\,\mu\text{G}$  and  $10\,\mu\text{G}$  [125–127]. We will discuss how our results scale with the different values of  $B_{\odot}$  when we present our results.

# 1. Magnetic fields in ROI-2°

For ROI-2°, i.e., a circular region with radius 2° around the GC (distance scale  $\sim 200\,\mathrm{pc}$  for  $r_{\odot} = 8.5\,\mathrm{kpc}$ ), we consider two different magnetic field radial profiles. The first is the spherically symmetric exponential profile,

$$B(r) = B_{\odot} \exp\left(-\frac{r - r_{\odot}}{R_m}\right),$$
 (17)

where r is the distance from the GC, and  $R_m = 14 \,\mathrm{kpc}$  is the scale radius. Our choice of  $R_m$  follows from Ref. [78], where we adopt their Galactic magnetic field model "GMF I" and their best-fit propagation parameters. We add that we neglect the z-dependence of the magnetic

field which is only weakly constrained by data and remain highly uncertain. Using this conservative form of the magnetic field, the magnetic field at a radius of 2° is  $\approx 11\,\mu\text{G}$ . Although this value is within the range of estimates of the magnetic field in the GC, it is closer to the lower range. In addition, it does not obey the lower limit of  $50\,\mu\text{G}$  on scales of  $400\,\text{pc}$  presented in Ref. [97]. However, given the uncertainties in the astrophysical and propagation quantities, we do not consider this difference significant. For example, if we adopt instead  $B_{\odot} = 10\,\mu\text{G}$  and the "MAX" propagation parameters of Ref. [78], we obtain  $R_m \approx 8.5\,\text{kpc}$  and a magnetic field at 2° of  $\approx 27\,\mu\text{G}$ . To estimate the impact of the normalization of the magnetic field, we will also show our results for two extreme values for  $B_{\odot}$ , i.e.,  $3\,\mu\text{G}$  and  $10\,\mu\text{G}$ .

To estimate the uncertainty due to the shape of the magnetic field profile we also adopt the extreme case of a constant magnetic field of value  $B_{\odot}$  everywhere [82]. Both of these are shown on the middle panel of Figure 1.

# 2. Magnetic fields in ROI-4"

For ROI-4", i.e., a region with radius 4" around the GC (distance scale  $\sim 0.2\,\mathrm{pc}$  for  $r_\odot=8.5\,\mathrm{kpc}$ ), we need to take into account the influence of the supermassive black hole (SMBH) at the GC. The presence of the SMBH sets two length-scales: the Schwarzschild radius,  $R_{\mathrm{BH}}\approx 1.2\times 10^{12}(M/4.3\times 10^6M_\odot)\,\mathrm{cm}$ , and the radius  $R_{\mathrm{acc}}\approx 0.04\,\mathrm{pc}$  within which the free-fall velocity due to the gravity of the SMBH  $v=-c\sqrt{R_{\mathrm{BH}}/r}$  is larger than the random Galactic motion,  $\sim 10^{-3}c$ . In other words, the region  $r< R_{\mathrm{acc}}$  defines the accretion region.

We adopt the "equipartition model" for the Galactic magnetic field, described by various authors [e.g., 76]. In this model, the SMBH accretes matter from a radius of  $R_{\rm acc}$ , and the magnetic field in the accretion flow achieves its equipartition with the kinetic pressure, i.e.,  $B^2(r)/(2\mu_0) = \rho(r)v^2(r)/2$ . For a constant mass accretion rate,  $\dot{M}$ , one obtains  $\rho(r) = \dot{M}/4\pi r^2 v(r) \propto r^{-3/2}$ , and thus  $B(r) \propto r^{-5/4}$ . Outside of  $R_{\rm acc}$ , the conservation of magnetic flux is assumed, yielding  $B(r) \propto r^{-2}$ . Thus, the equipartition magnetic field is given by

$$B_{\rm eq}(r) = \begin{cases} B_{\rm acc}(r/R_{\rm acc})^{-5/4} & r \le R_{\rm acc} \\ B_{\rm acc}(r/R_{\rm acc})^{-2} & R_{\rm acc} < r \le R_{\rm flux} \ (18) \\ B_{\odot} & R_{\rm flux} < r \ , \end{cases}$$

where  $R_{\rm acc} \approx 0.04 \, \rm pc$ ,  $R_{\rm flux} \sim 100 \, R_{\rm acc}$ , and

$$B_{\rm acc} = 7.9 \,\mathrm{mG} \left( \frac{M_{\rm BH}}{4.3 \times 10^6 M_{\odot}} \right)^{1/4} \left( \frac{\dot{M}}{10^{22} \,\mathrm{g/s}} \right), \quad (19)$$

for typical values of  $B_{\odot}$ .

We also consider a variant of the equipartition model, where the inner magnetic field is kept smaller because equipartition is prevented somehow. This may occur if, for example, magnetic field dissipation occurs by reconnection in the turbulent accretion flow (see, e.g., [128] and references therein). Since the details of dissipation are not well understood, we conservatively adopt a constant magnetic field throughout the accretion region, namely,

$$B_{\text{cored}}(r) = \begin{cases} B_{\text{acc}} & r \leq R_{\text{acc}} \\ B_{\text{acc}}(r/R_{\text{acc}})^{-2} & R_{\text{acc}} < r \leq R_{\text{flux}} (20) \\ B_{\odot} & R_{\text{flux}} < r \end{cases}.$$

We call this the cored magnetic field. These are shown on the right panel of Figure 1.

# 3. Magnetic fields in ROI-away

While calculating the magnetic field in a region offset from the Galactic Center, we assume the exponential magnetic field structure as in Eq. (17).

# C. Radiation energy density

The radiation energy density is the sum of the energy density of the CMB photons and the energy density of the background starlight photons. The energy density of the CMB photons is  $0.3 \text{ eV cm}^{-3}$ . The radiation energy density due to the background starlight varies with position in the Galaxy from 1 eV cm<sup>-3</sup> to 10 eV cm<sup>-3</sup>. Conservatively, when we calculate the synchrotron flux in a region near the GC, i.e., in ROI-2° and ROI-4", we take the background starlight energy density to have a constant value of 9 eV cm<sup>-3</sup>. Hence we use the total radiation field energy density as  $U_{\rm rad} = 9 \text{ eV cm}^{-3}$  in this

work while calculating the synchrotron flux in a region near the GC. We also check our results by taking a much smaller radiation energy density of  $0.9~{\rm eV/cm^3}$  and find that using this lower value of the radiation field energy density improves our constraints by a factor of  $\sim 2$  - 3.

When we calculate the synchrotron flux in a region away from the GC, ROI-away, we follow the radiation energy density parametrization in Ref. [77] which uses the results in Ref. [129]. The energy density at any given position in the Galaxy is [77]

$$U_{\rm rad}(r,z) = \frac{U_{\rm stellar}(4\,{\rm kpc},z)}{U_{\rm stellar}(4\,{\rm kpc},0)} U_{\rm stellar}(r,0) + U_{\rm CMB}, (21)$$

where we denote the CMB energy density as  $U_{\rm CMB}$  and the stellar radiation energy density by  ${\rm U_{stellar}}$ . The vertical distance from the plane of the Galaxy is denoted by z and the radial distance from the center of the Galaxy is denoted by r. Our choice of the radiation field density is also consistent with [130].

### IV. RESULTS

In this section, we first present our results for the synchrotron fluxes from DM annihilation products, and discuss the expected systematic uncertainty due to incomplete knowledge of the DM and magnetic field profiles. In all the plots, we have taken  $\langle \sigma v \rangle =$  $10^{-26} \,\mathrm{cm}^3 \,\mathrm{s}^{-1}$  unless otherwise mentioned. We only assume the DM self annihilation channels  $\chi\chi\to Z\gamma$  or  $\chi\chi\to H\gamma$  to present a completely particle physics model independent result. We then compare the expected flux with available/projected radio data from the GC to arrive at constraints/sensitivities on the DM annihilation cross section. We perform this exercise for three frequency bands (330 MHz, 408 MHz, and 80 MHz) in two different regions of interest around the GC. We also calculate the synchrotron flux due to DM annihilation using the above mentioned parameters in a region of radius 1° at an angle 10° away from the GC. Although we do not use the region offset to the GC to derive any constraints on DM properties, we remind the reader that strong constraints can also be obtained from radio observation at a region away from the GC.

## A. Synchrotron flux density at the GC

# 1. Flux density in ROI-2°

We calculated the synchrotron flux according to the prescription and inputs presented in Sec. III and plot, in the top and bottom panels of Fig. 2, the flux density due to synchrotron radiation from DM self annihilation products against mass of the DM for a region of radius  $2^{\circ}$  around the GC in the  $330\,\mathrm{MHz}$  and  $80\,\mathrm{MHz}$  radio band respectively. The magnetic field used is a

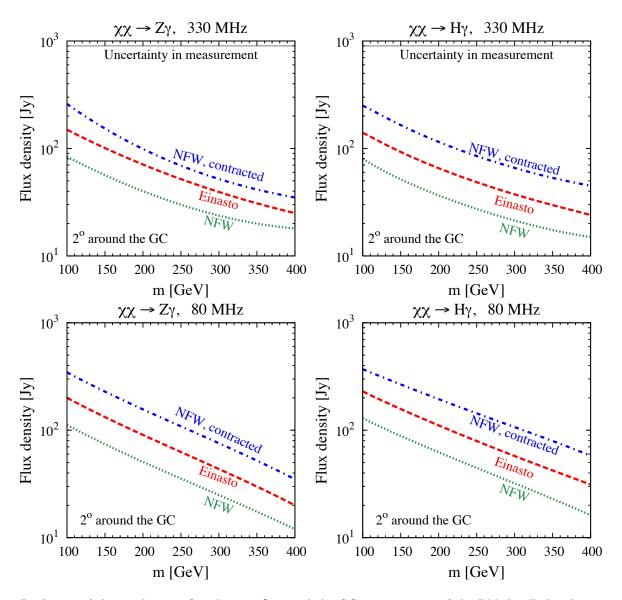


FIG. 2. Prediction of the synchrotron flux density  $2^{\circ}$  around the GC, against mass of the DM. In all the plots, we set as a benchmark DM annihilation cross section  $\langle \sigma v \rangle = 10^{-26} \text{ cm}^3 \text{ s}^{-1}$ , and consider three different DM profiles: Einasto profile in Eq. (14), NFW profile in Eq. (15) and the contracted NFW profile in Eq. (16). (Left)  $\chi \chi \to Z \gamma$ . (Right)  $\chi \chi \to H \gamma$ . (Top) Results for 330 MHz. We also show the uncertainty in the measurement which is used to derive our constraints in this frequency band. (Bottom) Results for 80 MHz. For both the frequency bands, we use the exponential magnetic field in Eq. (17).

spherically symmetric exponential magnetic field, taken from Eq. (17) with the magnetic field at the solar radius normalized to be  $6\,\mu\mathrm{G}$ . The uncertainty in the measurement of the synchrotron flux density at  $330\,\mathrm{MHz}$  band in this region around the GC at this frequency band, 900 Jy [97], is also shown in the plot and is used to obtain our constraints on the DM particle properties.

For both the frequency bands, the synchrotron flux from DM annihilation products is maximum for the contracted NFW profile. This is expected because the signal is proportional to  $\rho^2$  and a larger  $\rho$  increases the signal at the GC. When the region of interest is fairly large, e.g., ROI-2°, the Einasto profile is predicted to lead to more annihilation than the standard NFW profile.

At such a large distance from the GC, the synchrotron energy density only varies by a factor of a few for different DM profiles, demonstrating the relative robustness of these results.

# 2. Flux density in ROI-4"

We calculated the flux densities and plot it against the mass of the DM in the top and bottom rows in Fig. 3 for the  $408\,\mathrm{MHz}$  and  $200\,\mathrm{MHz}$  radio band respectively. The changes are that the region of interest is now a circular region of radius 4'' around the GC and the frequency of radio observations is taken to be  $408\,\mathrm{MHz}$ . The magnetic

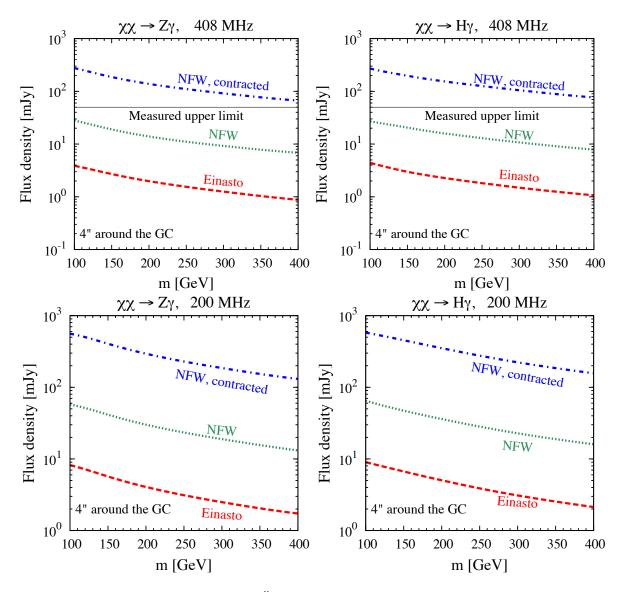


FIG. 3. Prediction of the synchrotron flux density 4'' around the GC, against mass of the DM. The DM annihilation cross section and the profiles are the same as in Fig. 2. (**Left**)  $\chi\chi \to Z\gamma$ . (**Right**)  $\chi\chi \to H\gamma$ . (**Top**) Results for 408 MHz. (**Bottom**) Results for 200 MHz. We use the equipartition magnetic fields in Eq. (18) for both these frequency bands.

field used is the equipartition magnetic field, taken from Eq. (18). We get very similar results (differences of less than 1 mJy) if we use the cored magnetic field, as given in Eq. (20). A different value of the magnetic field at the solar radius (within the range 3  $\mu$ G to 10  $\mu$ G) does not change the value of the synchrotron flux density by more than a factor of two. The upper limit on the synchrotron flux density in this region around the GC at this frequency, 50 mJy [98], is also shown in the top plot and is used to obtain our constraints on the DM particle properties.

As expected, the synchrotron flux from DM annihilation products is maximum for the contracted NFW profile. However, in contrast to the above we find that for smaller regions of interest, e.g., ROI-4" the cuspiness of NFW profile at lower radii leads to larger

fluxes than from the Einasto profile. Note however, that for such small regions of interest around the GC, the flux varies by orders of magnitude for the different DM profiles.

## 3. Flux density in ROI-away

We calculated the synchrotron flux according to the prescription and inputs given in Sec. III in ROI-away and plot some representative results in Fig. 4. The top and bottom panels show the synchrotron flux in a circular region of radius 1° at 10° away from the GC for the 200 MHz and 80 MHz radio band respectively. The magnetic field used is the exponential magnetic field, taken from Eq. (17) with the magnetic field at the solar

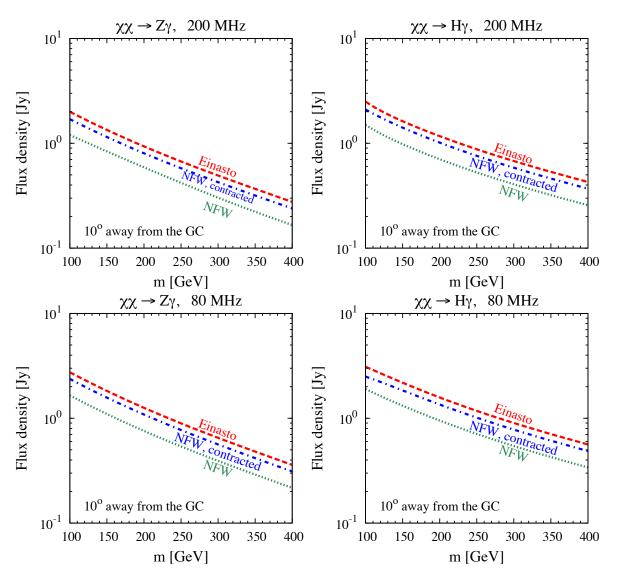


FIG. 4. Prediction of the synchrotron flux density at a region if radius 1° at 10° away from the GC, against mass of the DM. The DM annihilation cross section and the profiles are the same as in Fig. 2. (**Top**) Results for the 200 MHz radio band. (**Bottom**) Results for the 80 MHz radio band. We use the exponential magnetic fields in Eq. (17).

radius normalized to be  $6\,\mu\rm G$ . We also take into account the variation of the radiation density with distance from the GC while calculating the synchrotron fluxes following the parametrization in Eq. (21). For a given angle  $\theta$  away from the GC, we calculate the value of z and then use the radiation energy density  $U_{\rm stellar}(0,z)$  in our calculations. Although this is a conservative approximation, we expect that a full calculation will given similar results.

The disadvantage of the synchrotron flux decreasing as one makes a measurement away from the GC is mitigated by the fact that the flux depends less strongly on the assumed DM profile. Due to the excellent sensitivity of present generation radio telescopes like LWA and LOFAR and even better sensitivity of near future radio telescopes like SKA very robust limits on DM properties can be obtained from radio measurements away from the GC.

In particular, as mentioned earlier, if the measurement is done in a radio cold spot then modeling the astrophysical backgrounds will also be easier to find the putative radio signal of DM annihilation.

# 4. Variation of the synchrotron flux with angle away from the GC

We plot our calculated synchrotron flux density against angle away from the GC for the 200 MHz band and for the  $\chi\chi\to Z\gamma$  channel in Fig. 5. We assume the exponential magnetic field as given in Eq. (17). We calculate our synchrotron fluxes in a region of radius 1° at the specified angle away from the GC. We take into account the variation in the radiation field energy density following

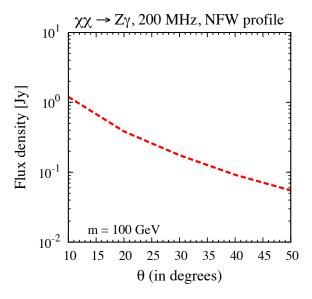


FIG. 5. Prediction of the synchrotron flux density against angle away from the GC for a DM mass of 100 GeV at 200 MHz. The region of interest is a circular region of radius 1° at the specified angle away from the GC. We take the NFW DM profile, the same annihilation cross-section, and magnetic field as in Fig. 4. The variation of the synchrotron flux density with angle is very similar for all the DM profiles and annihilation channels considered in this work.

the prescription in Sec. IV A 3. As can be seen from the plots, the synchrotron flux falls off by an order of magnitude as the angle away from the GC increases from  $10^{\circ}$  to  $50^{\circ}$ . A very similar variation of the synchrotron flux away from the GC is obtained for the  $\chi\chi\to H\gamma$  channel and in the 80 MHz radio band.

# B. Sensitivity to magnetic fields

Now, we explore the sensitivity of the predicted synchrotron fluxes to the normalization and shape of the Galactic magnetic field profile. We remind the reader that we have used  $6\,\mu\mathrm{G}$  as our benchmark value of the magnetic field at the solar radius for all our calculations presented in the other sections. The DM is assumed to have a standard NFW profile (Eq. (15)) for the plot in this section.

To understand the impact of the normalization of the Galactic magnetic field on the synchrotron flux density due to dark matter annihilation, in Fig. 6 we plot the synchrotron flux due to two different values of the Galactic magnetic field at the solar radius:  $3\,\mu\text{G}$  and  $10\,\mu\text{G}$ . It is seen that varying the normalization of the Galactic magnetic field can change the synchrotron flux density by a factor of a few for both the exponential magnetic field profile and the constant magnetic field profile.

We show the impact of two different magnetic field profiles: the exponential profile, Eq. (17), and the

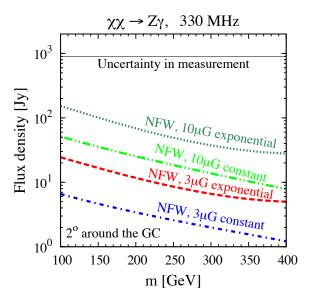


FIG. 6. Prediction of the synchrotron flux density vs. mass of the DM at 330 MHz, in a region 2° around the GC. The magnetic field used is exponential, as in Eq. (17), and a constant magnetic field. We use two different values of the magnetic fields at the solar radius:  $3\,\mu\mathrm{G}$  and  $10\,\mu\mathrm{G}$ . We use the NFW profile and the same annihilation cross section as in Fig. 2. The variation is similar for all the DM profiles and annihilation channels considered in the text.

constant magnetic field profile for the 330 MHz band. For a given normalization of the magnetic field profile at the solar radius, we see that the flux due to the exponential magnetic field profile is always larger than the flux due to the constant magnetic field profile for the DM annihilation channel,  $\chi\chi\to Z\gamma$ . The result is similar for the annihilation channel  $\chi\chi\to H\gamma$ .

The overall uncertainty in the normalization and the shape of the Galactic magnetic field can lead to a difference of at most an order of magnitude in the predicted synchrotron flux in the 2° around the GC at 330 MHz. We have checked that the variation in the synchrotron flux density with the normalization and shape of the Galactic magnetic field is similar for the other DM profiles considered in this work.

For the region of angular radius 4" around the Galactic Center, the difference in the synchrotron flux density is less than a factor of two for both the equipartition, Eq. (18) and the cored magnetic field profile, Eq. (20), for a given DM profile. Again, the uncertainty due to incomplete knowledge of magnetic fields can lead to at most an order of magnitude changes in the predicted synchrotron fluxes.

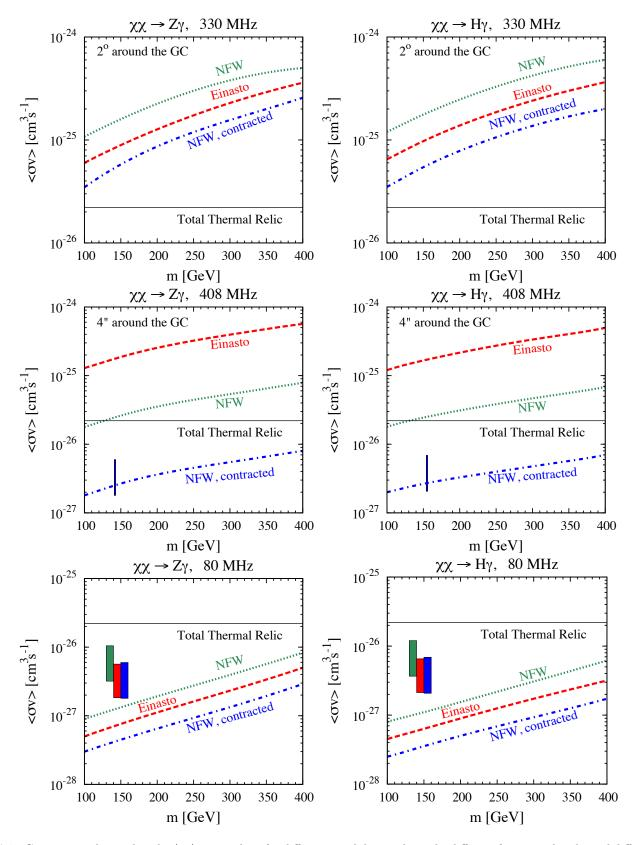


FIG. 7. Constraints obtained in the  $\langle \sigma v \rangle$  vs. m plane for different annihilation channels, different frequency bands, and different regions of observations. The DM profiles are the same as in Fig. 2. (**Left**)  $\chi\chi \to Z\gamma$ . (**Right**)  $\chi\chi \to H\gamma$ . (**Top**) Results for 330 MHz using the exponential magnetic field in Eq. (17). (**Middle**) Results for 408 MHz using the equipartition magnetic field in Eq. (18). The DM mass and  $\langle \sigma v \rangle$  preferred for the 130 GeV gamma-ray line is shown by the thin box (see text for more details). (**Bottom**) The sensitivities at 80 MHz using the exponential magnetic field in Eq. (17). The shaded region shows approximately the  $\langle \sigma v \rangle$  favored by the recent 130 GeV gamma-ray line signal for the NFW profile (green), Einasto profile (red) and contracted NFW profile (blue) [15]. The favored region in masses is same as the plot above, and are staggered in this bottom plot for better legibility. We also show the updated total thermal relic cross section from reference [131].

## C. Constraints on $\langle \sigma v \rangle$ -m

### 1. Constraint from the measurement at 330 MHz

In the region with radius 2° around the GC, data in the 330 MHz radio band is presented in Ref. [97]. We compare our prediction of the synchrotron flux from products of DM annihilation, and demand that the radio is not over-saturated by the DM-induced fluxes. This gives us a constraint on the DM annihilation cross section  $\langle \sigma v \rangle \sim 10^{-25} \, \text{cm}^3 \, \text{s}^{-1}$ . This is overly conservative, as there are known astrophysical sources that produce most of the observed synchrotron radiation. The astrophysical model presented in Ref. [97] suggests that with present level of uncertainty, at most 5% of the flux ( $\lesssim 900 \,\mathrm{Jy}$ ) could come from unknown sources. This gives a much stronger constraint  $\langle \sigma v \rangle \sim 10^{-26} \, \text{cm}^3 \, \text{s}^{-1}$ . This constraint on the  $\langle \sigma v \rangle$ -m plane that can be derived from the radio flux measurement at 330 MHz for a circular region of radius 2° is plotted in the top panel of Fig. 7. We only show the constraints that can be obtained in this radio band by using the exponential magnetic field given in Eq. (17), with a normalization of  $6 \mu G$ .

For both the DM self annihilation channels  $\chi\chi\to Z\gamma$  and  $\chi\chi\to H\gamma$ , we see that the contracted NFW profile gives the most constraining limit. Since the gammaray line prefers a cross section  $\langle\sigma v\rangle\sim 10^{-27}\,{\rm cm}^3\,{\rm s}^{-1}$  for all the three profiles [15], it can be concluded that the existing data at this frequency is not able to constrain the line signal independent of a DM particle physics model. However, since the present constraints are only an order of magnitude away from the DM self annihilation cross section preferred by the 130 GeV signal, a future radio measurement near the GC can be used to either constrain or confirm its presence at the GC.

# 2. Constraint from the measurement at 408 MHz

The upper-limit on the synchrotron flux at 408 MHz found by Ref. [98] allows us to impose much stronger constraints than above. The procedure that we follow is similar to above - we compare the predicted fluxes with the existing upper limit, and demand that the DM annihilation not produce a flux larger than what is already constrained. This constraint in the  $\langle \sigma v \rangle$ -m plane that can be derived from the radio flux measurement at 408 MHz for a circular region of radius 4" is plotted in the middle row of Fig. 7.

We also show the dark matter mass and self-annihilation cross section preferred for the 130 GeV gamma-ray line by the thin shaded box. For the annihilation to  $Z\gamma/H\gamma$ , the gamma-ray energy is given by  $E_{\gamma}=m_{\chi}\left(1-m_{Z/h}^2/4\,m_{\chi}^2\right)$ . Hence for a 130 GeV gamma-ray line, the DM mass preferred is  $\sim$ 142 GeV for annihilation to  $Z\gamma$  and a DM mass of  $\sim$ 155 GeV is preferred for annihilation to  $H\gamma$ . Given

the self annihilation cross section  $\langle \sigma v \rangle_{\gamma\gamma}$  presented in Ref. [15], we convert them to  $\langle \sigma v \rangle_{Z/H\gamma}$  by following the prescription given in Ref. [132]. For DM self-annihilation to  $Z\gamma$  or  $H\gamma$ , the relation between DM mass and the gamma-ray line is given by  $m_{\chi}=(1/2)(1+\sqrt{1+m_{Z/h}^2/E_{\gamma}^2})E_{\gamma}$ , and it follows from kinematic considerations that if the limits of  $\langle \sigma v \rangle_{\gamma\gamma}$  are given, the corresponding limits for  $\langle \sigma v \rangle_{Z/H\gamma}$  is given by  $\langle \sigma v \rangle_{Z/H\gamma}=(1/2)\left(1+\sqrt{1+m_{Z/h}^2/E_{\gamma}^2}\right)^2\langle \sigma v \rangle_{\gamma\gamma}$ . We take the upper and lower limits on  $\langle \sigma v \rangle_{\gamma\gamma}$  for the 130 GeV gamma-ray line from the Region 4 of the SOURCE class events as presented in Ref. [15]. Using the other regions and the ULTRACLEAN class events gives similar limits and it will not change our conclusions. For the 408 MHz radio band, we only show the  $\langle \sigma v \rangle_{Z/H\gamma}$  that is preferred by the 130 GeV gamma-ray line for the NFW contracted profile.

For both the DM self annihilation channels  $\chi\chi\to Z\gamma$  and  $\chi\chi\to H\gamma$ , we see that the contracted NFW profile gives the most constraining limit ( $\langle\sigma v\rangle\lesssim 10^{-27}\,\mathrm{cm^3\,s^{-1}}$ ), and in fact the sensitivity to the cross section is less than the total thermal relic cross section for both the self annihilation channels. The least constraining limit is obtained from the Einasto DM profile, as expected ( $\langle\sigma v\rangle\lesssim 10^{-25}\,\mathrm{cm^3\,s^{-1}}$ ). If we assume that the modeling of the magnetic field near the GC black hole is correct, then this shows that the interpretation of the line signal near the GC for a contracted NFW profile is in mild tension with the radio data, provided the source of the gamma-ray line in the GC is due to the  $\chi\chi\to Z\gamma$  and  $\chi\chi\to H\gamma$  self annihilation channel.

# 3. Sensitivity from a future measurement at 80 MHz

The situation is expected to improve dramatically with future observation of the GC by LWA, LOFAR, and SKA. Although we present our future constraint from a radio flux measurement at 80 MHz near the GC, it is worth mentioning that strong constraints can also be obtained from measurement of the radio flux away from the GC. As mentioned earlier, ideally we expect the best measurement to come from a radio cold spot. The standard astrophysical background has to be modeled very carefully to reach the sensitivity as presented in this paper.

To forecast the sensitivity, we very conservatively assume that LWA can reach a background subtracted flux density sensitivity 10 Jy at 80 MHz for a circular region of radius 2° around the GC [92]. The constraint in the  $\langle \sigma v \rangle$ -m plane that can be derived from the radio flux measurement at 80 MHz for a circular region of radius 2° is plotted the bottom panel of Fig. 7. We also show the  $\langle \sigma v \rangle_{Z/H\gamma}$  preferred by the 130 GeV gamma-ray line by the green, red and blue shaded boxes for the NFW, Einasto and the contracted NFW DM profile respectively. We again use the Region 4 in the SOURCE class events

and the prescription given in the previous section to draw these boxes. We did not draw these shaded boxes in the correct DM mass positions for clarity.

Due to the superior flux sensitivity of LWA at these frequencies, we see that both the  $\chi\chi \to Z\gamma$  and  $\chi\chi\to H\gamma$  self annihilation channel can be probed well below the total thermal relic cross section for all three considered DM profiles. In particular, for all the DM profiles considered, one can probe below the  $\langle \sigma v \rangle \sim$  $10^{-27}\,\mathrm{cm}^3\,\mathrm{s}^{-1}$  cross sections required to explain the tentative 130 GeV signal. Thus, if the 130 GeV gammaray line turns out to be robust and originates from DM self annihilation, LWA has a good chance to search for the self annihilation channel giving rise to the line for the NFW, Einasto and the contracted NFW profile. Up to the uncertainty in the GC model, this remains, to our knowledge, the best probe for discerning the origin of the DM line independent of any particle physics DM model. Since LWA will reach this sensitivity over a large region of observation, the dependence of the constraint on the underlying DM profile is modest. We expect similar limits can be obtained by the LOFAR collaboration SKA is expected to further strengthen this constraint.

### V. SUMMARY AND OUTLOOK

In this paper we have shown that existing radio data around the Galactic Center at 408 MHz marginally constrains the interpretation of the 130 GeV line in Fermi-LAT data in terms of DM self annihilation to  $Z\gamma$  or  $H\gamma$  with a cross section  $\sim 10^{-27}\,\mathrm{cm^3\,s^{-1}}$  for a contracted NFW profile. For other frequencies or other DM density profiles the constraint is up to an order of magnitude weaker within the parameter ranges chosen by us. Future measurements made around the GC by LWA in the 80 MHz band can push the sensitivity to DM annihilating to gamma-ray lines down to  $\langle \sigma v \rangle \sim 10^{-28}\,\mathrm{cm^3\,s^{-1}}$  and enable a test of the above signal. Although the background needs to be known very well to achieve our quoted limits, these possibilities are, to the best of our knowledge, some of the most competitive

ways to test for the nature of the DM that could have produced the tentative 130 GeV line signal.

We have shown that these conclusions are fairly robust with respect to the assumptions on the magnetic field in the Galaxy, and the constraints do not weaken by more than an order of magnitude. The dependence on DM density profiles is somewhat more important, especially when the region of observation is small and closely centered on the GC. While the uncertainty in the astrophysical modeling of the GC does impact our results (see for e.g., [133] for a different modeling of the GC), we must emphasize that these constraints are completely model-independent from the particle physics perspective, because we have simply taken the electrons and positrons from the known decays of the Z or H produced in the DM annihilation to  $Z\gamma$  or  $H\gamma$ , respectively. A similar study on dark matter annihilation contribution to the galactic radio background [134] and diffuse extragalactic radio background [135, 136] can also performed to crosscheck potential dark matter signals from the Galactic Center [86, 87, 91].

We hope that these results will encourage radio astronomers, especially those at LWA, VLA-Low, LOFAR, and SKA, to observe the GC, model the astrophysical synchrotron backgrounds, and determine if there is any excess flux. Irrespective of whether the tentative 130 GeV gamma-ray line signal at Fermi-LAT is due to DM annihilation or not, this promises to deliver some of the strongest constraints on DM annihilation.

# ACKNOWLEDGMENTS

We thank John Beacom, Sayan Chakraborti, Christopher Kochanek, Kohta Murase, Brian Lacki, and Todd Thompson for helpful discussions. B.D. and R.L. also thank Ilias Cholis, Alex Geringer-Sameth, Joachim Kopp, Tim Linden, Marco Taoso, Douglas Spolyar, and Christoph Weniger for interesting questions and suggestions at the IDM 2012 conference where this work was first presented. We are especially grateful to Namir Kassim and Joseph Lazio who informed us about LWA and whose advice greatly improved the paper. R.L. is supported by NSF Grant PHY-1101216 awarded to John Beacom.

G. Jungman, M. Kamionkowski, and K. Griest, "Supersymmetric dark matter", Phys. Rept. 267 (1996) 195–373, arXiv:hep-ph/9506380.

 <sup>[2]</sup> G. Bertone, D. Hooper, and J. Silk, "Particle dark matter: Evidence, candidates and constraints", *Phys. Rept.* 405 (2005) 279–390, arXiv:hep-ph/0404175.

<sup>[3]</sup> L. Bergstrom, "Saas-Fee Lecture Notes: Multi-messenger Astronomy and Dark Matter", arXiv:1202.1170.

<sup>[4]</sup> J. L. Feng, "Dark Matter Candidates from Particle Physics and Methods of Detection", Ann. Rev. Astron. Astrophys. 48 (2010) 495–545, arXiv:1003.0904.

<sup>[5]</sup> J. Gunn, B. Lee, I. Lerche, D. Schramm, and G. Steigman, "Some Astrophysical Consequences of the Existence of a Heavy Stable Neutral Lepton", Astrophys. J. 223 (1978) 1015–1031.

- [6] Y. Zeldovich, A. Klypin, M. Y. Khlopov, and V. Chechetkin, "Astrophysical constraints on the mass of heavy stable neutral leptons", Sov. J. Nucl. Phys. 31 (1980) 664–669.
- [7] L. Bergstrom and H. Snellman, "Observable monochromatic photons from cosmic photino annihilation", Phys. Rev. D37 (1988) 3737–3741.
- [8] R. Flores, K. A. Olive, and S. Rudaz, "Radiative processes in LSP annihilation", *Phys.Lett.* B232 (1989) 377–382.
- [9] L. Bergstrom and P. Ullio, "Full one loop calculation of neutralino annihilation into two photons", Nucl. Phys. B504 (1997) 27-44, arXiv:hep-ph/9706232.
- [10] Z. Bern, P. Gondolo, and M. Perelstein, "Neutralino annihilation into two photons", *Phys.Lett.* B411 (1997) 86–96, arXiv:hep-ph/9706538.
- [11] P. Ullio and L. Bergstrom, "Neutralino annihilation into a photon and a Z boson", Phys. Rev. D57 (1998) 1962–1971, arXiv:hep-ph/9707333.
- [12] G. Bertone, C. Jackson, G. Shaughnessy, T. M. Tait, and A. Vallinotto, "The WIMP Forest: Indirect Detection of a Chiral Square", *Phys.Rev.* D80 (2009) 023512, arXiv:0904.1442.
- [13] CMS Collaboration, S. Chatrchyan et al., "Observation of a new boson at a mass of 125 GeV with the CMS experiment at the LHC", Phys.Lett.B, 2012 arXiv:1207.7235.
- [14] ATLAS Collaboration, G. Aad et al., "Observation of a new particle in the search for the Standard Model Higgs boson with the ATLAS detector at the LHC", arXiv:1207.7214.
- [15] C. Weniger, "A Tentative Gamma-Ray Line from Dark Matter Annihilation at the Fermi Large Area Telescope", arXiv:1204.2797.
- [16] T. Bringmann, X. Huang, A. Ibarra, S. Vogl, and C. Weniger, "Fermi LAT Search for Internal Bremsstrahlung Signatures from Dark Matter Annihilation", arXiv:1203.1312.
- [17] E. Tempel, A. Hektor, and M. Raidal, "Fermi 130 GeV gamma-ray excess and dark matter annihilation in sub-haloes and in the Galactic centre", arXiv:1205.1045.
- [18] A. Boyarsky, D. Malyshev, and O. Ruchayskiy, "Spectral and spatial variations of the diffuse gamma-ray background in the vicinity of the Galactic plane and possible nature of the feature at 130 GeV", arXiv:1205.4700.
- [19] A. Rajaraman, T. M. Tait, and D. Whiteson, "Two Lines or Not Two Lines? That is the Question of Gamma Ray Spectra", arXiv:1205.4723.
- [20] A. Geringer-Sameth and S. M. Koushiappas, "Dark matter line search using a joint analysis of dwarf galaxies with Fermi", arXiv:1206.0796.
- [21] M. Su and D. P. Finkbeiner, "Strong Evidence for Gamma-ray Line Emission from the Inner Galaxy", arXiv:1206.1616.
- [22] W. Buchmuller and M. Garny, "Decaying vs Annihilating Dark Matter in Light of a Tentative Gamma-Ray Line", arXiv:1206.7056.
- [23] T. Cohen, M. Lisanti, T. R. Slatyer, and J. G. Wacker, "Illuminating the 130 GeV Gamma Line with Continuum Photons", arXiv:1207.0800.

- [24] I. Cholis, M. Tavakoli, and P. Ullio, "Searching for the continuum spectrum photons correlated to the 130 GeV gamma-ray line", arXiv:1207.1468.
- [25] M. Su and D. P. Finkbeiner, "Double Gamma-ray Lines from Unassociated Fermi-LAT Sources", arXiv:1207.7060.
- [26] L. Bergstrom, G. Bertone, J. Conrad, C. Farnier, and C. Weniger, "Investigating Gamma-Ray Lines from Dark Matter with Future Observatories", arXiv:1207.6773.
- [27] A. Hektor, M. Raidal, and E. Tempel, "An evidence for indirect detection of dark matter from galaxy clusters in Fermi-LAT data", arXiv:1207.4466.
- [28] R.-Z. Yang, Q. Yuan, L. Feng, Y.-Z. Fan, and J. Chang, "Statistical interpretation of the spatial distribution of current 130 GeV gamma-ray line signal within the dark matter annihilation scenario", arXiv:1207.1621.
- [29] X.-Y. Huang, Q. Yuan, P.-F. Yin, X.-J. Bi, and X.-L. Chen, "Constraints on the dark matter annihilation scenario of Fermi 130 GeV γ-ray line emission by continuous gamma-rays, Milky Way halo, galaxy clusters and dwarf galaxies observations", arXiv:1208.0267.
- [30] L. Feng, Q. Yuan, and Y.-Z. Fan, "Tentative wiggle in the cosmic ray electron/positron spectrum at  $\sim$ 100 GeV: a dark matter annihilation signal in accordance with the 130 GeV  $\gamma$ -ray line?", arXiv:1206.4758.
- [31] Y. Li and Q. Yuan, "Testing the 130 GeV gamma-ray line with high energy resolution detectors", arXiv:1206.2241.
- [32] D. Whiteson, "Disentangling Instrumental Features of the 130 GeV Fermi Line", arXiv:1208.3677.
- [33] A. Ibarra, S. Lopez Gehler, and M. Pato, "Dark matter constraints from box-shaped gamma-ray features", arXiv:1205.0007.
- [34] E. Dudas, Y. Mambrini, S. Pokorski, and A. Romagnoni, "Extra U(1) as natural source of a monochromatic gamma ray line", arXiv:1205.1520.
- [35] J. M. Cline, "130 GeV dark matter and the Fermi gamma-ray line", arXiv:1205.2688.
- [36] K.-Y. Choi and O. Seto, "A Dirac right-handed sneutrino dark matter and its signature in the gamma-ray lines", arXiv:1205.3276.
- [37] B. Kyae and J.-C. Park, "130 GeV Gamma-Ray Line from Dark Matter Decay", arXiv:1205.4151.
- [38] H. M. Lee, M. Park, and W.-I. Park, "Fermi Gamma Ray Line at 130 GeV from Axion-Mediated Dark Matter", arXiv:1205.4675.
- [39] B. S. Acharya, G. Kane, P. Kumar, R. Lu, and B. Zheng, "Mixed Wino-Axion Dark Matter in String/M Theory and the 130 GeV Gamma-line 'Signal'", arXiv:1205.5789.
- [40] M. R. Buckley and D. Hooper, "Implications of a 130 GeV Gamma-Ray Line for Dark Matter", arXiv:1205.6811.
- [41] X. Chu, T. Hambye, T. Scarna, and M. H. Tytgat, "What if Dark Matter Gamma-Ray Lines come with Gluon Lines?", arXiv:1206.2279.
- [42] D. Das, U. Ellwanger, and P. Mitropoulos, "A 130 GeV photon line from dark matter annihilation in the NMSSM", arXiv:1206.2639.
- [43] Z. Kang, T. Li, J. Li, and Y. Liu, "Brightening the (130 GeV) Gamma-Ray Line", arXiv:1206.2863.

- [44] N. Weiner and I. Yavin, "How Dark Are Majorana WIMPs? Signals from MiDM and Rayleigh Dark Matter", arXiv:1206.2910.
- [45] J. H. Heo and C. Kim, "Cosmic ray signatures of Dipole-Interacting Fermionic Dark Matter", arXiv:1207.1341.
- [46] S. Tulin, H.-B. Yu, and K. M. Zurek, "Three Exceptions for Thermal Dark Matter with Enhanced Annihilation to Gamma Gamma", arXiv:1208.0009.
- [47] T. Li, J. A. Maxin, D. V. Nanopoulos, and J. W. Walker, "A 125.5 GeV Higgs Boson in F-SU(5): Imminently Observable Proton Decay, A 130 GeV Gamma-ray Line, and SUSY Multijets and Light Stops at the LHC8", arXiv:1208.1999.
- [48] J.-C. Park and S. C. Park, "Radiatively decaying scalar dark matter through U(1) mixings and the Fermi 130 GeV gamma-ray line", arXiv:1207.4981.
- [49] M. T. Frandsen, U. Haisch, F. Kahlhoefer, P. Mertsch, and K. Schmidt-Hoberg, "Loop-induced dark matter direct detection signals from gamma-ray lines", arXiv:1207.3971.
- [50] I. Oda, "Remarks on Two Gamma Ray Lines from the Inner Galaxy", arXiv:1207.1537.
- [51] J. M. Cline, A. R. Frey, and G. D. Moore, "Composite magnetic dark matter and the 130 GeV line", arXiv:1208.2685.
- [52] Y. Bai and J. Shelton, "Gamma Lines without a Continuum: Thermal Models for the Fermi-LAT 130 GeV Gamma Line", arXiv:1208.4100.
- [53] B. Shakya, "A 130 GeV Gamma Ray Signal from Supersymmetry", arXiv:1209.2427.
- [54] L. Bergstrom, "The 130 GeV Fingerprint of Right-Handed Neutrino Dark Matter", arXiv:1208.6082.
- [55] J. Fan and M. Reece, "A Simple Recipe for the 111 and 128 GeV Lines", arXiv:1209.1097.
- [56] M. Kuhlen, J. Guedes, A. Pillepich, P. Madau, and L. Mayer, "An Off-center Density Peak in the Milky Way's Dark Matter Halo?", arXiv:1208.4844.
- [57] D. P. Finkbeiner, M. Su, and C. Weniger, "Is the 130 GeV Line Real? A Search for Systematics in the Fermi-LAT Data", arXiv:1209.4562.
- [58] A. Hektor, M. Raidal, and E. Tempel, "Fermi-LAT gamma-ray signal from Earth Limb, systematic detector effects and their implications for the 130 GeV gamma-ray excess", arXiv:1209.4548.
- [59] D. Hooper and T. Linden, "Are Lines From Unassociated Gamma-Ray Sources Evidence For Dark Matter Annihilation?", arXiv:1208.0828.
- [60] N. Mirabal, "The Dark Knight Falters", arXiv:1208.1693.
- [61] A. Hektor, M. Raidal, and E. Tempel, "Double gamma-ray lines from unassociated Fermi-LAT sources revisited", arXiv:1208.1996.
- [62] S. Profumo and T. Linden, "Gamma-ray Lines in the Fermi Data: is it a Bubble?", arXiv:1204.6047.
- [63] F. Aharonian, D. Khangulyan, and D. Malyshev, "Cold ultrarelativistic pulsar winds as potential sources of galactic gamma-ray lines above 100 GeV", arXiv:1207.0458.
- [64] Fermi-LAT Collaboration, M. Ackermann et al., "Fermi LAT Search for Dark Matter in Gamma-ray Lines and the Inclusive Photon Spectrum", arXiv:1205.2739.

- [65] A. Albert, "Search for gamma-ray spectral lines in the Milky Way diffuse with the Fermi Large Area Telescope", Fermi symposium 2012, 2012.
- [66] E. Charles, "Understanding potential instrumental effects in searches for narrow spectral features", Fermi symposium 2012, 2012.
- [67] E. Bloom, "Search of the Earth limb Fermi data, Non-Galactic Center region Fermi data for signs of narrow lines", Fermi symposium 2012, 2012.
- [68] PAMELA Collaboration, O. Adriani et al., "An anomalous positron abundance in cosmic rays with energies 1.5-100 GeV", Nature 458 (2009) 607–609, arXiv:0810.4995.
- [69] Fermi-LAT Collaboration, M. Ackermann et al., "Measurement of separate cosmic-ray electron and positron spectra with the Fermi Large Area Telescope", Phys. Rev. Lett. 108 (2012) 011103, arXiv:1109.0521.
- [70] IceCube Collaboration, R. Abbasi et al., "Search for Dark Matter from the Galactic Halo with the IceCube Neutrino Observatory", Phys. Rev. D84 (2011) 022004, arXiv:1101.3349.
- [71] J. F. Beacom, N. F. Bell, and G. D. Mack, "General Upper Bound on the Dark Matter Total Annihilation Cross Section", *Phys. Rev. Lett.* 99 (2007) 231301, arXiv:astro-ph/0608090.
- [72] H. Yuksel, S. Horiuchi, J. F. Beacom, and S. Ando, "Neutrino Constraints on the Dark Matter Total Annihilation Cross Section", Phys. Rev. D76 (2007) 123506, arXiv:0707.0196.
- [73] B. Dasgupta and R. Laha, "Neutrinos in IceCube/KM3NeT as probes of Dark Matter Substructures in Galaxy Clusters", arXiv:1206.1322.
- [74] R. Aloisio, P. Blasi, and A. V. Olinto, "Neutralino annihilation at the Galactic Center revisited", JCAP 0405 (2004) 007, arXiv:astro-ph/0402588.
- [75] E. Borriello, A. Cuoco, and G. Miele, "Radio constraints on dark matter annihilation in the galactic halo and its substructures", *Phys. Rev.* D79 (2009) 023518, arXiv:0809.2990.
- [76] G. Bertone, M. Cirelli, A. Strumia, and M. Taoso, "Gamma-ray and radio tests of the e+e- excess from DM annihilations", JCAP 0903 (2009) 009, arXiv:0811.3744.
- [77] K. Ishiwata, S. Matsumoto, and T. Moroi, "Synchrotron Radiation from the Galactic Center in Decaying Dark Matter Scenario", *Phys. Rev.* D79 (2009) 043527, arXiv:0811.4492.
- [78] N. Fornengo, R. A. Lineros, M. Regis, and M. Taoso, "Galactic synchrotron emission from WIMPs at radio frequencies", JCAP 1201 (2012) 005, arXiv:1110.4337.
- [79] R. Crocker, N. Bell, C. Balazs, and D. Jones, "Radio and gamma-ray constraints on dark matter annihilation in the Galactic center", *Phys.Rev.* D81 (2010) 063516, arXiv:1002.0229.
- [80] P. Gondolo, "Either neutralino dark matter or cuspy dark halos", Phys.Lett. B494 (2000) 181–186, arXiv:hep-ph/0002226.
- [81] L. Bergstrom, G. Bertone, T. Bringmann, J. Edsjo, and M. Taoso, "Gamma-ray and Radio Constraints of High Positron Rate Dark Matter Models Annihilating into New Light Particles", Phys. Rev. D79 (2009) 081303, arXiv:0812.3895.

- [82] D. Hooper, D. P. Finkbeiner, and G. Dobler, "Possible evidence for dark matter annihilations from the excess microwave emission around the center of the Galaxy seen by the Wilkinson Microwave Anisotropy Probe", Phys. Rev. D76 (2007) 083012, arXiv:0705.3655.
- [83] M. Regis and P. Ullio, "Multi-wavelength signals of dark matter annihilations at the Galactic center", Phys. Rev. D78 (2008) 043505, arXiv:0802.0234.
- [84] G. Bertone, G. Sigl, and J. Silk, "Astrophysical limits on massive dark matter", Mon.Not.Roy.Astron.Soc. 326 (2001) 799–804, arXiv:astro-ph/0101134.
- [85] D. Hooper and T. Linden, "Gamma Rays From The Galactic Center and the WMAP Haze", Phys. Rev. D83 (2011) 083517, arXiv:1011.4520.
- [86] D. Hooper, A. V. Belikov, T. E. Jeltema, T. Linden, S. Profumo, et al., "The Isotropic Radio Background and Annihilating Dark Matter", arXiv:1203.3547.
- [87] N. Fornengo, R. Lineros, M. Regis, and M. Taoso, "Possibility of a Dark Matter Interpretation for the Excess in Isotropic Radio Emission Reported by ARCADE", *Phys.Rev.Lett.* **107** (2011) 271302, arXiv:1108.0569.
- [88] L. Zhang, J. Redondo, and G. Sigl, "Galactic Signatures of Decaying Dark Matter", JCAP 0909 (2009) 012, arXiv:0905.4952.
- [89] L. Zhang and G. Sigl, "Dark Matter Signatures in the Anisotropic Radio Sky", JCAP 0809 (2008) 027, arXiv:0807.3429.
- [90] Y. Mambrini, M. H. Tytgat, G. Zaharijas, and B. Zaldivar, "Complementarity of Galactic radio and collider data in constraining WIMP dark matter models", arXiv:1206.2352.
- [91] N. Fornengo, R. Lineros, M. Regis, and M. Taoso, "Cosmological Radio Emission induced by WIMP Dark Matter", JCAP 1203 (2012) 033, arXiv:1112.4517.
- [92] N. E. Kassim. Private communications.
- [93] N. E. Kassim, T. J. W. Lazio, M. Nord, S. D. Hyman, C. L. Brogan, T. N. Larosa, and N. Duric, "Prospects for LOFAR Observations of the Galactic Center", Astronomische Nachrichten Supplement 324 (2003) 65-71.
- [94] T. N. Larosa and N. E. Kassim, "Aperture synthesis observations at 80 MHz of the Galactic center region -Possible evidence for Seyfert-like activity", Astrophysical Journal Letters 299 (1985) L13–L17.
- [95] N. E. Kassim, T. N. Larosa, and W. C. Erickson, "Steep-spectrum radio lobes near the galactic centre", Nature (London) 322 (1986) 522–524.
- [96] C. L. Brogan, M. Nord, N. Kassim, J. Lazio, and K. Anantharamaiah, "Spatially Resolved Very Large Array 74 MHz Observations Toward the Galactic Center", Astronomische Nachrichten Supplement 324 (2003) 17–24.
- [97] R. M. Crocker, D. I. Jones, F. Melia, J. Ott, and R. J. Protheroe, "A lower limit of 50 microgauss for the magnetic field near the Galactic Centre", *Nature* (London) 463 (2010) 65–67, arXiv:1001.1275.
- [98] R. D. Davies, D. Walsh, and R. S. Booth, "The radio source at the galactic nucleus", Mon.Not.Roy. Astron. Soc. 177 (1976) 319–333.
- [99] E. Wommer, F. Melia, and M. Fatuzzo, "Diffuse TeV Emission at the Galactic Centre", arXiv:0804.3111.

- [100] Particle Data Group Collaboration, K. Nakamura et al., "Review of particle physics", J.Phys.G G37 (2010) 075021.
- [101] M. S. Longair, "High Energy Astrophysics", 2010.
- [102] T. Sjostrand, S. Mrenna, and P. Z. Skands, "A Brief Introduction to PYTHIA 8.1", Comput. Phys. Commun. 178 (2008) 852–867, arXiv:0710.3820.
- [103] G. B. Rybicki and A. P. Lightman, "Radiative Processes in Astrophysics", 1986.
- [104] A. E. Schulz, R. Mandelbaum, and N. Padmanabhan, "Testing adiabatic contraction with Sloan Digital Sky Survey elliptical galaxies", Mon.Not.Roy. Astron. Soc. 408 (2010) 1463–1475, arXiv:0911.2260.
- [105] M. W. Auger, T. Treu, R. Gavazzi, A. S. Bolton, L. V. E. Koopmans, and P. J. Marshall, "Dark Matter Contraction and the Stellar Content of Massive Early-type Galaxies: Disfavoring "Light" Initial Mass Functions", Astrophysical Journal Letters 721 (2010) L163–L167, arXiv:1007.2409.
- [106] M. S. Seigar, A. J. Barth, and J. S. Bullock, "A revised Λ CDM mass model for the Andromeda Galaxy", Mon.Not.Roy.Astron.Soc. 389 (2008) 1911–1923, arXiv:astro-ph/0612228.
- [107] N. R. Napolitano, A. J. Romanowsky, M. Capaccioli, N. G. Douglas, M. Arnaboldi, L. Coccato, O. Gerhard, K. Kuijken, M. R. Merrifield, S. P. Bamford, A. Cortesi, P. Das, and K. C. Freeman, "The PN.S Elliptical Galaxy Survey: a standard ΛCDM halo around NGC 4374?", Mon.Not.Roy.AStron.Soc. 411 (2011) 2035–2053, arXiv:1010.1533.
- [108] O. Y. Gnedin, D. Ceverino, N. Y. Gnedin, A. A. Klypin, A. V. Kravtsov, et al., "Halo Contraction Effect in Hydrodynamic Simulations of Galaxy Formation", arXiv:1108.5736.
- [109] W. de Blok, "The Core-Cusp Problem", Adv. Astron. 2010 (2010) 789293, arXiv:0910.3538.
- [110] J. Bovy and S. Tremaine, "On the local dark matter density", arXiv:1205.4033.
- [111] R. Catena and P. Ullio, "A novel determination of the local dark matter density", JCAP 1008 (2010) 004, arXiv:0907.0018.
- [112] P. Salucci, F. Nesti, G. Gentile, and C. Martins, "The dark matter density at the Sun's location", Astron. Astrophys. 523 (2010) A83, arXiv:1003.3101.
- [113] J. Einasto, "On the Construction of a Composite Model for the Galaxy and on the Determination of the System of Galactic Parameters", Trudy Astrofizicheskogo Instituta Alma-Ata 5 (1965) 87–100.
- [114] J. F. Navarro, E. Hayashi, C. Power, A. Jenkins, C. S. Frenk, et al., "The Inner structure of Lambda-CDM halos 3: Universality and asymptotic slopes", Mon. Not. Roy. Astron. Soc. 349 (2004) 1039, arXiv:astro-ph/0311231.
- [115] V. Springel, J. Wang, M. Vogelsberger, A. Ludlow, A. Jenkins, et al., "The Aquarius Project: the subhalos of galactic halos", Mon.Not.Roy.Astron.Soc. 391 (2008) 1685–1711, arXiv:0809.0898.
- [116] L. Pieri, J. Lavalle, G. Bertone, and E. Branchini, "Implications of High-Resolution Simulations on Indirect Dark Matter Searches", *Phys. Rev.* D83 (2011) 023518, arXiv:0908.0195.

- [117] J. F. Navarro, C. S. Frenk, and S. D. White, "A Universal density profile from hierarchical clustering", Astrophys. J. 490 (1997) 493–508, arXiv:astro-ph/9611107.
- [118] P. Gondolo and J. Silk, "Dark matter annihilation at the galactic center", *Phys.Rev.Lett.* 83 (1999) 1719–1722, arXiv:astro-ph/9906391.
- [119] G. R. Blumenthal, S. Faber, R. Flores, and J. R. Primack, "Contraction of Dark Matter Galactic Halos Due to Baryonic Infall", Astrophys. J. 301 (1986) 27.
- [120] B. S. Ryden and J. E. Gunn, "Galaxy formation by gravitational collapse", Astrophys. J. 318 (1987) 15–31.
- [121] O. Y. Gnedin and J. R. Primack, "Dark Matter Profile in the Galactic Center", *Phys.Rev.Lett.* 93 (2004) 061302, arXiv:astro-ph/0308385.
- [122] M. Gustafsson, M. Fairbairn, and J. Sommer-Larsen, "Baryonic Pinching of Galactic Dark Matter Haloes", Phys. Rev. D74 (2006) 123522, arXiv:astro-ph/0608634.
- [123] T. LaRosa, C. Brogan, S. Shore, T. Lazio, N. Kassim, et al., "Evidence for a weak Galactic Center magnetic field from diffuse low frequency nonthermal radio emission", Astrophys. J. 626 (2005) L23–L28, arXiv:astro-ph/0505244.
- [124] M. Morris and F. Yusef-Zadeh, "The thermal, arched filaments of the radio arc near the Galactic center -Magnetohydrodynamic-induced ionization?", Astrophys. J. 343 (1989) 703-712.
- [125] J. Han, R. Manchester, A. Lyne, G. Qiao, and W. van Straten, "Pulsar rotation measures and the large-scale structure of Galactic magnetic field", *Astrophys. J.* 642 (2006) 868–881, arXiv:astro-ph/0601357.
- [126] R. Jansson, G. R. Farrar, A. H. Waelkens, and T. A. Ensslin, "Constraining models of the large scale Galactic magnetic field with WMAP5 polarization data and extragalactic Rotation Measure sources", JCAP 0907 (2009) 021, arXiv:0905.2228.

- [127] M. Pshirkov, P. Tinyakov, P. Kronberg, and K. Newton-McGee, "Deriving global structure of the Galactic Magnetic Field from Faraday Rotation Measures of extragalactic sources", Astrophys. J. 738 (2011) 192, arXiv:1103.0814.
- [128] L. Bergstrom, M. Fairbairn, and L. Pieri, "X-ray Radiation from the Annihilation of Dark Matter at the Galactic Center", Phys. Rev. D74 (2006) 123515, arXiv:astro-ph/0607327.
- [129] A. W. Strong, I. V. Moskalenko, and O. Reimer, "Diffuse continuum gamma-rays from the galaxy", Astrophys. J. 537 (2000) 763-784, arXiv:astro-ph/9811296.
- [130] I. V. Moskalenko, T. A. Porter, and A. W. Strong, "Attenuation of vhe gamma rays by the milky way interstellar radiation field", Astrophys. J. 640 (2006) L155–L158, arXiv:astro-ph/0511149.
- [131] G. Steigman, B. Dasgupta, and J. F. Beacom, "Precise Relic WIMP Abundance and its Impact on Searches for Dark Matter Annihilation", *Phys. Rev.* D86 (2012) 023506, arXiv:1204.3622.
- [132] G. Vertongen and C. Weniger, "Hunting Dark Matter Gamma-Ray Lines with the Fermi LAT", JCAP 1105 (2011) 027, arXiv:1101.2610.
- [133] J. E. Everett, E. G. Zweibel, R. A. Benjamin, D. McCammon, L. Rocks, et al., "The Milky Way's Kiloparsec Scale Wind: A Hybrid Cosmic-Ray and Thermally Driven Outflow", Astrophys. J., 2007 arXiv:0710.3712.
- [134] A. Kogut, D. Fixsen, S. Levin, M. Limon, P. Lubin, et al., "ARCADE 2 Observations of Galactic Radio Emission", Astrophys. J. 734 (2011) 4, arXiv:0901.0562.
- [135] D. Fixsen, A. Kogut, S. Levin, M. Limon, P. Lubin, et al., "The Temperature of the CMB at 10-GHz", Astrophys. J. 612 (2004) 86–95, arXiv:astro-ph/0402579.
- [136] M. Seiffert, D. Fixsen, A. Kogut, S. Levin, M. Limon, et al., "Interpretation of the Extragalactic Radio Background", arXiv:0901.0559.