Parafermion excitations in superfluid of quasi-molecular chains

A.B. $Kuklov^1$ and A. Tsvelik²

¹Department of Engineering Science and Physics, CSI, CUNY, Staten Island, NY 10314, USA ²Department of Condensed matter Physics and Materials Science, Brookhaven National Laboratory, Upton, NY 11973, USA

We study a quantum phase transition in a system of dipoles confined in a stack of N identical onedimensional ("cigar"-type) layers and polarized perpendicularly to the layers. In this arrangement the intra-layer interaction is purely repulsive preventing the system collapse and the inter-layer one is attractive. The dipoles may represent polar molecules confined in the optical lattice or indirect excitons in multi-layered structures. The transition separates two phases; in one of them superfluidity (understood as algebraic decay of the corresponding correlation functions) takes place on each individual layer, in the other the order parameter is the product of bosonic operators of all layers. We argue that in the presence of finite inter-layer tunneling the transition belongs to the universality class of the q = N two-dimensional classical Potts model. For N = 2, 3, 4 the corresponding low energy field theory is the model of Z_N parafermions perturbed by the thermal operator. Results of Monte Carlo simulations are consistent with these predictions. The detection scheme of the chain superfluid is outlined.

PACS numbers:

I. INTRODUCTION

Emergence of Majorana fermions (see in [1]) in topological insulators [2] has inspired a search for such fermions in other condensed matter systems. In this article we show that parafermions, of which Majorana fermions represent a particular case, describe excitation spectra of quantum chains (strings) of polarized dipoles. Material realization of such systems has became possible due to the recent breakthroughs in creating and trapping high density samples of (polar) molecules [3]. As proposed in Ref.[4], multilayered structures of indirect excitons [5] may also form similar systems in the form of excitonic chains. Each indirect exciton (not to be confused with the excitons formed at non- Γ point) has static dipole moment due to a spatial separation of electron and holes. Interaction between the dipoles in the *N*layered structure can encourage a formation of the excitonic chains similar to chains of polar molecules. Since light field *E* and excitons are coupled linearly a state of excitonic field ψ is imprinted directly on the emitted light. As a consequence, properties of excitonic chains can be explored through light emission providing a new powerful experimental tool to study strongly correlated systems.

So far, quantum chains have been studied in various analytical approximations which neglect tunneling of particles along the chains. In Ref.[6] it has been proposed that stiff dipolar non-interacting quantum chains may form Bose-Einstein condensate. Inter-layer pairing in bilayered 2D dipolar fermionic systems has been studied in the BCS approximation in Refs.[7]. The dimerization transition in the 2D multilayered geometry of dipolar fermions was analyzed in Ref.[8], and it has also been proposed that for strong dipolar interactions long chains can form by the N-clock phase transition [8]. Fermionic dipolar molecules forming a mixture of single fermions, dimers and fermionic trimers in 1D N = 3-layered system has been discussed in the ideal gas approximation in Ref.[9].

In low dimensions quantum fluctuations are enhanced and therefore quantum particles from different 1d lattices (tubes) may develop strong correlations. This can lead to interesting physics. The difficulty is that such system, in general, is not amenable to the standard mean field or perturbation expansion methods and one has to resort to a combination of non-perturbative techniques and numerics. A numerical study of quantum chains which takes into account the partial-chain exchanges as well as the intra-chain dynamics has been performed in Ref.[10] for the case of zero inter-layer tunneling. It has been shown that polar molecules in the N-layered geometry can form flexible (quantum rough) chains, and these chains can undergo a quantum phase transition to a superfluid phase characterized by off-diagonal long-range order (ODLRO) in the N-body density matrix, while all M-body density matrices with M < N show insulating behavior regardless of the filling factor (provided it is the same in each layer). If the inter-layer

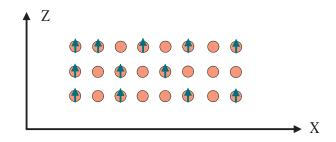


FIG. 1: (Color online) Schematic picture of N = 3 parallel to each other 1d lattices (tubes) stretched along X-axis. Each site is depicted by filled circle. Dipole particles are represented by arrows showing polarization of their dipole moment (along Z-axis). Chains are understood as bound states of particles from different lattices (tubes). The dipoles are allowed to tunnel between nearest sites along X and Z directions.

(dipolar) interactions are weak, a stack of N layers features a N-component superfluid (N-SF). Once the interaction becomes stronger, the non-dissipative drag between layers will eventually convert the N-SF phase to the flexible chain superfluid (CSF) characterized by ODLRO only in the N-body density matrix [10]. The corresponding transition is continuous in the 1D-geometry and discontinuous in the 2D-geometry for N > 2 [10].

In the present work we study the transition between N-SF and CSF states in the presence of finite inter-layer tunneling. Since for 2D-layers (N > 2) the transition is of the first order and the inter-layer tunneling cannot change this, we concentrate on the 1D-geometry depicted in Fig. 1, that is, when layers may be considered as tubes.

Our main findings are the following. A quantum phase transition into the N-chain superfluid (in 1+1 dimensions) is in the universality of the classical q = N 2D Potts model. That is, for N = 2, 3, 4 the transition is a continuous one and for N > 4 it is of the first order. For N = 2 we develop a microscopic low energy description in terms of the field theory of two species of Majorana fermions and one gapless bosonic field. For N = 3, 4 instead of a detailed derivation we present arguments based on symmetry of the problem and on results of our numerical calculations.

The paper is organized as follows. In the Section 2 we discuss possible phases. Then, in Sec. III we will describe the microscopic lattice model accounting for a system of N coupled tubes. Then we formulate field theoretical description of the system valid in the continuum limit. This description is rigorously derived for the case of two tubes (N = 2) where the low energy limit leads to a model of relativistic Majorana fermions. We also present plausible arguments concerning possible field theory for the cases N = 3, 4. These arguments are supported by the Monte Carlo calculations presented in Sec. IV. The Monte Carlo procedure is performed for the coarse-grained dual version of the Hamiltonian in the discretized time approximation. Finally, in the Conclusion we will give a summary of the main results and will briefly discuss the detection scheme.

II. ORDER PARAMETERS AND UNIVERSALITY OF THE TRANSITION TO THE CSF PHASE

Without inter-layer tunneling in the N-SF state [10] each layer is characterized by its own phase. In the case of finite inter-layer tunneling (along Z in Fig. 1) these phases lock in into a single phase field φ so that the superfluid (SF) is characterized by the bosonic operator $\psi \sim e^{i\varphi}$. As is well known, in 1D the real long range order is substituted by quasi long range order characterized by nonzero stiffness and algebraic decay of certain correlation functions at zero temperature. The SF phase of our system is characterized by an algebraic decay of the bosonic field. Meanwhile in the Chain Superfluid Phase (CSF) correlators of individual Bose operators $\langle \psi^{\dagger}(x,z)\psi(x',z')\rangle$ decay exponentially with respect to |x - x'| and an algebraic order pertains to the product of operators of all tubes

$$\Psi_N(x) = \prod_{z=1,2,...,N} \psi(x,z),$$
(1)

describing the order of quasi-molecular complexes each consisting of N bosons.

It is important that Ψ_N , Eq.(1), is invariant with respect to the transformation $\psi(x,z) \rightarrow \exp(2\pi i m(z,x)/N)\psi(x,z)$ where m(z,x) is defined modulo N and obeys the constraint $\sum_z m(z,x) = pN, p = 0, 1, 2, \dots$ Thus, m(z,x) can be broken as $m = m' + \tilde{m}$ into the discrete global part $\tilde{m} = p, p = 1, 2, \dots, N-1$ and the local gauge-type m'(z,x) obeying $\sum_z m' = 0$.

Setting aside the discussion of a possible role of the local-gauge symmetry, we note that the global transformation forms a discrete symmetry group which determines the universality of the SF-CSF transition. Among the possible candidates one can consider the p-clock model and the (standard) Potts model (see in Ref.[11]). While the case N = 2 should be assigned to the Ising universality class [12], the nature of the transition for N > 2 is not obvious at all. Naïvely, one may anticipate the p-clock universality because of the nearest neighbor tunneling (between layers). In what follows we will show that such expectation is not correct, and the criticality is controlled by the standard Potts model (also called as Ashkin-Teller-Potts model). Accordingly, for 1D tubes (that is, D = 1+1 membranes) it should be continuous for N = 2, 3, 4 and discontinuous for N > 4.

III. MICROSCOPIC HAMILTONAN AND THE EFFECTIVE MODEL FOR BILAYERS IN TERMS OF MAJORANA FERMIONS

Each tube represents an optical lattice occupied by particles with Bose statistics (polar molecules or indirect excitons). The microscopic Hamiltonian H describing SF and CSF has the following form:

$$H = -\sum_{x,z} \left[t_{||} \left(a_{z,x+1}^{\dagger} a_{z,x} + h.c. \right) + t_{\perp} \left(a_{z+1,x}^{\dagger} a_{z,x} + h.c. \right) \right] + \frac{1}{2} \sum_{xz;x'z'} V_{xz;x'z'} n_{xz} n_{x'z'}, \tag{2}$$

Here a_{xz}^{\dagger} , a_{xz} are creation (annihilation) operators creating (destroying) a boson at site x belonging to zth layer; $n_{xz} = a_{xz}^{\dagger}a_{xz}$ denotes onsite density operator obeying the hard-core constraint; $V_{xz;x'z'}$ describes the matrix element for dipole-dipole interaction between sites (xz) and (x'z'). It is characterized by the strength $V_d = d_z^2/b_z^3$, where d_z stands for the induced dipole moment and b_z denotes distance between two nearest layers. This interaction is mainly attractive along the z-direction and repulsive along the x-direction.

A. Two chains (N = 2). Low energy decsription

In the low energy limit the microscopic Hamiltonian (2) can be replaced by the effective model describing the SF to CSF transition in the approximation where the dipole-dipole interaction is reduced to the attraction between nearest neighbors layers. Taking into account the single occupancy constraint we can rewrite Hamiltonian (2) in terms of the Pauli matrix operators. Restricting ourselves to the simplest case of two chains, we have:

$$H - \mu N = \sum_{j} \left\{ \sum_{z=1,2} \left[-t_{\parallel} (\sigma_{j,z}^{+} \sigma_{j+1,z}^{-} + h.c.) + V_{0} \sigma_{j,z}^{z} \sigma_{j+1,z}^{z} - \mu \sigma_{j,z}^{z} \right] + t_{\perp} (\sigma_{j,1}^{+} \sigma_{j,2}^{-} + h.c.) - V_{1} \sigma_{j,1}^{z} \sigma_{j,2}^{z} \right\}$$
(3)

where σ^{\pm} operators stand, respectively, for the bosonic creation and annihilation ones a^{\dagger} , a in Eq.(2) and $\hat{n} = \sigma^{z} + 1$. We assume that here as everywhere throughout the paper the density fluctuations (the total one and the difference between the layers) are incommensurate with the lattice. In the context of model (3) it is achieved by a proper choice of the chemical potential.

Following Schulz [13] we will treat this model at low energies using bosonization technique (see als Ref.[14]). The model describing each chain is the spin S=1/2 XXZ model; in the continuous limit it is equivalent to the Gaussian model:

$$H_a = \frac{v}{2} \int \mathrm{d}x \Big[K^{-1} (\partial_x \Phi_a)^2 + K (\partial_x \Theta_a)^2 \Big],\tag{4}$$

where a = 1, 2 labels the tubes (layers) and Θ_a is the field dual to Φ_a : $[\partial_x \Theta_a(x), \Phi_a(y)] = -i\pi\delta(x-y)$. The Luttinger parameter K is determined by the intra-chain interactions, that is, in the case of the model (3) by the ratio V_0/t_{\parallel} . We assume that $t_{\parallel} > 0$; then the continuum limit of the spin operators is given by the following bosonization formulae:

$$\sigma_a^+(x) = \frac{1}{(2\pi a_0)^{1/2}} e^{i\sqrt{2\pi}\Phi_a} + C \left[e^{i\sqrt{2\pi}(\Theta_a + \Phi_a) + 2ik_F x} + e^{i\sqrt{2\pi}(-\Theta_a + \Phi_a) - 2ik_F x} \right] + \dots$$

$$\sigma_a^z(x) = \frac{1}{\sqrt{\pi}} \partial_x \Theta_a + \frac{C^z}{(2\pi a_0)^{1/2}} \sin(2k_F x + \sqrt{2\pi}\Theta_a)(-1)^n + \dots$$
(5)

where dots stand for less relevant operators and C, C^z are amplitudes determined by the short range physics and a_0 is the short range cut-off. The Fermi momentum k_F for each chain is determined by its chemical potential μ with the convention that $k_F(\mu = 0) = 0$. As we have mentioned above, we will always assume that $\mu \neq 0$ so that the spin fluctuations are incommensurate with the lattice.

Substituting (5) into (3) and defining the fields

$$\Phi_{1,2} = \left(K_{+}^{1/2} \Phi_{+} \pm K_{-}^{1/2} \Phi_{-} \right),
\Theta_{1,2} = \frac{1}{2} \left(K_{+}^{-1/2} \Theta_{+} \pm K_{-}^{-1/2} \Theta_{-} \right),
\left[\partial_{x} \Theta_{a}(x), \Phi_{b}(y) \right] = -\mathrm{i} \delta_{ab} \delta(x - y),$$
(6)

we obtain the Hamiltonian $H = H_+ + H_-$, where H_+ describes the symmetric mode (+):

$$H_{+} = \frac{v_{+}}{2} \int \mathrm{d}x \Big[(\partial_x \Phi_{+})^2 + (\partial_x \Theta_{+})^2 \Big], \tag{7}$$

and H_{-} contains only the anti-symmetric fields:

$$H_{-} = \int \mathrm{d}x \Big\{ \frac{v_{-}}{2} \Big[(\partial_x \Phi_{-})^2 + (\partial_x \Theta_{-})^2 \Big] + \tilde{t}_{\perp} \cos\left(\sqrt{4\pi K_{-}} \Phi_{-}\right) - \tilde{V}_1 \cos\left(\sqrt{4\pi/K_{-}} \Theta_{-}\right) \Big\},\tag{8}$$

where $\tilde{V}_1 \sim V_1, \tilde{t}_\perp \sim t_\perp$ and

$$K_{\pm} = K \pm \frac{V_1}{2\pi v}.\tag{9}$$

At this juncture we note that the Hamiltonian (7) describes a mode which is always critical. The corresponding order parameter is $\Psi_{+} = \sigma_{1}^{+}\sigma_{2}^{+}$; according to (5)

$$\Psi_+ \sim \exp(i\sqrt{4\pi K_+}\Phi_+). \tag{10}$$

Although in one dimension such order parameters with continuous symmetry do not have vacuum averages, at T = 0 their correlation functions exhibit slow (algebraic) decay. In the present case

$$<\Psi_{+}(x,0)\Psi_{+}^{\dagger}(x',0)>\sim |x-x'|^{-2K_{+}}.$$
 (11)

However, there may be operators with correlators decaying faster than that of Ψ_+ . They are different in different phases of our model. Depending on which of the cosines in (8) takes over, the ground state of

this model describes either quasi long range superfluid order in each tube or pair density wave state. The latter state has a singularity in the density-density correlation function at the finite wave vector $2k_F$. When both cosines are relevant (that is at $1/2 < K_- < 2$) these states are separated by a quantum critical point (QCP), the location of which is approximately determined by the relation $(V_J/\Lambda)^{K_-} \sim (V_c/\Lambda)^{1/K_-}$, where Λ is the ultraviolet cut-off. Fulfillment of the above condition on K_- is essential for the subsequent arguments.

The vicinity of the QCP can be studied analytically when $K_{-} \approx 1$ (this will be our assumption throughout the rest of the paper). In that case it is convenient to refermionize (8) with the result

$$H_{-} = \int \mathrm{d}x \Big\{ \frac{\mathrm{i}v_{-}}{2} (-\rho_R \partial_x \rho_R + \rho_L \partial_x \rho_L - \eta_R \partial_x \eta_R + \eta_L \partial_x \eta_L) + 4\pi v_{-} (K_{-} - 1) \rho_R \rho_L \eta_R \eta_L + 2\mathrm{i}m_{+}\rho_R \rho_L + 2\mathrm{i}m_{-}\eta_R \eta_L \Big\},$$
(12)

Where $m_{\pm} = \tilde{t}_{\perp} \pm \tilde{V}_1$ and $\rho_{L,R}$ and $\eta_{L,R}$ are left- and right-moving components of Majorana (real) fermions:

$$\rho_{R,L} = \frac{1}{\sqrt{2\pi a_0}} \cos\left[\sqrt{\pi}(\Phi_- \pm \Theta_-)\right],$$

$$\eta_{R,L} = \frac{1}{\sqrt{2\pi a_0}} \sin\left[\sqrt{\pi}(\Phi_- \pm \Theta_-)\right].$$
 (13)

We comment that the fermionization of the system in terms of real (Majorana) fermions is consistent with the Ising type symmetry breaking. This model is equivalent to the continuum limit of two quantum Ising (QI) models coupled by the energy density operators [15]. The transition occurs when one of the Majorana masses becomes zero. To access the correlation functions we need to express the original spin operators in terms of the Ising model fields:

$$\sigma_a^+ = e^{i\sqrt{\pi}\Phi_+} \left(s_+ s_- \pm i\mu_+ \mu_- \right) + \dots; \\ \sigma_a^z = \frac{1}{\sqrt{2\pi}} \partial_x \Theta_+ + C^z \left[e^{iQx + i\sqrt{\pi}\Theta_+} \left(s_+ \mu_- \pm i\mu_+ s_- \right) + h.c. \right) \right] + \dots$$
(14)

where $Q = \pi/a_0 + 2k_F$, s_{\pm} (μ_{\pm}) are Ising order (disorder) parameters for the Ising models represented by ρ and η fermions respectively. These operators are nonlocal in terms of fermions. Their explicit expressions are not needed here, all we need to know is that in the part of the phase diagram m > 0 we have $\langle \sigma \rangle \neq 0$, $\langle \mu \rangle = 0$ and for m < 0 we have $\langle \sigma \rangle = 0$, $\langle \mu \rangle \neq 0$. Therefore at $\tilde{t}_{\perp} > \tilde{V}_1 > 0$ when both masses have the same sign both σ_{\pm} have vacuum averages. Replacing these operators in (14) by their vacuum averages we get

$$\sigma_a^+ \sim e^{i\sqrt{\pi}\Phi_+} [\langle s \rangle]^2. \tag{15}$$

Since Φ_+ has a gapless spectrum, the corresponding correlation function decays algebraically with in the exponent $K_+/2$ which is four times smaller than the exponent for Ψ_+ (10). In the other phase $m_+m_- < 0$ and a similar replacement can be done for the oscillatory part of the density operator yielding

$$\sigma_a^z \sim \pm \cos(Qx + \sqrt{\pi}\Theta_+) [\langle s \rangle_+ \langle \mu \rangle_-], \tag{16}$$

so that

$$<\sigma_a^z(x,0)\sigma_b^z(x',0)>\sim \frac{\cos[Q(x-x')]}{|x-x'|^{1/2K_+}}.$$
(17)

The latter situation corresponds to Pair Density Wave (PDW). The density oscillations in this phase exist alongside the superfluidity of coupled pairs, though in the presence of disorder PDW is pinned [16] and the superfluidity is not destroyed. The QCP separating the two phases occurs when one of the masses (if $t_{\perp} > 0, V_1 > 0$ it is always m_-) becomes zero. Thus, for two chains N = 2 the transition occurs in one Ising model and since Matsubara time correlation functions of quantum Ising model at T = 0 are the same as the correlation functions of 2D classical Ising model, it belongs to the universality class of d = 2classical Ising model. The correlation length exponent is $\nu = 1$.

B. N tubes symmetrically coupled

Now we consider a system of N > 2 tubes coupled to each other in such a way that each tube interacts with all others. The treatment in this case is more complicated since we have to resort to non-Abelian bosonization (see, for instance, [14],[17]). As a starting point we take non-interacting tubes with SU(2) symmetry ($V_0 = t_{||}$). Then an invidual tube is equivalent to spin S=1/2 isotropic Heisenberg antiferromagnet and in the continuum limit is described by the SU₁(2) Wess-Zumino-Novikov-Witten (WZNW) model. The sum of N SU₁(N) WZNW Hamiltonians can be decomposed as (see, for instance [18])

$$SU_1(2) + \dots SU_1(2) = \left[SU_2(N) / U^{N-1}(1) \right] \times Z_N \times U(1)$$
(18)

This decomposition should be understood in the sense that operators (primary fields) of the critical theory on the left hand side of the identity can be written as products of operators belonging to the critical field theories on the right hand side. Decompositions of that kind can be very helful outside criticality if the perturbation happens to be such that it does not act in at least one of the sectors. Decomposition (18) is consistent with the fact that central charges of the theories on the left- and right hand side of (18) are equal:

$$N = \left[\frac{2(N^2 - 1)}{N + 2} - (N - 1)\right] + \left(\frac{3N}{N + 2} - 1\right) + 1.$$
(19)

The U(1) subsector of (18) corresponds to the symmetric bosonic phase (N-tube generalization of Φ_+ from the previous subsection). Since the inter-tube interaction does not contain this field, it remains gapless. As far as the other sectors are concerned, we will leave a detailed analysis to future publications and only formulate some conjectures. Information extracted from our numerical calculations suggests the following scenario. Close to the critical point the $[SU_2(N)/U^{N-1}(1)]$ -sector (Gepner's parafermions [19]) is weakly coupled to the rest. This coset sector remains massive throughout the entire phase diagram, at least in the part where $t_{\perp} > 0, V_1 > 0$. Its analog for N = 2 is ρ Majorana fermion. The Z_N sector is the one where the critical point is located. The relevant perturbation around the critical point can be guessed from the numerics which yields $\nu = 5/6 \approx 0.833$ for N = 3 and $\nu = 0.75$ for N = 4. Using the relation $\nu = 1/(2 - d)$, where d is scaling dimension of the operator responsible for the deviation from criticality, we find $d \approx 0.8$ for N = 3 and $d \approx 0.67$ for N = 4. On the other hand in the model of Z_N parafermions there is an operator with scaling dimension d = 4/(N+2)[19, 20] which reproduces perfectly the numerical values of d (see below).

IV. NUMERICAL RESULTS

The QPT transition discussed above is characterized by *disappearance* of the ODLRO in all M-body density matrices, where M = 1, 2, ..., N - 1. Specifically, as the inter-layer interaction is increasing the ODLRO existing in *all* M-body density matrices must eventually vanish up to the order M = N - 1. At the same time, ODLRO remains, practically, unaffected in the N-body density matrix.

A. M-body density matrix

The *M*-body density matrix D_M can be written explicitly as

$$D_M(\{(x_1, z_1), \dots, (x_M, z_M)\}; \{(x'_1, z'_1), \dots, (x'_M, z'_M)\}) = \langle \prod_{m=1,\dots,M} a^{\dagger}_{x_m z_m} \prod_{m'=1,\dots,M} a_{x_{m'} z_{m'}} \rangle,$$
(20)

where $\langle ... \rangle$ stands for the quantum-thermal averaging.

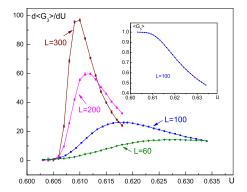


FIG. 2: (Color online) $d\langle G_3 \rangle/dU$ versus the interaction strength U for L = 60, 100, 200, 300 with $\beta = L$. Inset: $\langle G_3 \rangle$ versus U for L = 100. The SF phase corresponds to $\langle G_3 \rangle \approx 1$ and the CSF to $\langle G_3 \rangle \approx 0$. The transition point SF-CSF for a given size can be identified by the maximum of dG_3/dU reaching the thermodynamics limit at $U_c \approx 0.61$.

In 1D SF $D_1(x, z; x', z') \sim 1/|x - x'|^b$, b < 1, exhibits algebraic order at large |x - x'|. In the CSF, $D_1(x, z; x', z') \sim \exp(-|x - x'|/\xi_0)$, $\xi_0 \sim 1$, that is, it becomes short ranged at T = 0 regardless of the filling factor. Thus, the N-body density matrix, on one hand, is characterized by the exponential decay $D_N(x_1, ..., x_m; x'_1, ..., x'_m) \sim \exp(-|x_{m_1} - x_{m_2}|/\xi_0)$ with respect to any pair x_{m_1}, x_{m_2} of coordinates from the set $x_1, ..., x_m$ (or $x'_1, ..., x'_m$). On the other hand, there is the algebraic order $D_N \sim 1/|R_{cm} - R'_{cm}|^c$, c > 0, with respect to the "center of mass" coordinates $R_{cm} = [x_1 + ... + x_N]/N$ and $R'_{cm} = [x'_1 + ... + x'_N]/N$ defined, respectively, for the first and the second sets of the coordinates as introduced in Eq.(20), provided $|R_{cm} - x_m| \leq \xi_0$ and $|R'_{cm} - x'_m| \leq \xi_0$ for all m.

The transition SF to CSF can be detected by critical behavior of any density matrix. In particular, the same criticality controls the long-distance behavior of D_N with respect to $|R_{cm} - x_m|$ (or $|R'_{cm} - x'_m|$). That is, in SF phase D_N is trivially long-ranged with respect to $|R_{cm} - x_m|$ because D_N can simply be factorized into a product of D_1 . In contrast, in the CSF-phase, while exhibiting ODLRO with respect to $R_{cm} - R'_{cm}$, D_N is short-ranged with respect to $|R_{cm} - x_m|$ (or $|R'_{cm} - x'_m|$). Thus, the criticality can also be detected by measuring the behavior of the relative distances x_m (or x'_m). Specifically, we have considered the square of so called gyration radius [10] as the mean of

$$R_g^2 = \frac{1}{N^2} \sum_{m,n=1,2,\dots,N} \left[x_m - x_n \right]^2 \tag{21}$$

with respect to the first set of the coordinates of D_N defined in Eq.(20), provided the coordinates from the second set are kept within some distance $\sim \xi_0$ from R'_{cm} [21]. More specifically, x_k , where k = 1, 2, ..., N, represents the x-coordinate in the k-th tube.

represents the x-coordinate in the k-th tube. In the SF of a length L, $R_g^2 = R_0^2 \approx \frac{1-b}{4(3-b)}L^2 \sim \mathcal{O}(L^2)$, and in the CSF $R_{SCF}^2 \sim \mathcal{O}(1) \approx \xi_0^2 << L^2$. In what follows we will be calculating the mean of the ratio $G_N = R_g^2/R_0^2$, so that it is changing from $G_N \approx 1$ in the SF state to $G_N \sim 1/L^2 \approx 0$ in the CSF phase. It is worth mentioning that R_g can be viewed as a typical width of a chain. For strongly bound case this width is $\sim \xi_0 \approx 1$, and in the SF phase it is $\sim L$, and, thus, it exhibits critical behavior typical for correlation length.

B. J-current formulation

Hamiltonian (2) and the gyration radius (21) have been used for *ab initio* simulations of a single chain (with exactly one polar particle per layer) for the case $t_{\perp} = 0$ [10]. It was found that the chain can

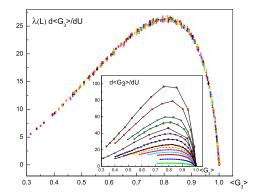


FIG. 3: (Color online) $d\langle G_3 \rangle/dU$ versus $\langle G_3 \rangle$ for sizes L = 20, 40, ..., 300 rescaled by a factor $\lambda(L)$ in order to achieve collapse to the curve L = 100 ($\lambda(100) = 1$). Inset: $d\langle G_3 \rangle/dU$ versus $\langle G_3 \rangle$ for the same sizes.

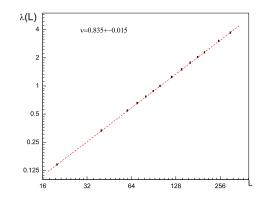


FIG. 4: (Color online) The rescaling factor $\lambda^{-1}(L)$ versus L for N = 3 from Fig.3. The slope gives the correlation length exponent $\nu = 0.835 \pm 0.015$.

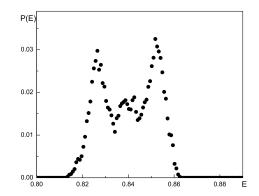


FIG. 5: (Color online) Bimodal histogram of energy P(E) for N = 5 tubes with L = 400, $\beta = 400$. The first-order transition happens at $U_c = 0.7235$.

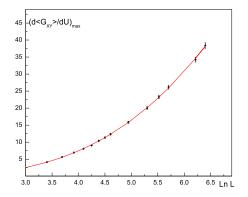


FIG. 6: (Color online) The maximum value of $d\langle G_{XY} \rangle/dU$ versus $\ln L$ for the case of zero interlayer tunneling, $N = 4, \ K(\hat{z}) = \infty$. The solid red line is the fit by the finite size scaling ansatz for the BKT-transition: $d\langle G_{XY} \rangle/dU = A \ln^3(L/L_o), \ A = 0.205, \ L_o = 1.98.$

undergo quantum roughening transition with the tuning parameter being the interaction strength V_d . The transition is, practically, insensitive to the interaction range.

The Monte Carlo simulations at finite densities n < 1 (incommensurate with the lattice along the tubes) in each layer have been conducted in the discrete-time *J*-current-type formulation [22] of the Hamiltonian (2) [10]. For the purpose of analyzing the universality of the transition this approach turns out to be much more efficient than the *ab initio* one. Here we will be using the model where the interlayer tunneling is allowed. The actual dipole-dipole interaction will be replaced by onsite attraction between neighboring layers, with the intra-layer dipole-dipole repulsion ignored. This approximation becomes essentially exact when n << 1: while the inter-layer attraction is not affected, the intra-layer dipole-dipole repulsion between atoms scales as $\sim n^3 \rightarrow 0$ in 1d and, thus, becomes irrelevant. The corresponding space-time action, then, becomes

$$H_J = \sum_b \left[\frac{K(\hat{b})(\vec{J_b})^2}{2} + \frac{U(\hat{b})(\nabla_z \vec{J_b})^2}{2} - \mu J_b^{(\hat{\tau})} \right],\tag{22}$$

where \vec{J}_b is the integer bond current obeying Kirchhoff's conservation law [22]. In some sense, these conserved currents represent world-lines of particles in imaginary discrete space-time, with H_J being the action in Feynman's path integral. The summation in (22) is performed over all space-time bonds b(coming out from a space-time site (x, τ, z) either along $\pm \hat{x}$ or along imaginary time $\pm \hat{\tau}$ or along $\pm \hat{z}$ directions); $\nabla_z \vec{J}_b \equiv \vec{J}_b(x, \tau, z+1) - \vec{J}_b(x, \tau, z)$; μ denotes chemical potential. [Here we tuned μ to have 1/2 filling of bosons per site in each tube]. Periodic boundary conditions along space $0 < x < L - 1, 0 \leq$ $z \leq N - 1$ and along imaginary time $0 \leq \tau \leq \beta$, with $\beta = L$, where $L = 2, 3, \ldots$, have been used. The coefficients K, U can be related to $t_{z,z'}$ and $V_{xz;x'z'}$ from Eq.(2): $K(\hat{z}) \approx 1/t_{\perp}, K(\hat{x}) = K(\hat{\tau}) \approx 1/t_{\parallel},$ $U \approx V_d$. The case $K(\hat{z}) = \infty$ corresponds to zero inter-layer tunneling (studied in Ref.[10]). Here we will focus on $K(\hat{z}) = K(\hat{\tau}) = K(\hat{\tau})$ situation as the one which naturally represents the whole universality class.

It is worth emphasizing that the inter-layer attraction between two particles (in neigboring tubes) located, respectively, at the space-time points (x, z, τ) and $(x, z \pm 1, \tau)$ is described by the terms $\sim -U\vec{J}(x, z, \tau)\vec{J}(x, z \pm 1, \tau)$. Accordingly, when these two particles form a bound state, their world-lines stay close to each other to gain the binding energy $\sim U$. Similarly, a chain of several particles is represented by a bundle of several world-lines forming a membrane in the space-time.

The action (22) can be viewed as a coarse grained dual representation of the Hamiltonian (2). While being not precise for quantifying finite energy (non-universal) properties of the system, the J-current model [22] belongs to the same universality class as the original model (2). Thus, for the purpose of this work and for sake of numerical practicality, it will be sufficient to study the model (22). We also note that, while being formally defined on the lattice, the model (2) and its dual formulation (22) account well for the continuous space-time situations at low energies as long as the filling factor n remains incommensurate with the lattice. Long-range intra-layer repulsion may complicate the situation by inducing crystalization at, say, n = 0.5 and, thus, shifting the CSF phase to lower densities. Such feature, however, does not affect the universality of the N-SF to CSF transition, and, in order to establish it in a most efficient way we simply turn off the intra-layer repulsion and study the case n = 0.5.

Monte-Carlo simulations of the model (22) have been performed within the Worm Algorithm approach [23]. Green's function in imaginary time (as well as the density matrix (20)) is given by the statistics $D_N(\{x_m, \tau_m, z_m\}; \{x'_m, \tau'_m, z'_m\})$ of "sources" and "sinks" of the bond currents located, respectively, at $(x_m, \tau_m, z_m), m = 1, 2, ..., N$, and $(x'_m, \tau'_m, z'_m), m = 1, 2, ..., N$, lattice points. In order to insure the condition $|R'_{cm} - x'_m| \leq \xi_0$, while $(x_m, \tau_m, z_m), m = 1, 2, ..., N$, are free to take any value, we have convoluted $D_N(\{x_m, \tau_m, z_m\}; \{x'_m, \tau'_m, z'_m\})$ with $P = \exp(-\sum_{m,n}[|x'_m - x'_n| + |\tau'_m - \tau'_n|]/\xi_0)$ as $D_N(\{x_m, \tau_m, z_m\}; R'_{cm}) = \int Dx' D\tau' Dz' D_N P\delta(R'_{cm} - \sum_m x'_m/N)$, and, accordingly have evaluated the means of the normalized gyration radius $\langle G_N \rangle$ and of the center of mass distance $\langle |R_{cm} - R'_{cm}| \rangle$ where $\langle ... \rangle \equiv \tilde{Z}^{-1} \int Dx D\tau Dz dR'_{cm} ... D_N, \quad \tilde{Z} = \int Dx D\tau Dz dR'_{cm} D_N.$

For sake of numerical efficiency we have symmetrized the model (22) by choosing $U(\hat{b})$ independent of the type of a bond, that is, $U(\hat{b}) = U$. The CSF phase has been identified by the condition $\langle |R_{cm} - R'_{cm}| \rangle / L = const$ and $\langle G_N \rangle \sim o(L^{-2})$ for $U > U_c$, where U_c corresponds to the QCP. In the SF phase (that is, $U < U_c$), while the first condition remained, practically, unchanged, $\langle G_N \rangle \approx 1$ with high accuracy. The criticality of the SF-CSF transition has been analyzed through evaluating the divergent behavior of $d\langle G_N \rangle / dU$ in the vicinity of $U = U_c$.

C. Finite size scaling of the gyration radius

As discussed above, $d\langle G_N \rangle / dU$ exhibits singularity in the limit $L \to \infty$. The change from $\langle G_N \rangle \approx 1$ to $\langle G_N \rangle \approx 0$ occurs in a narrow range $\delta U = |U - U_c|$ around the QCP $U_c \sim 1$. Such a behavior is clearly seen in Fig. 2: the range of the transition δU narrows as L increases.

This range is controlled by the diverging correlation length $\xi(U) \sim |U - U_c|^{-\nu}, \nu > 0$. According to the finite size scaling approach, $\langle G_N \rangle$ can be represented as some regular function $F(y), y = L/\xi(U)$ varying from F(y=0) = 1 to $F(y=\infty) = 0$ over the range $y \sim 1$. Thus, $d\langle G_N \rangle/dU \approx F'y/\delta U \sim L^{1/\nu}$. Loosely speaking, one can view this relation as $d\langle G_N \rangle/dU \approx 1/\delta U, \ \delta U \approx L^{-1/\nu} \to 0$.

We have evaluated this derivative numerically by Monte Carlo [23] and constructed the graphs $d\langle G_N \rangle/dU$ versus $\langle G_N \rangle$ by scanning over U around the critical point U_c for sizes $L = \beta = 10, 20, ...300$. These graphs turn out to be self-similar so that $d\langle G_N \rangle/dU$ for all sizes > 10 collapsed on a single master curve by simple rescaling of $d\langle G_N \rangle/dU$ for size L_1 to another size L_2 as $d\langle G_N \rangle/dU \rightarrow \lambda(L)d\langle G_N \rangle/dU$. Then, the rescaling coefficient λ , which represents the inverse width δU as $\lambda \propto 1/\delta U$, has been plotted in the log-log L axes in order to determine the critical exponent ν . The results of this procedure are presented on Figs. 3,4 for the case N = 3. The same procedure has been used in the cases N = 2, 4 as well. The found exponents are: $\nu = 0.972\pm0.02$ for $N = 2, \nu = 0.835\pm0.015$ for $N = 3, \nu = 0.735\pm0.015$ for N = 4. [The errors include statistical errors as well as the systematic errors due to the subleading contributions]. We note that the value of ν for N = 2 is consistent with the d = 2 Ising (or q = 2 Potts) universality. We also note that the values of ν for N = 3 and N = 4 are consistent with the corresponding ones $\nu = 0.837$ and $\nu = 0.756$ obtained by the Renormalization Group calculations for the q = 3, 4 2d Potts model [24].

For N > 4, the transition was found to be of first order. It has been detected by the bimodality of energy histogram, Fig. 5. While for N = 5 such bimodality develops on sizes $L \ge 400$, $\beta = L$, for N = 8 it is already well developed at L = 160, $\beta = L$.

The finite size analysis has been applied to the case of zero inter-layer tunneling as well, when the transition is expected to be in the BKT universality. That is, $\xi \sim \exp(...|U - Uc|^{-1/2})$. The variation of the gyration radius $\langle G_{XY} \rangle$ in this case can also be represented by some regular function F(y) characterized by the range $y \sim 1$ with $y = L/\xi$. Thus, $d\langle G_{XY} \rangle/dU \approx F'y \sim (\delta U)^{-3/2} \sim (\ln(L/L_o))^3$ (where L_o stands for some microscopic scale) at its maximum. The maximum value of this derivative has been plotted

as a function of L = 30, ..., 600 in Fig.6. As can be seen the fit of the data is consistent with the $\ln^{31} L$ dependence with high accuracy.

V. SUMMARY AND DISCUSSION

As shown above, the Majorana fermions description of the Ising-type transition to CSF state in the twochain system is consistent with the numerical evaluation of the correlation length exponent $\nu = 0.972\pm0.02$ (versus its exact value $\nu = 1$). The quantum transitions in the cases N = 3, 4 are characterized by enlarged emerging symmetries: Z₃ for N = 3 and Z₄ for N = 4. The predicted values $\nu = 5/6 \approx 0.833$, N = 3, and $\nu = 3/4 = 0.75$, N = 4, are matched well by the corresponding numerical ones $\nu = 0.835 \pm 0.015$ for N = 3 and $\nu = 0.735 \pm 0.015$ for N = 4. The symmetry enlargement occurs despite the short-range nature of the tunneling between the layers. In other words, the critical behavior proceeds as though the tunneling between all layers is the same. Such feature — identical interaction between all elements — is typical for the standard Potts model [11] and should be contrasted with the p-clock model.

The detection of the CSF order as well as the criticality to SF state can be based on measuring field-correlators. In the case of the N-layered structures supporting indirect excitons [5] this means analyzing the excitonic emission of light. Indeed, as we mentioned in the Introduction, such emission is electric-dipole active. Thus, the electric field from zth layer in the far zone at point \vec{r} is $\vec{E}(\vec{r}) \sim \int dx \exp(ik_x x)\psi(z,x)$, where \vec{k} is the wavevector of the light emitted in a given direction \vec{k}/k from the excitonic sample to the point \vec{r} and $\psi(z,x)$ stands for the excitonic field. Thus, in the CSF phase where $\langle \psi^{\dagger}(z,x)\psi(z,0)\rangle$ is short ranged (with respect to x), the emission of light will be essentially the same as from a thermal source, that is, incoherent and isotropic. Conversely, emergence of the SF order will be characterized by narrowing of the emission. Meanwhile the amplitude of emitting N-photons is determined by the relation $\sim E(r_1)...E(r_N) \sim \psi(1,x)...\psi(N,x) \sim \Psi_N$, where Ψ_N , Eq.(1), carries the information about the CSF phase. Thus, the N-photon emission correlated measurements can reveal the CSF order. We will consider specific proposals for detecting the CSF order as well as the discussed criticality in greater detail elsewhere.

When this work was prepared for publication we learned about the preprint by Lecheminant and Nonne [25] which results have a substantial overlap with ours.

VI. ACKNOWLEDGEMENTS

We are thankful to Philippe Lecheminant for useful comments. ABK was supported by the National Science Foundation under Grant No.PHY1005527 and by a grant of computer time from the CUNY HPCC under NSF Grants CNS-0855217 and CNS - 0958379. AMT acknowledges a support from US DOE under contract number DE-AC02-98 CH10886.

- [1] F. Wilczek, Nature Physics 5, 614 (2009).
- [2] X.-L. Qi and S.-C. Zhang, Rev. Mod. Phys. 83, 1057(2011).
- [3] K. -K. Ni, S. Ospelkaus, M. H. G. de Miranda, A. Pe'er, B. Neyenhuis, J. J. Zirbel, S. Kotochigova, P. S. Julienne, D. S. Jin, J. Ye, *Science* **322**, 231 (2008); S. Ospelkaus, A. Pe'er, K. -K. Ni, J. J. Zirbel, B. Neyenhuis, S. Kotochigova, P. S. Julienne, J. Ye, D. S. Jin, *Nat. Phys.* **4**, 622 (2008) J. G. Danzl, M. J. Mark, E. Haller, M. Gustavsson, R. Hart, J. Aldegunde, J. M. Hutson, H.-C. Nägerl, *Nat. Phys.* **6**, 265 (2010).
- [4] B. Capogrosso-Sansone and A.B. Kuklov, arXiv:1101.1901 (version 1).
- [5] Yu.E.Lozovik, V.I.Yudson, JETP 44,389(1976).
- [6] D-W. Wang, M. Lukin, E. Demler, Phys. Rev. Lett. 97, 180413 (2006).
- [7] M. A. Baranov, A. Micheli, S. Ronen, and P. Zoller, Phys. Rev. A 83, 043602 (2011); A. Pikovski, M. Klawunn, G.V. Shlyapnikov, and L. Santos, Phys. Rev. Lett. 105, 215302 (2010); N. T. Zinner, B. Wunsch, D. Pekker, and D.-W. Wang, Phys. Rev. A 85, 013603 (2012).
- [8] A. Potter, E. Berg, D-W. Wang, B. I. Halperin, E. Demler, Phys. Rev. Lett. 105, 220406 (2010);

- [9] M. Klawunn, J. Duhme, L. Santos, Phys. Rev. A 81, 013604 (2010).
- [10] B. Capogrosso-Sansone and A.B. Kuklov, J. Low Temp. Phys., 165, 213 (2011); arXiv:1101.1901.
- [11] Y. Wu, Rev. Mod. Phys. 54, 235 (1982).
- [12] M. W. J. Romans, R. A. Duine, S. Sachdev, and H. T. C. Stoof, Phys. Rev. Lett. 93, 020405 (2004).
- [13] H.J. Schulz, Phys. Rev. B 53, R2959 (1996); Phys. Rev. B 59, R2471 (1999).
- [14] A. M. Tsvelik, Quantum Field Theory in Condensed Matter Physics, Cambridge University Press, Cambridge 1995; A.O. Gogolin, A.A. Nersesyan, A.M. Tsvelik, Bosonization and Strongly Correlated Systems, Cambridge University Press, Cambridge 1998.
- [15] A. M. Tsvelik, Phys. Rev. B 83, 104405 (2011).
- [16] Y. Atzmon, E. Shimshoni, Phys. Rev. B83, 220518 (R) (2011).
- [17] P. Di Francesco, P. Mathieu, D. Sénéchal, Conformal Field Theory (Springer, Berlin, 1997).
- [18] S. G. Naculich and H. J. Schnitzer, Phys. Lett. B244, 235 (1990).
- [19] D. Gepner and Z. Qui, Nucl. Phys. B285, 423 (1987).
- [20] A. B. Zamolodchikov and V. A. Fateev, Sov. Phys. JETP 62, 215 (1985).
- [21] Using D_N instead of D_1 for detecting the criticality has purely numerical advantage the algorithm turns out to be much more efficient.
- [22] M. Wallin, Erik S. Sörensen, S. M. Girvin, and A. P. Young Phys. Rev. B 49, 12115 (1994).
- [23] N.V. Prokof'ev & B.V. Svistunov, Phys. Rev. Lett. 87, 160601 (2001).
- [24] C. Dasgupta, Phys. Rev. B 15, 3460 (1977).
- [25] P. Lecheminant and E. Nonne, cond-mat/arXiv:1202.6541