Stability of the scale parameter: Hu-Sawicki model

Jaakko Vainio and Iiro Vilja

Department of Physics, University of Turku, FIN-20014, Finland

E-mail: jaakko.vainio@utu.fi, vilja@utu.fi

PACS numbers: 04.50.Kd

Abstract. The evolution of the scale parameter in the Hu-Sawicki model is examined. We search the parameter are for instabilities. It turns out the parameter area of physically meaningful evolution is non-existent. For greater stability a stabilising term such as R^2 should be added. With the addition, the area mainly coincides with phantom models. We also find that the evolution of the scale parameter can be examined through a linear expansion and not only in the Hu-Sawicki case. The oscillatory behaviour found in the evolution raises questions of the physicality of the model. The behaviour can also cause current observations of the Hubble parameter to be misleading.

1. Introduction

The discovery of accelerating expansion of the universe has been one of the most intriguing findings in physics in the last decades. The supernova observations [1, 2] have had profound impact on cosmology, as their consequence, the notion of accelerating expansion of the universe, did not fit well into previous generally accepted cosmological model. Apart from the supernova observations, additional evidence for the acceleration can be found in cosmic microwave background (CMB) [3], largescale structures [4] and baryon anisotropic oscillations [5]. In general the source of the acceleration is commonly referred to as dark energy, and the observations together also indicate that our universe is nearly flat. The amount of data relevant of cosmology is ever-increasing and it has been said that we are living the golden age of cosmology.

The new insight requires at least some modifications to the cosmological model. The most conservative way to explain the expansion with General Relativity is to use the cosmological constant. The concept was introduced by Einstein to allow steady state universe [6], but the modern version, the Λ CDM model, includes cold dark matter and the cosmological constant [7]. However, if the cosmological constant originates from vacuum energy it's value should be far greater than anything observed [8].

The interests have also shifted into other, more fundamentally novel openings like quintessence [9], loop quantum gravity [10] and theories including torsion [11]. A widely studied possibility is also the modified theories of gravity, where the Einstein-Hilbert -action is replaced by some more general invariant. While many of the these modified theories of gravity (*e.g.* [12, 13]) had been looked into in the early days of cosmology, the observations of those days did not back these theories and they were quickly discarded. Today these possible modifications of general relativity are reconsidered.

The modifications to general relativity can be roughly divided into two categories. The energy momentum tensor $T_{\mu\nu}$ in the Einstein equation contains the information on the matter content including the possible cosmological constant. The rest of the equation result from the geometrical form of the theory. Modifications can be made in either of these. Changes in the matter content often involve particles which have not yet been observed. On the other hand, changing the geometrical would mean deviating from the simplicity of Einsteinian relativity.

One of the simplest modifications is altering the Einstein-Hilbert action: as in general relativity the action is linear in curvature R, we now allow it to be a free function of R. This type modification leads to so called f(R) theories of gravity [14, 15]. These theories are interesting as they enable us to explain the accelerated expansion without introducing types of matter not found by observations. First of these theories was introduced in [16], but later on some stability issues were found in that model [17, 18]. However, more sophisticated and acceptable versions have been studied extensively after that (see *e.g.* the reviews in [19, 20]).

The stability analysis is often accomplished with perturbation analysis in the direction of the curvature R. The most notably being the Dolgov-Kawasaki instability [17]. However, it is also possible to examine the degrees of freedom as is done in [21]. In stability analysis both the cosmological scale and the solar scale are important. There have been several studies into f(R) models in the spherically symmetric solar system (e.g. [22]).

By modelling the gravitation with f(R) theories one discards the assumption that the equations of motion are second order differential equations \ddagger . It can, however, be shown that f(R) theories are equivalent to a class of scalar tensor theories [24] where ordinary Einsteinian gravity is coupled to extraordinary scalar matter. These theories also prove to be equivalent to certain Palatini theories [25]. Therefore, we can choose to use the formalism best suited for the task at hand. In the present paper we follow the conventional metric formalism.

The paper is organised as follows. In section 2 we look into the Einstein equations of f(R) models and especially the Hu-Sawicki model. These are needed in the following numerical stability analysis in section 3. We further discuss the results in section 4.

2. The f(R) model

For the stability analysis we need the equation of motion for the scale parameter, *i.e.* the Einstein equations. These are commonly known but we review them briefly. We start out by examining an homogeneous and isotropic universe with the flat Friedman-Robertson-Walker (FRW) metric

$$g_{\mu\nu} = \text{diag}(1, -a(t)^2, -a(t)^2 r^2, -a(t)^2 r^2 \sin^2 \theta).$$
(1)

In the case of metric gravity theory (e.g. [26]) this implies that the Ricci curvature scalar and the perfect fluid energy momentum tensor are given by

$$R = -6\frac{\dot{a}^2 + a\ddot{a}}{a^2} \tag{2}$$

$$T_{\mu\nu} = (\rho - p)u_{\mu}u_{\nu} - \rho g_{\mu\nu}, \qquad (3)$$

where $u_{\mu} = (1, 0, 0, 0)$ defines the rest frame of the matter fluid. We use the dot to denote derivatives with respect to coordinate time t. Here $\rho(t)$ and stands p(t) for the homogeneous matter density and the pressure connected by an equation of state $p = p(\rho)$ and constrained via continuity equation $\frac{d}{dt} (R^3(\rho + p)) = R^3 \dot{p}$.

‡ See e.g. [23] for the reasoning.

In place of the standard Einstein-Hilbert action we use a more general curvature scalar dependent action, which reads as

$$S = \int \frac{1}{2\kappa} \sqrt{-g} \left(R + f(R) \right) + S_m, \tag{4}$$

where $\kappa = 1/(8\pi G)$ is a constant and g is the determinant of the metric. The term S_m represents matter fields corresponding energy-momentum tensor given above. Through standard methods (*e.g.* [25]) we obtain the following equations of motion

$$G_{\mu\nu} + f'(R)R_{\mu\nu} - \left(f(R)/2 - \Box f'(R)\right)g_{\mu\nu} - \nabla_{\mu}\nabla_{\nu}f'(R) = \kappa T_{\mu\nu},$$
(5)

where $G_{\mu\nu} = R_{\mu\nu} - \frac{1}{2}Rg_{\mu\nu}$ stands for the Einstein tensor.

Only two of these Einstein equations are linearly independent and the lowest order differential equation the time-time component. The other independent equation is derivable from this equation together with equation of continuity. We write the equation in terms of the Hubble parameter $H = \frac{\dot{a}(t)}{a(t)}$ for dust-like matter as

$$f(R) + 6H\left(af'(R)H' + H(f'(R) - 1 + 6a^2(H')^2 f''(R)) + 6aH^2 f''(R)(5H' + aH'')\right) = -\frac{2\kappa\rho_0}{a^3} + \frac{6}{(6)} + \frac{6}{(6)}$$

where $\rho = \rho_0/R^3$. The curvature R can be written in terms of the Hubble parameter as $R = -12H^2 - 6aH'$. It should be noted that the prime in H' stands for the first derivative in the scale parameter. By writing the time derivatives the equation would simplify a bit but for the purposes of the analysis, this one is more useful.

The solar system observations demand that at low red shift the theory closely resembles GR (e.g. [27],[28]). Several of the proposed f(R) models have had trouble with solar system tests (see e.g. [29]). At high red shift the deviations should become apparent. As there are some problems with the physical meaning of the cosmological constant, a model which produces accelerated expansion without the cosmological constant would be interesting. The Hu-Sawicki class of f(R) models is designed for this purpose [30]. It can also be used to probe what kind of alternate evolution scenarios we can reach without violating solar system tests and cosmological observations. For the function f(R) we use

$$f(R) = m^2 \frac{c_1 (-R/m^2)^n}{c_2 (-R/m^2)^n + 1} - c_3 R^2.$$
(7)

We use a different sign conventions to [30]. The term $-c_3R^2$ is not present in the original Hu-Sawicki model. It is included to increase stability as discussed later. Here c_1, c_2, c_3, n and m are arbitrary constants. However, if we rewrite f(R) in the equivalent form of

$$f(R) = m^2 \frac{c_1}{c_2} \left(1 - \frac{1}{c_2 (-R/m^2)^n + 1} \right) - c_3 R^2,$$
(8)

it is evident that the ratio of the constants c_1 and c_2 is related to the ratio of the cosmological constant and CDM matter density. In order to match the expansion history with the Λ CDM, we require $\frac{c_1}{c_2} \simeq 6 \frac{\Omega_{\Lambda}}{\Omega_m}$ [30]. It has been shown that this type of term increases stability in f(R) models [31]. As the model is designed to mimic the behaviour of Λ CDM the remaining free constants n and c_2 determine the closeness of resemblance. By adjusting these parameters we can find an arbitrarily close fit to Λ CDM evolution. The dimensional constant m is included for convenience and it is completely arbitrary as it scales c_1 and c_2 . It should also be noted that the sign of the f(R) has to be such that f''(R) < 0. The direction of the inequality depends on the sign conventions. This constraint is in place to avoid the Dolgov-Kawasaki instability [17].

3. Late time cosmological stability

We examine the evolution of the scale parameter as a function of coordinate time. The interest lies in abnormal behaviour. Any initial parameters leading to singular behaviour or high frequency oscillations can be discarded as nonphysical. The evolution can be defined by the initial values of the Hubble parameter and the deceleration parameter. The remaining parameter area can then be cross-checked against the observations. As the Hu-Sawicki model is constructed to resemble the phenomenology of the Λ CDM models we expect to see asymptotically de Sitter-like behaviour.

The scale parameter is numerically solved from the time-time component of the Einstein equation (2). We use Mathematica to examine the evolution of the universe to distant future *i.e.* 10^2 Hubble time. It would also be possible to examine the evolution in the negative time direction to test against the early universe observations. As we are interested in the relation to observations we scan the parameter space of the current values q_0 and H_0 .

In order to solve the scale parameter the constants have to be fixed. The two constants c_1 and c_2 are chosen to represent the current best estimate of the mass distribution [30]. This also gives the value for ρ_0 . The subscript $_0$ refers to the present time, t = 0. The constant m is chosen so that the κ in the action (7) vanishes.

We set the following values for the constants

$$m^2 = 6 \frac{\kappa \rho_0}{3a_0^3}, \ \rho_0 = 0.24 \frac{3H_0^2}{\kappa}, \ c_2 = 100.$$
 (9)

here m^2 and c_2 are arbitrary parameters whose values we fix for convenience. The parameter c_2 relates to the speed with which the model approaches the high curvature limit. However, the phenomenal effects are limited. The current matter density is presented by ρ_0 . The last constant c_3 , coupling to R^2 , we discuss later.

To numerically solve the Hubble parameter H we need some initial values. The equations of motion in question are of the second order so we need two initial values. We can make use of the constraints on the deceleration parameter and therefore we write \ddot{a} as a function of the deceleration parameter and choose $a_0 = 1$ to obtain

$$q = -\frac{\ddot{a}a}{\dot{a}^2} \Rightarrow H' = H_0(q_0 - 1).$$
 (10)

By fixing the model parameter n we can now examine the stability of the evolution of the Hubble parameter as a function of H_0 and q_0 . With these constants the equations of motion can be numerically solved for the time evolution of the scale parameter.

First we set the coupling for R^2 and c_3 to zero in the equation (7). It turns out that the evolution is singular in the whole parameter area. The scale parameter would experience extreme oscillations, which can be deemed non physical. Therefore, the model must be stabilised in some way to allow any physical solutions. For this reason we use the R^2 for stabilisation.

It has been found [32] that models with somewhat higher n experience an evolution better suited to the observations. Therefore, to avoid stability issues we should have at least $n \ge 5$. By setting n = 10 we find that the deceleration parameter should be close to or less than unity in order to have stable evolution for the scale parameter in figure 1.

Here we have used a relatively weak coupling $c_3 = 10^{-7}$ to the stabilising R^2 term. The examined parameter space divides roughly into three regions with differing behaviour. The darker region on the right side of the image oscillates to an unphysical extent. The main region of stability is found for q < -1 which corresponds to phantom energy [33]. The observational evidence does not strongly support these low values for deceleration. The stable region is rather narrow, if the lower cases are to be excluded. Most models have the deceleration parameter in the range of $-0.6 > q_0 > -0.9$ [34, 35]. A further parameter area of instability is found after weakening the coupling to the R^2 term. The best estimates for the Hubble parameter are around $H_0 \simeq 70 \frac{km/s}{Mpc}$ [36].

The rapid change in the scale parameter is to be discussed even in accepted parameter area. We find strongly damped oscillations after which the evolution is far more docile. The high value of H' raises some questions of the physicality. Upon examination of the H plot we see a clear change in the stabilisation behaviour. As the coupling for R^2 grows weaker a new region of instability is revealed. In figure 2 we have set $c_3 = 3 \times 10^{-9}$.

We can carry out the analysis also on the high curvature limit of $\lim_{R\to\infty}$. In

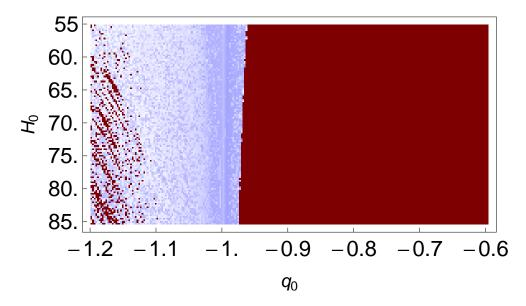


Figure 1. Stability of the scale parameter evolution, n = 10, $c_3 = 10^{-7}$. Dark (red) colours depicts unphysical evolution with strong oscillations. The lighter (blue) colours correspond to acceptable evolution - darker shades of blue represent weaker oscillations. The main stability region is found around $q_0 = -1$. Further stability regions are found beyond the phantom divide.

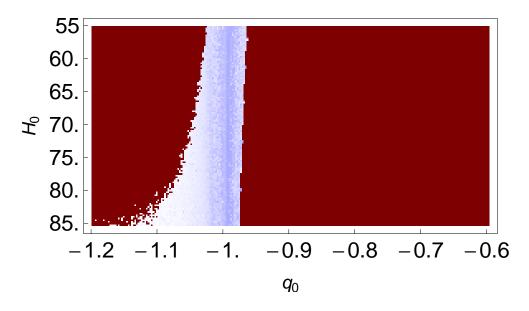


Figure 2. Stability of the scale parameter evolution, n = 10, $c_3 = 3 \times 10^{-9}$. Dark (red) colours depicts unphysical evolution with strong oscillations. The lighter (blue) colours correspond to acceptable evolution - darker shades of blue represent weaker oscillations. A new instability region is revealed at low deceleration parameter values as the the coupling to the R^2 is weakened.

this case the form of the theory would be [30]

$$\lim_{m/R \to 0} f(R) \approx \frac{c_1}{c_2} m^2 - \frac{c_1}{c_2^2} m^2 \left(\frac{m^2}{R}\right)^n.$$
(11)

The behaviour described above does not change, however.

The equation (7) can be solved for an asymptotic solution. At the de Sitter limit, $H' \rightarrow 0$ we have

$$-R + f'(R)R - 2f(R) = 0 , \ R = -12H^2$$
(12)

We find a constant R solution at the limit. This does not seem to be an attractive solution as can be found by calculating the evolution of H in figure 3. The evolution evolution oscillates around what seems to be a constant H solution. This value is dependent on the initial values H_0 and q_0 . However, as the oscillations dampen and the affine part starts to dominate, the evolution is toward the asymptotic de Sitter solution. It should be noted that adding or removing the R^2 term has no effect here. Figure 3 depicts a phantom case but the behaviour is similar to non phatom cases. As there is no explicit cosmological constant present, R = 0 is also a solution. The Hu-Sawicki model does introduce an effective cosmological constant to emulate the Λ CDM behaviour.

The evolution of the Hubble parameter can be examined at late times with a linear expansion for reasons behind the oscillations. We start with general characteristics that apply to general f(R) models. By setting $H = H_c + h(a)$ in (6) with an arbitrary constant H_c we notice that the equation is of the form suitable for the Frobenius method. We leave out the quickly dampened matter term. The homogeneous equation is

$$\frac{R_c}{4}af''(R_c)\Big[4h'(a) + ah''(a)\Big] + \Big[1 + f'(R_c) - R_c f''(R_c)\Big]h(a) = 0$$
(13)

with $R_c = -12H_c^2$ being the curvature with constant *H*. The inhomogeneous part is left side of equation (12).

Solving the indicial polynomial reveals complex roots which explain the oscillations found in figure 3. The roots are of the form

$$s = -\frac{3}{2} \pm \frac{\sqrt{f''(R_c)\left(4 + 4f'(R_c) + 75H_c^2 f''(R_c)\right)}}{2\sqrt{3}H_c f''(R_c)}$$
(14)

The period of the oscillations is increasing. This use of the linear expansion is not limited to the Hu-Sawicki model but can be applied to general f(R) models. The homogeneous linear expansion is relevant as long as the correction term $-12H_c(1 + f'(-12H_c^2) + 12H_c^2f''(-12H_c^2))$ remains much larger than the affine driving term $f(R_c) + \frac{R_c}{2}(1 - f'(R_c)).$

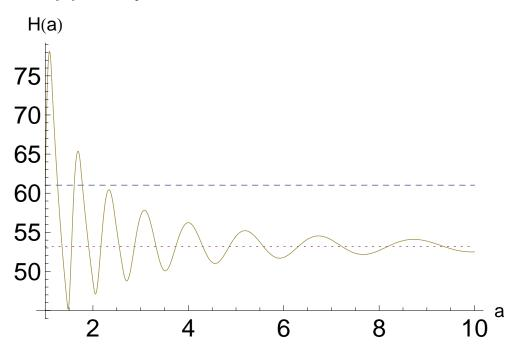


Figure 3. The scale parameter (solid line) experiences oscillating evolution. As the oscillations dampen, the scale appears to find a constant value (dotted). However, the behaviour is only temporary and the true asymptotic de Sitter solution is shown dashed. The initial value is the solution of (12), n = 10, $c_3 = 10^{-7}$, $q_0 = -1.1$.

As the oscillations dampen, the evolution starts to evolve toward the de Sitter solution. This behaviour masks the true evolution of the Hubble parameter. This mechanism might mask relatively stable observations of the parameter in recent times as the asymptotic value. However, the behaviour would change again in later times.

The measure of instability used here is the difference of the scale parameter on each step in the numerical integration routine. We have tried several substitutions to rule out instability caused by our numerical methods. With step sizes nearing the precision, the evolution experiences a singularity-like behaviour. A viable model might experience exponential growth but should not reach a singularity, at the very least not in any foreseeable future.

It is possible to examine the behaviour of the scale parameter in the past too. Based on observations, we know that the scale should not be oscillatory or singular. Similar examinations can be targeted on both the scale and the Hubble parameter.

4. Discussion

We have examined the evolution of the Hubble parameter in the Hu-Sawicki model. The model experiences stability issues with all possible parameter values unless stabilised somehow. The addition of a R^2 term allows for some stability. Most of the acceptable parameter area is located at q < -1, which corresponds to phantom energy. Even though these models are not entirely ruled out, they experience problematic behaviour [37].

Even though our results do not explicitly rule out Hu-Sawicki models, the stability issues should be meticulously examined. Different methods of stabilisation apart from the R^2 can be also be considered for easing the stability problem. As the model parameter n is already found to be constrained and the initial values are found to be constrained the model seems to demand an amount of fine-tuning. The stability in the phantom area also merits further research.

The evolution of general f(R) models can be examined with the linear analysis. This can be used as an easy check for oscillatory or singular behaviour in different models. It is also interesting to note how the mechanism masks the Hubble constant to be converging to a solution other than the de Sitter one. Because of this the observations of the Hubble parameter can be somewhat misleading.

5. Acknowledgements

This project has been supported by the Magnus Ehrnroothin Säätiö foundation and the Varsinais-Suomen Kulttuurirahasto fund.

References

- Riess A G et al. (Supernova Search Team) 1998 Astron. J. 116 1009–1038 (Preprint astro-ph/ 9805201)
- [2] Perlmutter S et al. (Supernova Cosmology Project) 1999 Astrophys. J. 517 565–586 (Preprint astro-ph/9812133)
- [3] Spergel D N et al. (WMAP) 2003 Astrophys. J. Suppl. 148 175-194 (Preprint astro-ph/ 0302209)
- [4] Tegmark M, Strauss M A, Blanton M R, Abazajian K, Dodelson S, Sandvik H, Wang X, Weinberg D H, Zehavi I, Bahcall N A, Hoyle F, Schlegel D, Scoccimarro R, Vogeley M S, Berlind A, Budavari T, Connolly A, Eisenstein D J, Finkbeiner D, Frieman J A, Gunn J E, Hui L, Jain B, Johnston D, Kent S, Lin H, Nakajima R, Nichol R C, Ostriker J P, Pope A, Scranton R, Seljak U c v, Sheth R K, Stebbins A, Szalay A S, Szapudi I, Xu Y, Annis J, Brinkmann J, Burles S, Castander F J, Csabai I, Loveday J, Doi M, Fukugita M, Gillespie B, Hennessy G, Hogg D W, Ivezić i c v, Knapp G R, Lamb D Q, Lee B C, Lupton R H, McKay T A, Kunszt P, Munn J A, O'Connell L, Peoples J, Pier J R, Richmond M, Rockosi C, Schneider D P,

Stoughton C, Tucker D L, Vanden Berk D E, Yanny B and York D G 2004 *Phys. Rev. D* 69 103501

- [5] Eisenstein D J et al. (SDSS Collaboration) 2005 Astrophys. J. 633 560-574 press Release see also further information (Preprint astro-ph/0501171)
- [6] Einstein A 1952 The principle of relativity (New York, NY, USA: Dover Publications)
- [7] Peebles P and Ratra B 2003 Rev. Mod. Phys. 75 559-606 (Preprint astro-ph/0207347)
- [8] Adler R, Casey B and Jacob O 1995 Am. J. Phys. 63 620-626
- [9] Caldwell R, Dave R and Steinhardt P J 1998 Phys. Rev. Lett. 80 1582–1585 (Preprint astro-ph/ 9708069)
- [10] Ashtekar A and Lewandowski J 2004 Class. Quant. Grav. 21 R53 (Preprint arXiv:gr-qc/ 0404018)
- [11] Capozziello S, Cianci R, Stornaiolo C and Vignolo S 2007 Class. Quant. Grav. 24 6417-6430 (Preprint arXiv:gr-qc/70708.3038)
- [12] Nojiri S and Odintsov S D 2006 ECONF C0602061 06 (Preprint arXiv:hep-th/0601213)
- [13] Carroll S M et al. 2005 Phys. Rev. D71 063513 (Preprint astro-ph/0410031)
- [14] De Felice A and Tsujikawa S 2010 Living Rev. Rel. 13 3 (Preprint 1002.4928)
- [15] Sotiriou T P and Faraoni V 2010 Rev. Mod. Phys. 82 451-497 (Preprint 0805.1726)
- [16] Carroll S M, Duvvuri V, Trodden M and Turner M S 2004 Phys. Rev. D70 043528 (Preprint astro-ph/0306438)
- [17] Dolgov A D and Kawasaki M 2003 Phys. Lett. B573 1-4 (Preprint astro-ph/0307285)
- [18] Flanagan E E 2004 Phys. Rev. Lett. 92 071101 (Preprint astro-ph/0308111)
- [19] Sotiriou T P and Liberati S 2007 Annals Phys. 322 935–966 (Preprint arXiv:gr-qc/0604006)
- [20] Nojiri S and Odintsov S D 2003 Phys. Rev. D68 123512 (Preprint hep-th/0307288)
- [21] Multamaki T, Vainio J and Vilja I 2010 Phys. Rev. D81 064025 (Preprint 0910.5659)
- [22] Kainulainen K, Piilonen J, Reijonen V and Sunhede D 2007 Phys. Rev. D76 024020 (Preprint 0704.2729)
- [23] Misner C, Thorne K and Wheeler J 1973 Gravitation (San Francisco: W.H. Freeman and Company) ISBN 0-7167-0344-0
- [24] Chiba T 2003 Phys. Lett. **B575** 1–3 (Preprint astro-ph/0307338)
- [25] Sotiriou T P and Faraoni V 2008 (Preprint 0805.1726)
- [26] d'Inverno R 1992 Introducing Einstein's Relativity (Oxford, UK: Oxford University Press)
- [27] Will C M 2004 Pramana 63 731–740
- [28] Bertotti B, Iess L and Tortora P 2003 Nature 425 374
- [29] Erickcek A L, Smith T L and Kamionkowski M 2006 Phys. Rev. D74 121501 (Preprint astro-ph/0610483)
- [30] Hu W and Sawicki I 2007 Phys. Rev. D76 064004 (Preprint 0705.1158)
- [31] Bamba K, Nojiri S and Odintsov S D 2011 (Preprint 1101.2820)
- [32] Arbuzova E and Dolgov A 2010 * Temporary entry * (Preprint 1012.1963)
- [33] Caldwell R R 2002 Phys. Lett. **B545** 23–29 (Preprint astro-ph/9908168)
- [34] John M V 2004 Astrophys.J. 614 1 (Preprint astro-ph/0406444)
- [35] Gong Y G and Wang A 2007 Phys. Rev. D75 043520 (Preprint astro-ph/0612196)
- [36] Komatsu E et al. (WMAP Collaboration) 2011 Astrophys. J. Suppl. 192 18 57 pages, 20 figures. Accepted for publication in ApJS. (v2) References added. The SZ section expanded with more analysis. The discrepancy between the KS and X-ray derived profiles has been resolved.
 (v3) New analysis of the SZ effect on individual clusters added (Section 7.3). The LCDM parameters have been updated using the latest recombination history code (RECFAST version 1.5) (Preprint 1001.4538)

[37] Perivolaropoulos L 2005 Phys.Rev. D71 063503 (Preprint astro-ph/0412308)