ATTEMPT TO A UNIFIED MODEL FOR THE GAMMA-RAY EMISSION OF SUPERNOVA REMNANTS

QIANG YUAN¹, SIMING LIU² AND XIAO-JUN BI¹

¹Key Laboratory of Particle Astrophysics, Institute of High Energy Physics, Chinese Academy of Sciences, Beijing 100049, China ²Key Laboratory of Dark Matter and Space Astronomy, Purple Mountain Observatory, Chinese Academy of Sciences, Nanjing 210008, China

Draft version August 29, 2018

ABSTRACT

Shocks of supernova remnants (SNRs) are important (and perhaps the dominant) agents for production of the Galactic cosmic rays. Recent γ -ray observations of several SNRs have made this case more compelling. However, these broadband high-energy measurements also reveal a variety of spectral shape demanding more comprehensive modeling of emissions from SNRs. According to the locally observed fluxes of cosmic ray protons and electrons, the electron-to-proton number ratio is known to be about 1%. Assuming such a ratio is universal for all SNRs and identical spectral shape for all kinds of accelerated particles, we propose a unified model that ascribes the distinct γ -ray spectra of different SNRs to variations of the medium density and the spectral difference between cosmic ray electrons and protons observed at Earth to transport effects. For low density environments, the γ -ray emission is inverse-Compton dominated. For high density environments like systems of high-energy particles interacting with molecular clouds, the γ -ray emission is π^0 -decay dominated. The model predicts a hadronic origin of γ -ray emission from very old remnants interacting mostly with molecular clouds and a leptonic origin for intermediate age remnants whose shocks propagate in a low density environment created by their progenitors via e.g., strong stellar winds. These results can be regarded as evidence in support of the SNR-origin of the Galactic cosmic rays.

Subject headings: radiation mechanism: non-thermal — gamma rays: ISM — ISM: supernova remnants — cosmic rays

1. INTRODUCTION

Nearly a century after the discovery of cosmic rays (CRs), their origin remains one of the biggest fundamental questions in the fields of high energy physics and astrophysics. It is widely believed that the supernova remnants (SNRs) are one of the most probable candidate sources of the Galactic CRs below the so-called "knee" (Bhat et al. 1985; Erlykin & Wolfendale 2001a,b,c, 2002a; Hillas 2005; Katz & Waxman 2008). However, there are currently no observations that can directly verify such a conjecture.

The multi-wavelength observations of SNRs, especially the high energy γ -rays from the ground-based atmospheric Cerenkov telescope arrays and space-based telescopes, provide powerful tools to probe the particle acceleration mechanism in SNRs (Enomoto et al. 2002; Aharonian et al. 2004; Uchiyama et al. 2007; Tian et al. 2007, 2008, 2010; Neronov & Semikoz 2012). However, whether the nature of these γ -ray emission from SNRs is predominantly hadronic or leptonic is still a matter of debate (e.g., Aharonian et al. 2006a; Berezhko & Völk 2006; Butt et al. 2008; Liu et al. 2008; Plaga 2008; Morlino et al. 2009; Fang et al. 2009; Fan et al. 2010; 2010; Zirakashvili & Aharonian Ellison et al. Berezhko & Völk 2010; Yuan et al. 2011a). That is to say, SNRs are known particle accelerators, but it is not clear whether they dominate the observed Galactic CR flux, especially for nuclei, on the Earth.

The observational γ -ray spectra of SNRs also show significant diversity. Recent Fermi observations of the young SNR RX J1713.7-3946 shows a very hard spectrum in GeV energy range, 1.50 ± 0.11 , which implies an

inverse-Compton (IC) origin of the γ -rays (Abdo et al. 2011, see Inoue et al. (2012) for an alternative explanation). On the other hand, for all of the SNRs interacting with molecular clouds (MCs), the GeV-TeV γ -ray spectra are generally very soft and seem to better agree with the π^0 -decay model, although the model of bremsstrahlung emission from electrons can not be ruled out (Abdo et al. 2010d, 2009, 2010e,b,a,c; Ajello et al. 2012; Giuliani et al. 2010). It is natural to ask whether there is a common understanding of these γ -ray signatures of the SNRs.

In this paper we illustrate that the locally observed CRs and the γ -ray emission of SNRs can be naturally understood in a unified picture. Assuming both the protons¹ and electrons are accelerated in SNRs and the SNRs are the dominant sources of Galactic CRs, one can derive the electron-to-proton ratio at the source based on the locally observed spectra of protons and electrons. Then the γ -ray emission of SNRs will depend primarily on the environmental gas density, and the observed diversity of γ -ray spectra of SNRs can be attributed to variations of this density.

2. ELECTRON-PROTON RATIO AT THE SOURCE

The observational flux of protons at \sim GeV is about two orders of magnitude higher than that of electrons, which implies the electron-proton ratio at the source should be of the order 1% since the energy loss of electrons is negligible in this low energy range. This result is well known (e.g., Cohen & Ramaty 1973; Apparao & Daniel

 $^{^1}$ The heavier nuclei which may play a similar but less important role than protons for $\gamma\text{-ray}$ emission are not discussed here.

1977; Levinson 1994; Erlykin & Wolfendale 2002b). In this section we derive the injection parameters of the Galactic CRs at the sources by reproducing the observed spectra on the Earth, considering the detailed propagation model.

After production at sources, charged energetic particles propagate diffusively in the random magnetic field of the Galaxy. The overall convection and reacceleration due to scattering with the random magnetohydrodynamic waves may also change the distribution function of CR particles. Furthermore, the interactions between the CRs and the gas, interstellar radiation field, and magnetic field, will lead to fragmentation, catastrophic or continuous energy losses of these particles. The transport of CRs from the sources to the Earth is generally complex (Butt et al. 2008, see Strong et al. (2007) for a recent review of the CR propagation).

In this work we limit our study to CR protons and electrons only. We adopt the GALPROP code² (Strong & Moskalenko 1998; Moskalenko & Strong 1998) version v50p to calculate the propagation of the CRs. The diffusion-reacceleration frame, without convection, is assumed. The main propagation parameters are $D_0 = 6.59 \times 10^{28} \text{ cm}^2\text{s}^{-1}$, $\delta = 0.30$, $v_A = 39.2 \text{ km s}^{-1}$ and $z_h = 3.9 \text{ kpc}$, which are derived through the fit to the B/C, $^{10}\text{Be}/^{9}\text{Be}$, Carbon and Oxygen data (Trotta et al. 2011). The spatial distribution of the CR sources in the cylindrical coordinates is

$$f(R,z) \propto \left(\frac{R}{R_{\odot}}\right)^{\alpha} \exp\left[-\frac{\beta(R-R_{\odot})}{R_{\odot}}\right] \exp\left(-\frac{|z|}{z_{s}}\right),$$
 (1)

where axis symmetry has been assumed and $R_{\odot}=8.5$ kpc is the distance of solar system from the Galactic center, $z_s\approx 0.2$ kpc is the scale height of the source distribution, a=1.25 and b=3.56. Such a source function is similar to the SNR spatial distribution but tuned based on the Fermi observations of diffusive Galactic γ -rays (Trotta et al. 2011).

The injection spectral shape as a function of momentum p (or rigidity) is assumed to be a broken power-law function

$$q(p) \propto \begin{cases} p^{-\alpha_1}, & p < p_{\rm br}, \\ p^{-\alpha_2}, & p \ge p_{\rm br}, \end{cases}$$
 (2)

which is identical for both electrons and protons³. The ratio of the normalization between electrons and protons, usually called K_{ep} , is taken as a free parameter. The broken power-law injection spectrum is required to fit the observed CR data (Strong et al. 2004; Trotta et al. 2011; Liu et al. 2012) as well as the γ -ray data (Abdo et al. 2010d, 2009, 2010e,a,c; Ajello et al. 2012; Neronov et al. 2012). It was proposed that strong ion-neutral collisions near the shock front may lead to the spectral break of accelerated particles around ~ 10 GeV (Malkov et al. 2005, 2011). Alternatively the escape effect of particles from/into finite-size region may also give a break at several GeV (Ohira et al. 2011; Li & Chen 2010, 2012).

Compared with the PAMELA observations of the CR proton (Adriani et al. 2011b) and electron spectra

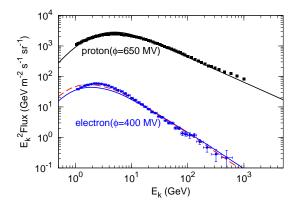


FIG. 1.— The expected fluxes of CR protons and electrons at the Earth, for the same spectral shape of the injected particles, compared with the PAMELA observational data (Adriani et al. 2011a,b). We adopt two parameter settings to calculate the electron spectrum: for solid line the magnetic field is the canonical one adopted in GALPROP and $K_{ep} \approx 1.3\%$; for dashed line the magnetic field is two times larger and $K_{ep} \approx 1.9\%$.

(Adriani et al. 2011a), we find $\alpha_1 = 1.80$, $\alpha_2 = 2.52$ and $p_{\rm br}c = 6$ GeV can give an acceptable fit to the data, where c is the speed of light⁴, as shown in Fig. 1. For energies below ~ 30 GeV, the solar modulation with force-field approximation is employed (Gleeson & Axford 1968). To fit both the proton and electron spectra with the same injection spectrum, we need different modulation potentials, as labeled in Fig. 1. This may be due to the rest-mass or sign of charge dependence of the modulation effect (Clem et al. 1996). To reproduce the absolute fluxes, we find the electron-to-proton ratio K_{ep} is about 1.3%. Such a result could be reproduced with the numerical simulation (Levinson 1994). See Erlykin & Wolfendale (2002b) for more possible explanations.

A better fit to the electron data can be obtained through increasing the magnetic field⁵ by a factor of 2 (correspondingly $K_{ep} \approx 1.9\%$), as shown by the red-dashed line. Even with an identical spectral shape at injection, the electron spectrum is much softer than that of protons due to their energy loss in the transport processes from the source regions to Earth, which is quite different from the scenario explored by Erlykin & Wolfendale (2002b), where SNRs produce an electron distribution softer than the proton distribution.

As a comparison, the independent fit to the proton and electron data gives $\alpha_1 = 1.91$, $\alpha_2 = 2.40$, $p_{\rm br}c = 10$ GeV for protons (Trotta et al. 2011), and $\alpha_1 = 1.50$, $\alpha_2 = 2.56$, $p_{\rm br}c = 3.60$ GeV for electrons (Liu et al. 2012). Given uncertainties of the propagation parameters, astrophysical inputs, solar modulation etc, we consider these spectral fits to be consistent with each other.

 $^{^2}$ http://galprop.stanford.edu/

³ For the sake of simplicity, we ignore the spectral evolution and potential spectral difference between high energy electrons and protons escaping from the SNRs (Erlykin & Wolfendale 2002b).

 $^{^4}$ We are not dedicated to discuss the spectral hardening of CR nuclei above ~ 200 GeV reported by ATIC/CREAM/PAMELA (Panov et al. 2007; Ahn et al. 2010; Adriani et al. 2011b), which may imply the superposition of different source spectra (Yuan et al. 2011c) or a nearby new component of CRs (Erlykin & Wolfendale 2012; Thoudam & Hörandel 2012).

⁵ Note the change of magnetic field may affect the synchrotron radiation (Strong et al. 2011). What we employ here is an example to include the uncertainties of the propagation model. The full discussion of a self-consistent propagation model is beyond the scope the present work.

3. GAMMA-RAY EMISSION OF SUPERNOVA REMNANTS

We now investigate the γ -ray emission of SNRs adopting $K_{ep} \sim 1\%$ and the spectral parameters at the source as derived in the previous section. In general there are three major components of the γ -ray emission: IC and bremsstrahlung radiation by electrons and the π^0 decay emission by protons. Therefore we further need the knowledge about the radiation background and the environmental gas density. For the sake of simplicity, we assume IC scattering with the cosmic microwave background radiation only in this work. The scattering with infrared and optical light may make the IC γ -ray spectrum broader (Porter et al. 2006), but is not expected to affect the qualitative discussion here, at least for those far away from the Galactic center. Then the only parameter determining the SNR γ -ray spectra will be the gas density.

We classify the SNRs into three groups with low, medium, and high ambient gas densities. The lack of thermal X-ray emission of RX J1713.7-3946 gives an upper limit of the gas density of 0.02 - 0.03 cm⁻³ (Cassam-Chenaï et al. 2004; Yuan et al. 2011a). For RX J0852.0-4622 ASCA X-ray data implies a gas density $n < 0.03 (d/1 \, {\rm kpc})^{-1/2} f^{-1/2} \, {\rm cm}^{-3}$, with d the distance and f the filling factor of X-ray emitting volume (Slane et al. 2001). Although the derivation of the upper limit relies on assumptions such as the ionization equilibrium and gas temperature, we take them as the typical examples of low density SNRs. Adopting $n = 0.01 \text{ cm}^{-3}$. together with the CR spectra given by Equation (2) and $K_{ep} \sim 1\%$, we show the calculated γ -ray spectra of these two SNRs in Fig. 2. The overall normalization of the γ -ray luminosity is determined by the observational flux of each source. To be consistent with the high-energy spectral cutoff behavior of both SNRs, we employ an exponential cutoff term with $E_c \approx 60 \text{ TeV}$ of the electron spectra. The cutoff might be due to the balance of acceleration and the cooling in the vicinity of the SNR. For protons the cutoff could be higher and is assumed not to enter the energy range discussed here. A remarkable signature of the γ -ray spectrum is that, the spectrum is very hard and the luminosity of TeV emission is higher than that of the GeV emission. The γ -ray emission of these SNRs is IC dominated.

Some relatively young SNRs have a moderate gas density, such as Cassiopeia A and Tycho. The average gas density of Cassiopeia A is estimated to be about 4.4 cm⁻³ (Araya & Cui 2010). For Tycho an upper limit $n < 0.6 \text{ cm}^{-3}$ was derived from the absence of thermal X-ray emission from the bright outer rim of the remnant (Cassam-Chenaï et al. 2007). The density in the inner region of the remnant can be much higher. Here we take these two SNRs as examples of medium density sample and adopt $n=1 \text{ cm}^{-3}$ 6. The calculated spectra are shown in Fig. 3. We can see that for this kind of sources the GeV emission is π^0 -decay dominated and the TeV emission is IC dominated. The luminosities in GeV and TeV bands are comparable in this case.

Finally we discuss the case with a high density, typically for the SNR-MC interacting systems. The gas density in the MCs can easily reach $10^2-10^3~{\rm cm}^{-3}$. As an illustration we adopt $n=100~{\rm cm}^{-3}$ in this study. The expected γ -ray spectra together with the GeV-TeV observational data of eight SNR-MC systems are shown in Fig. 4. In this case the GeV-TeV γ -ray emission is π^0 -decay dominated, and the γ -ray spectrum is generally very soft.

We may need to estimate the impact of energy losses in the dense clouds on the CR proton spectrum. For n = $100 \text{ cm}^{-3} \text{ ISM}$, the ionization energy loss time scale of protons is about 10⁶ yr at 1 GeV (Strong & Moskalenko 1998), and the pion-production energy loss time scale is about 10⁵ yr. For most of these SNRs the ages are estimated to be less than several tens kyr, so we expect that for the energy range interested in this work (GeV-TeV) the energy losses of the protons are not important. For the low energy particles (several tens MeV) and high energy electrons (\gtrsim TeV), the energy losses may be important and need to be considered in future modeling. As for the contribution to γ -rays from the secondary e^{\pm} , it is only important for $E_{\gamma} < 10$ MeV compared with the pp induced π^0 -decay component, even for very old SNR (Fang & Zhang 2008).

In Fig. 5 we show the relation between the photon index Γ and the gas density n, for the SNRs studied in this work. The parameters of the SNRs are compiled in Table 1. The photon index Γ is fitted using the observational data between 1 GeV and 1 TeV, with single power-law function. For the SNR-MC interacting system whose gas density is not well known we assume a value of 10^2-10^3 cm⁻³. A trend showing the correlation between Γ and n can be seen from Fig. 5. We also show the theoretical expected result based on the unified model with the solid line. The model is consistent with the observational data.

It is encouraging that the results in Figs. 2-4 show rough consistence with the observational data, in support of our relatively simple interpretation of the complicated γ -ray spectral behaviors of SNRs. Note here we have not tried to precisely fit the observational data because variations of the spectral and environmental parameters are expected for different sources (Ferrand & Marcowith 2010; Yuan et al. 2011b,c). With slight adjustment of these source parameters we can easily get better fit to the data (Li & Chen 2012).

4. CONCLUSION AND DISCUSSION

In this work we propose a unified model to explain the γ -ray emission of SNRs. In the model, by assuming that SNRs produce identical high energy electron and proton spectral shape and are the major sources of the low energy CRs (below the "knee"), the electron-to-proton number ratio K_{ep} at the sources is derived to be $\sim 1\%$ according to a realistic CR propagation model described with the GALPROP code. With such a K_{ep} value we calculate the expected γ -ray spectra for various SNRs with different environmental parameters. Qualitatively the observed diversity of γ -ray spectra of different SNRs can be naturally understood with different gas densities. For low density environments the γ -ray emission is IC dominated, while for high density environments the γ -

⁶ Although these sources clearly show complex source structure with multiple emission zones(Atoyan & Dermer 2012), in this paper we still consider the simple one zone emission model to capture the dominant features.

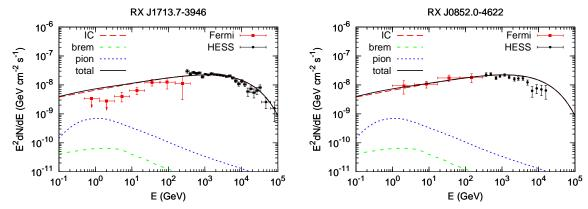


Fig. 2.— Expected γ -ray spectra for SNRs RX J1713.7-3946 (left) and RX J0852.0-4622 (right). The gas density is adopted to be $n=0.01~{\rm cm}^{-3}$. References of the observational data — RX J1713.7-3946: Fermi (Abdo et al. 2011), HESS (Aharonian et al. 2007b); RX J0852.0-4622: Fermi (Tanaka et al. 2011), HESS (Aharonian et al. 2007a).

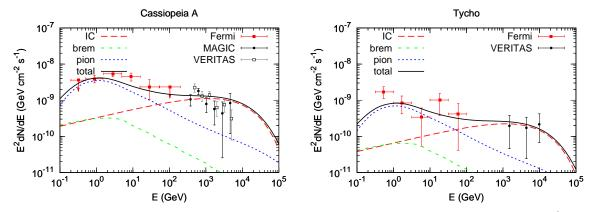


Fig. 3.— Same as Fig. 2 but for Cassiopeia A (left) and Tycho (right). The gas density is adopted to be n=1 cm⁻³. References of the observational data — Cassiopeia A: Fermi (Abdo et al. 2010b), MAGIC (Albert et al. 2007b), VERITAS (Acciari et al. 2010); Tycho: Fermi (Giordano et al. 2012), VERITAS (Acciari et al. 2011).

TABLE 1 PARAMETERS OF THE SNRs: Name, R.A., Dec., distance, age, gas density, photon index (between 1 GeV and 1 TeV) and references.

Name	R.A.	Dec.	d (kpc)	Age (kyr)	$n ({\rm cm}^{-3})$	Γ	Ref.
RX J1713.7-3946	$17^h 13^m 50^s$	$-39^{\circ}45'$	1.0	1.6	< 0.03	1.77 ± 0.08	1,2
RX J0852.0-4622	$08^h52^m00^s$	$-46^{\circ}20'$	0.75	1.7 - 4.3	< 0.03	1.89 ± 0.04	3,4
Cassiopeia A	$23^{h}23^{m}26^{s}$	$+58^{\circ}48'$	3.4	0.32	4.4	2.19 ± 0.04	5-8
Tycho	$00^h 25^m 18^s$	$+64^{\circ}09'$	2.5 - 3.0	0.44	< 0.6	2.18 ± 0.11	9-12
W28	$18^h00^m30^s$	$-23^{\circ}26'$	2.0	35 - 150	_	2.67 ± 0.03	13,14
W41	$18^h 34^m 45^s$	$-08^{\circ}48'$	3.9 - 4.5	60 - 200	_	2.27 ± 0.03	15,16
W49B	$19^h 11^m 08^s$	$+09^{\circ}06'$	8 - 12	1 - 4	_	2.73 ± 0.05	17,18
W51C	$19^{h}23^{m}50^{s}$	$+14^{\circ}06'$	6.0	30		2.58 ± 0.04	19-21
IC 443	$06^h 17^m 00^s$	$+22^{\circ}34'$	0.7 - 2.0	3 - 30	60 - 240	2.61 ± 0.04	22-24
CTB 37A	$17^h 14^m 06^s$	$-38^{\circ}32'$	6.3 - 9.5	_	_	2.48 ± 0.07	25-27
G8.7-0.1	$18^h 05^m 30^s$	$-21^{\circ}26'$	4.8 - 6.0	15 - 28	_	2.23 ± 0.05	28,29
G359.1-0.5	$17^h 45^m 30^s$	$-29^{\circ}57'$	7.6	> 10	_	2.63 ± 0.02	30,31

Reference — (1) Abdo et al. (2011); (2) Aharonian et al. (2007b); (3) Tanaka et al. (2011); (4) Aharonian et al. (2007a); (5) Abdo et al. (2010b); (6) Albert et al. (2007b); (7) Acciari et al. (2010); (8) Fesen et al. (2006); (9) Giordano et al. (2012); (10) Acciari et al. (2011); (11) Tian & Leahy (2011); (12) Cassam-Chenaï et al. (2007); (13) Abdo et al. (2010a); (14) Aharonian et al. (2008b); (15) Mehault et al. (2011); (16) Leahy & Tian (2008); (17) Abdo et al. (2010c); (18) Brun et al. (2011); (19) Abdo et al. (2009); (20) Fiasson et al. (2009); (21) Carmona et al. (2011); (22) Abdo et al. (2010e); (23) Albert et al. (2007a); (24) Acciari et al. (2009); (25) Castro & Slane (2010); (26) Aharonian et al. (2008a); (27) Tian & Leahy (2012); (28) Ajello et al. (2012); (29) Aharonian et al. (2006b); (30) Hui et al. (2011); (31) Aharonian et al. (2008c).

ray emission is π^0 -decay dominated. The model predicts that γ -ray spectra in low density environments are general harder than those of SNR-MC interaction systems.

Since strong thermal emission is expected from shocked dense media, we expect relatively weaker thermal emission from remnants with harder γ -ray spectra than those

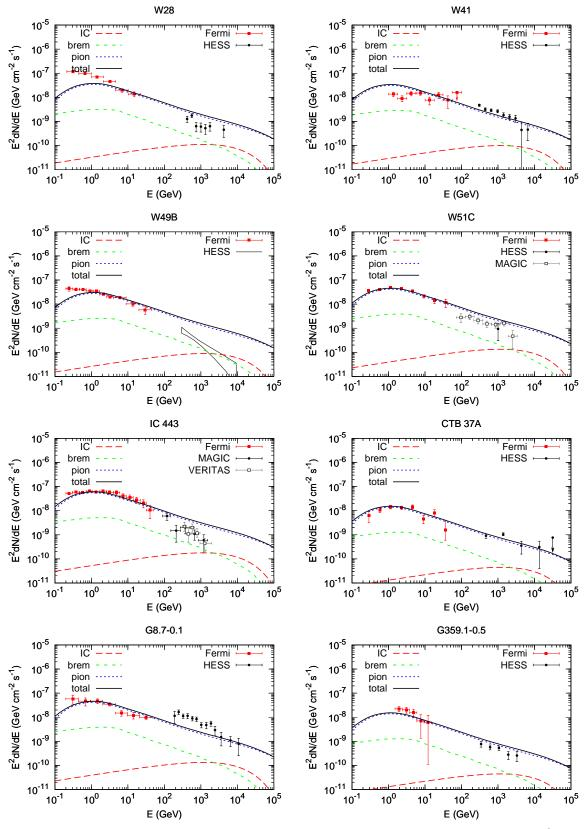


FIG. 4.— Same as Fig. 2 but for SNR-MC interacting systems. The gas density is adopted to be $n=100~\rm cm^{-3}$. References of the observational data — W28: Fermi (Abdo et al. 2010a), HESS (Aharonian et al. 2008b); W41: Fermi (Mehault et al. 2011), HESS (Mehault et al. 2011); W49B: Fermi (Abdo et al. 2010c), HESS (Brun et al. 2011); W51C: Fermi (Abdo et al. 2009), HESS (Fiasson et al. 2009), MAGIC (Carmona et al. 2011); IC 443: Fermi (Abdo et al. 2010e), MAGIC (Albert et al. 2007a), VERITAS (Acciari et al. 2009); CTB 37A: Fermi (Castro & Slane 2010), HESS (Aharonian et al. 2008a); G8.7-0.1: Fermi (Ajello et al. 2012), HESS (Aharonian et al. 2008b); G359.1-0.5: Fermi (Hui et al. 2011), HESS (Aharonian et al. 2008c).

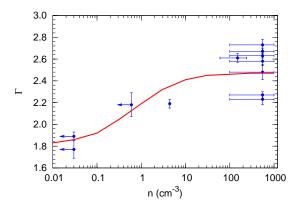


Fig. 5.— The photon index Γ (between 1 GeV and 1 TeV) versus the gas density n of the 12 SNRs studied in this work. The solid line is the model expected result.

with softer γ -ray spectra. Such a simple, self-consistent model, if further validated by observations, supports the SNR-origin of the low-energy CRs.

The age could also be a parameter affecting the γ -ray emission of SNRs, and it can be coupled with the density parameter. For example, considering the progenitors, the density is in the intermediate range for very young remnants, lowest for middle-age SNRs, and highest for very old remnants (Dwarkadas 2005). An improved unified model of course needs to consider more factors, including the effect of multiple emission zones as observed in some sources (Atoyan & Dermer 2012), which will affect the detailed spectral fit.

In general, for $K_{ep} \sim 1\%$, the hadronic component will always dominate the bremsstrahlung component, which is distinguishable from the model that bremsstrahlung may dominate the γ -ray emission (Atoyan & Dermer 2012), and could be tested by the observation of γ -rays in lower energy range (< 100 MeV).

When calculating the γ -ray emission of the SNRs, we employ the particle spectra which are the same as the injection spectra giving rise to the locally observed ones. However, we should keep in mind that the CR spectra accelerated by the source at specific epoch may be different from that injected into the Milky Way, which should be the time integrated spectrum (Caprioli et al. 2010). A more detailed modeling may need to take into account the evolution history of the SNRs (e.g., Sturner et al. 1997; Reynolds 2008; Lee et al. 2008; Fang & Zhang 2008; Finke & Dermer 2012; Yan et al. 2012). Furthermore, the electron-to-proton ratio is assumed to be a constant in this work, independent of the sources. Such an assumption can break the degeneracy between medium density n and K_{ep} . It is a strong assumption but is not in conflict with observations. Detailed study of individual sources is needed to verify this assumption.

The magnetic field of the shocked emission region is an important parameter but does not appear explicitly in our model. However, for the multi-wavelength modeling including the synchrotron emission component, the average magnetic field might be well-determined via a

detailed spectral fit (Fan et al. 2010). Indeed with the increase of the magnetic field, the IC component will be suppressed for a given synchrotron flux due to the decrease of the number of energetic electrons. The gas density (or number of CR protons and therefore $1/K_{ep}$) needs to be increased in this case to account for the observed γ -ray flux. The γ -ray emission is likely dominated by pionic emission due to higher gas density or proton flux in this case, and it will be difficult to detect the IC component. Another effect for the high magnetic field is the cooling of accelerated electrons via synchrotron emission. Thus the electron spectrum should be in contradiction with our assumption of a unified spectral shape. Except for this particular case our study will remain valid as far as this strong magnetic field does not dominate the overall particle acceleration in SNRs. In cases where IC dominates the γ -ray emission, the magnetic field can be directly derived through the radio to X-ray emission of the SNRs. The magnetic field is usually weak ($\sim 10 \mu G$) with an energy density only a factor of a few times higher than that of the background photons, according to the synchrotron X-ray to IC γ -ray luminosity ratio (Liu et al. 2008). Lagage & Cesarsky (1983) showed that with such a weak field, SNRs can barely accelerate charged particles up to 10^{15} eV. Although the discussion in this work may still hold $(E \lesssim 100 \text{ TeV})$ even in the case of weak magnetic field, for CRs to be accelerated up to the knee via the diffusive shock acceleration, magnetic fields need to be amplified further by some mechanisms (e.g., Bell 2004; Guo et al. 2012). Inhomogeneity of the magnetic field and multi-zone acceleration scenario (Atoyan & Dermer 2012) may alleviate challenges to the weak field case. Better determination of the magnetic field, together with the gas density parameter, will provide crucial tests of the assumptions made in this work.

Finally, the radio observations of SNRs indicate that the electron spectrum is about E^{-2} with a remarkable dispersion (Clark & Caswell 1976; Bogdan et al. 1985; Schlickeiser 2002), which is not exactly the same as that inferred in Sec. 2. We also expect dispersion of other parameters characterizing the energetic particle distribution, which may be used to improve the fit to the observed γ -ray spectra. The present work gives a zero-order approximation to the problem of the SNR γ -ray emission and the origin of CRs. Some common features of the γ -ray emission of different population of SNRs are revealed. Further works about the details may be helpful to refine the present model.

We thank A. W. Wolfendale for useful comments on the manuscript and the anonymous referee for helpful suggestions. This work is supported by the Natural Sciences Foundation of China under grant Nos. 11075169, 11105155, 11143007, and 11173064, the 973 project under grant No. 2010CB833000 and Chinese Academy of Sciences under grant No. KJCX2-EW-W01.

REFERENCES

Abdo, A. A., et al. 2010c, ApJ, 722, 1303 Abdo, A. A., et al. 2010d, Science, 327, 1103 Abdo, A. A., et al. 2010e, ApJ, 712, 459 Abdo, A. A., et al. 2011, ApJ, 734, 28 Acciari, V. A., et al. 2009, ApJ, 698, L133 Acciari, V. A., et al. 2010, ApJ, 714, 163 Acciari, V. A., et al. 2011, ApJ, 730, L20 Adriani, O., et al. 2011a, Phys. Rev. Lett., 106, 201101 Adriani, O., et al. 2011b, Science, 332, 69 Aharonian, F., et al. 2006b, ApJ, 626, 777 Aharonian, F., et al. 2006b, ApJ, 636, 77 Aharonian, F., et al. 2007a, ApJ, 661, 236 Aharonian, F., et al. 2007b, A&A, 464, 235 Aharonian, F., et al. 2007b, A&A, 464, 235
Aharonian, F., et al. 2008a, A&A, 490, 685
Aharonian, F., et al. 2008a, A&A, 491, 401
Aharonian, F., et al. 2008c, A&A, 481, 401
Aharonian, F., et al. 2008c, A&A, 483, 509
Aharonian, F. A., et al. 2014, Nature, 432, 75
Ahn, H. S., et al. 2012, ApJ, 714, L89
Ajello, M., et al. 2012, ApJ, 744, 80
Albert, J., et al. 2007a, ApJ, 664, L87
Albert, J., et al. 2007b, A&A, 474, 937
Apparao, K. M. V., & Daniel, R. R. 1977, Ap&SS, 46, 225
Araya, M., & Cui, W. 2010, ApJ, 720, 20
Atoyan, A., & Dermer, C. D. 2012, ApJ, 749, L26
Bell, A. R. 2004, MNRAS, 353, 550
Berezhko, E. G., & Völk, H. J. 2006, A&A, 451, 981
Berezhko, E. G., & Völk, H. J. 2010, A&A, 511, A34
Bhat, C. L., Issa, M. R., Mayer, C. J., & Wolfendale, A. W. 1985,
Nature, 314, 515 Nature, 314, 515
Bogdan, T. J., Lee, M. A., Lerche, I., & Webb, G. M. 1985, in International Cosmic Ray Conference, Vol. 9, International micrinational Cosmic Ray Conference, Vol. 9, Internation Cosmic Ray Conference, 543

Brun, F., de Naurois, M., Hofmann, W., Carrigan, S., Djannati-Ataï, A., Ohm, S., & for the H. E. S. S. Collaboration. 2011, ArXiv e-prints

Butt, Y. M., Porter, T. A., Katz, B., & Waxman, E. 2008, MNRAS, 386, L20

Caprioli D. Amete, F. & Phys. B 2016, August 157. Caprioli, D., Amato, E., & Blasi, P. 2010, Astroparticle Physics, Carmona, E., Krause, J., Reichardt, I., & for the Magic Collaboration. 2011, ArXiv e-prints Cassam-Chenaï, G., Decourchelle, A., Ballet, J., Sauvageot, J., Dubner, G., & Giacani, E. 2004, A&A, 427, 199
Cassam-Chenaï, G., Hughes, J. P., Ballet, J., & Decourchelle, A. 2007, ApJ, 665, 315 2007, ApJ, 603, 415 Castro, D., & Slane, P. 2010, ApJ, 717, 372 Clark, D. H., & Caswell, J. L. 1976, MNRAS, 174, 267 Clem, J. M., Clements, D. P., Esposito, J., Evenson, P., Huber, D., L'Heureux, J., Meyer, P., & Constantin, C. 1996, ApJ, 464, Cohen, J. M., & Ramaty, R. 1973, in International Cosmic Ray Conference, Vol. 1, International Cosmic Ray Conference, 634 Dwarkadas, V. V. 2005, ApJ, 630, 892 Ellison, D. C., Patnaude, D. J., Slane, P., & Raymond, J. 2010, ApJ, 712, 287
Enomoto, R., et al. 2002, Nature, 416, 823
Erlykin, A. D., & Wolfendale, A. W. 2001a, Journal of Physics G Nuclear Physics, 27, 941 Erlykin, A. D., & Wolfendale, A. W. 2001b, Journal of Physics G Nuclear Physics, 27, 959 Erlykin, A. D., & Wolfendale, A. W. 2001c, Journal of Physics G Nuclear Physics, 27, 1709 Erlykin, A. D., & Wolfendale, A. W. 2002a, Journal of Physics G Nuclear Physics, 28, 2329

Erlykin, A. D., & Wolfendale, A. W. 2002b, Journal of Physics G
Nuclear Physics, 28, 359

Erlykin, A. D., & Wolfendale, A. W. 2012, Astroparticle Physics, 35, 449 Fan, Z. H., Liu, S. M., Yuan, Q., & Fletcher, L. 2010, A&A, 517, Fang, J., & Zhang, L. 2008, MNRAS, 384, 1119
Fang, J., Zhang, L., Zhang, J. F., Tang, Y. Y., & Yu, H. 2009,
MNRAS, 392, 925
Ferrand, G., & Marcowith, A. 2010, A&A, 510, A101

Fesen, R. A., et al. 2006, ApJ, 645, 283 Fiasson, A., Marandon, V., Chaves, R., & Tibolla, O. 2009, in Proc. 31st International Cosmic Ray Conference, in press Finke, J. D., & Dermer, C. D. 2012, ApJ, 751, 65 Giordano, F., et al. 2012, ApJ, 744, L2
Giuliani, A., et al. 2010, A&A, 516, L11
Gleeson, L. J., & Axford, W. I. 1968, ApJ, 154, 1011
Guo, F., Li, S., Li, H., Giacalone, J., Jokipii, J. R., & Li, D. 2012, ApJ, 747, 98
Hillas, A. M. 2005, Journal of Physics G Nuclear Physics, 31, 95
Hui, C. Y., Wu, E. M. H., Wu, J. H. K., Huang, R. H. H., Cheng, K. S., Tam, P. H. T., & Kong, A. K. H. 2011, ApJ, 735, 115
Inoue, T., Yamazaki, R., Inutsuka, S.-i., & Fukui, Y. 2012, ApJ, 744, 71
Katz, B., & Waxman, E. 2008, I. Cosmol. Astropart, Phys. 146 Katz, B., & Waxman, E. 2008, J. Cosmol. Astropart. Phys. , 1, 18 Lagage, P. O., & Cesarsky, C. J. 1983, A&A, 125, 249 Leahy, D. A., & Tian, W. W. 2008, AJ, 135, 167 Leany, D. A., & Tian, W. W. 2008, AJ, 135, 167 Lee, S.-H., Kamae, T., & Ellison, D. C. 2008, ApJ, 686, 325 Levinson, A. 1994, ApJ, 426, 327 Li, H., & Chen, Y. 2010, MNRAS, 409, L35 Li, H., & Chen, Y. 2012, MNRAS, 421, 935 Liu, J., Yuan, Q., Bi, X.-J., Li, H., & Zhang, X. 2012, Phys. Rev. D, 85, 043507 Liu, S. Ean, Z. Ewer, C. L. Wang, L. & Li, H. 2008, A. L. Liu, Š., Fan, Z., Fryer, C. L., Wang, J., & Li, H. 2008, ApJ, 683, L163 Malkov, M. A., Diamond, P. H., & Sagdeev, R. Z. 2005, ApJ, 624, L37Malkov, M. A., Diamond, P. H., & Sagdeev, R. Z. 2011, Nature Communications, 2 Mehault, J., Hofverberg, P., Renaud, M., Cohen-Tanug, J., Acero, F., Feinstein, F., Grondin, M., & Lemoine-Goumard, M. 2011, in Fermi Symposium, Roma Morlino, G., Amato, E., & Blasi, P. 2009, MNRAS, 392, 240 Moskalenko, I. V., & Strong, A. W. 1998, ApJ, 493, 694 Neronov, A., & Semikoz, D. V. 2012, Phys. Rev. D, 85, 083008 Neronov, A., Semikoz, D. V., & Taylor, A. M. 2012, Physical Review Letters, 108, 051105 Ohira, Y., Murase, K., & Yamazaki, R. 2011, MNRAS, 410, 1577 Panov, A. D., et al. 2007, Bulletin of the Russian Academy of Science, Phys., 71, 494 Plaga, R. 2008, New Astronomy, 13, 73 Porter, T. A., Moskalenko, I. V., & Strong, A. W. 2006, ApJ, 648, Reynolds, S. P. 2008, ARA&A, 46, 89 Schlickeiser, R. 2002, Cosmic Ray Astrophysics (Berlin: Springer. ISBN 3-540-66465-3)
Springer. ISBN 3-540-66465-3)
Slane, P., Hughes, J. P., Edgar, R. J., Plucinsky, P. P., Miyata, E., Tsunemi, H., & Aschenbach, B. 2001, ApJ, 548, 814
Strong, A. W., & Moskalenko, I. V. 1998, ApJ, 509, 212
Strong, A. W., Moskalenko, I. V., & Ptuskin, V. S. 2007, Annual Review of Nuclear and Particle Science, 57, 285
Strong, A. W., Moskalenko, I. V., & Reimer, O. 2004, ApJ, 613, 962 Strong, A. W., Orlando, E., & Jaffe, T. R. 2011, A&A, 534, A54 Sturner, S. J., Skibo, J. G., Dermer, C. D., & Mattox, J. R. 1997, ApJ, 490, 619 ApJ, 490, 619
Tanaka, T., et al. 2011, ApJ, 740, L51
Thoudam, S., & Hörandel, J. R. 2012, MNRAS, 421, 1209
Tian, W. W., & Leahy, D. A. 2011, ApJ, 729, L15
Tian, W. W., & Leahy, D. A. 2012, MNRAS, 421, 2593
Tian, W. W., Leahy, D. A., Haverkorn, M., & Jiang, B. 2008, ApJ, 679, L85
Tian, W. W., Li, Z., Leahy, D. A., & Wang, Q. D. 2007, ApJ, 657, L25
Tian, W. W., Li, Z., Leahy, D. A., Yang, J., Yang, Y. J. Tian, W. W., Li, Z., Leahy, D. A., Yang, J., Yang, X. J., Yamazaki, R., & Lu, D. 2010, ApJ, 712, 790
Trotta, R., Jóhannesson, G., Moskalenko, I. V., Porter, T. A., Ruiz de Austri, R., & Strong, A. W. 2011, ApJ, 729, 106
Uchiyama, Y., Aharonian, F. A., Tanaka, T., Takahashi, T., &
Maeda, Y. 2007, Nature, 449, 576
Yan, H., Lazarian, A., & Schlickeiser, R. 2012, ApJ, 745, 140
Yuan, Q., Liu, S., Fan, Z., Bi, X., & Fryer, C. L. 2011a, ApJ, 735, 120 Yuan, Q., Yin, P.-F., & Bi, X.-J. 2011b, Astroparticle Physics, 35, Yuan, Q., Zhang, B., & Bi, X.-J. 2011c, Phys. Rev. D, 84, 043002 Zirakashvili, V. N., & Aharonian, F. A. 2010, ApJ, 708, 965