Observation of Quantized Hall Effect and Shubnikov-de Hass Oscillations in Highly Doped Bi₂Se₃: Evidence for Layered Transport of Bulk Carriers

Helin Cao^{1, 2}, Jifa Tian^{1, 2}, Ireneusz Miotkowski¹, Tian Shen^{1, 3}, Jiuning Hu^{2, 4}, Shan Qiao⁵, Yong P. Chen^{1, 2, 4, *}

¹Department of Physics, Purdue University, West Lafayette, IN 47907 USA

²Birck Nanotechnology Center, Purdue University, West Lafayette, IN 47907 USA

³Physical Measurement Laboratory, National Institute of Standard and Technology, Gaithersburg, MD 20899 USA

⁴School of Electrical and Computer Engineering, Purdue University, West Lafayette, IN 47907 USA ⁵Department of Physics, Fudan University, Shanghai 200433, People's Republic of China

^{*}To whom correspondence should be addressed: <u>yongchen@purdue.edu</u>

Bi₂Se₃ is an important semiconductor thermoelectric material and a prototype topological insulator. Here we report observation of Shubnikov-de Hass (SdH) oscillations accompanied by *quantized Hall resistances* (\mathbf{R}_{xy}) in highly-doped *n*-type Bi₂Se₃ with bulk carrier concentrations of few 10¹⁹ cm⁻³. Measurements under tilted magnetic fields show that the magnetotransport is 2D-like, where only the c-axis component of the magnetic field controls the Landau level formation. The quantized step size in 1/ \mathbf{R}_{xy} is found to scale with the sample thickness, and average $\sim e^2/h$ per quintuple layer (QL). We show that the observed magnetotransport features do not come from the sample surface, but arise from the bulk of the sample acting as many parallel 2D electron systems to give a multilayered quantum Hall effect. Besides revealing a new electronic property of Bi₂Se₃, our finding also has important implications for electronic transport studies of topological insulator materials.

Bi₂Se₃ has been extensively studied for decades and is well known as an excellent thermoelectric material [1]. Structurally, Bi₂Se₃ is made of van der Waals coupled, stacking "quintuple layers" (QL). Electronically, Bi₂Se₃ is a narrow-gap semiconductor with a band gap of ~0.3 eV. Recently, Bi₂Se₃ has also attracted strong interests as a "proto-type" of a newly identified class of electronic materials known as three dimensional (3D) topological insulators (TI) [2,3], which feature nontrivial, topologically protected metallic (gap-less) surface states [4-8]. Resulting from the interplay between the topology of the electronic band structure and strong spin-orbit coupling in the bulk, the surface state of TI gives rise to 2D Dirac fermions with spin-momentum locking and suppressed back scattering, promising a host of novel physics and devices [4-8]. The TI surface state of Bi_2Se_3 has been directly revealed in surface sensitive measurements including angle-resolved photoemission spectroscopy (ARPES) [2] and scanning tunneling microscopy (STM) [9]. Transport signatures of the TI surface state in Bi₂Se₃ have also been studied, for example, in the measurements of Aharonov-Bohm interference (in nanoribbons) [10], Shubnikov-de Hass (SdH) oscillations [11], electric field effect [12], weak-anti localization [13], etc. Typical bulk crystals of Bi₂Se₃ contain unintentional n-type doping due to Se vacancies [14-18]. Samples of low or compensated bulk doping [11] are generally preferred for studying TI surface state transport, which would otherwise be overwhelmed by the bulk conduction. In this paper, we report magnetotransport measurements performed in highly doped n-type Bi₂Se₃, where the 3D bulk carriers are expected to dominate the transport. We discover that our samples display 2D-like SdH oscillations, accompanied by a quantized Hall effect (QHE). The quantized Hall resistances (R_{xy}) take values $\sim \frac{1}{NZ} \frac{h}{e^2}$, where N is the Landau level index and Z is the sample thickness in the unit of number of stacked QLs making up the bulk. The observed 2D-like magnetotransport and QHE are attributed to the *bulk* of the sample behaving as many parallel 2D electron systems and *not* due to the sample surface. Such phenomena have not been found in previous experiments on Bi_2Se_3 with lower bulk doping than ours. Our results suggest a new bulk electronic state, the precise nature of which is yet to be determined, may form in Bi₂Se₃ in highly electron-doped regime. Our findings are also relevant for the transport studies of TI (focusing on the surface state), where a key task (and challenge) is to distinguish and separate surface state transport from the bulk transport, and a good understanding of bulk electronic properties is generally valuable.

High quality Bi_2Se_3 single crystals have been synthesized by the Bridgman technique [19]. Exfoliated thin flakes and thicker cleaved bulk crystals have been fabricated into devices with quasi-Hall-bar geometry. The cleaved/exfoliated sample surface, on which the electrodes are placed, is perpendicular to the c-axis (along [111] direction of Bi_2Se_3). Transport measurements (down to temperatures ~ 450 mK) have been performed on several devices, yielding similar results. Data from one sample ("A") are presented in Figs. 1 – 3.

Fig. 1a shows the temperature dependence of the resistivity of the sample, displaying a metallic behavior. In the following we focus on the magnetotransport data. Fig. 1b shows four-terminal longitudinal resistance R_{xx} and Hall resistance R_{xy} as functions of perpendicular magnetic field (B, applied along the c-axis) at 450 mK. The sample is n-type, with a bulk carrier density $n_{3D}^{Hall} = 4.7 \times 10^{19} \text{ cm}^{-3}$ as determined from the low B Hall slope. At higher B, R_{xx} oscillates periodically in 1/B (Fourier analysis of the oscillations reveals a single frequency $B_F = 162$ T). This can be interpreted as SdH oscillations due to the formation of Landau levels (LL) in high magnetic field. Furthermore, we observe developing quantized plateaus in R_{xy} , accompanying the minima in R_{xx} . Such plateaus will be interpreted as a quantized Hall effect (QHE) due to parallel 2D electron systems in the bulk of the sample, as discussed later in this paper. We find that B_F/B , where B is the magnetic field position of each R_{xx} minimum, is very close to an integer, which we assign as the corresponding LL index N. The upper inset of Fig. 1b shows B_F/B vs. N. The data can be fitted to a straight line with slope 1 and intercept ~0 in the horizontal (N) axis.

The magnetotransport is found to be 2D-like by performing measurements under tilted magnetic fields (Fig. 2). The tilt angle θ between B and c-axis (schematically shown in Fig. 2c inset) can be varied from 0 to 90°, and we find the SdH oscillations and QHE are no longer observable for $\theta > 60^{\circ}$ within the experimental resolution. We have found that the B position of R_{xx} minimum (or R_{xy} plateau) corresponding to each LL has a 1/cos(θ) dependence on the tilt angle θ . A representative example is shown for the B position of the 13th LL minima (B₁₃) as a function of θ in Fig. 2a inset, where the data can be well fitted by B₁₃($\theta = 0$)/cos(θ) (black solid line). Magnetotransport dependent on Landau levels of 2D carriers should be controlled only by the perpendicular component, B_⊥ = B · cos θ , of the magnetic field. We plot R_{xx} (R_{xy}) against B_⊥ in Fig. 2b (c), showing that for each LL, the corresponding

minimum in R_{xx} (the plateau in R_{xy}) occurs at the same B_{\perp} for different tilt angles. Our data demonstrate that the carriers giving rise to the observed SdH oscillations and QHE exhibit 2D-like transport, even though such carriers reside in the bulk of a 3D sample, as shown below.

Fig. 3a displays the temperature (T) dependence of SdH oscillations in ΔR_{xx} (calculated from R_{xx} by subtracting a polynomial fit to the background). The amplitude of the SdH oscillations decreases with increasing T, and the oscillations are not observed for T > 50 K. We fit the T-dependence of SdH oscillation amplitude ΔR_{xx} to Lifshitz-Kosevich theory [20]

$$\Delta R_{xx}(T, B) \propto \frac{\alpha T / \Delta E_N(B)}{\sinh(\alpha T / \Delta E_N(B))} \cdot e^{-\alpha T_D / \Delta E_N(B)}$$
(1)

In Eq. 1, ΔE_N and T_D are the fitting parameters, and B is the magnetic field position of the Nth minimum in R_{xx} . $\Delta E_N(B) = heB/2\pi m^*$ is the energy gap between Nth and (N+1)th LL, where m* is the effective mass of the carriers, *e* is electron charge, and *h* is Planck constant. $T_D = \frac{h}{4\pi^2 \tau k_B}$ is the Dingle temperature, where τ is the quantum lifetime of carriers due to scattering, k_B is Boltzmann's constant, and $\alpha = 2\pi^2 k_B$. We plot the relative amplitude $\Delta R/R_B$ as a function of T for the 10th LL in Fig. 3b, where $R_B = \Delta R$ (T = 450 mK). The solid line shows the fit to function $\frac{\alpha T/\Delta E_N(B)}{\sinh(\alpha T/\Delta E_N(B))}$. ΔE_N calculated from such fitting for different LLs are plotted in Fig. 3b inset, and found to have an approximately linear dependence on B. The slope of a linear fitting (dashed line) yields m*~ 0.14m_e (m_e = 9.1 × 10⁻³¹ kg is the electron mass), consistent with previous measurements [14-18]. The Dingle temperature T_D is found to be 25 K from the slope in the semilog plot of D= $\Delta R \cdot B \cdot \sin(\alpha T/\Delta E_N)$ vs. 1/B (Fig. 3c) at T=450 mK. From T_D we extract the carrier lifetime $\tau = \frac{h}{4\pi^2 T_D k_B} \sim 5 \times 10^{-14}$ s, which is shorter (by a factor of 2-3) than the τ measured previously in samples of lower doping (carrier density ~5×10¹⁸/cm³) [18] than ours. This is qualitatively consistent with the larger amount of impurities (Se vacancies) giving rise to more frequent carrier scattering in our samples.

In Fig. 4a, we plot $1/R_{xy}$ divided by the number (Z) of QLs in sample "A" as a function of LL index N, where Z is calculated from the measured thickness (given the thickness of one QL is 1 nm [21]). It shows the step size, $\Delta(1/R_{xy})$, between the plateaus in $1/R_{xy}$ is approximately constant for different LLs and ~ $1.2e^2/h$ per QL. We have measured several samples with different thicknesses (ranging from 60

nm to 0.853 mm), and calculated $Z' = \Delta(1/R_{xy})/(e^2/h)$, where $\Delta(1/R_{xy})$ is the step size between adjacent quantized plateaus in $1/R_{xy}$. We plot Z' against Z in Fig. 4b, and find Z'~Z. It shows the step size in $1/R_{xy}$ scales with the sample thickness (over 4 orders of magnitude), and averages $\sim e^2/h$ per QL. In fact, we have found that the R_{xy} plateau values for all the samples measured (with *n* range from $\sim 3 \times 10^{19}$ cm⁻³ to $\sim 6 \times 10^{19}$ cm⁻³) to be $R_{xy} = \frac{1}{\eta \cdot N \cdot Z} \frac{h}{e^2}$, where $\eta = 1 \pm 0.2$ and N is the corresponding LL index.

We interpret our observed QHE (and 2D SdH) as due to transport through many parallel 2D conduction channels (each acting as a 2D electron system, 2DES) making up the bulk of the highly doped n-type Bi₂Se₃. Similar QHE (sometimes called a "bulk quantum Hall effect"), where quantized R_{xy} values inversely scale with the sample thickness, has been previously observed in a number of anisotropic, layered 3D electronic materials, e.g., GaAs/AlGaAs multi-quantum-wells [22], Bechgaard salts [23-25] and Mo₄O₁₁ [26]. Such bulk QHE is generally attributed to parallel 2D conduction channels, each made from one or few stacking layers (in our case, the QLs, as discussed below).

A 2D carrier density for each parallel 2D conduction channel can be extracted from the SdH oscillations as $n_{2D}^{SdH} = \frac{geB_F}{h}$, where we take LL degeneracy g=2 for spin-unresolved LLs as consistent with the LL energy gaps extracted in our sample (Fig. 3b). Comparing n_{2D}^{SdH} and the bulk carrier density (n_{3D}^{Hall}) measured from the Hall effect allows us to obtain an effective thickness (t_{2D}) per 2D conduction channel as $t_{2D} = n_{2D}^{SdH} / n_{3D}^{Hall}$. For sample A presented above, we find $n_{2D}^{SdH} = 7.8 \times 10^{12} \text{ cm}^{-2}$ and $t_{2D} = 1.7$ nm. Other samples measured give comparable values of $t_{2D} \sim 2$ nm on average, close to the thickness of 2 QLs (the small variation of t_{2D} among samples could be related to factors such as uncertainties in the thickness measurement, sample defects or electronic inhomogeneity). This means there are $\sim Z/2$ parallel 2DES conduction channels in our sample, consistent with our observed $\Delta(1/R_{xy}) \sim Z \cdot \frac{e^2}{h} = \frac{Z}{2} \cdot \frac{2e^2}{h}$ (i.e., $\sim 2e^2/h$ for every 2 QLs), as QHE in a 2DES with LL degeneracy g=2 typically has a plateau step size in $1/R_{xy}$ of $2e^2/h$. More work is needed to understand what determines the thickness of the effective 2D conduction channels contributing in parallel to the observed QHE in our samples.

While ARPES measurements have revealed the existence of both the topological surface states [16,27] and the non-topological surface 2DES [27] in high doping Bi₂Se₃ samples, we do not believe

that our observed "2D-like" SdH oscillations and QHE can be attributed to any types of surface conduction channels. The observation that $\Delta(1/R_{xy})$ scales with the sample *thickness* indicates the effect has a bulk origin, rather than a surface origin. Because of the high bulk doping in our Bi₂Se₃ samples, the conduction is dominated by the bulk, and the contribution of the surface to the transport is expected to be negligible. This is in contrast to the recent experiment [11], where 2D magnetotransport (including QHE features) associated with the surface state has been reported in Bi₂Se₃ with very low bulk carrier densities ($n < 10^{17}$ cm⁻³, about 3 orders of magnitude lower than ours). We have further ruled out TI surface states as responsible for the observed QHE and SdH oscillations in our samples by the following two control experiments. 1) We have deposited a thin layer (1 nm) of magnetic impurities (Ni) on the top surface of one sample. Such magnetic impurities have been suggested to strongly disrupt the TI surface states by breaking the time-reversal symmetry [28, 29]. However, we have not observed any noticeable effect of such deposited Ni on the magnetotransport features (SdH and QHE) discussed above. 2) We have also measured R_{xx} of a sample with electrodes placed on its side surface (with B still perpendicular to the surface, as well as to both c-axis and the current). While the TI surface state is supposed to exist on all the surfaces, we no longer observe any SdH oscillations (up to B = 18 T) in such side surface transport. In addition, our observed SdH oscillations give zero intercept in the LL fan diagram (Fig. 1b inset), in contrast to the finite intercept associated with Dirac fermions arising from TI surface states [30].

Several earlier experiments [14-18] have systematically studied the magnetotransport in Bi₂Se₃ samples with *n* ranging from ~10¹⁷ cm⁻³ to ~10¹⁹ cm⁻³. The SdH oscillations were observed for all B directions, and consistent with bulk carriers with a 3D Fermi surface (FS) that becomes moderately elongated along c-axis as *n* increases (with anisotropy factor < 2) [14-18]. No QHE was reported in these experiments. Our results, along with those from earlier experiments [11, 14-18] on less-doped Bi₂Se₃, demonstrate the rich electronic properties of Bi₂Se₃ and a remarkable "*dimensional crossover*" in its magnetotransport behavior (from 2D to 3D then back to 2D) in different doping regimes of bulk carrier densities (*n*): at very low *n* (<~10¹⁷ cm⁻³) with diminishing bulk conduction, a TI is manifested with 2D surface state transport [11]; at intermediate *n* (~10¹⁷ – ~10¹⁹ cm⁻³), the transport is dominated by the bulk, displaying 3D SdH [14-18]; at very high *n* (> ~3×10¹⁹ cm⁻³) as in our work, the bulk-dominated transport displays 2D-like SdH and QHE consistent with the bulk acting as many

parallel 2D conduction channels.

The exact physical mechanisms that may drive highly-doped Bi_2Se_3 into displaying layered bulk QHE are not yet clear. We note that the calculated band structure for Bi_2Se_3 [3] shows that the bulk FS should remain 3D at the level of *n* in our samples, although this not yet confirmed experimentally and further work is needed to understand bulk electronic state of Bi_2Se_3 at very high doping (including possible effects of impurities as well as magnetic fields). We also note that recent ARPES measurements [27,31] have revealed increased deformation and trigonal warping of the *bulk* conduction band (BCB) FS at such high *n*. More work is needed to understand whether the increased warping (and nesting) of BCB FS may drive instabilities (in the bulk) toward spin or charge density waves, as such density waves have been shown to be relevant for bulk QHE in several previous examples [23-26].

The values of R_{xx} minima (eg. Fig. 1 and 2) accompanying our quantized Hall (R_{xy}) plateaux are not close to zero as in usual QHE, indicating there is still dissipation in our samples at the "bulk" QH states. One possible source of such dissipation may be incomplete bulk localization related to the doping impurities or the coupling between the parallel 2D conducting layers in the bulk [32,33]. Another possible source of dissipation may be the non-chiral TI surface state on the side surfaces (parallel to the magnetic field), coexisting with the chiral edge states (which stack up to form a chiral surface state with many interesting predicted properties [32, 33]) in the multilayered "bulk" QHE system [34]. Further studies are needed to investigate the relative importance of different possible sources of dissipation in our experiments. We point out that the co-existence of the chiral surface state with the non-chiral TI surface state is a novel situation not present in previously studied bulk QHE systems, and the R_{xx} in the bulk QHE may potentially provide insights about the side TI surface state itself.

Our work also has important implications for transport studies of 3D TIs by providing a general caution that observing 2D transport behavior alone does not necessarily indicate TI surface state. Given the challenges associated with extracting 2D surface state transport from measuring a 3D sample whose bulk is often conducting, it is important to know other (non TI-surface-state) sources of carriers in the TI materials that could also give 2D transport features. For example, it has been shown that band-bending can generate a trivial (non-topological) 2DES on Bi₂Se₃ surfaces, coexisting with the 2D

Dirac fermions from the topological surface state [27]. The measurements presented here, performed on highly-doped n-type Bi₂Se₃, reveal that even the bulk carriers can display layered, 2D-like transport.

We acknowledge partial support from a Purdue Birck/MIND Center seed grant and Intel. The magnetotransport measurements were performed at National High Magnetic Field Laboratory (NHMFL), which is jointly supported by the National Science Foundation (DMR0654118) and the State of Florida. We thank E. Palm, L. Engel and Z. Jiang for experimental help. We also acknowledge discussions with J. P. Hu, Z. Fang and L. Balicas.

References

- [1] G. S. Nolas, J. Sharp, and H. J. Goldsmid, *Thermoelectrics: basic principles and new materials developments* (Springer, 2001).
- [2] Y. Xia *et al.*, Nature Phys. **5**, 398 (2009).
- [3] H. Zhang *et al.*, Nature Phys. **5**, 438 (2009).
- [4] X. L. Qi and S. C. Zhang, Phys. Today 63, 33 (2010).
- [5] M. Z. Hasan and C. L. Kane, Rev. Mod. Phys. 82, 3045 (2010).
- [6] J. E. Moore, Nature **464**, 194 (2010).
- [7] M. Z. Hasan and J. E. Moore, Annu. Rev. Cond. Matt. Phys. 2, 55 (2011).
- [8] H. C. Manoharan, Nature Nanotechnol. 5, 477 (2010).
- [9] P. Cheng *et al.*, Phys. Rev. Lett. **105**, 076801 (2010).
- [10] H. Peng *et al.*, Nature Mater. 9, 225 (2010).
- [11] J. G. Analytis *et al.*, Nature Phys. **6**, 960 (2010).
- [12] H. Steinberg et al., Nano Lett. 10, 5032 (2010)
- [13] J. Chen et al., Phys. Rev. Lett. 105, 176602 (2010)
- [14] H. Köhler and H. Fischer, Phys. Status Solidi (b) **69**, 349 (1975).
- [15] V. A. Kulbachinskii et al., Phys. Rev. B 59, 15733 (1999).

- [16] J. G. Analytis *et al.*, Phys. Rev. B **81**, 205407 (2010).
- [17] N. P. Butch *et al.*, Phys. Rev. B **81**, 241301 (2010).
- [18] K. Eto *et al.*, Phys. Rev. B **81**, 195309 (2010).
- [19] J. Qi et al., Appl. Phys. Lett 97, 182102 (2010).
- [20] D. Schoenberg, Magnetic Oscillations in Metals. (Cambridge University Press: London, 1984).
- [21] S. S. Hong *et al.*, Nano Lett. **10**, 3118 (2010).
- [22] H. Störmer et al., Phys. Rev. Lett. 56, 85 (1986).
- [23] J. R. Cooper *et al.*, Phys. Rev. Lett. **63**, 1984 (1989).
- [24] S. T. Hannahs *et al.*, Phys. Rev. Lett. **63**, 1988 (1989).
- [25] L. Balicas, G. Kriza and F. Williams, Phys. Rev. Lett. 75, 2000 (1995).
- [26] S. Hill *et al.*, Phys. Rev. B **58**, 10778 (1998).
- [27] M. Bianchi et al., Nat. Commun. 1, 128 (2010).
- [28] Y. L. Chen *et al.*, Science **329**, 659 (2010).
- [29] L. A. Wray et al., Nature Phys. 7, 32 (2011).
- [30] A. A. Taskin and Y. Ando, Physical Review B 84, 035301 (2011).
- [31] K. Kuroda et al., Phys. Rev. Lett. 105, 076802 (2010).
- [32] J. T. Chalker and A. Dohmen, Phys. Rev. Lett. 75, 4496 (1995)
- [33] L. Balents and M.P.A. Fisher, Phys. Rev. Lett. 76, 2782 (1996)

[34] The side surface TI surface state was also used to explain the non-vanishing (dissipative) R_{xx} in the QHE recently observed from the TI surface state on top and bottom surfaces in a 3D topological insulator of strained HgTe [35].

[35] C. Brune et al., Phys. Rev. Lett. 106, 126803 (2011)

Figures

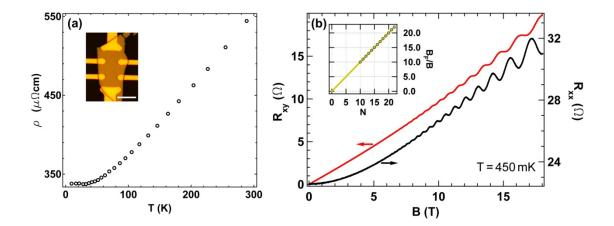


FIG. 1 (a) Temperature dependence of resistivity ρ in sample "A", displaying a metallic behavior. Inset shows the optical image of the sample (scale bar is 10 µm). (b) Hall resistance (R_{xy}) and four terminal longitudinal resistance (R_{xx}) of sample "A" as functions of perpendicular magnetic field (B) applied along c-axis (perpendicular to sample surface). Data presented were measured at T = 450 mK. Inset shows B_F/B at the magnetic field (B) positions of the observed minima in $R_{xx}(B)$, plotted against assigned LL index N. The solid line is a linear fit with slope 1±0.002 and N-axis intercept 0±0.03.

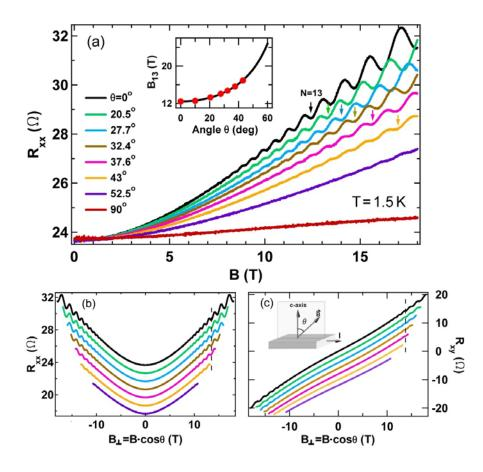


FIG. 2. (a) R_{xx} as a function of B measured at various tilt angles (θ). The minima (at $B = B_{13}$) in R_{xx} corresponding to N = 13 are labeled with arrows. The inset shows B_{13} varies with θ as $B_{13}(\theta = 0)/\cos(\theta)$ (black solid line), indicating a 2D transport behavior from the charge carriers. (b, c) R_{xx} and R_{xy} plotted as functions of $B_{\perp}=B\cdot\cos(\theta)$, respectively. The inset in Fig. 2c shows the schematic of the sample in a tilted magnetic field (B).

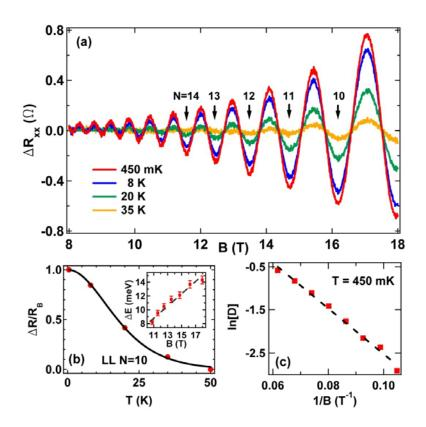


FIG. 3. (a) $\Delta R_{xx}(B)$, extracted from $R_{xx}(B)$ by subtracting a smooth background, at various temperatures (T). Arrows label selected LL indices. (b) T dependence of the relative amplitude of SdH oscillation in $\Delta R_{xx}(B)$ for the 10th LL. Solid line is a fit to Lifshitz-Kosevich formula, from which we extract LL energy gap ΔE . Inset shows ΔE as a function of B (magnetic field positions of minima in R_{xx} corresponding to different LLs), and the effective mass (m^{*} ~ 0.14m_e) is extracted from the slope of the linear fitting. (c) ln[D] (defined in the text) plotted as a function of 1/B. The Dingle temperature $T_D = 25$ K is calculated from the slope of the linear fit, corresponding to a carrier life time ~ 5×10^{-14} s and an effective mobility of ~620 cm²/Vs.

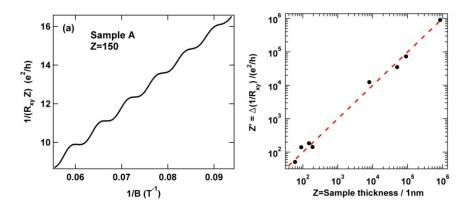


FIG. 4. (a) $1/R_{xy}$ divided by the number (Z = 150) of QLs plotted as a function of 1/B, displaying plateaus separated by $\sim e^2/h$ between adjacent LLs. (b) Z', step size between the plateaus in $1/R_{xy}$ in unit of e^2/h , plotted against measured number (Z) of QLs for multiple samples of different thickness. The dotted line labeling Z'=Z is a guide to eyes. These samples were grown at two different sources (Purdue and Fudan Universities) with bulk carrier densities (as determined by low B Hall effect) ranging from $\sim 3 \times 10^{19}$ cm⁻³ to $\sim 6 \times 10^{19}$ cm⁻³. The observed $1/R_{xy}$ is interpreted as due to contribution from many parallel 2D conduction channels (each found to be ~ 2 nm (2QL) in thickness, see text for more details).