Mirror & hidden sector dark matter in the light of new CoGeNT data

R. Foot¹

ARC Centre of Excellence for Particle Physics at the Terascale, School of Physics, University of Melbourne, Victoria 3010 Australia

The CoGeNT collaboration has recently made available new data collected over a period of 15 months. In addition to more accurately measuring the spectrum of nuclear recoil candidate events they have announced evidence for an annual modulation signal. We examine the implications of these new results within the context of mirror/hidden sector dark matter models. We find that the new CoGeNT data can be explained within this framework with parameter space consistent with the DAMA annual modulation signal, and the null results of the other experiments. We also point out that the CoGeNT spectrum at low energies is observed to obey $dR/dE_R \propto 1/E_R^2$ which suggests that dark matter interacts via Rutherford scattering rather than the more commonly assumed contact (four-fermion) interaction.

¹E-mail address: rfoot@unimelb.edu.au

The CoGeNT experiment operating in the Soudan Underground Laboratory has been searching for light dark matter interactions with a low energy threshold P-type Point Contact germanium detector[1, 2]. They have obtained a low energy spectrum which is not readily explainable in terms of known background sources, and is consistent with elastic scattering of light dark matter particles[3, 4, 5]. Recently, 15 months of data has been analyzed[2] which greatly improves the measurement of the low energy spectrum and appears to be annually modulated with a phase consistent with dark matter expectations[6]. This further strengthens the dark matter interpretation of the CoGeNT low energy spectrum.

The recent CoGeNT results also reinforce the long standing observation of the DAMA collaboration of an annual modulation signal in their NaI detector[7, 8]. The DAMA signal is extremely impressive with statistical significance of 8.9 sigma with phase and period in agreement with the dark matter expectations to high accuracy. Attempts to interpret the DAMA signal in terms of a hypothetical background have become more and more implausible, and there is ample reason to be confident that DAMA and now CoGeNT have observed dark matter.

The positive results of DAMA and CoGeNT together with the null results of very sensitive, but higher threshold experiments such as CDMS[9] and XENON100[10] suggest that dark matter is light ($\stackrel{\sim}{\sim}$ 30 GeV). Having dark matter light, has long been known to alleviate the tension between DAMA and the higher threshold experiments[11] (see also ref.[12]). However, the sensitivity of the higher threshold experiments has got to the point where there is now some tension between DAMA/CoGeNT and e.g. XENON10. XENON100, CDMS/Si, CDMS/Ge when interpreted in terms of standard WIMPs even if they are light[13]. Another issue is that the allowed parameter regions for the DAMA and CoGeNT signals, although close together do not significantly overlap in the standard WIMP framework[5]. It turns out that both of these difficulties can be resolved if dark matter is not only light, but assumed to be multi-component and self interacting.

A generic example of this [14] is dark matter from a hidden sector, which contains an unbroken U(1) gauge interaction which is mixed with the standard $U(1)_Y$ via renormalizable kinetic mixing interaction: [15]

$$\mathcal{L}_{mix} = \frac{\epsilon'}{2\cos\theta_{w}} F^{\mu\nu} F'_{\mu\nu} \tag{1}$$

where $F_{\mu\nu}$ is the standard $U(1)_Y$ gauge boson field strength tensor, and $F'_{\mu\nu}$ is the field strength tensor for the hidden sector U(1)'. This interaction enables hidden sector U(1)' charged particles (of charge Qe) to couple to ordinary photons with electric charge $Qe'e \equiv ee$. We consider the case where the hidden sector contains two (or more) stable U(1)' charged dark matter particles, F_1 and F_2 with masses m_1 and m_2 [F_1 and F_2 can be fermionic or bosonic]. Under the standard assumptions of a dark halo forming an isothermal sphere the condition of hydrostatic equilibrium relates the temperature of the particles to the galactic rotational velocity, v_{rot} :

$$T = \frac{1}{2}\bar{m}v_{rot}^2 \tag{2}$$

where $\bar{m} \equiv \frac{n_{F_1} m_1 + n_{F_2} m_2}{n_{F_1} + n_{F_2}}$ is the mean mass of the particles in the galactic halo. We have assumed that the self interactions are sufficiently strong so that they thermalize

the hidden sector particles. Evidently, the dark matter particles form a Maxwellian distribution with $f_i(v) = exp(-E/T) = exp(-\frac{1}{2}m_iv^2/T) = exp[-v^2/v_0^2(i)]$ where

$$v_0(i) = v_{rot} \sqrt{\frac{\bar{m}}{m_i}} \ . \tag{3}$$

With the assumptions that $m_2 >> m_1$ and that the abundance of F_2 is much less than F_1 , we have that $v_0^2(F_2) \ll v_{rot}^2$. The narrow velocity dispersion (recall $\sigma_v^2 = 3v_0^2/2$) can greatly reduce the rate of dark matter interactions in higher threshold experiments such as XENON100 whilst still explaining the signals in the lower threshold DAMA and CoGeNT experiments.

While generic hidden sector models are interesting in their own right and have been studied in some detail (see e.g. ref. [16]), I consider mirror dark matter as the best motivated example of such a multi-component self-interacting theory. Recall, mirror dark matter posits that the inferred dark matter in the Universe arises from a hidden sector which is an exact copy of the standard model sector [17] (for a review and more complete list of references see ref.[18])². That is, a spectrum of dark matter particles of known masses are predicted: e', H', He', O', Fe', ... (with $m_{e'} = m_e, m_{H'} = m_H, \text{ etc}$). The galactic halo is then presumed to be composed predominately of a spherically distributed self interacting mirror particle plasma comprising these particles [20]. Kinetic mixing of the $U(1)_Y$ and its mirror counterpart allows ordinary and mirror particles to interact with each other and can thereby explain the direct detection experiments [3, 4, 11]. The simplest scenario involves kinetic mixing induced elastic (Rutherford) scattering of the dominant mirror metal component, A', off target nuclei. [The He' and H' components are too light to give a signal above the DAMA/CoGeNT energy threshold. Previous work[3, 4] (see also ref.[11, 14]) has shown that such elastic scattering can explain the normalization and energy dependence of the DAMA annual modulation amplitude and also the initial (56 day) CoGeNT spectrum consistently with the null results of the other experiments, and yields a measurement of $\epsilon \sqrt{\xi_{A'}}$ and $m_{A'}$:

$$\epsilon\sqrt{\xi_{A'}} \approx (7\pm 3) \times 10^{-10},$$

$$\frac{m_{A'}}{m_p} \approx 22\pm 8 \tag{4}$$

where $\xi_{A'} \equiv n_{A'} m_{A'}/(0.3 \, GeV/cm^3)$ is the halo mass fraction of the species A' and m_p is the proton mass. The measured value of $m_{A'}/m_p$ is consistent with $A' \sim O'$, which by analogy with the ordinary matter sector would be the naive expectation, while kinetic mixing with magnitude $\epsilon \sim 10^{-9}$ is consistent with laboratory, astrophysical and cosmological constraints[21] and has a number of fascinating applications[21, 18, 22].

The interaction rate in experiments depends on the halo distribution function and the interaction cross-section. The former is expected to be a Maxwellian distribution, $f_i(v) = exp[-v^2/v_0^2(i)]$, with $v_0(i)$ depending on \bar{m} , as discussed above.

²Note that successful big bang nucleosynthesis and successful large scale structure requires effectively asymmetric initial conditions in the early Universe, $T' \ll T$ and $n_{b'}/n_b \approx 5$. See ref.[19] for further discussions.

In the mirror dark matter case, \bar{m} is expected to be around 1 GeV, but with significant uncertainties[3, 4]. Generally it has been found[3] that the dark matter detection experiments are relatively insensitive to the precise value of $v_0(A')$ so long as $v_0^2(A') \ll v_{rot}^2$. Kinetic mixing induced elastic Rutherford scattering is particularly natural in mirror/hidden sector models as it arises from the renormalizable interaction, Eq.(1). In the present study we again assume that it is the dominant interaction mechanism coupling ordinary and dark matter. The cross-section for a dark matter particle of charge ϵe to elastically scatter off an ordinary nucleus (presumed at rest with mass and atomic numbers A, Z) is given by[11]:³

$$\frac{d\sigma}{dE_R} = \frac{\lambda}{E_R^2 v^2} \tag{5}$$

where

$$\lambda \equiv \frac{2\pi\epsilon^2 Z^2 \alpha^2}{m_A} F_A^2(qr_A) \tag{6}$$

and $F_A(qr_A)$ is the form factor which takes into account the finite size of the nuclei. In the case where dark matter particles also have finite size, as in the mirror dark matter case, a form factor for those particles also needs to be included. [For elastic scattering of mirror nuclei, A', of atomic number Z' we must replace $\epsilon \to Z'\epsilon$ in the above cross-section formula]. A simple analytic expression for the form factor, which we adopt in our numerical work, is the one proposed by Helm[23, 24].

The event rate is given by:

$$\frac{dR}{dE_R} = N_T n_{A'} \int_{|\mathbf{v}| > v_{min}}^{\infty} \frac{d\sigma}{dE_R} \frac{f_{A'}(\mathbf{v}, \mathbf{v}_E)}{k} |\mathbf{v}| d^3 v \tag{7}$$

where N_T is the number of target nuclei per kg of detector and $n_{A'} = \rho_{dm} \xi_{A'}/m_{A'}$ is the number density of halo dark matter particles A' at the Earth's location (we take $\rho_{dm} = 0.3 \ GeV/cm^3$). Here \mathbf{v} is the velocity of the halo particles relative to the Earth and \mathbf{v}_E is the velocity of the Earth relative to the galactic halo. The integration limit, v_{min} , is given by the kinematic relation:

$$v_{min} = \sqrt{\frac{(m_A + m_{A'})^2 E_R}{2m_A m_{A'}^2}} . {8}$$

The halo distribution function in the reference frame of the Earth is given by, $f_{A'}(\mathbf{v}, \mathbf{v}_E)/k = (\pi v_0^2[A'])^{-3/2} exp(-(\mathbf{v}+\mathbf{v}_E)^2/v_0^2[A'])$. The integral, Eq.(7), can easily be evaluated in terms of error functions[14, 24] and numerically solved.

To compare with the measured event rate, we must include detector resolution effects and overall detection efficiency (when the latter is not already included in the experimental results):

$$\frac{dR}{dE_R^m} = \epsilon_f(E_R^m) \frac{1}{\sqrt{2\pi}\sigma_{res}} \int \frac{dR}{dE_R} e^{-(E_R - E_R^m)^2/2\sigma_{res}^2} dE_R \tag{9}$$

³We employ natural units where $\hbar = c = 1$.

where E_R^m is the measured energy and σ_{res} describes the resolution. The measured energy is typically in keVee units (ionization/scintillation energy). For nuclear recoils in the absence of any channeling, keVee = keV/q, where q < 1 is the relevant quenching factor. Channeled events, where target atoms travel down crystal axis and planes, have $q \simeq 1$. In light of recent theoretical studies[25], we assume that the channeling fraction is negligible. It is of course still possible that channeling could play some role, which could modify the favoured regions of parameter space somewhat.

For this study we consider two of the simplest examples of multi-component dark matter models. Following our earlier works[3, 4, 14, 11] we consider mirror dark matter with a dominant mirror metal component, A', of atomic number Z'. In this case the electric charge of the dark matter particle is $\epsilon Z'e$. ⁴ The quantity $v_0(A')$ is obtained from Eq.(3) with $\bar{m} \simeq 1.1$ GeV, which corresponds to a He' dominated halo, $Y_{He'} \simeq 0.9$, expected[26] for $\epsilon \sim 10^{-9}$. We also consider the more generic two component F_1 , F_2 hidden sector dark matter model discussed above, in which case v_0 is less constrained.

One can define a χ^2 quantity and compare these theories with experiment. We consider the reference point $v_{rot} = 240 \text{ km/s}$ which is representative of recent measurements for the local rotational velocity[27]. The data we consider consists of (a) the CoGeNT energy spectrum: 31 bins of width $\Delta E \simeq 0.05$ keVee given in the inset of figure 1 of ref.[2]. This spectrum has already been corrected for efficiency and stripped of background components. (b) The DAMA annual modulation energy spectrum in the energy range 2 < E(keVee) < 8. We have taken into account systematic uncertainties in energy scale by minimizing χ^2 over a 20% variation in quenching factors, i.e. $q_{Na} = 0.30 \pm 0.06$, $q_I = 0.09 \pm 0.02$ for DAMA and $q_{Ge} = 0.21 \pm 0.04$ for CoGeNT. The mirror dark matter candidate provides an excellent fit to the data, with $\chi^2_{min}/d.o.f$ values of 23.1/29 for data set (a), and 8.9/10 for data set (b).⁵ Favoured regions in the $\epsilon\sqrt{\xi_{A'}}, m_{A'}$ plane can be obtained by evaluating contours corresponding to $\chi^2(\epsilon\sqrt{\xi_{A'}},m_{A'})=\chi^2_{min}+9$ (roughly 99% C.L. allowed region). In figure 1 we show the parameter regions favoured by the data for the $v_{rot} = 240 \text{ km/s}$ reference point. The favoured regions for the DAMA and CoGeNT signals are in as good an agreement as one might expect given the systematic uncertainties which we have not considered including the fiducial bulk volume uncertainty in CoGeNT of $\sim 10\%$ and variation of v_{rot} within its estimated $\sim 10\%$ uncertainty.

⁴In our numerical work we allow A', Z', to have non-integer values, with Z' = A'/2. Since the realistic case will involve a spectrum of elements, the effective mass can be non-integer.

⁵The low CoGeNT threshold of 0.45 keVee potentially makes the experiment sensitive to the e' component via e'-electron scattering, which would be expected to lead to a large rise in event rate at low energies[28]. The data is adequately fit by A' - Ge elastic scattering, with no evidence for an extra e' - e scattering contribution. This suggests that the e' halo component has a lower temperature than the mirror nuclei component. Such a scenario is possible due to the inefficient energy transfer between the light e' and much heavier mirror nuclei.

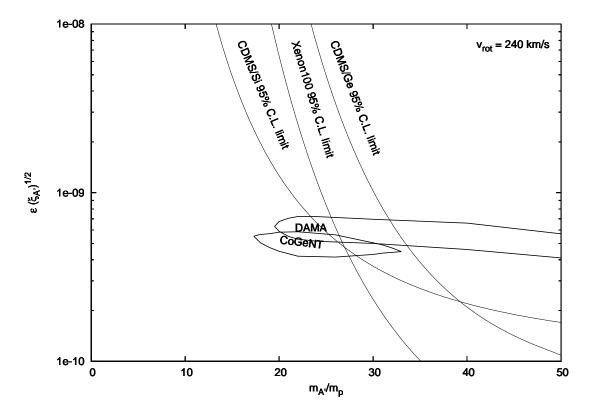


Figure 1: CoGeNT and DAMA 99% C.L. favoured parameter $(m_{A'}, \epsilon \sqrt{\xi_{A'}})$ regions for the mirror dark matter model. The reference point $v_{rot} = 240$ km/s is assumed. Also shown are the 95% exclusion curves evaluated from the null results of XENON100, CDMS/Si and CDMS/Ge.

Also displayed in figure 1 is the 95% exclusion limits evaluated for the CDMS/Si[29], CDMS/Ge[9] and XENON100[10] experiments⁶. In computing these limits, we have conservatively taken the energy thresholds of these experiments to be 20% higher than the advertised values, to allow for systematic uncertainties in energy calibration and quenching factor ⁷. We also show in figure 2a,b, the predicted results for each data set for a particular parameter point near the global best fit, as well as a point near the best fit for each data set considered separately.

 $^{^6}$ There are also lower threshold analysis by XENON10[30] and CDMS[31] collaborations. However when systematic uncertainties are properly incorporated, neither analysis is capable of excluding light dark matter explanations of the DAMA/CoGeNT signal[32].

⁷Within the mirror dark matter framework the higher threshold experiments such as CDMS/Ge and XENON100 have an important role in probing the heavier $\sim Fe'$ component[33].

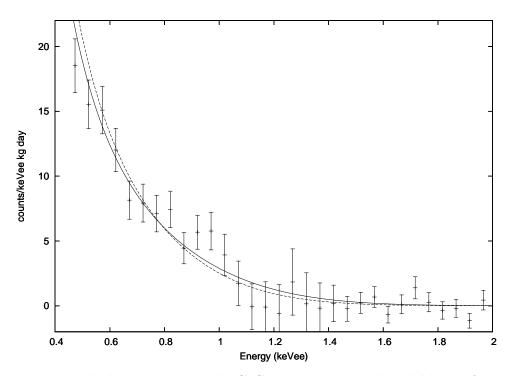


Figure 2a: Mirror dark matter versus the CoGeNT spectrum. The solid line is for a point near the CoGeNT best fit $[m_{A'}/m_p=26,\ \epsilon\sqrt{\xi_{A'}}=5.2\times10^{-10}]$ while the dashed line is for a point near the global best fit $[m_{A'}/m_p=24,\ \epsilon\sqrt{\xi_{A'}}=5.7\times10^{-10}]$.

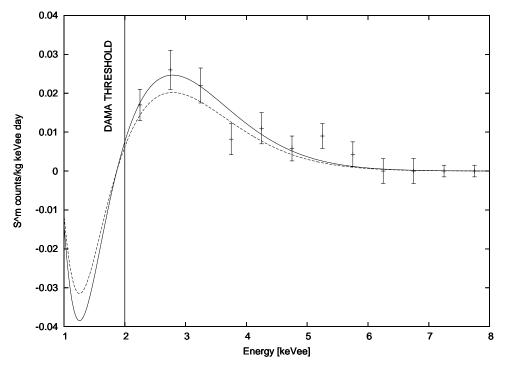


Figure 2b: Mirror dark matter versus the DAMA annual modulation spectrum. The solid line is for a point near the DAMA best fit $[m_{A'}/m_p=24,\ \epsilon\sqrt{\xi_{A'}}=6.3\times 10^{-10}]$ while the dashed line is for the point near the global best fit considered in figure 2a $[m_{A'}/m_p=24,\ \epsilon\sqrt{\xi_{A'}}=5.7\times 10^{-10}]$.

It is interesting to compare the 15 month CoGeNT favoured region, as shown in figure 1, with results for the same model obtained with the initial 56 days of data[3, 4]. The current favoured region is significantly reduced in size. CoGeNT data now feature an upper limit on $m_{A'} \lesssim 30$ GeV, which is also supported by the null results of XENON100 and CDMS/Si.

The CoGeNT collaboration report[2] evidence for an annual modulation signal in their data at about 2.8σ C.L. The amplitude of the modulation, averaged over 0.5 < E(keVee) < 3.0, is measured to be roughly $A \approx 0.46 \pm 0.17$ cpd/kg/keVee. This assumes the amplitude and phase are set to theoretical expectations, while a larger amplitude is preferred if the phase is left free. For the theories offered here, we find that the CoGeNT annual modulation amplitude (averaged over 0.5 < E(keVee) < 3.0) is typically around ~ 0.12 cpd/kg/keVee for the parameter region near the global best fit, and does not get above 0.20 for any parameter point in the global 99% C.L. favoured parameter region (for the reference point $v_{rot} = 240$ km/s). Thus we find an annual modulation somewhat below the CoGeNT central value. This difference, though, is not currently, statistically significant, representing only a 1.5-2 sigma downward fluctuation from the central value measured in the 15×0.33 month-kg data sample. Obviously future data, especially the measurement of the energy spectrum of the annual modulation amplitude, will be important tests of the theories considered here.

Similar results hold for the more generic two component F_1 , F_2 hidden sector dark matter model discussed earlier. For definiteness we have assumed the same v_0 value for F_2 (i.e. same \bar{m} value) as for A' in mirror dark matter. We have computed the χ^2 as before, minimizing over systematic uncertainties in quenching factor. The best fit features $\chi^2_{min}/d.o.f$ values of 23.0/29 for the CoGeNT data set (a), and 9.2/10 for the DAMA data set (b). The parameter range favoured by the CoGeNT and DAMA data sets (a) and (b) discussed above is given in figure 3 for this case. Note that since the electric charge of F_2 is ϵe rather than $Z'\epsilon e$ the allowed region is shifted c.f. the mirror matter case: $\epsilon \leftrightarrow \epsilon/Z'$. We have also found that the model can fit the data for a wide range of $v_0(i)$ values: $v_0(i) \lesssim 140 \ km/s$.

The explanation of the DAMA/LIBRA and CoGeNT experiments offered here has a number of interesting features. As noted previously[4] the signals seen in these experiments arise predominately from dark matter particle interactions in the body of their Maxwellian velocity distribution rather than the tail (as in the model of ref.[12, 5]). Because of this, we do not have a great deal of freedom in modifying the predicted shape of the spectrum, and thus the agreement of the model with the spectrum observed by CoGeNT is a non-trivial test of the theory. In fact in the $v_0^2(A')/v_{rot}^2 \to 0$ limit, the energy dependence of dR/dE_R [Eq.(7)] follows exactly that of $d\sigma/dE_R$ and is proportional to $1/E_R^2$ for $v_{min} < v_{rot}$ and $d\sigma/dE_R = 0$ for $v_{min} > v_{rot}$. [Excepting here the energy dependence of the form factor which is relatively minor for $E_R \lesssim 1$ keVee in germanium]. The $1/E_R^2$ dependence of $d\sigma/dE_R$ follows directly from the masslessness of the exchanged photon in the Feynman diagram describing the interaction and is thus a distinctive feature of dark matter interacting via Rutherford scattering. For finite $v_0(A')/v_{rot}$ the $1/E_R^2$ behaviour is

expected provided that E_R is sufficiently small that $v_{min} \lesssim v_{rot}$, i.e. for

$$E_R \lesssim \frac{2m_A m_{A'}^2}{(m_A + m_{A'})^2} v_{rot}^2 .$$
 (10)

For A = Ge, $v_{rot} = 240$ km/s and $m_{A'} \gtrsim 18$ GeV (the latter suggested by the fit to the DAMA annual modulation signal), we have

$$\frac{dR}{dE_R} \propto \frac{1}{E_R^2} \tag{11}$$

for $E_R \lesssim 1$ keVee. This prediction is impressively consistent with the observations as indicated in figure 4. CoGeNT's spectrum falls off more rapidly than $1/E_R^2$ at $E_R \gtrsim 1$ keVee. This suggests the onset of the kinematic threshold $v_{min} \gtrsim v_{rot}$ at these energies and is the origin of the $m \lesssim 30$ GeV upper limit indicated in figures 1,3.

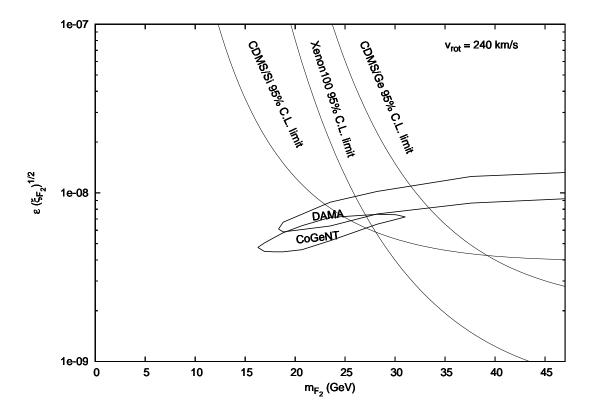


Figure 3: CoGeNT and DAMA 99% C.L. favoured parameter $(m_{F_2}, \epsilon \sqrt{\xi_{F_2}})$ regions for the generic hidden sector dark matter model discussed in the text. The reference point $v_{rot} = 240 \text{ km/s}$ is assumed. Also shown are the 95% exclusion curves evaluated from the null results of the XENON100, CDMS/Si and CDMS/Ge experiments.

The dark matter explanation of CoGeNT's spectrum offered here can be compared with the model of ref.[12, 5] which features WIMPS elastically scattering via

a contact (four fermion) interaction rather than via Rutherford scattering. The contact interaction produces a flat (in E_R) cross-section, excepting the mild (at these energies) recoil energy dependence of the form factor. A rapidly falling spectrum would then only be expected if dark matter particles are so light that only particles in the tail of the halo velocity distribution can lead to recoils with enough energy to be observed. In such a scenario the shape of the dR/dE_R spectrum necessarily depends very sensitively on m_{wimp} . Only for $m_{wimp} \simeq 7.0$ GeV (and with standard assumptions)[2] can that model account for the observed spectrum energy dependence $dR/dE_R \sim 1/E_R^2$ at low E_R . However the energy dependence is accommodated, rather than explained, which is in contrast to the Rutherford scattering scenarios considered here.

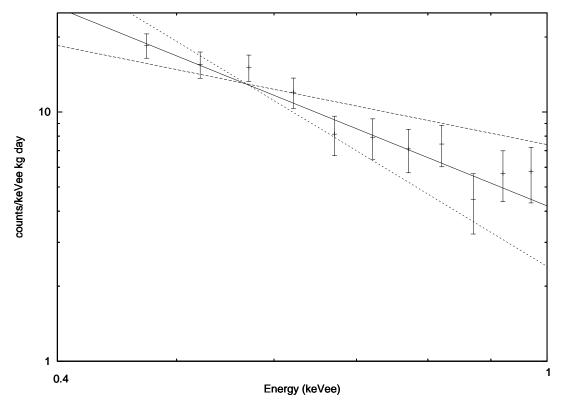


Figure 4: Low energy CoGeNT spectrum compared with $dR/dE_R \propto 1/E_R^n$ where n=1 (dashed line), n=2 (solid line) and n=3 (dotted line). The data clearly favour the n=2 case, which is expected in the mirror dark matter/hidden sector models considered here, and is characteristic of dark matter interacting via elastic Rutherford scattering.

Future experiments should be able to more clearly distinguish mirror/hidden sector models from other theoretical explanations - such as the ones discussed in ref.[12, 5] and many others considered in recent literature - by e.g. precise measurements of the annual modulation energy spectrum. The mirror/hidden sector models predict a characteristic change in sign of the annual modulation amplitude at low energies (see figure 6 of ref.[4]). Distinguishing the mirror dark matter case from the more generic hidden sector model might prove more challenging. Whilst the two

theories give essentially identical results for the DAMA/CoGeNT experiments mirror dark matter predicts a spectrum of particles of known masses. In particular the scattering of low mass components, e' on electrons and He'/H' on target nuclei can ultimately be seen in very low threshold experiments. Higher mass sub-components, such as a $\sim Fe'$ or $\sim Ca'$ component would also be expected and should ultimately be observed if dark matter is of the mirror type.

In conclusion, we have examined mirror/hidden sector dark matter in the light of CoGeNT's more precisely measured spectrum and annual modulation signal[2]. The CoGeNT spectrum is observed to obey $dR/dE_R \propto 1/E_R^2$ at low energies which suggests that dark matter interacts via a massless or light mediator (Rutherford scattering) rather than the more commonly assumed contact (four-fermion) interaction. Such Rutherford scattering is a feature of mirror and more generic hidden sector dark matter models considered here and in previous works[3, 4, 14, 11]. We have found that such models provide an excellent fit to the data which is easily consistent with the null results of the sensitive but higher threshold experiments, such as CDMS and XENON100. The next generation P-type Point Contact detectors, including CoGeNT(C-4), MAJORANA, GERDA and CDEX should be able to provide a decisive test of these models by e.g. a precise measurement of the annual modulation energy spectrum. These and other experiments are awaited with interest.

Acknowledgments

This work was supported by the Australian Research Council.

References

- [1] C. E. Aalseth *et al.* (CoGeNT Collaboration), Phys. Rev. Lett. 106: 131301 (2011) [arXiv:1002.4703].
- [2] C. E. Aalseth et al. (CoGeNT Collaboration), arXiv: 1106.0650.
- [3] R. Foot, Phys. Lett. B692: 65 (2010) [arXiv: 1004.1424].
- [4] R. Foot, Phys. Rev. D82: 095001 (2010) [arXiv: 1008.0685].
- [5] D. Hooper, J. I. Collar, J. Hall and D. McKinsey, Phys. Rev. D82: 123509 (2010) [arXiv: 1007.1005].
- [6] A. K. Drukier, K. Freese and D. N. Spergel, Phys. Rev. D33, 3495 (1986); K. Freese, J. A. Frieman and A. Gould, Phys. Rev. D37, 3388 (1988).
- [7] R. Bernabei et al. (DAMA Collaboration), Riv. Nuovo Cimento. 26, 1 (2003)
 [astro-ph/0307403]; Int. J. Mod. Phys. D13, 2127 (2004); Phys. Lett. B480, 23 (2000).
- [8] R. Bernabei *et al.* (DAMA Collaboration), Eur. Phys. J. C56: 333 (2008) [arXiv:0804.2741]; Eur. Phys. J. C67, 39 (2010) [arXiv: 1002.1028].

- [9] Z. Ahmed *et al* (CDMS Collaboration), Science 327: 1619 (2010) [arXiv: 0912.3592].
- [10] E. Aprile et al. (XENON100 Collaboration), arXiv: 1104.3121.
- [11] R. Foot, Phys. Rev. D69, 036001 (2004) [hep-ph/0308254]; astro-ph/0403043;
 Mod. Phys. Lett. A19, 1841 (2004) [astro-ph/0405362]; Phys. Rev. D74, 023514 (2006) [astro-ph/0510705].
- [12] P. Gondolo and G. Gelmini, Phys. Rev. D71: 123520 (2005) [hep-ph/0504010].
- [13] C. Savage, G. Gelmini, P. Gondolo and K. Freese, Phys. Rev. D83: 055002 (2011) [arXiv: 1006.0972].
- [14] R. Foot, Phys. Rev. D78, 043529 (2008) [arXiv: 0804.4518].
- [15] R. Foot and X-G. He, Phys. Lett. B267, 509 (1991).
- [16] J. L. Feng, M. Kaplinghat, H. Tu and H-B. Yu, JCAP 0907, 004 (2009) [arXiv: 0905.3039].
- [17] R. Foot, H. Lew and R. R. Volkas, Phys. Lett. B272, 67 (1991); Mod. Phys. Lett. A7, 2567 (1992).
- [18] R. Foot, Int. J. Mod. Phys. D13, 2161 (2004) [astro-ph/0407623]; P. Ciarcelluti, Int. J. Mod. Phys. D19: 2151 (2010) [arXiv: 1102.5530].
- [19] H. M. Hodges, Phys. Rev. D47, 456 (1993); Z. Berezhiani, D. Comelli and F. L. Villante, Phys. Lett. B503, 362 (2001) [hep-ph/0008105]; L. Bento and Z. Berezhiani, Phys. Rev. Lett. 87, 231304 (2001) [hep-ph/0107281]; A. Yu. Ignatiev and R. R. Volkas, Phys. Rev. D68, 023518 (2003) [hep-ph/0304260]; R. Foot and R. R. Volkas, Phys. Rev. D68, 021304 (2003) [hep-ph/0304261]; Phys. Rev. D69, 123510 (2004) [hep-ph/0402267]; Z. Berezhiani, P. Ciarcelluti, D. Comelli and F. L. Villante, Int. J. Mod. Phys. D14, 107 (2005) [astro-ph/0312605]; P. Ciarcelluti, Int. J. Mod. Phys. D14, 187 (2005) [astro-ph/0409630]; Int. J. Mod. Phys. D14, 223 (2005) [astro-ph/0409633].
- [20] R. Foot and R. R. Volkas, Phys. Rev. D70, 123508 (2004) [astro-ph/0407522].
- [21] R. Foot, A. Yu. Ingatiev and R. R. Volkas, Phys. Lett. B503, 355 (2001) [arXiv: astro-ph/0011156]; R. Foot, Int. J. Mod. Phys. A19 3807 (2004) [astro-ph/0309330]; R. Foot and Z. K. Silagadze, Int. J. Mod. Phys. D14, 143 (2005) [astro-ph/0404515]; P. Ciarcelluti and R. Foot, Phys. Lett. B679, 278 (2009) [arXiv: 0809.4438]; R. Foot, Phys. Lett. B699, 230 (2011) [arXiv:1011.5078]. See also, S. Davidson, S. Hannestad and G. Raffelt, JHEP 5, 3 (2000) [arXiv: hep-ph/0001179].
- [22] R. Foot and S. Mitra, Astropart. Phys. 19, 739 (2003) [astro-ph/0211067];
 Phys. Lett. A315, 178 (2003) [cond-mat/0306561]; Phys. Lett. B558, 9 (2003) [astro-ph/0301229].

- [23] R. H, Helm, Phys. Rev. 104, 1466 (1956).
- [24] J. D. Lewin and P. F. Smith, Astropart. Phys. 6, 87 (1996).
- [25] N. Bozorgnia, G.B. Gelmini and P. Gondolo, JCAP 1011:019 (2010) [arXiv: 1006.3110]; JCAP 1011:028 (2010) [arXiv: 1008.3676].
- [26] P. Ciarcelluti and R. Foot, Phys. Lett. B690, 462 (2010) [arXiv:1003.0880].
- [27] A. Brunthaler *et al.* arXiv: 1102.5350.
- [28] R. Foot, Phys. Rev. D80, 091701 (2009) [arXiv: 0909.3126].
- [29] J. P. Filippini, Ph.D thesis, 2008.
- [30] J. Angle et al. (XENON10 Collaboration), arXiv: 1104.3088.
- [31] Z. Ahmed *et al.* (CDMS Collaboration), Phys. Rev. Lett. 106: 131302 (2011) [arXiv: 1011.2482].
- [32] J. I. Collar, arXiv: 1010.5187; 1103.3481.
- [33] R. Foot, Phys. Rev. D81, 087302 (2010) [arXiv:1001.0096].