Supercurrent in p-wave Holographic Superconductor

Hua-Bi Zeng¹, and Hong-Shi Zong^{1,2}

Department of Physics, Nanjing University, Nanjing 210093, China and
 Joint Center for Particle, Nuclear Physics and Cosmology, Nanjing 210093, China

Abstract

The p-wave holographic superconductor is studied with fixed DC supercurrents by introducing a non-vanishing vector potential. We find that at the critical temperature T_c which corresponding to zero current, the results are the same as Gindzburg-Landau (G-L) theory. These results include the critical current $j_c \sim (T_c - T)^{3/2}$, the squared ratio of the maximal, minimal condensate is equal to two thirds at a fixed temperature. All these results are also the same as the s-wave holographic superconductor.

I. INTRODUCTION

The correspondence between gravity theory and quantum field theory without gravity (gravity/gauge duality) [1–4] has provided a novel method to study the strong couple systems in condensed matter. The duality is a strong/weak duality, this means that we can study strong coupled field theory by researching the weak coupled quantum gravity theory on the bulk. Furthermore, in the large N limit we need only classic gravity in the bulk. We expect this novel method can be used to depict most of the phenomena in condensed matter theory (CMT)in future. One important application of AdS/CMT is the holographic superconductors. The holographic superconductors is possible due to the fact that a black hole coupled with matter fields will have hairs then will superconduct.[5]

There are many holographic models of superconductor with different matter sectors. The model of s-wave holographic superconductor contains a black hole and a charged scalar field coupled to the black hole.[6–10] If the charged scalar field is replaced by a charged symmetry traceless tensor field we get the d-wave holographic superconductor.[11–15] The phases of the s-wave holographic superconductor with fixed superfluidity velocity were studied in [16–18], phases with fixed DC current has been studied in [19], they find the s-wave holographic superconductor shows the same results as the G-L theory for superconducting films, for example, the first order phase transitions with current and the critical current $j_c \sim (T_c - T)^{3/2}$ close to T_c .

The p-wave model composed of a non-Abelian gauge fields (the matter sector) and a black hole background (the gravity sector) was first studied in [20]. The appear of superconductivity is due to a condensate of non-Abelian gauge fields in the theory. The properties of this non-Abelian holographic superconductor has been studied in [21–30]. In paper [23], we studied the properties of this model in constant external magnetic field. We also studied the coherence length and magnetic penetration depth at the critical temperature and we have get similar results as the s-wave holographic model, which are also the same as G-L theory. [24] This model with fixed superfluidity

velocity has also been studied in [25], the authors find that the phase transitions at small velocity is second order while turn to be first order at large velocity, this is the same as the s-wave model. With the familiarity between the two holographic superconductor models, we expected similar results of s-wave model with currents can also be appeared in the p-wave model. Indeed, the numerics give the expected G-L theory results near the critical temperature T_c for the p-wave model. These results are: a) At any fixed DC current the superconducting phase transition become first order. b) At a fixed temperature close to T_c the j_y versus v_y curve has exactly the same features as the G-L theory. c) The critical current $j_c \sim (T_c - T)^{3/2}$ near T_c . d) The squared ratio of the maximal, minimal condensate is equal to two thirds at a fixed temperature.

The organization of the paper is following. In section II, we firstly review the dual gravity theory of p-wave superconductor with current, the equations of motion are also given. Then by solving the equations numerically, we present our results, like the condensation versus temperature and the phase diagram. The compare of these results to G-L theory are also presented. In section III, we gives some results for the p+ip-wave superconductors with current, which are similar to the p-wave model. At last, the discussion and conclusions are presented in section IV.

II. p-WAVE HOLOGRAPHIC SUPERCONDUCTOR WITH CURRENT

In this section, we firstly review the action of non-Abelian holographic superconductor and give the equations of motion (EOMs) of the model with non-vanishing vector potential. After solving the EOMs numerically, we present the results and the physical meaning of them.

A. the dual gravity theory

The action of non-Abelian holographic superconductor include the Einstein-Hilbert action and a SU(2) gauge field, the Einstein-Yang-Mills(EYM) theory. It has the following action [5]

$$S_{\text{EYM}} = \int \sqrt{-g} d^4 x \left[\frac{1}{2\kappa_4^2} \left(R + \frac{6}{L^2} \right) - \frac{L^2}{2g_{\text{YM}}^2} \text{Tr}(F_{\mu\nu} F^{\mu\nu}) \right], \tag{II.1}$$

where $g_{\rm YM}$ is the gauge coupling constant and $F_{\mu\nu}=T^aF^a_{\mu\nu}=\partial_\mu A_\nu-\partial_\nu A_\mu-i[A_\mu,A_\nu]$ is the field strength of the gauge field $A=A_\mu dx^\mu=T^aA^a_\mu dx^\mu$. For the SU(2) gauge symmetry, $[T^a,T^b]=i\epsilon^{abc}T^c$ and ${\rm Tr}(T^aT^b)=\delta^{ab}/2$, where ϵ^{abc} is the totally antisymmetric tensor with $\epsilon^{123}=1$. The Yang-Mills Lagrangian becomes ${\rm Tr}(F_{\mu\nu}F^{\mu\nu})=F^a_{\mu\nu}F^{a\mu\nu}/2$ with the field strength components $F^a_{\mu\nu}=\partial_\mu A^a_\nu-\partial_\nu A^a_\mu+\epsilon^{abc}A^b_\mu A^c_\nu$.

orking in the probe limit in which the matter fields do not backreact on the metric as in Refs. [20–22] and taking the planar Schwarzchild-AdS ansatz, the black hole metric reads (we use mostly plus signature for the metric)

$$ds^{2} = -f(r)dt^{2} + \frac{dr^{2}}{f(r)} + \frac{r^{2}}{L^{2}}(dx^{2} + dy^{2}),$$
 (II.2)

where the metric function f(r) is

$$f(r) = \frac{r^2}{L^2} \left(1 - \frac{r_0^3}{r^3}\right). \tag{II.3}$$

L and r_0 are the radius of the AdS spacetime and the horizon radius of the black hole, respectively. They determine the Hawking temperature of the black hole,

$$T = \frac{3r_0}{4\pi L^2},\tag{II.4}$$

which is also the temperature of the dual gauge theory living on the boundary of the AdS spacetime.

It is convenient to introduce a new coordinate z = 1/r. The metric (II.2) then becomes

$$ds^{2} = \frac{1}{z^{2}}(-h(z)dt^{2} + dx^{2} + dy^{2} + \frac{dz^{2}}{h(z)}),$$
 (II.5)

where $h(z) = 1 - (z/z_h)^3$, $z_h = 1/r_0$ is the horizon, for convenience we set $z_h = 1$ in our calculation.

Using the Euler-Lagrange equations, one can obtain the equations of motion for the gauge fields,

$$\frac{1}{\sqrt{-g}}\partial_{\mu}\left(\sqrt{-g}F^{a\mu\nu}\right) + \epsilon^{abc}A_{u}^{b}F^{c\mu\nu} = 0. \tag{II.6}$$

For the p-wave backgrounds, in order to study the DC current of the model, we need non-vanish vector potential, then the ansatz takes the following form,

$$A = \phi(z)T^{3}dt + A_{\nu}^{3}(z)T^{3}dt + w(z)T^{1}dx.$$
 (II.7)

Here the U(1) subgroup of SU(2) generated by T^3 is identified to the electromagnetic gauge group [20] and ϕ is the electrostatic potential, which must vanish at the horizon for the gauge field A to be well-defined, but need not vanish at infinity. Thus the black hole can carry charge through the condensate w, which spontaneously breaks the U(1) gauge symmetry. This is a Higgs mechanism, but there are Goldstone bosons corresponding to changing the directions of the condensate in real space or gauge space. They must be visible in the bulk as normal modes or (more likely) quasi-normal modes. With this ansatz (II.7), we can derive the equations of motion,

$$(-1+z^3)^2 \frac{d^2w(z)}{dz^2} + 3z^2(-1+z^3) \frac{dw(z)}{dz} + \phi^2(z)w(z) + (-1+z^3)A_y^3(z)w(z) = 0, \text{ (II.8)}$$

$$(-1+z^3)\frac{d^2\phi''(z)}{dz^2} + \phi(z)w^2(z) = 0,$$
 (II.9)

and

$$(-1+z^3)\frac{d^2A_y^3(z)}{dz^2} + 3z^2\frac{dA_y^3(z)}{dz} + A_y^3(z)w^2(z) = 0.$$
 (II.10)

In order to solve the equations we also need the specify the boundary condition on both boundary and horizon. On the horizon $z = z_h$, we need the scalar potential ϕ to vanish at the horizon in order to make ϕdt to be finite. The fields w and A_y^3 to be regular at the horizon. On the boundary, the asymptotic behaviors of the three fields takes the following form,

$$w = \frac{\langle \mathcal{O} \rangle}{\sqrt{2}} z + \cdots, \tag{II.11}$$

$$\phi = \mu - \rho z + \cdots, \tag{II.12}$$

$$A_y^3 = v_y - j_y z + \cdots (II.13)$$

From the AdS/CFT dictionary we explain μ to be the chemical potential, ρ to be the charge density, v_y the superfluid velocity and j_y the supercurrent along the y direction of the boundary field theory. $\langle \mathcal{O} \rangle$ is the order parameter of the superconducting phase, and the constant term in Eq. (II.11) is set to vanish by requiring that that there is no source term in field theory action for the operator $\langle \mathcal{O} \rangle$.

Before solving the equations completely, we think about the non-superconducting state with vanishing w, then the solution of ϕ is $\phi = \mu(1-z)$. And the equation A_y^3 becomes

$$(-1+z^3)\frac{d^2A_y^3(z)}{dz^2} + 3z^2\frac{dA_y^3(z)}{dz} = 0.$$
 (II.14)

The solution of the equation takes the following form,

$$A_y^3(z) = c_1 + c_2\left(-\frac{\arctan(\frac{1+2z}{\sqrt{3}})}{\sqrt{3}} + \frac{1}{3}\log(z-1) - \frac{1}{6}\log(1+z+z^2)\right)$$
(II.15)

If we need the energy density near the horizon to be finite, c_2 must equal to zero. Since near the horizon, the term with $\log(z-1)$ gives a contribution to $F_{z,y}^3 \sim \partial_z A_y^3 \sim c_2 \frac{1}{z-1}$. Then the energy density near the horizon has a contribution form $g^{zz}g^{yy}F_{zy}^2$ diverge as 1/(z-1) at horizon $z_h=1$. This fact means that there is no supercurrent for the non-superconducting state since A_y^3 must be a constant. But the non-superconducting state can have a superfluidity. This also the same as s-wave holographic superconductor as discussed in [17]. We will come back to the issue again when we calculate the free energy later.

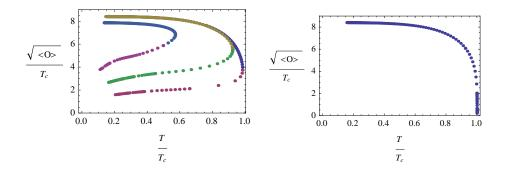


FIG. 1: The order parameter versus temperature for different values of current. On the left we plot $\langle \mathcal{O} \rangle$ of different temperatures for $j_y=1/10$, 1/100, 1/1000(from the right to the left). On the right is the $\langle \mathcal{O} \rangle$ via T curve for zero current, it is clear that the phase transition is of second order.

B. Order Parameter via Temperature

Studying the behaviors of p-wave model with supercurrent means that we have to solve the equations of motion with fixed j_y . Of course we also can solve the equations with a fixed v_y , which corresponding to studying the phases of the superconductor with superfluidity velocity, this has been done by in [26]. Firstly, an important property is to study how the order parameter changes along the temperature.

In Fig. 1 we can see that for a fixed temperature there are two solutions of order parameter when the supercurrent does not vanish. In the next section we will find that the state with lower order parameter takes a larger free energy than the state with higher order parameter and it's the unfavorable one. The critical temperature clearly is decreased when the current is increasing, which indicate that there is a critical current above which there is no superconductivity. The order of phase transition at the critical temperature for a fixed current should be first order, when we lower the temperature from a temperature above the critical temperature since the order parameter jump from zero to a finite value at the critical temperature. Such a jump will almost certainly change the energy and so require some latent heat, implying

the phase transition is of first order. This argument is the same as we will given by plotting the relation between the current j_y and the superfluid velocity v_y at a fixed temperature. This results is different from that has gotten for a fixed superfluidity velocity, in which at small velocity, the phase transition is still of second order, while the velocity become larger, the phase transition turned to be first order.[26]

C. The free energy

To confirm that the state with lower parameter is the unfavorable than the state with larger parameter, we have to compare the free energy between them. The free energy of the field theory is determined by the value of the Yang-Mills action (ignoring the back-reaction of the gauge fields on the metric)

$$S_{\rm YM} = \int d^4x \mathcal{L}_{YM} \tag{II.16}$$

evaluated on-shell up to boundary counter terms, $F = -TS_{os} + \cdots$, where the ellipsis denotes boundary terms that we should introduce to regulate the action if needed. The on-shell Yang-Mills action S_{os} is determined by plugging the equations of motion Eq. (II.8), Eq. (II.9) and Eq. (II.10) into the explicit form of the Yang-Mills Lagrangian. (omitting the irrelevant factor $1/4g_{YM}^2$),

$$S_{\text{os}} = \int d^3x (-\phi\phi' + 2z^2 fww' - A_y^3 (A_y^3)')|_{z=\epsilon} - \int d^3x \int_{\epsilon}^{z_h} dz \left(\frac{\phi^2 w^2}{1-z^3} + w^2 (A_y^3(z))^2 \right),$$
(II.17)

where we have used the coordinate z=1/r, and $z=\epsilon=0^+$ is the boundary of the AdS spacetime.

To regulate $S_{\rm os}$, it is important to choose an ensemble. By keeping μ fixed, we are working in the grand canonical ensemble without an additional boundary term. Near the boundary $z = \epsilon$, the fields ϕ and w are determined by Eq. (II.11), Eq. (II.12) and Eq. (II.13) and the three terms $-\phi\phi'$, $-A_y^3(A_y^3)'$ and $2z^2fww'$ in Eq. (II. 17) give $\mu\rho$, v_yj_y and $2w_0w_1$, respectively. We can see that the on-shell action $S_{\rm os}$

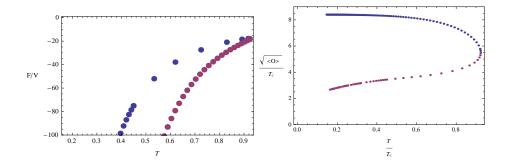


FIG. 2: For the value of $j_y = 1/100$, we plot the free energy of the superconducting phases. The red dots line corresponds to the points with a lower value of the condensate at a given temperature. We show on the right the corresponding plot of condensation versus T. One can see that the lower branch corresponds indeed to states with larger free energy and thus metastable.

is not divergent and no counter-terms are needed. Since w_0 is fixed to be zero, for a spatially homogenous system, the free energy density of the field theory takes the following form,

$$F/V = -\mu \rho - v_y j_y + \int_{\epsilon}^{z_h} dz \left(\frac{\phi^2 w^2}{1 - z^3} + w^2 (A_y^3(z))^2 \right), \tag{II.18}$$

where $V \equiv \int d^3x$.

In Fig.2 we present the free energy of fixed current $j_s = 1/100$ for the two branches of solution, it is obvious that the solution with higher order parameter has a lower free energy.

Of course, the best way to prove that the phase transition at the critical temperature is fist order is to compare the free energy between the superconducting state and normal state. This is not possible in this model we studied since there is no normal state with a fixed current as discussed in section A. However, with the fact that the order parameter goes discontinuously at the phase transition point, the conclusion that the phase transition is of first order should be no problem.

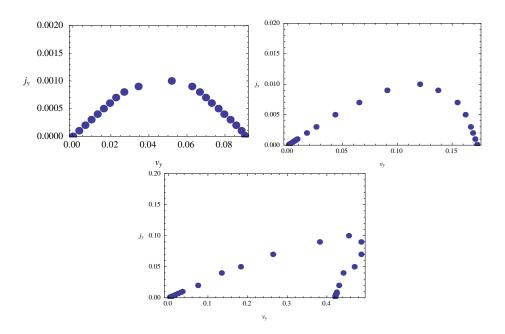


FIG. 3: Plots of the current j_y versus the superfluid velocity v_y at fixed temperature. The first two plots above corresponding to $T/T_c = 0.9836, 0.9229$ (from left to right), at which the critical currents j_c are 1/1000 and 1/100 respectively. The plots below is the result for $T/T_c = 0.4836$ corresponding to $j_c = 1/10$.

D. Current via the Superfluidity Velocity

Another physical quantity we can compare the gravity model of superconductor to the G-L theory is the relation between current and superfluidity velocity at a fixed temperature. And from the relation we can get the information of the phase transitions at the critical current or critical velocity.

The first two plots in Fig. 3 corresponding to the temperature $T/T_c = 0.9836, 0.9229$, for the two temperature the critical current are $j_s = 1/1000$ and $j_s = 1/100$ respectively. It is clearly that at the temperature close to the T_c , where the G-L theory works very well, the plots of j_y via v_y is the same as G-L theory. Frow these plots we also can know the order of phase transitions at critical current or critical velocity. The maximum current (the critical current) corresponding to a

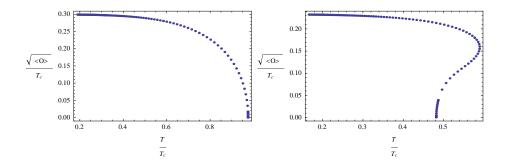


FIG. 4: The condensation versus temperature for a fixed velocity, on the left is $v_y = 0.1$ and the right is $v_y = 0.48$.

finite velocity, this means that at the phase transition point of the critical current, the velocity goes discontinuously, it is a first order transition as we have augured in section. While the maximum velocity corresponding to a vanishing current, which means that the phase transition at the critical velocity is of second order.

The third plots of a larger temperature $T/T_c = 0.4836$ is different, the maximum velocity corresponding to a non-vanishing current, which means that the phase transition at the critical velocity is of first order. So we can conclude that at small critical velocity, the phase transition is of second order and at large enough velocity, the phase transition becomes a first order one. These are consistent for the model with p+ip background at fixed superfluidity velocity.[26] We can also check our results by plotting the curve of order parameter via temperature for a fixed velocity in figure. From the Fig. 4 we see that for a small value of current $v_y = 0.1$, the condensation goes continuously at critical temperature, which means the phase transition is of second order. While for a larger value of current $v_y = 0.48$, which corresponding to the maximum value of current in the third curve of Fig.3, the condensation goes discontinuously at the critical temperature. This indicates the phase transition is of first order. The curve of condensation versus temperature like the right one is indeed a sign of first order phase transition as discussed in [16, 26].

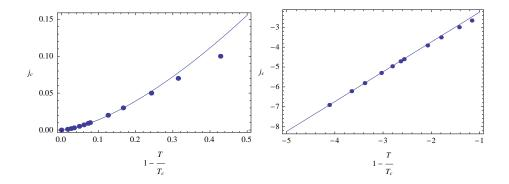


FIG. 5: Plot of the critical current versus the temperature. The right panel shows a log-log plot from which we can read-off the critical exponent, getting 1.497, which agrees with the expected GL scaling of 3/2 within numerical precision. The left panel shows the j_c versus $(1 - T/T_c)$, the solid line is $0.44(1 - T/T_c)^{3/2}$.

E. The Phase Diagram

In this subsection we study the critical current j_c for different T near T_c to compare the results to the G-L theory. As predicted by G-L theory, the j_c is proportional to $(Tc-T)^{3/2}$. As illustrated in Fig. 5 we find that this scaling is indeed obeyed by holographic superconductors for temperatures close to T_c . Another prediction of the G-L theory is that, at any fixed temperature, the norm of the condensate monotonically decreases with respect to the velocity from its maximum value s which corresponding to zero velocity and zero current. The critical current is reached before the maximum velocity as shown in Fig. 3. The norm of the condensate has an intermediate value $\langle \mathcal{O} \rangle_c$ at the maximum current. The G-L theory tells us that the squared ratio between $\langle \mathcal{O} \rangle_c$ and the maximum condensation $\langle \mathcal{O} \rangle_{\infty}$ is exactly 2/3. In Fig.6 we can see that this indeed the same case for the p-wave holographic superconductor.

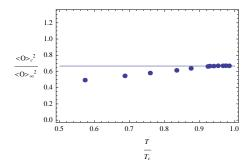


FIG. 6: Plot of the ratio $(\langle \mathcal{O} \rangle_c / \langle \mathcal{O} \rangle_{\infty})^2$ versus the temperature. The solid line corresponds to the value of 2/3 predicted by the G-L theory.

III. THE p + ip BACKGROUDS WITH CURRENT

The EYM theory with a p + ip background has the following ansatz, [21, 22]

$$A = \phi(z)T^{3}dt + A_{u}^{3}(z)T^{3}dt + w(z)T^{1}dx + w(z)T^{2}dy.$$
 (III.19)

With this ansatz, the EOMs are.

$$(-1+z^3)^2 \frac{d^2w(z)}{dz^2} + 3z^2(-1+z^3) \frac{dw(z)}{dz} + (-1+z^3)w^3(z) + \phi^2(z)w(z) + \frac{(-1+z^3)A_y^3(z)w(z)}{2} = 0,$$
(III.20)

$$(-1+z^3)\frac{d^2\phi''(z)}{dz^2} + 2\phi(z)w^2(z) = 0,$$
 (III.21)

and

$$(-1+z^3)\frac{d^2A_y^3(z)}{dz^2} + 3z^2\frac{dA_y^3(z)}{dz} + A_y^3(z)w^2(z) = 0.$$
 (III.22)

The boundary conditions for fields w, ϕ and A_y^3 are the same as the case of p-wave background discussed in section.

After solving the EOMs numerically, we find similar results as the p-wave holographic superconductor discussed in last section. We present these results in Fig 7, Fig 8 and Fig 9.

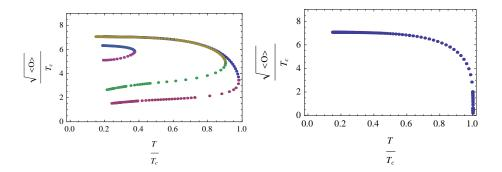


FIG. 7: The order parameter versus temperature for different values of current for the case of p+ip back ground. On the left we plot $\langle \mathcal{O} \rangle$ of different temperatures for $j_y=1/10$, 1/100, 1/1000 (from the right to the left). On the right is the $\langle \mathcal{O} \rangle$ via T curve for zero current.

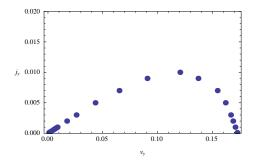


FIG. 8: Plots of the current j_y versus the superfluid velocity v_y for p + ip background at fixed temperature $T/T_c = 0.9284$, at which the critical current is 1/100.

IV. DISCUSSION AND CONCLUSION

In this paper, we studied the p-wave holographic superconductor with DC supercurrent, the results near the critical temperature shows many quantitative agreement with several properties of Ginzburg-Landau theory, for example the squared ratio of the maximal and minimal condensate is equal to two thirds, the critical current is proportion to $(T_c - T)^{3/2}$. The p + ip background is also studied which shows similar results and it is also the case for the s-wave holographic superconductor. It is an interesting thing that the non-Abelian holographic superconductors shows many sim-

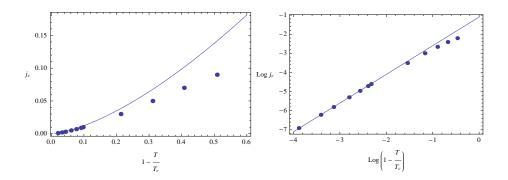


FIG. 9: Plot of the critical current versus the temperature for p + ip background. The right panel shows a log-log plot from which we can read-off the critical exponent, getting 1.498, which agrees with the expected G-L scaling of 3/2 within numerical precision. The left panel shows the j_c versus $(1 - T/T_c)$, the solid line is $0.39(1 - T/T_c)^{3/2}$.

ilar behaviors. Since all the results are obtained by numerical solution of EOMs, it is difficult to answer the reasons why the two models show similar results. Maybe an analytical analysis of the two models may further our understanding of the issue.[33]

V. ACKNOWLEDGEMENT

We especially thank professor C. P. Herzog for help on the numerics. We also would like to thank Wei-min Sun for valuable comments. This work is supported in part by the National Natural Science Foundation of China (under Grant Nos. 10775069 and 10935001) and the Research Fund for the Doctoral Program of Higher Education (Grant No. 20080284020).

J. M. Maldacena, "The large N limit of superconformal field theories and supergravity,"
 Adv. Theor. Math. Phys. 2 (1998) 231 [arXiv:hep-th/9711200].

^[2] S. S. Gubser, I. R. Klebanov and A. M. Polyakov, "Gauge Theory Correlators from Non-Critical String Theory," Phys. Lett. B 428, 105 (1998) [arXiv:hep-th/9802109].

- [3] E. Witten, "Anti-de Sitter space and holography," Adv. Theor. Math. Phys. 2, 253 (1998) [arXiv:hep-th/9802150].
- [4] O. Aharony, S. S. Gubser, J. M. Maldacena, H. Ooguri, and Y. Oz, "Large N Field Theories, String Theory and Gravity," Phys. Rept. 323, 183 (2000) [arXiv:hep-th/9905111].
- [5] S. S. Gubser, "Breaking an Abelian gauge symmetry near a black hole horizon," Phys. Rev. D 78, 065034 (2008).
- [6] C. P. Herzog, "Lectures on Holographic Superfluidity and Superconductivity," J. Phys. A 42 (2009) 343001 [arXiv:0904.1975 [hep-th]].
- [7] S. A. Hartnoll, C. P. Herzog and G. T. Horowitz, "Building a Holographic Superconductor," Phys. Rev. Lett. **101**, 031601 (2008) [arXiv:0803.3295 [hep-th]].
- [8] S. A. Hartnoll, C. P. Herzog and G. T. Horowitz, "Holographic Superconductors," JHEP 0812, 015 (2008) [arXiv:0810.1563 [hep-th]].
- [9] G. T. Horowitz and M. M. Roberts, "Holographic Superconductors with Various Condensates," Phys. Rev. D 78 126008 (2008) [arXiv:0810.1077 [hep-th]].
- [10] K. Maeda and T. Okamura, "Characteristic length of an AdS/CFT superconductor," Phys. Rev. D 78, 106006 (2008) [arXiv:0809.3079 [hep-th]].
- [11] Jiunn-Wei Chen, Ying-Jer Kao, Debaprasad Maity, Wen-Yu Wen, Chen-Pin Yeh, "Towards A Holographic Model of D-Wave Superconductors," Phys. Rev. D81:106008, 2010.
- [12] Francesco Benini, Christopher P. Herzog, and Amos Yarom, "Holographic Fermi arcs and a d-wave gap," [arXiv:1006.0731v1].
- [13] Francesco Benini, Christopher P. Herzog, Rakibur Rahman, Amos Yarom, "Gauge gravity duality for d-wave superconductors: prospects and challenges," [arXiv:1007.1981].
- [14] H. Zeng, Z. Fan, H. S. Zong, "Characteristic length of a Holographic Superconductor with d-wave gap," [arXiv:1006.5483 [hep-th]].
- [15] H. Zeng, Z. Fan, H. S. Zong, "d-wave Holographic Superconductor Vortex Lattice and

- Non-Abelian Holographic Superconductor Droplet," [arXiv:1007.4151 [hep-th]].
- [16] C. P. Herzog, P. K. Kovtun and D. T. Son, "Holographic model of superfluidity," Phys. Rev. D 79, 066002 (2009) [arXiv:0809.4870 [hep-th]].
- [17] Pallab Basu, Anindya Mukherjee, Hsien-Hang Shieh, "Supercurrent: Vector Hair for an AdS Black Hole," Phys.Rev.D79:045010,(2009) [arXiv:0809.4494 [hep-th]].
- [18] Daniel Arean, Pallab Basu, Chethan Krishnan, "The Many Phases of Holographic Superfluids," JHEP 10 (2010) 006.
- [19] Daniel Arean, Matteo Bertolini, Jarah Evslin, Tomas Prochazka, "On Holographic Superconductors with DC Current," [arXiv:1003.5661]
- [20] S. S. Gubser, "Colorful horizons with charge in anti-de Sitter space," Phys. Rev. Lett. 101, 191601 (2008).
- [21] S. S. Gubser and S. S. Pufu, "The gravity dual of a p-wave superconductor," JHEP 0811, 033 (2008) [arXiv:0805.2960 [hep-th]].
- [22] M. M. Roberts and S. A. Hartnoll, "Pseudogap and time reversal breaking in a holographic superconductor," JHEP 0808, 035 (2008) [arXiv:0805.3898 [hep-th]].
- [23] M. Ammon et al., On Holographic p-wave Superfluids with Back-reaction. Phys. Lett. B 686, 192 (2010) [arXiv:0912.3515 [hep-th]].
- [24] Yves Brihaye, Betti Hartmann, "Holographic Superconductors in 3+1 dimensions away from the probe limit," arXiv:1003.5130.
- [25] P. Basu *et al.*, Hard-gapped Holographic Superconductors. Phys. Lett. B 689,45 (2010) arXiv:0911.4999 [hep-th].
- [26] Pallab Basu, Jianyang He, Anindya Mukherjee, Hsien-Hang Shieh, "Superconductivity from D3/D7: Holographic Pion Superfluid," JHEP 0911:070, (2009) [arXiv:0810.3970 [hep-th]].
- [27] C. P. Herzog and S. S. Pufu, "The Second Sound of SU(2)," JHEP 04 (2009) 126 [arXiv:0902.0409 [hep-th]].
- [28] M. Ammon, J. Erdmenger, M. Kaminski and P. Kerner, "Superconductivity from

- gauge/gravity duality with flavor," Phys. Lett. **B680** (2009) [arXiv:0810.2316 [hep-th]].
- [29] M. Ammon, J. Erdmenger, M. Kaminski and P. Kerner, "Flavor Superconductivity from Gauge/Gravity Duality," JHEP 10 (2009) 067 [arXiv:0903.1864 [hep-th]].
- [30] K. Peeters, J. Powell, M. Zamaklar, Exploring colourful holographic superconductors, JHEP 0909, 101, 2009 [arXiv:0907.1508 [hep-th]].
- [31] H. Zeng, Z. Fan, Z. Ren, "Time Reversal Symmetry Breaking Holographic Superconductor in Constant External Magnetic Field," Phys. Rev. D 80, 066001 [arXiv:0906.2323 [hep-th]].
- [32] H. Zeng, Z. Fan, H. S. Zong, "Superconducting Coherence Length and Magnetic Penetration Depth of a p-wave Holographic Superconductor," Phys. Rev. D 81, 106001 [arXiv:0912.4928 [hep-th]].].
- [33] George Siopsis, "Analytic calculation of properties of holographic superconductors," [arXiv:1003.4275].