ANL-HEP-PR-10-51 NUHEP-TH/10-21 UCI-HEP-TR-2010-20 FERMILAB-PUB-10-371-T

Gamma Ray Lines from a Universal Extra Dimension

Gianfranco Bertone^a, C. B. Jackson^b,

Gabe Shaughnessy^{c,d}, Tim M.P. Tait^e and Alberto Vallinotto^f

^a Institut for Theoretical Physics, Univ. of Zürich, Winterthurerst. 190, 8057 Zürich CH,

IAP, UMR 7095-CNRS, Univ. P. et M. Curie, 98bis Bd Arago, 75014 Paris, France

^b Department of Physics, University of Texas at Arlington, Arlington, TX 76019

^c High Energy Physics Division, Argonne National Laboratory, Argonne, IL 60439

^d Northwestern University, 2145 Sheridan Road, Evanston, IL 60208

^e Department of Physics and Astronomy, University of California, Irvine, CA 92697

^f Center for Particle Astrophysics, Fermi National Accelerator Laboratory, Batavia, IL 60510

Abstract

Indirect Dark Matter searches are based on the observation of secondary particles produced by the annihilation or decay of Dark Matter. Among them, gamma-rays are perhaps the most promising messengers, as they do not suffer deflection or absorption on Galactic scales, so their observation would directly reveal the position and the energy spectrum of the emitting source. Here, we study the detailed gamma-ray energy spectrum of Kaluza-Klein Dark Matter in a theory with 5 Universal Extra Dimensions. We focus in particular on the two body annihilation of Dark Matter particles into a photon and another particle, which produces monochromatic photons, resulting in a line in the energy spectrum of gamma rays. Previous calculations in the context of the five dimensional UED model have computed the line signal from annihilations into $\gamma\gamma$, but we extend these results to include γZ and γH final states. We find that these spectral lines are subdominant compared to the predicted $\gamma\gamma$ signal, but they would be important as follow-up signals in the event of the observation of the $\gamma\gamma$ line, in order to distinguish the 5d UED model from other theoretical scenarios.

I. INTRODUCTION

There is overwhelming evidence that our Universe contains a large component of non-baryonic dark matter. However, so far its identity and nature have remained elusive [1]. Understanding dark matter in a larger context remains one of the most compelling mysteries in particle astrophysics. With the advent of the current generation of gamma ray and neutrino observatories, the next generation of direct detection experiments, and the successful operation of the Large Hadron Collider, we have entered a promising era for the detection of dark matter through non-gravitational interactions with the Standard Model (SM).

One of the deep mysteries of dark matter is the fact that on the one hand it must be massive, but on the other, incredibly stable, with a lifetime on the order of the age of the Universe itself. This odd combination of features argues for the presence of a symmetry which (at least to very good approximation) forbids the dark matter from decaying. The most straight-forward realization is a symmetry requiring dark matter to couple in pairs with the Standard Model and we can classify theories of dark matter based on how they realize this symmetry.

The most well known example of such a symmetry is the R-parity often built into supersymmetric extensions of the SM to forbid dangerous interactions leading to large baryon- and lepton-number violation. While the fact that R-parity leads naturally to a weakly interacting massive particle (WIMP) that can play the role of dark matter makes it a very attractive ingredient, the existence of R-parity itself is somewhat ad hoc. It would be preferable to have a symmetry whose origin has a deeper motivation.

A wide class of theories with extra dimensions naturally have such a symmetry. The existence of extra dimensions leads to additional spacetime symmetries, some remnant of which may survive compactification of the extra dimensions. In Universal Extra Dimensions (UED), the entire Standard Model lives equally in all dimensions. As a result, there is naively a translational invariance along the extra dimensional directions which translates into conservation of Kaluza Klein (KK) number in the interactions of the modes [2]. In practice, the need for chiral fermions in the low energy theory selects orbifold compactifications which break the conservation of KK number into a Z_2 symmetry, but this is sufficient to guarantee a stable particle which can play the role of dark matter.

The simplest example of UED is a model with five dimensions (5d), four of which are ordinary spacetime with the remaining one compactified into a line segment of length L. The lightest Kaluza Klein (KK) mode is stable, and provided it is weakly interacting, can take the role of dark matter in the Universe. A standard thermal history of the Universe results in the correct relic density for masses on the order of several hundred GeV [3, 4], a region which is also consistent with Tevatron and precision electroweak bounds [5, 6] and a discovery of at least part of the first level of KK modes at the LHC [6, 7]. There are also prospects for direct [8, 9] and indirect [10–14] detection by experiments in the near future.

In this article, we focus in particular on the prospects for detecting gamma rays from annihilation of WIMPs in the galactic halo. Gamma rays offer a particularly promising avenue to detect WIMP annihilations, because they point back to their sources, unlike charged particles, which are at the mercy of the galactic magnetic fields. However, the backgrounds from gamma ray sources are not very well understood, particularly around the galactic center where the concentration of WIMPs is greatest. Thus, we focus on the particular signal of a two body annihilation of two WIMPs into a photon and another particle, which produces monochromatic photons, resulting in a "line" in the energy spectrum of gamma rays. This feature is sufficiently distinct from anything produced by conventional astrophysics so as to perhaps balance the smaller rate caused by the fact that it is a loop-induced process [15]. The Fermi gamma ray observatory is actively searching for such lines as an unequivocal signal of dark matter [16], and predictions from a wide variety of particle physics models have appeared in the literature [17–21].

Previous calculations in the context of the five dimensional UED model have computed the line signal from WIMPs annihilating into $\gamma\gamma$ [14]. We extend these results to include γZ and γH final states (and we independently verify the results of [14], finding agreement for the $\gamma\gamma$ channel). While both γZ and γH turn out to be subdominant compared to the predicted $\gamma\gamma$ signal, they would be important as follow-up signals in the event of the observation of the $\gamma\gamma$ line, in order to distinguish the 5d UED model from other possibilities. For example, the relative strengths of the $\gamma\gamma$ and γZ lines encodes the fact that the LKP couples proportionally to hypercharge, and the existence of a γH line, in addition to being interesting in its own right, is only expected to be visible for a WIMP which is a vector (such as the LKP) or a Dirac fermion.

We proceed as follows. In Section II, we briefly review the 5 dimensional UED model, and

the couplings necessary for our later computations. Sections III and IV respectively cover the expected gamma ray continuum and lines resulting from LKP annihilations. Astrophysical inputs, the effects of finite detector energy resolution, and the gamma ray spectra are assembled in Section V. We conclude in Section VI.

II. 5D UED MODEL

The 5d UED model [2] consists of the ordinary four large space + time dimensions, with one additional spatial dimension compactified into a line segment of length L. Generic points in five dimensional space can be written $x^M \equiv (x^\mu, y)$, where x^μ is the subspace of the four large spacetime dimensions and $0 \le y \le L$ is the compact dimension. The Standard Model field content is promoted to functions of the complete spacetime x^M , with the zero modes in the Kaluza-Klein expansion identified with the familiar SM fields. In the discussion below, we will interchangeably refer to the ordinary SM fields as either "SM fields" or "zero-modes". After electroweak symmetry-breaking, the lightest states obtain the usual SM masses, but we nonetheless continue to refer to them as zero modes in the Kaluza-Klein sense.

Orbifold boundary conditions project out the zero modes of the fifth components of the gauge fields (the higher components are eaten by the KK gauge bosons as per the usual extra-dimensional Higgs mechanism) and the unwanted zero mode degrees of freedom of the fermions. The boundary conditions lead inevitably [22] to the presence of brane-localized terms which further shift the masses of the higher KK modes and break translational invariance along the extra dimension into a discrete parity under which the odd-numbered KK modes are odd and the even-numbered modes are even [23, 24]. As a consequence of this Z_2 remnant symmetry, the lightest first level Kaluza-Klein particle (LKP) is stable.

We follow the general picture of "minimal UED" (mUED) [6, 23] in which the brane terms take sizes which are dictated by loops of bulk couplings, but we do not strictly restrict ourselves to the masses and couplings of mUED¹. Consequently, the mass spectrum is chiefly characterized by the KK number n, with the masses of all of the particles at that level given roughly by

$$M_n \simeq \frac{\pi n}{L}.\tag{1}$$

¹ For a few interesting examples of more severe deviations from mUED, see Refs. [25].

The boundary terms lead to corrections for the various particles within a given level. mUED predicts the colored particles receive the largest positive corrections to their masses, followed by the SU(2)-charged states. The lightest KK modes of a given level are typically the KK modes of the right-handed charged leptons and the U(1) gauge boson itself. The LKP is thus the first level KK mode of B_{μ} , and represents a vector dark matter particle (often refered to as the "KK photon") which is a SM gauge singlet. Its principle interactions are to a first level KK fermion and its corresponding zero mode, proportional to the hypercharge of the fermion in question and the gauge coupling g_Y .

The primary couplings of interest here are the couplings of the LKP to one KK fermion and one zero mode fermion, and the couplings of ordinary photons, Z bosons, and Higgs bosons to either zero mode or KK fermions. The photon couples to a pair of either SM or KK fermions proportional to eQ where Q is the electric charge as usual. The SM Higgs couples to a pair of zero modes proportionally to their mass, or to a pair of KK fermions (one of which must be an SU(2) doublet and the other an SU(2) singlet) proportionally to the mass of the analogue zero mode fermion.

The SM Z boson has the standard chiral couplings to the SM fermions, and vector-like couplings to singlet (s) and doublet (d) KK fermions given by:

$$-\frac{e}{4s_w c_w} (g_V + g_A) Z_\mu \bar{\xi_s}^{(1)} \gamma^\mu \xi_s^{(1)}$$
 (2)

and:

$$-\frac{e}{4s_w c_w} (g_V - g_A) Z_\mu \bar{\xi_d}^{(1)} \gamma^\mu \xi_d^{(1)}$$
(3)

where $\xi_d^{(1)}$ is the first level KK mode of a SM SU(2) doublet, and $\xi_s^{(1)}$ is the first level KK mode of a SM singlet. $s_w(c_w)$ are the sine (cosine) of the weak mixing angle and g_V and g_A are defined as:

$$g_V = -2T_3 + 4Q_f s_w^2 (4)$$

$$g_A = 2T_3. (5)$$

The ${\cal B}^{(1)}$ couples to one SM fermion and one KK fermion as:

$$-g_Y \frac{Y_s}{2} B_\mu^{(1)} \bar{\xi_s}^{(1)} \gamma^\mu (1 + \gamma_5) \psi^{(0)} + c.c.$$
 (6)

and:

$$-g_Y \frac{Y_d}{2} B_\mu^{(1)} \bar{\xi_d}^{(1)} \gamma^\mu (1 - \gamma_5) \psi^{(0)} + c.c. . \tag{7}$$

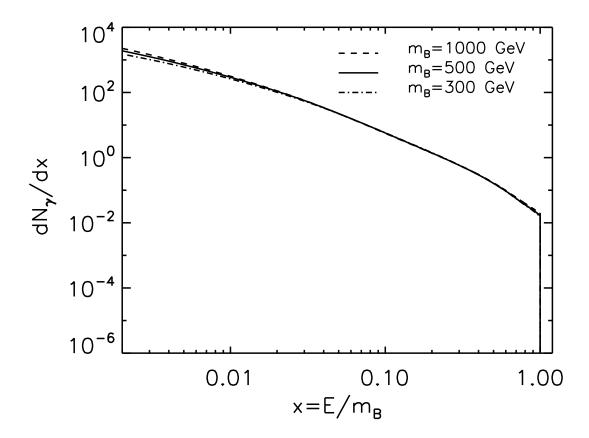


FIG. 1: The continuum gamma ray spectrum as a function of x, the ratio of the photon energy to the LKP mass, for LKP masses $m_B = 300$ GeV (dash-dotted curve), 500 GeV (dashed curve), and 1 TeV (solid curve).

where $\psi^{(0)}$ is the zero mode fermion.

III. CONTINUUM GAMMA RAYS

Annihilations of two LKPs is predominantly into charged leptons ($\sim 59\%$), with significant fractions into quarks ($\sim 35\%$), neutrinos ($\sim 4\%$), and Higgs bosons ($\sim 2\%$) [3]. The fact that a large fraction of annihilations produces hard charged leptons has the consequence that the continuum gamma ray signal is itself rather hard [8, 13], which distinguishes the 5d continuum spectrum from the six dimensional chiral square model [17]. The resulting continuum spectrum is shown in Fig. 1 as a function of $x \equiv E_{\gamma}/M_B$, the fraction of energy

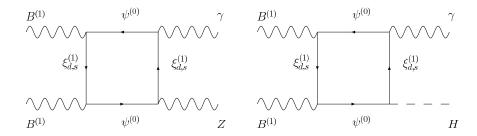


FIG. 2: Examples of Feynman diagrams which contribute to (a) $B^{(1)}B^{(1)} \to \gamma + Z$ and (b) $B^{(1)}B^{(1)} \to \gamma + H$.

of the final state photon normalized to the LKP mass. Comparing curves for LKP masses of 300, 500, and 1000 TeV, we see little difference in the photon spectrum, which is easily explained by the fact that the annihilations are almost entirely into light SM particles.

IV. GAMMA RAY LINE CROSS SECTIONS

In addition to a diffuse continuum of gamma rays, WIMP annihilations are also expected to produce prompt photons via loop-level processes. These types of annihilations produce $\gamma + X$ final states (where X can be either a vector gauge boson or a scalar) and result in mono-energetic "lines" superimposed on the continuum. The energy of these lines are determined almost solely by the mass of the WIMP and the X particle:

$$E_{\gamma} = M_{WIMP} \left(1 - \frac{M_X^2}{4M_{WIMP}^2} \right) . \tag{8}$$

Due to the non-relativistic nature of WIMPs, the possible final states (i.e., the identity of X) are determined by the spin of the DM particle. In the case of the 5d UED model, the WIMP is a vector gauge boson and, hence, X can be either a vector or a scalar. In other words, WIMP annihilations in the 5d UED model are capable of producing $\gamma\gamma$, γZ and (if kinematically-accessible) γH final states (where H is the SM Higgs boson).

The production of the $\gamma\gamma$ final state in the 5d UED model was first considered in Ref [14]. Here, we will focus on the other two possible final states (γZ and γH) and we refer the interested reader to the above reference for details on the calculation of the $\gamma\gamma$ cross section. We have verified the results from the previous analysis and we present the numerical results for the flux in the following sections. Representative Feynman diagrams depicting the process $B^{(1)} + B^{(1)} \to \gamma + X$ (where X = Z or H) are shown in Fig. 2. Note that since the LKP is to very good approximation pure $B^{(1)}$ ($\lesssim 10^{-1}$ for mUED boundary terms and $L^{-1} \gtrsim 300$ GeV [23]), loops containing W and/or KK charged Goldstone bosons are suppressed by the tiny $W_3^{(1)}$ content. We neglect these tiny contributions compared to the dominant diagrams consisting of closed loops of SM and KK fermions.

A. Annihilation to $\gamma + Z$

For the $\gamma + Z$ process, we assign Lorentz indices and momenta as

$$B_{\mu_1}^{(1)}(p_1) + B_{\mu_2}^{(1)}(p_2) \to \gamma_{\mu_3}(p_3) + Z_{\mu_4}(p_4).$$
 (9)

Following Ref. [14], the scattering amplitude involving four external gauge bosons can be written as:

$$\mathcal{M} = \epsilon_1^{\mu_1}(p_1)\epsilon_2^{\mu_2}(p_2)\epsilon_3^{\mu_3*}(p_3)\epsilon_4^{\mu_4*}(p_4)\mathcal{M}_{\mu_1\mu_2\mu_3\mu_4}(p_1, p_2, p_3, p_4). \tag{10}$$

In general, the subamplitude $\mathcal{M}_{\mu_1\mu_2\mu_3\mu_4}$ can be expanded in terms of metric tensors and external momenta. Taking into account the transversality of the polarization tensors $(\epsilon(p) \cdot p = 0)$ and the non-relativistic nature of WIMPs today (such that $p_1 \simeq p_2 \equiv p$), the most general form is given by:

$$\mathcal{M}^{\mu_{1}\mu_{2}\mu_{3}\mu_{4}} = \frac{\alpha_{Y}\alpha_{em}}{4c_{w}s_{w}} \sum_{\ell} Q_{\ell} \left[\frac{A_{\ell}}{m_{B^{(1)}}^{4}} p_{3}^{\mu_{1}} p_{4}^{\mu_{2}} p^{\mu_{3}} p_{4}^{\mu_{4}} + \frac{B_{\ell,1}}{m_{B^{(1)}}^{2}} g^{\mu_{1}\mu_{2}} p^{\mu_{3}} p^{\mu_{4}} + \frac{B_{\ell,2}}{m_{B^{(1)}}^{2}} g^{\mu_{1}\mu_{3}} p_{4}^{\mu_{2}} p^{\mu_{4}} \right.$$

$$\frac{B_{\ell,3}}{m_{B^{(1)}}^{2}} g^{\mu_{1}\mu_{4}} p_{4}^{\mu_{2}} p^{\mu_{3}} + \frac{B_{\ell,4}}{m_{B^{(1)}}^{2}} g^{\mu_{2}\mu_{3}} p_{3}^{\mu_{1}} p^{\mu_{4}} + \frac{B_{\ell,5}}{m_{B^{(1)}}^{2}} g^{\mu_{2}\mu_{4}} p_{3}^{\mu_{1}} p^{\mu_{3}}$$

$$+ \frac{B_{\ell,6}}{m_{B^{(1)}}^{2}} g^{\mu_{3}\mu_{4}} p_{3}^{\mu_{1}} p_{4}^{\mu_{2}} + C_{\ell,1} g^{\mu_{1}\mu_{2}} g^{\mu_{3}\mu_{4}} + C_{\ell,2} g^{\mu_{1}\mu_{3}} g^{\mu_{2}\mu_{4}} + C_{\ell,3} g^{\mu_{1}\mu_{4}} g^{\mu_{2}\mu_{3}} \right]$$

$$= \frac{\alpha_{Y}\alpha_{em}}{4c_{w}s_{w}} \sum_{\ell} Q_{\ell} \mathcal{A}_{ZA,\ell}^{\mu_{1}\mu_{2}\mu_{3}\mu_{4}} . \tag{11}$$

where we have pulled out a common factor with $\alpha_Y = \alpha_{em}/c_w^2$ and we sum over all charged fermions running in the loop. The fact that the WIMPs are annihilating nearly at rest (i.e., $p^{\mu} \simeq (m_{B^{(1)}}, \mathbf{0})$) also allows one to define the z-axis in the center-of-mass frame as the axis along which the final state particles are traveling. This simplifies things greatly as many of the dot products between polarization tensors and momentum vectors vanish. Accounting

for this and imposing conservation of momentum $(2p = p_3 + p_4)$, we find that the only remaining tensor structures are B_2, B_4, B_6, C_1, C_2 and C_3 .

Computation of the loop integrals in WIMP annihilations is complicated by the fact that two of the incoming momenta are nearly identical. In these configurations, usual approaches such as the Passarino-Veltman scheme [26] for computing tensor integrals break down and one must rely on alternative schemes in order to safely compute one-loop scattering amplitudes. We have chosen to use the scheme introduced in Ref. [27]. This scheme was most recently used to compute one-loop WIMP annihilation scattering amplitudes and we refer the interested reader to in Ref. [17] for details.

Squaring the amplitude and summing/averaging over all polarizations, we find that the cross section for $B^{(1)} + B^{(1)} \rightarrow \gamma + Z$ takes the form:

$$\langle \sigma_{\gamma Z} v \rangle = \frac{1}{9} \frac{\alpha_Y^2 \alpha_{em}^2}{16\pi c_w^2 s_w^2} \left(\frac{\beta_Z^2}{32m_{B^{(1)}}^2} \right) \left| \sum_{\ell} Q_{\ell} \mathcal{A}_{ZA,\ell} \right|^2, \tag{12}$$

where
$$\beta_Z = \sqrt{1 - \frac{m_Z^2}{4m_{B^{(1)}}^2}}$$
.

B. Annihilation to $\gamma + H$

The amplitude for this process takes the form:

$$\mathcal{M} = \epsilon_1^{\mu_1}(p_1)\epsilon_2^{\mu_2}(p_2)\epsilon_3^{\mu_3*}(p_3)\mathcal{M}_{\mu_1\mu_2\mu_3}(p_1, p_2, p_3, p_4)$$
(13)

where we have assigned the Lorentz indices and momenta as

$$B_{\mu_1}^{(1)}(p_1) + B_{\mu_2}^{(1)}(p_2) \to \gamma_{\mu_3}(p_3) + H(p_4).$$
 (14)

The amplitudes for this process involve one less vector boson, and thus have a simpler tensor structure than the γZ case. In fact, due to the scalar coupling of the Higgs boson, the only surviving terms from the trace over the internal fermion line are proportional to Levi-Civita tensors $\epsilon^{\mu\nu\lambda\sigma}$ contracted with at least one of the external momenta. Instead of expanding the scattering amplitude in terms of all possible permutations, we only list the surviving terms once the non-relativistic nature of the WIMPs and conservation of momentum are applied. The resulting expression takes the form:

$$\mathcal{M}_{\mu_1 \mu_2 \mu_3}(p_1, p_2, p_3, p_4) = \frac{\alpha_Y \alpha_{em}}{2m_W s_w} \sum_{\ell} Q_{\ell} m_{\ell} \left(Y_{\ell,d}^2 - Y_{\ell,s}^2 \right) \left[\frac{D_1}{m_{B^{(1)}}^3} p_A^{\mu_1} p_{\sigma} p_{A,\lambda} \epsilon^{\sigma \lambda \mu_2 \mu_3} \right]$$

$$+ \frac{D_2}{m_{B^{(1)}}} p_{\sigma} \epsilon^{\sigma \mu_1 \mu_2 \mu_3} + \frac{D_3}{m_{B^{(1)}}} p_{A,\sigma} \epsilon^{\sigma \mu_1 \mu_2 \mu_3} \Big]
\equiv \frac{\alpha_Y \alpha_{em}}{2m_W s_w} \sum_{\ell} Q_{\ell} m_{\ell} \left(Y_{\ell,d}^2 - Y_{\ell,s}^2 \right) \mathcal{A}_{HA,\ell}^{\mu_1 \mu_2 \mu_3} .$$
(15)

We note that the scattering amplitude is directly proportional to the zero mode fermion mass m_{ℓ} (via the Yukawa coupling). As a result, only loops containing top quarks and their KK partners will make a significant contribution to the process. Summing and averaging over all polarizations, we find the cross section can be written as:

$$\langle \sigma_{\gamma H} v \rangle = \frac{1}{9} \frac{\alpha_Y^2 \alpha_{em}^2}{4\pi m_W^2 s_w^2} \left(\frac{\beta_H^2}{32 m_{B^{(1)}}^2} \right) \left| \sum_{\ell} Q_{\ell} m_{\ell} \left(Y_{\ell,d}^2 - Y_{\ell,s}^2 \right) \mathcal{A}_{HA,\ell} \right|^2, \tag{16}$$

where
$$\beta_H = \sqrt{1 - \frac{m_H^2}{4m_{B^{(1)}}^2}}$$
.

In Fig. 3, we plot the cross sections for the $\gamma\gamma$, γZ and γH final states as a function of the WIMP mass $m_{B^{(1)}}$ where we have assumed a universal KK fermion mass of $m_{\xi} \simeq 1.1 \times m_{B^{(1)}}$. From this figure, we see that the γZ cross section is roughly 10% of the $\gamma\gamma$ cross section and is in agreement with the estimation of Ref. [14] while the γH cross section is even more suppressed.

V. GAMMA RAY FLUX AND ENERGY SPECTRUM

The differential flux of photons predicted to be observed at an angle ψ from the direction to the galactic center (GC) is

$$\frac{d\Phi_{\gamma}}{d\Omega dE}(\psi, E) = \frac{r_{\odot}\rho_{\odot}^2}{4\pi m_{B^{(1)}}^2} \frac{dN_{\gamma}}{dE} \int_{\text{l.o.s.}} \frac{ds}{r_{\odot}} \left[\frac{\rho[r(s, \psi)]}{\rho_{\odot}} \right]^2$$
(17)

with

$$\frac{dN_{\gamma}}{dE} = \sum_{f} \langle \sigma v \rangle_{f} \frac{dN_{\gamma}^{f}}{dE},\tag{18}$$

where the index f denotes the annihilation channels with one or more photons in the final state, $\langle \sigma v \rangle_f$ is the corresponding cross-section and dN_{γ}^f/dE is the (normalized) photon spectrum per annihilation. Furthermore, $\rho(\vec{x})$, $\rho_{\odot} = 0.3 \text{ GeV/cm}^3$ and $r_{\odot} = 8.5 \text{ kpc}$ respectively denote the dark matter density at a generic location \vec{x} with respect to the GC, its value at the solar system location and the distance of the Sun from the GC. Finally, the coordinate s runs along the line of sight, which in turn makes an angle ψ with respect to the direction of the GC.

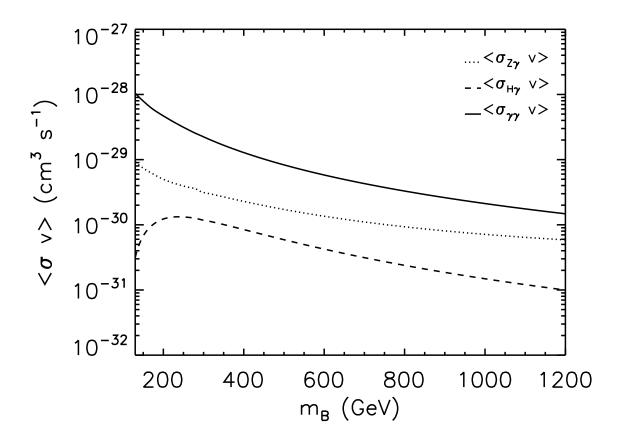


FIG. 3: The annihilation cross sections for the $\gamma\gamma$, γZ and γH final states.

Equation (17) allows one to separate the factors contributing to the predicted incoming gamma ray flux. In particular, while the dN_{γ}/dE term is sensitive only to the particle physics under consideration, the remaining factors are sensitive to the modeling of the halo density profile $\rho(\vec{x})$. For a given dark matter model, these latter factors are the main source of uncertainty in the prediction of the detectability of a dark matter signal. To proceed further, we define with J the dimensionless integral along the line-of- sight appearing in Eq. (17) and with \bar{J} its average value computed for a solid angle $\Delta\Omega$ centered on the GC

$$J \equiv \int_{\text{l.o.s.}} \frac{ds}{r_{\odot}} \left[\frac{\rho[r(s,\psi)]}{\rho_{\odot}} \right]^{2},$$

$$\bar{J}(\Delta\Omega) = \frac{1}{\Delta\Omega} \int_{\Delta\Omega} J(\psi) d\Omega.$$
(19)

The \bar{J} factor thus defines the normalization of the gamma ray flux signal and allows one to quantify the impact of astrophysical uncertainties due to the lack of knowledge of the halo

density profile. In what follows we will consider two models for ρ : the Navarro Frenk and White (NFW) profile and the "adiabatically contracted" profile.

The Navarro Frenk and White (NFW) profile has been shown to fit reasonably well the results from recent high-resolution numerical simulations. This density profile is often used as a benchmark for indirect dark matter searches [28],

$$\rho_{\text{NFW}}(r) = \frac{\rho_s}{\frac{r}{r_s} \left(1 + \frac{r}{r_s}\right)^2}.$$
 (20)

Modifications of the above profile on very small scales have been observed in the most recent simulations. While Ref. [29] shows that the innermost regions of DM halos are better approximated with $r^{-1.2}$ cusps, Ref. [30] points out that the analytic form that provides an optimal fit to the simulated halos is the so-called "Einasto profile" [31],

$$\rho(r) = \rho_0 \exp\left[-\frac{2}{\alpha} \left(\left(\frac{r}{R}\right)^{\alpha} - 1 \right) \right], \tag{21}$$

which is shallower than NFW at very small radii².

The above results have been derived in the framework of simulations containing only dark matter particles, which interact gravitationally. Baryons however are expected to have a non-negligible effect on the small scale dynamics of galaxies. In particular, due to the dissipative nature of the baryonic fluid, when baryons lose energy and contract, this affects the gravitational potential experienced by the dark matter. In the "adiabatic compression" scenario [32], the baryons contraction is quasi-stationary and spherically symmetric. Starting from an initial NFW profile, the final slope in the innermost regions becomes $r^{-1.5}$ [33–36].

Assuming $\Delta\Omega=10^{-5}$ sr. (corresponding to the angular resolution of the HESS and Fermi LAT γ -ray experiments), in Tab. I we show the value of \bar{J} obtained for two profiles: the benchmark NFW profile and the "adiabatically contracted" profile, with the same parameters as the profile labelled 'A' in Ref. [36]³. Table I explicitly shows the extent to which the present uncertainty in the knowledge of the halo density profile turns into uncertainty in the predicted gamma ray flux from the GC.

² The values assumed for the parameters are in this case $\alpha = 0.17$ and R = 20 kpc.

³ Note that our values of J for the NFW and "Adiabatic" profiles are slightly different from the values in Ref. [36], due to the fact that the NFW profile was there approximated as a simple r^{-1} power-law from the galactic center to the location of the Sun.

Model	$\bar{J}\left(10^{-5}\right)$
NFW	1.5×10^{4}
Adiabatic	4.7×10^7

TABLE I: Value of $\bar{J}(10^{-5})$ for two dark matter density profiles.

Recently, a large suite of cosmological simulations aimed to study the assembly of Milky Way like galaxies were carried out using the Adaptive Mesh Refinement (AMR) code RAMSES, which includes treatment of dark matter, gas and stars [37]. The modeling included realistic recipes for star formation, supernova feedback (SNII and SNIa), stellar mass loss, gas cooling/ heating and metal enrichment. It was found that adopting different prescriptions for the star formation history results in a strong difference not only in galactic disk size and concentration, but also on DM contraction, therefore dramatically affecting the DM profile in the innermost regions of galactic halos.

These simulations were shown to bracket the so-called Kennicutt-Schmidt relation (that parametrizes the star formation rate as a function of the gas density) from the THINGS survey [38], and they are therefore representative of Milky Way-like galaxies in the local Universe. A comparison of the profiles obtained in these simulations with the standard DM-only case can be found e.g. in Ref. [39], where it is also shown that the final profile is substantially different with respect to a naïve implementation of adiabatic contraction. We also stress that DM halos in numerical simulations deviate rather strongly from spherical symmetry, a circumstance that introduces additional uncertainties on the estimate of the integral along the line of sight J [39].

Other processes due to the gravitational interaction of baryons (such as the "heating" of the DM fluid) can possibly have the opposite effect on the final DM distribution and soften the central cusps. Furthermore, the presence of a super-massive black hole (BH) at the GC inevitably affects the DM profile. The growth of the BH from an initial small seed would initially lead to a large DM "spike" [40]. While dynamical effects and DM annihilations will subsequently tend to destroy the spike [36, 41, 42], in some cases significant overdensities can survive over a Hubble time.

In what follows, the predicted gamma ray flux from the galactic center is obtained assuming the NFW halo profile. To obtain predictions for other profiles, it is sufficient to

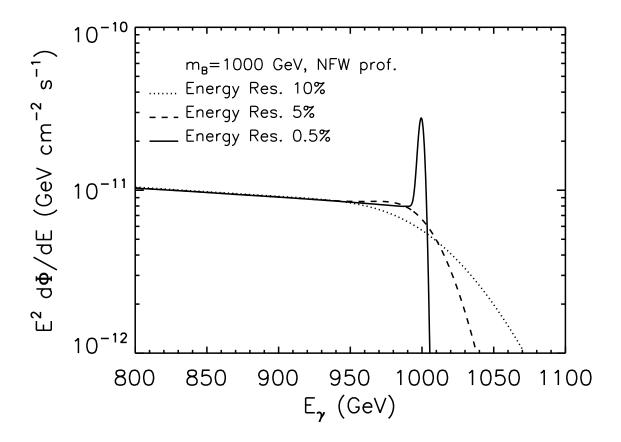


FIG. 4: The gamma ray flux as a function of the photon's energy for a WIMP of mass 1 TeV. Shown are three different experimental energy resolutions.

rescale the flux by the appropriate ratio of \bar{J} (which is $3.3 \cdot 10^3$ for a naïve implementation of adiabatic contraction).

Finally, we account for the finite resolution of the detector by convolving the unfiltered signal S(E) with a gaussian kernel $G(E, E_0)$,

$$G(E, E_0) = \frac{1}{\sqrt{2\pi}E_0\sigma} \exp\left[-\frac{(E - E_0)^2}{2\sigma^2 E_0^2}\right],$$
 (22)

where σ is related to the detector's relative energy resolution ξ by $\sigma = \xi/2.3$. The signal $S_M(E_0)$ measured by the detector at energy E_0 is then simply given by

$$S_M(E_0) = \int dE G(E, E_0) S(E).$$
 (23)

Combining the expectations for \bar{J} with the particle physics rates and the detector response, we arrive at predictions for the flux and spectrum of gamma rays. In Figs. 4, 5 and

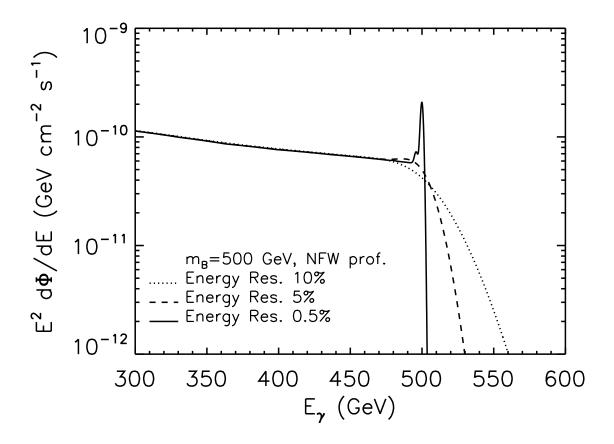


FIG. 5: The gamma ray flux as a function of the photon's energy for a WIMP of mass 500 GeV. Shown are three different experimental energy resolutions.

6, we show predictions for the flux for an NFW halo profile and three choices of LKP mass. Although the thermal relic density favors LKPs in the range of 500 - 900 GeV [3, 4], we consider a wider range of LKP masses motivated by the possibility that the LKP is not a canonical thermal relic, which could allow for a wider range of masses consistent with the observed quantity of dark matter in the Universe. For example, if the modulus which controls the size of the extra dimension is cosmologically active, it could cause large deviations in the thermodynamics of the Universe from its extrapolated history [43]. Alternately, early production of KK gravitons which eventually decay into LKPs can serve as a nonthermal production mechanism for KK dark matter in an otherwise standard cosmological history [44].

Figures 4 – 6 contain curves for three different choices of energy resolutions, ranging from

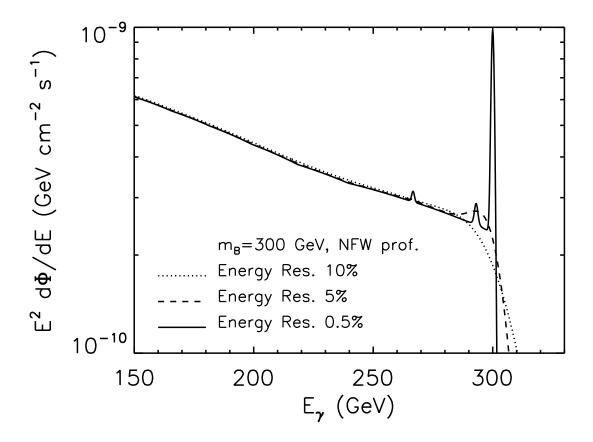


FIG. 6: The gamma ray flux as a function of the photon's energy for a WIMP of mass 300 GeV. Shown are three different experimental energy resolutions.

the $\sim 10\%$ resolution typical of current experiments, to an aggressive 0.5% resolution which might be possible in future experiments. We find that at 10% energy resolution, lines in the 5d UED model are very difficult to distinguish from the continuum. At a 5% energy resolution, broad lines may appear for LKP masses around 300 GeV, slightly above the lower bound from colliders. At 0.5%, well separated lines for $\gamma\gamma$, γZ , and γH are visible for light LKPs, and some structure related to the γH line is visible for an LKP mass of around 500 GeV.

In principle, we should compare our predicted flux with gamma ray observations, since data are available from a variety of gamma-ray telescopes, such as the Fermi LAT and Air Cherenkov Telescopes like HESS and MAGIC. The comparison is however made complicated by the aforementioned uncertainties on the normalization of the predicted flux on one side, and on the other by the difficult interpretation of astrophysical data.

It is for instance unclear at this stage whether known astrophysical sources can account for the energy spectrum obtained by Fermi. A recent analysis of a $1^{\circ} \times 1^{\circ}$ found that the diffuse gamma-ray background and discrete sources, as estimated with standard astrophysical tools, can account for practically all the observed flux, but there is a small excess at energies $\mathcal{O}(1)$ GeV, which may or may not be explained with an improved model of the Galactic diffuse emission and with a better understanding of the systematic errors [45]. At the same time, there is an ongoing debate on the possible origin of the point source observed by HESS right at the Galactic center [46].

In principle, once these issues are settled, and the astrophysical backgrounds are well-known, one can search for a DM signal even in the case where it provides a subdominant contribution to the total flux. More subtle features such as subdominant gamma-ray lines could therefore in principle emerge in the process of data analysis, in which case one could try to perform the program describe above, and search for additional lines that might shed light on the structure of the dark sector.

VI. CONCLUSIONS

Extra dimensions are a fascinating possibility in the spectrum of physics beyond the Standard Model, one which leads to a unique mechanism to provide a stable WIMP to play the role of dark matter. We have examined the gamma ray line signals for UED dark matter WIMPs, extending the results for $\gamma\gamma$ in the literature [14] to also include lines from γZ and γH final states. Our conclusions are that such lines are very challenging for the current generation of gamma ray observatories to resolve, but may be visible at the next generation of such experiments. As such experiments are designed, we hope our work will be of some value in evaluating their exciting physics capabilities.

Acknowledgments

T Tait is grateful to the SLAC theory group for their extraordinary generosity during his many visits and is partially supported by NSF grant PHY-0970171. Research at Argonne National Laboratory is supported in part by the Department of Energy under contract DE-

AC02-06CH11357. GS is also supported in part by the Department of Energy under contract DE-FG02-91ER40684. AV is supported by DOE at Fermilab. AV thanks Fermilab Center for Particle Astrophysics for hospitality during the final stages of this work.

- [1] G. Bertone, D. Hooper and J. Silk, Phys. Rept. 405, 279 (2005) [arXiv:hep-ph/0404175].
- [2] T. Appelquist, H. C. Cheng and B. A. Dobrescu, Phys. Rev. D **64**, 035002 (2001) [arXiv:hep-ph/0012100].
- [3] G. Servant and T. M. P. Tait, Nucl. Phys. B 650, 391 (2003) [arXiv:hep-ph/0206071].
- [4] K. Kong and K. T. Matchev, JHEP 0601, 038 (2006) [arXiv:hep-ph/0509119]; F. Burnell and G. D. Kribs, Phys. Rev. D 73, 015001 (2006) [arXiv:hep-ph/0509118];
 M. Kakizaki, S. Matsumoto, Y. Sato and M. Senami, Nucl. Phys. B 735, 84 (2006) [arXiv:hep-ph/0508283]; M. Kakizaki, S. Matsumoto and M. Senami, Phys. Rev. D 74, 023504 (2006) [arXiv:hep-ph/0605280]; S. Matsumoto, J. Sato, M. Senami and M. Yamanaka, Phys. Rev. D 76, 043528 (2007) [arXiv:0705.0934 [hep-ph]].
- [5] T. Appelquist and H. U. Yee, Phys. Rev. D 67, 055002 (2003) [arXiv:hep-ph/0211023];
 T. Flacke, D. Hooper and J. March-Russell, Phys. Rev. D 73, 095002 (2006) [Erratum-ibid. D 74, 019902 (2006)] [arXiv:hep-ph/0509352]. I. Gogoladze and C. Macesanu, Phys. Rev. D 74, 093012 (2006) [arXiv:hep-ph/0605207].
- [6] H. C. Cheng, K. T. Matchev and M. Schmaltz, Phys. Rev. D 66, 056006 (2002) [arXiv:hep-ph/0205314].
- [7] A. Datta, K. Kong and K. T. Matchev, Phys. Rev. D 72, 096006 (2005) [Erratum-ibid. D 72, 119901 (2005)] [arXiv:hep-ph/0509246]; J. A. R. Cembranos, J. L. Feng and L. E. Strigari, Phys. Rev. D 75, 036004 (2007) [arXiv:hep-ph/0612157]; S. Matsumoto, J. Sato, M. Senami and M. Yamanaka, Phys. Rev. D 80, 056006 (2009) [arXiv:0903.3255 [hep-ph]]; G. Bhattacharyya, A. Datta, S. K. Majee and A. Raychaudhuri, Nucl. Phys. B 821, 48 (2009) [arXiv:0904.0937 [hep-ph]]; P. Bandyopadhyay, B. Bhattacherjee and A. Datta, JHEP 1003, 048 (2010) [arXiv:0909.3108 [hep-ph]]; B. Bhattacherjee and K. Ghosh, arXiv:1006.3043 [hep-ph].
- [8] H. C. Cheng, J. L. Feng and K. T. Matchev, Phys. Rev. Lett. 89, 211301 (2002) [arXiv:hep-ph/0207125].

- [9] G. Servant and T. M. P. Tait, New J. Phys. 4, 99 (2002) [arXiv:hep-ph/0209262].
- [10] E. A. Baltz and D. Hooper, JCAP 0507, 001 (2005) [arXiv:hep-ph/0411053]; D. Hooper and J. Silk, Phys. Rev. D 71, 083503 (2005) [arXiv:hep-ph/0409104]; D. Hooper and G. D. Kribs, Phys. Rev. D 70, 115004 (2004) [arXiv:hep-ph/0406026].
- [11] D. Hooper and G. D. Kribs, Phys. Rev. D 67, 055003 (2003) [arXiv:hep-ph/0208261];
 A. E. Erkoca, M. H. Reno and I. Sarcevic, arXiv:1009.2068 [hep-ph].
- [12] A. Barrau, P. Salati, G. Servant, F. Donato, J. Grain, D. Maurin and R. Taillet, Phys. Rev. D 72, 063507 (2005) [arXiv:astro-ph/0506389]; T. Bringmann, JCAP 0508, 006 (2005) [arXiv:astro-ph/0506219].
- [13] G. Bertone, G. Servant and G. Sigl, Phys. Rev. D 68, 044008 (2003) [arXiv:hep-ph/0211342].
 L. Bergstrom, T. Bringmann, M. Eriksson and M. Gustafsson, Phys. Rev. Lett. 94, 131301 (2005) [arXiv:astro-ph/0410359].
- [14] L. Bergstrom, T. Bringmann, M. Eriksson and M. Gustafsson, JCAP 0504, 004 (2005)
 [arXiv:hep-ph/0412001].
- [15] G. D. Mack, T. D. Jacques, J. F. Beacom, N. F. Bell and H. Yuksel, Phys. Rev. D 78, 063542 (2008) [arXiv:0803.0157 [astro-ph]].
- [16] A. A. Abdo et al., Phys. Rev. Lett. 104, 091302 (2010) [arXiv:1001.4836 [astro-ph.HE]].
- [17] G. Bertone, C. B. Jackson, G. Shaughnessy, T. M. P. Tait and A. Vallinotto, Phys. Rev. D 80, 023512 (2009) [arXiv:0904.1442 [astro-ph.HE]].
- [18] L. Bergstrom and P. Ullio, Nucl. Phys. B 504, 27 (1997) [arXiv:hep-ph/9706232]; Z. Bern,
 P. Gondolo and M. Perelstein, Phys. Lett. B 411, 86 (1997) [arXiv:hep-ph/9706538]; P. Ullio and L. Bergstrom, Phys. Rev. D 57, 1962 (1998) [arXiv:hep-ph/9707333]; L. Bergstrom, P. Ullio and J. H. Buckley, Astropart. Phys. 9, 137 (1998) [arXiv:astro-ph/9712318]; F. Boudjema,
 A. Semenov and D. Temes, Phys. Rev. D 72, 055024 (2005) [arXiv:hep-ph/0507127];
- [19] E. Dudas, Y. Mambrini, S. Pokorski and A. Romagnoni, arXiv:0904.1745 [hep-ph]; Y. Mambrini, JCAP 0912, 005 (2009) [arXiv:0907.2918 [hep-ph]]; C. B. Jackson, G. Servant, G. Shaughnessy, T. M. P. Tait and M. Taoso, JCAP 1004, 004 (2010) [arXiv:0912.0004 [hep-ph]]. C. Arina, T. Hambye, A. Ibarra and C. Weniger, JCAP 1003, 024 (2010) [arXiv:0912.4496 [hep-ph]].
- [20] M. Perelstein and A. Spray, Phys. Rev. D 75 (2007) 083519 [arXiv:hep-ph/0610357];
 M. Gustafsson, E. Lundstrom, L. Bergstrom and J. Edsjo, Phys. Rev. Lett. 99 (2007) 041301

- [arXiv:astro-ph/0703512].
- [21] J. Goodman, M. Ibe, A. Rajaraman, W. Shepherd, T. M. P. Tait and H. B. P. Yu, arXiv:1009.0008 [hep-ph].
- [22] H. Georgi, A. K. Grant and G. Hailu, Phys. Lett. B **506**, 207 (2001) [arXiv:hep-ph/0012379].
- [23] H. C. Cheng, K. T. Matchev and M. Schmaltz, Phys. Rev. D 66, 036005 (2002) [arXiv:hep-ph/0204342].
- [24] M. S. Carena, T. M. P. Tait and C. E. M. Wagner, Acta Phys. Polon. B 33, 2355 (2002) [arXiv:hep-ph/0207056].
- [25] T. Flacke, A. Menon and D. J. Phalen, Phys. Rev. D 79, 056009 (2009) [arXiv:0811.1598 [hep-ph]]; C. Csaki, J. Heinonen, J. Hubisz, S. C. Park and J. Shu, arXiv:1007.0025 [hep-ph].
- [26] G. Passarino and M. J. G. Veltman, Nucl. Phys. B **160**, 151 (1979).
- [27] R. G. Stuart, Comput. Phys. Commun. 48, 367 (1988).
- [28] J. F. Navarro, C. S. Frenk and S. D. M. White, Astrophys. J. 462, 563 (1996) [arXiv:astro-ph/9508025].
- [29] J. Diemand, M. Zemp, B. Moore, J. Stadel and M. Carollo, Mon. Not. Roy. Astron. Soc. 364, 665 (2005) [arXiv:astro-ph/0504215].
- [30] J. F. Navarro et al., arXiv:0810.1522 [astro-ph].
- [31] A. W. Graham, D. Merritt, B. Moore, J. Diemand and B. Terzic, Astron. J. 132, 2685 (2006) [arXiv:astro-ph/0509417].
- [32] G. R. Blumenthal, S. M. Faber, R. Flores and J. R. Primack, Astrophys. J. 301, 27 (1986).
- [33] J. Edsjo, M. Schelke and P. Ullio, JCAP **0409**, 004 (2004) [arXiv:astro-ph/0405414].
- [34] F. Prada, A. Klypin, J. Flix, M. Martinez and E. Simonneau, Phys. Rev. Lett. 93, 241301 (2004) [arXiv:astro-ph/0401512].
- [35] O. Y. Gnedin, A. V. Kravtsov, A. A. Klypin and D. Nagai, Astrophys. J. 616, 16 (2004) [arXiv:astro-ph/0406247].
- [36] G. Bertone and D. Merritt, Phys. Rev. D **72** (2005) 103502 [arXiv:astro-ph/0501555].
- [37] O. Agertz, R. Teyssier and B. Moore, arXiv:1004.0005 [Unknown].
- [38] F. Bigiel, A. Leroy, F. Walter, E. Brinks, W. J. G. de Blok, B. Madore and M. D. Thornley, Astron. J. 136 (2008) 2846 [arXiv:0810.2541 [astro-ph]].
- [39] M. Pato, O. Agertz, G. Bertone, B. Moore and R. Teyssier, Phys. Rev. D 82 (2010) 023531
 [arXiv:1006.1322 [astro-ph.HE]].

- [40] P. Gondolo and J. Silk, Phys. Rev. Lett. 83, 1719 (1999) [arXiv:astro-ph/9906391].
- [41] D. Merritt, M. Milosavljevic, L. Verde and R. Jimenez, Phys. Rev. Lett. 88, 191301 (2002) [arXiv:astro-ph/0201376].
- [42] P. Ullio, H. Zhao and M. Kamionkowski, Phys. Rev. D 64, 043504 (2001) [arXiv:astro-ph/0101481].
- [43] E. W. Kolb, G. Servant and T. M. P. Tait, JCAP 0307, 008 (2003) [arXiv:hep-ph/0306159];
 K. C. Chan and M. C. Chu, Phys. Rev. D 77, 063525 (2008) [arXiv:0708.0122 [astro-ph]].
- [44] N. R. Shah and C. E. M. Wagner, Phys. Rev. D 74, 104008 (2006) [arXiv:hep-ph/0608140].
- [45] V. Vitale, A. Morselli and f. t. F. Collaboration, arXiv:0912.3828 [astro-ph.HE].
- [46] H. E. S. Aharonian, Astron. & Astrophys. 503, (2009) 817 [arXiv:0906.1247 [astro-ph.GA]].