# A Catalog of MIPSGAL Disk and Ring Sources

D. R. Mizuno<sup>1,7</sup>, K. E. Kraemer<sup>2</sup>, N. Flagey<sup>3</sup>, N. Billot<sup>4</sup>, S. Shenoy<sup>5</sup>, R. Paladini<sup>3</sup>, E. Ryan<sup>6</sup>, A. Noriega-Crespo<sup>3</sup>, S. J. Carey<sup>3</sup>

# ABSTRACT

We present a catalog of 416 extended, resolved, disk- and ring-like objects as detected in the MIPSGAL 24  $\mu$ m survey of the Galactic plane. This catalog is the result of a search in the MIPSGAL image data for generally circularly symmetric, extended "bubbles" without prior knowledge or expectation of their physical nature. Most of the objects have no extended counterpart at 8 or 70  $\mu$ m, with less than 20% detections at each wavelength. For the 54 objects with central point sources, the sources are nearly always seen in all IRAC bands. About 70 objects (16%) have been previously identified, with another 35 listed as IRAS sources. Among the identified objects, those with central sources are mostly listed as emission-line stars, but with other source types including supernova remnants, luminous blue variables, and planetary nebulae. The 57 identified objects (of 362) without central sources are nearly all PNe ( $\sim 90\%$ ), which suggests that a large fraction of the 300+ unidentified objects in this category are also PNe. These identifications suggest that this is primarily a catalog of evolved stars. Also included in the catalog are two filamentary objects that are almost certainly supernova remnants, and ten unusual compact extended objects discovered in the search. Two of these show remarkable spiral structure at both 8 and 24  $\mu$ m. These are likely background galaxies previously hidden by the intervening Galactic plane.

Subject headings: catalogs, infrared: ISM, planetary nebulae: general

 $<sup>^1 \</sup>mathrm{Institute}$  for Scientific Research, Boston College, 140 Commonwealth Ave., Chestnut Hill, MA, 02467-3862 USA

<sup>&</sup>lt;sup>2</sup>Air Force Research Laboratory, AFRL/RVBYB, 29 Randolph Road, Hanscom AFB, MA 10731 USA

<sup>&</sup>lt;sup>3</sup>Spitzer Science Center, MS 220-6, California Institute of Technology, Pasadena, CA 91125 USA

 $<sup>^4 \</sup>mathrm{Infrared}$  Processing and Analysis Center, MS 100-22, California Institute of Technology, Pasadena, CA 91125 USA

 $<sup>^5\</sup>mathrm{Ames}$  Research Center, MS 245-6, Moffett Field, CA 94035 USA

<sup>&</sup>lt;sup>6</sup>University of Minnesota, Department of Astronomy, 116 Church St. S.E., Minneapolis, MN 55455 USA

<sup>&</sup>lt;sup>7</sup>afrl.rvb.pa@hanscom.af.mil

# 1. Introduction

When a star evolves up the asymptotic giant branch (AGB), its atmosphere expands and cools. The ejected gas can condense into dust grains within the circumstellar shell, which may become quite bright in the infrared (IR), while at the same time often becoming sufficiently optically thick to hide the star itself in the optical. As the star continues to evolve and shed mass, it becomes a post-AGB object, and eventually a planetary nebula (PN) or supernova (SN). These objects at the end stages of the stellar lifecycle are responsible for creating of most of the dust in the Universe (e.g. Gehrz 1989) and injecting it into the interstellar medium, where it can then form into new stars and planets. Because of the dust content of the circumstellar shells around AGB stars and in the ejecta of PNe and SNe, the IR is an ideal wavelength regime in which to identify new evolved objects. This is particularly true in the Galactic plane where high extinction in the optical limits searches to nearby sources. Previous IR surveys such as the Air Force Geophysics Laboratory (AFGL; Walker & Price 1975) and *Infrared Astronomy Satellite (IRAS*; Olnon et al. 1986) surveys found hundreds of AGB stars due to their dust emission, although they generally could not resolve the circumstellar structures around the stars.

Identification of new evolved star candidates and their circumstellar shells has recently been facilitated with the advent of high resolution mid-infrared imaging surveys. While full characterization of the progenitors may require spectroscopy, IR imaging is often the easiest and most telescope-time efficient way to identify evolved stars, particularly along lines of sight with high extinction. Specifically, the *Spitzer* Legacy surveys of the inner Galaxy, MIPSGAL (Carey et al. 2009) with the Multiband Imaging Photometer for Spitzer(MIPS) instrument at 24 and 70  $\mu$ m(Rieke et al. 2004), and the Galactic Legacy Infrared Mid-Plane Survey Extraordinaire (GLIMPSE; Benjamin et al. 2003), with the Infrared Array Camera (IRAC) at 3.6–8.0  $\mu$ m(Fazio et al. 2004), provide high resolution (1.8 to 6") imaging of the majority of the inner Galactic disk, which should include a large fraction of the evolved stars in the Milky Way. Ring and bubble structures associated with evolved stars, PNe, and supernova remnants (SNRs) are readily identifiable in these datasets. Indeed, several studies of rings found in the GLIMPSE archive, i.e. at 3.6–8.0  $\mu$ m, have already been made, such as (Phillips & Ramos-Larios 2008) or (Churchwell et al. 2006), although these were primarily from massive young stars and only a few SNRs. Here, we present a catalog of ring and disk sources found in the MIPSGAL data at 24  $\mu$ m.

## 2. Identification of Sources

The MIPSGAL 24  $\mu$ m mosaics (Mizuno et al. 2008; Carey et al. 2009) were searched by visual examination for candidate "bubble" objects. (Visual inspection is still the most reliable way to detect sets of extended objects; no automated procedure yet exists to replace the human eye.) The criteria for inclusion were: (1) Generally round shape with a hardedged boundary; with either (2) an approximately flat "disk" profile or (3) presence of a ring or partial ring, allowing some amount of regular or irregular structure or irregular shape. In particular we excluded round and extended but centrally peaked objects: those of small angular size are either unresolved or barely resolved at the 6" resolution of the MIPSGAL survey and thus have uncertain underlying morphology; larger, and likely resolved, examples of such objects have also been excluded from the candidate set somewhat arbitrarily. In addition to the round extended objects specifically sought, we were also attentive to any compact extended objects that had a common morphology; we identified and included an ensemble of objects that have a bipolar or "two-lobed" appearance.

A total of 416 objects were selected. The objects were grouped, by a visual assessment of their morphology, into four primary categories. The first is objects with a detected central point source at 24  $\mu$ m. The objects without central point sources are separately categorized as rings, disks, or two-lobed. Each group is further divided into subgroups depending on particular symmetry and regularity properties. Note that the groups and subgroups are defined entirely by the visual appearance of the objects; we make no a priori claim that these groupings represent underlying physical distinctions apart from the obvious morphology. In addition, two small additional categories are included: filamentary objects (two items, both identified as SNRe) and a miscellaneous category (ten objects) containing singular compact extended objects.

Objects with central point sources (Group 1): The general morphology is almost invariably ringlike, which is not surprising as the visibility of a central source implies an optically thin shell. Figure 1 shows a few representative examples. The median angular size of these objects, about 44", is approximately twice that of the objects lacking a visible 24  $\mu$ m central source. Only three of objects lacking a central source are larger than 44" (in a six times more numerous ensemble) so this difference indicates that these are a distinct population of objects apart from the visibility of the central source itself. *Regular* (1a) examples are, in gross features, axially symmetric or bilaterally symmetric. *Irregular* (1b) examples feature highly nonuniform or nonaxisymmetric ring brightness, or significant extended structure apart from the ring itself.

Rings (without central sources) (Group 2): These are divided into three subcategories.

*Rings* (2a) are complete rings with some allowed unevenness in ring brightness or morphology but no other significant structure. Included in this subcategory are both thin rings and the more common "thick ring" object type whose appearance is as a flat disk with a central depression. *Irregular rings* (2b) are objects featuring either a partial ring or a complete ring but with large variations in brightness or thickness around the ring. *Bilaterally symmetric rings* (2c) have an axis across which the ring has either symmetrically enhanced brightness or a change in shape such that the ring typically acquires a "D" shape on either side. Figure 2 shows examples of each of these three subcategories.

- Disks (Group 3): These have five subcategories: *Flat* disks (3a) are axisymmetric, largely featureless disks with an essentially flat profile; "flat" is here assessed using a radial profile calculated for each disk from the 24  $\mu$ m image data, consisting of an azimuthal average at each radius in  $(1''_{25})$  pixel increments, and is defined as a less than 5% drop from the peak brightness at the third pixel radius in the profiles, i.e. a region about a resolution element wide in solid angle. Some minor structure is allowed as there are no truly featureless, flat disks. *Peaked* disks (2b) are axisymmetric but fail the flatness criterion in the radial profiles. Note that circularly symmetric but strongly peaked extended objects have generally been excluded from consideration for this catalog, so this subgroup is just a partial sampling of such objects. *Bilaterally symmetric* disks (2c) have a symmetry axis with enhanced brightness on either side; typically these look like otherwise flat disks with a slot across the center. Oblong disks (2d) are featureless but have a slightly elliptical or elongated shape rather than round. Irregular disks (2e) have either pronounced asymmetric structure or irregular shape. Figure 3 shows examples of the disk subcategories. The flat and peaked examples also show horizontal profiles to demonstrate the distinction between these subgroups.
- Two-lobed (Group 4): Unlike the other categories, these objects are not primarily round. Rather, they consist of two small lobes typically separated by a much fainter lane perpendicular to the emission lobes. Figure 4 shows a few examples. One lobe is usually brighter than the other, presumably due to the viewing geometry. While many of the bilaterally symmetric rings and disks have a generally two-lobed appearance, this category contains objects that have a specific two-lobed boundary and no underlying disk.
- Filamentary (Group 5): This category includes localized, bounded objects with a primarily filamentary appearance, and contains just two objects which are identified as SNRs (Figure 5).

Miscellaneous (Group 6): This category contains a small number of singular compact ex-

tended objects that were discovered in the search for the disks and rings. Figure 6 shows eight of the ten; the remaining two are possible spiral galaxies and are addressed in the Appendix.

We make no claims regarding completeness of the catalog as a whole or for any of the morphology types, although an effort at a thorough visual search of all the MIPSGAL mosaics was made. Detection depends not only on the complexity and background variation of a given region of the mosaics, which are significant factors in a visual search, but also on the intrinsic properties of the sources themselves. In particular, low surface brightness objects against backgrounds with steep gradients are likely to be missed, although we have not quantified the detection problem.

### 2.1. Statistical overview

Of the 416 total objects, we identified 54 objects with central sources, 112 rings, 226 disks, 24 two-lobed objects, plus the two filamentary and 10 miscellaneous objects. Overall, there is slightly more than one object per square degree (~340 square degrees in the MIPSGAL survey), with a higher density near the Galactic center (~2 per square degree for  $|l| < 10^{\circ}$ ) and lower away (0.85 per square degree for  $l > 10^{\circ}$  and 0.6 per square degree for  $l < 350^{\circ}$ ). The sensitivity is approximately constant over the entire MIPSGAL survey region.

Figure 7 shows a histogram of the Galactic longitude of the 240 objects with a latitude within 1° of the plane (we have data further from the plane only within 10° of the Galactic center), in 10° bins. There is a clear population enhancement in the Galactic center region, comprising about a quarter of the total, and a general falloff to larger longitudes away from the center. There are also apparent enhancements at about 30° from the center, although the small numbers make it difficult to make definite claims about the distribution. The enhancement at  $l \sim 30^{\circ}$  is about a  $2\sigma$  deviation from the general trending and is likely a real effect. The enhancement at  $l \sim 330^{\circ}$  is only a  $1\sigma$  deviation from the mean trending, and is more ambiguous.

Figure 8 shows the 2-D distribution of the objects in Galactic coordinates, separated by object group. Here all the objects are displayed. The dashed lines show the approximate boundaries of the MIPSGAL survey. The disks show a markedly higher population density at high latitude (> 1° from the plane) near the Galactic center, but as we have no high latitude data elsewhere, interpreting this result is problematic. Also, this increased highlatitude disk density is likely to be at least in part a selection effect as the backgrounds at 24  $\mu$ m are much more quiescent away from the plane. The rings also show a modest high-latitude enhancement but otherwise seem not to be preferentially located in the plane. The central-source objects by contrast show a definite paucity in the high-latitude data but instead show an evident clustering in regions ~30° from the Galactic center.

Figure 9 shows histograms of the angular sizes of the central-source objects, and the rings and disks combined. The lower limit of about 10'' is dictated by the search criterion that objects be either distinctly ringlike or show a flat profile; objects much below 10'' are either unresolved or barely resolved and thus are generally omitted from consideration due to the typical peaked appearance of such sources. All the rings and disks are below 1' in diameter, and the vast majority are below 30'', while the median of the central-source objects is 44''. The two-lobed objects are too few to provide a meaningful histogram but generally follow the rings and disks in size range.

#### 2.2. Flux measurements

We performed aperture photometry to determine the 24  $\mu$ m fluxes of the objects. For this purpose, we used both the original MIPSGAL mosaics and the point source-subtracted version of the mosaics (Shenoy et al., in preparation). For each object, an ON source radius is selected by examining both the 2-D images and 1-D vertical and horizontal slices through the center of the object. The ON radius is chosen to minimally contain the entire object.

Similarly, the 2-D images and slices are inspected to determine the radii for the OFF annulus, which are selected to match the apparent background surface brightness at the object, avoid nearby sources, and stay as close as possible to the ON radius. The background intensity  $I_{BG}$  is determined as the median of the pixels in the OFF annulus. The background is subtracted from the ON circle, the ON pixels are summed, and the sum is scaled by the pixel solid angle (for the MIPSGAL mosaics,  $\Omega_{pixel} = 3.67 \times 10^{-11}$  sr) to give the flux F<sub>24</sub>,

$$F_{24} = \Omega_{pixel} \sum_{i=1}^{n} (p_i - I_{BG})$$
$$= \Omega_{pixel} \left( \sum_{i=1}^{n} p_i - nI_{BG} \right)$$
(1)

where the summation is over the n pixel values  $p_i$  in the ON region.

For the central-source objects, the original mosaics are used to determine the fluxes because the source subtraction is not reliable for the central sources (many are not strictly point-like). The fluxes thus may be occasionally contaminated by other point sources occurring within the ON radius. For the remainder of the objects, and for all background measurements, the source-subtracted mosaics are used.

The flux errors are determined using both the uncertainty map (a product of the mosaic generation in the MOPEX<sup>1</sup> software package) and an empirically measured background error estimate. The uncertainty map provides a per-pixel error estimate ( $\sigma_{UNC,i}$ ) and is presumed to be uncorrelated across pixels. The measurement of the RMS over the OFF annulus pixels ( $\sigma_{OFF}$ ) reflects both pixel-to-pixel scatter and also variations that are correlated on some length scale due to true background fluctuations. To be conservative, we assume that background fluctuations dominate the OFF annulus RMS, and therefore interpret it to be the overall uncertainty in the measured background level  $I_{BG}$  assigned to the ON region, and so the error for  $nI_{BG}$  is  $n\sigma_{OFF}$ .

With these assumptions, the error in the flux is expressed by

$$\sigma_{\rm F_{24}}^2 = \Omega_{pixel}^2 \left( \sum_{i=1}^{\rm n} \sigma_{UNC,i}^2 + {\rm n}^2 \sigma_{OFF}^2 \right)$$
(2)

Note that this is an upper limit because we are assuming a worst-case situation for the uncertainty in the background level measurement, which generally dominates the error expression, and also because  $\sigma_{OFF}$  is in part an empirical measure of some noise contributions that are already represented in the uncertainty map for the ON circle (e.g. Poisson noise from the background emission).

#### 3. IRAC and MIPS 70 $\mu$ m detections

We searched the GLIMPSE images for counterparts in each of the shorter wavelength IRAC bands, as well as the MIPSGAL 70  $\mu$ m data (Paladini et al. in preparation). GLIMPSE data are available for 314 of the objects. Of these, roughly 14% (44) of the objects are detected at 8  $\mu$ m with extended emission, 80% (252) were definite non-detections, and the remainder were ambiguous. At 70  $\mu$ m, data are available for 368 objects, with 19% (60) detections and 46% (149) non-detections (there is a considerable amount of ambiguously associated emission at 70  $\mu$ m, overlapping with the objects but with no obvious related morphology). Figure 10 shows examples of definite detections, non-detections, and ambiguous detections at 8 and 70  $\mu$ m for three disk objects.

<sup>&</sup>lt;sup>1</sup>The MOPEX software is available for download at http://ssc.spitzer.caltech.edu/postbcd/mopex.html

The detection fractions are somewhat higher for the objects with  $24\mu$ m central sources. The central sources themselves are observed in all IRAC bands for 94% of these objects. (IRAC central sources are observed for about 11% of the rings, disks, and two-lobed objects.) For extended emission, at 8  $\mu$ m (50 objects with IRAC data), there are 24% (12) detections and 56% (28) non-detections. At 70  $\mu$ m (46 objects), there are 43% (20) detections and 15% (7) non-detections.

Figure 11 shows three-color images of four objects using 3.6 and 8  $\mu$ m IRAC data from the GLIMPSE survey (blue and green) and 24  $\mu$ m MIPSGAL data (red). The upper left panel shows an example where there is no extended emission at 8  $\mu$ m (although there may be at 70  $\mu$ m). When present, extended 8.0  $\mu$ m emission is typically either co-spatial (Fig. 11, upper right) with the 24  $\mu$ m emission or interior to it (Fig. 11, lower left). In only one instance, shown in the lower right of Figure 11, does the 8.0  $\mu$ m emission appear to extend beyond the 24  $\mu$ m structure. In this case, there is fainter emission at 24  $\mu$ m in the 8  $\mu$ m region, but the 24  $\mu$ m structure is dominated by the bright emission that fills the central hole in the 8  $\mu$ m structure. The average size of the 24  $\mu$ m structures that also have 8  $\mu$ m extended emission is ~ 30". Thus, in most cases, the relative shapes and sizes of the 8 and 24  $\mu$ m emission regions are readily apparent.

In the cases where the 8 and 24  $\mu$ m emission is co-spatial, the emitting particles, presumably large molecules such as polycyclic aromatic hydrocarbons (PAHs) and small grains, respectively, must be well-mixed where the structures are well-resolved at both wavelengths (the diffraction limits were ~ 2" and ~ 6" at 8 and 24  $\mu$ m, respectively), as in the examples shown in Figure 11. For the smallest disks and rings, it is harder to say, and these objects could, of course, turn out to be more complex if observed at higher resolution.

For those instances where the emission structures are clearly not co-spatial, the story is more complicated. Complex emission structures are commonly seen in the visible from planetary nebulae, such as the well-known Ring Nebula. That complexity, however, is caused by a variety of ions of different excitation potentials. Here, in a few instances where spectroscopy shows that the 24  $\mu$ m emission is actually line emission from [O IV], there is no detected 8 or 70  $\mu$ m emission, either point-like or extended (Flagey et al. in preparation). Chu et al. (2009) observed 36 known Galactic PNe with MIPS, comparing the 24  $\mu$ m emission with H $\alpha$  images. They explain the spatial differences between their 24  $\mu$ m emission and the H $\alpha$  emission as depending on the dust content and excitation/ionization structures in a particular PN. Here too, the dust density distribution and the spectral energy distribution of the central exciting source are probably also combining to create the observed 8 and 24  $\mu$ m emission structures. The different 'layers' of dust emission could represent different episodes of massloss from the parent star while it was on the AGB. Radiative transfer models (e.g. Egan et al. 1988) that account for the 2- or 3-dimensional dust density structures, the spectral energy distribution of the exciting source (which will be quite problematic for the objects where none such has been detected), etc., are needed to fully describe these emission structures, as was done with *MSX* data for similar objects (e.g. Egan et al. 2002, Clark et al. 2003), but that is beyond the scope of this paper.

# 4. SIMBAD Correlations

To help determine the nature of these sources, we did a SIMBAD search around each object<sup>2</sup>. A search radius of 2' was used to ensure that objects with imprecise coordinates, particularly IRAS sources, were not missed. The results were then compared to the 24  $\mu$ m images to determine if a SIMBAD object correlated with our target or with another object in the field. We found 105 objects out of the 428 (including filamentary and miscellaneous) with a counterpart in SIMBAD. In most cases where a match was judged to be real, the SIMBAD object was within 10" from our source coordinates. If an IRAS source corresponds to a particular section of one of our sources, such as the brightest arc of a ring, this is noted in the table notes. For the three supernova remnants, although the pulsar and other components might be closer to the center of the structure we detect, i.e. nominally a closer match to the coordinates, we give the association as the supernova remnant since we are detecting the extended emission, not the pulsar. There are a few objects that were associated with radio sources detected at a single wavelength. These cases are sufficiently unusual that they may reflect chance associations despite being within a few arcseconds of our 24  $\mu$ m objects.

## 4.1. Morphology and Source Type

Since approximately three-quarters of our sources are unknown, we can only draw conclusions as to what they are by extension from the sources with known associations. As mentioned above, among the categories returned with the SIMBAD results is the object type. For objects that have been previously studied, a literature search may reveal further information about the object (for example, two luminous blue variables are identified simply as stars by SIMBAD). Here, we describe the kinds of previously identified objects in each of the four main categories.

 $<sup>^{2}</sup>$ Given the updates that occasionally take place in SIMBAD we note that the searches were performed in October 2008.

**Objects with central sources:** Just under half (24/54) of the objects with central stars have SIMBAD counterparts, associated with either the central source or the extended emission. Eight are associated with emission-line stars, including two luminous blue variables and one post-AGB star. Two others are planetary nebulae, one is a supernova remnant, and two are identified as stars, with no further information available in the literature beyond their spectral types (B9 and M2). The remaining 11 are identified only as IRAS sources with no additional information available, except perhaps  $2MASS^3$  data.

**Rings:** Of the 112 ring objects, 22 have associations in SIMBAD. Of these, over half (13) are PNe, distributed fairly evenly among the three ring subgroups (given the small numbers involved). Six more are IRAS sources, two are radio wavelength objects, and one is a B9 star. As with the central star objects, these 9 have no additional references.

**Disks:** The SIMBAD associations among the 226 disk objects are predominently planetary nebulae: 36 of the 42 objects with counterparts are PNe. The remainder include three otherwise anonymous IRAS sources, two radio wavelength objects, and one eclipsing binary.

**Two-lobed:** Only five of the thirty two-lobed objects have SIMBAD counterparts. Two are PNe identified in the Macquerie/AngloAustralian Observatory/Strasbourg H $\alpha$  planetary nebula survey (Parker et al. 2006; Miszalski et al. 2008). Two have an IRAS association with no other information available. The last is associated with a star in the young open cluster NGC 6383, and as with the small number of radio sources, may be a chance spatial coincidence.

## 5. The catalog

Table 1 is the catalog of all the objects. The table is divided into object group and subgroups, and within each subgroup the objects are sorted by increasing Galactic longitude.

Name: Constructed on the Galactic longitude and latitude.

<sup>&</sup>lt;sup>3</sup>Most MGE sources have at least one 2MASS source within 5", often more than one, which is not surprising given the density of sources in the Galactic plane. However, unless there is corresponding point source at IRAC wavelengths, a chance alignment cannot be ruled out.

- J2000 Coordinates: The centers of the objects were selected by eye and specified as the nearest pixel in the MIPSGAL mosaics, so the precision for the coordinates is good to about 2".
- Diameter: The boundaries of the objects are evaluated by eye in the mosaics, and the diameter on the horizontal axis (for round objects) is specified as the nearest integral pixel span, converted to arcseconds and rounded to integral values. For objects with irregular boundaries, the larger of the horizontal and vertical axes is used.
- $24 \ \mu m$  flux: As described in Section 2.2. The errors calculated from equation (2) are shown as percentages. Errors greater or equal to 100% are truncated to 99%.
- Detection flags: These are determined by visual inspection of the 8  $\mu$ m GLIMPSE images and 70  $\mu$ m MIPSGAL images. For point sources, an affirmative result ("Y") required a point source at the geometric center of the object and be free of confusion. An ambiguous result ("?") is indicated if a source is slightly off-center or there is confusion present. A negative result ("N") means clearly no point source present. A dash means no data are available. For extended emission, an affirmative result required a morphology similar to the 24  $\mu$ m morphology (or at least concentric), an ambiguous result means some local extended emission present but of uncertain correspondence to the 24  $\mu$ m emission, and a negative result means either no localized extended emission present or emission that is clearly not associated with the object.
- SIMBAD associations: These columns show the SIMBAD associations as described above. In about a dozen cases, two probable associations are present, typically a planetary nebula coincident with our coordinates, plus an IRAS source that is almost certainly the same object but has not been noted as such in SIMBAD. In these cases the primary identification is given as the planetary nebula or star, and the IRAS association is indicated in a footnote. Five objects were matched with separate searches in the catalogs in the VizieR service which are not yet incorporated into SIMBAD; these are noted in footnotes.

# 6. Discussion

While spectroscopic study would be necessary to determine the physical nature of any given object, we may draw some tentative conclusions based on the known identifications. It is striking that for the rings, disks, and two-lobed objects, nearly all of the specific SIMBAD identifications (50 of 57) are either PNe or PN candidates, and the remainder are identified as either stars or radio sources, which does not preclude these objects from being PNe as

well. The objects in the catalog have been selected solely on the basis of their 24  $\mu$ m morphology, and without prior knowledge or expectation of what any of these objects are, so it is tempting to conclude from the near-universality of the PN identifications that the ring, disk, and two-lobed lists collectively form a catalog of PNe in the MIPSGAL survey region, specifically PNe that are both observed and resolved at the 6" 24  $\mu$ m MIPS resolution.

This catalog could therefore contain up to 300 previously undiscovered PNe, helping to alleviate the known discrepancy between the number of expected Galactic PNe and the number that have been identified (e.g. Parker et al. 2003; Phillips & Ramos-Larios 2008), which can, at least in part, be attributed to extinction effects that are largely absent at 24  $\mu$ m. It is also possible, however, that the unidentified objects are located preferentially deeper in the Galactic disk, and some portion of them may be massive evolved stars or other object types observed from a great distance rather than garden-variety PNe.

The completeness of this tentative PN catalog (rings, disks, and two-lobed objects) is limited by the general exclusion of centrally peaked objects, whether the selection of "irregular" objects encompasses the actual range of morphological PN variation, and the vagaries of a visual search of a large image set. PNe can be strongly peaked at 24  $\mu$ m; see Su et al. (2004) for an example that most likely would have been excluded from our catalog for that reason. Of the 35 "peaked" disks in the list, all 7 with identifications are PNe, so this suggests that there are many more such objects that have been omitted from the catalog. Circularly symmetric, centrally peaked extended objects are perhaps 10-15 times more numerous in the MIPSGAL data than the rings and disks selected for this catalog, but this larger ensemble certainly includes objects such as YSOs (see, e.g., Cyganowski et al. 2008 for some examples) and unresolved sources at 24  $\mu$ m.

In contrast to the ubiquitous identification of the ring and disk objects as PNe, Morris et al. (2006) present an outer Galaxy object discovered in the *Spitzer* Galactic First Look Survey morphologically similar at 24  $\mu$ m to the objects selected for this catalog (we would categorize it as an irregular ring). Spectroscopy showed that this object lacks a dust continuum; virtually all the 24  $\mu$ m emission is attributed to [O IV]. These authors interpret this object as a young supernova remnant. This object is slightly larger in angular extent, about 1', than the largest of our rings and disks, but not enough to argue that it is in a separate class of objects. In other gross properties (low surface brightness, lack of detection in IRAC bands and 70  $\mu$ m) it is similar to many of our ring and disk objects. Spectroscopic data for one of our irregular ring objects, MGE059.4354-00.4662, also shows a lack of a dust continuum (Billot et al. 2009), and whose 24  $\mu$ m signature is also due to ionized oxygen.

Chu et al. (2009) compared MIPS 24  $\mu$ m observations of Galactic PNe with archival H $\alpha$  and He II data. They suggest that the 24  $\mu$ m emission is a combination of dust continuum

emission and the [O IV] line at 25.9  $\mu$ m, where the relative contributions depend on the ionization and dust density structure of the PN in question. Additional *Spitzer*Infrared Spectrometer (IRS) (Houck et al. 2004) observations of a small sample of ring and disk sources will help determine the emission mechanisms in the present catalog (N. Billot et al. in preparation, N. Flagey et al. in preparation).

The objects with central sources form an ensemble distinct from the sourceless rings and disks. While two are identified as candidate PNe, the majority of the identifications (apart from the generic IR sources) are that of the central stars, and a preponderance of these are emission-line stars.

While the visibility of the residual star in a PN at 24  $\mu$ m is generally not anticipated, Su et al. (2007) report a bright central pointlike source at 24  $\mu$ m in the Helix nebula, which they attribute to an unresolved debris disk surrounding the white dwarf. The two identified central-source PNe candidates in our catalog fall in the angular size range of the rings and disks, and so this could be a plausible interpretation for the smaller of the unidentified central-source objects, but the majority of the central-source objects have a significantly larger angular size than even the largest rings and disks (or identified PNe among them), and so this interpretation should not be assumed for the central-source objects in general without further evidence. (A debris disk model is more likely for the peaked disks in our catalog.)

We therefore attempt no general interpretation of the central-source objects except to speculate that they are all evolved objects. One interesting characteristic is their Galactic distribution: the apparent clustering at  $30^{\circ}$  from the Galactic center corresponds to the tangent points of the molecular ring. If these objects are largely confined to the molecular ring then this suggests that they are evolved stages of massive, short-lived stars.

This work is based on observations made with the *Spitzer* Space Telescope, which is operated by the Jet Propulsion Laboratory, California Institute of Technology under a contract with NASA. Support for this work was provided by NASA in part through an award issued by JPL/Caltech. This research made use of the SIMBAD database and the Vizier catalog access tool, operated by the Centre de Donnees Astronomique de Strasbourg. This research has also made use of NASA's Astrophysics Data System Bibliographic Services.

## A. Two possible new spiral galaxies

As mentioned in the main text, in addition to the sources with a strong degree of circular or bipolar symmetry, we also noted a number of other unusually shaped objects. Of particular note are the two objects shown in Figure 12. Each shows remarkable spiral structure at both 24 and 8  $\mu$ m; neither has a counterpart found in SIMBAD.

For MGE314.2378+00.9793, the extended (~  $45 \times 80''$  at 24 µm) spiral emission is prominent at 24 and 8 µm, and faintly visible at 5.8 µm. The central region appears dominated by 3.6 µm emission, although there is a central point source present in all 5 bands. In contrast, the central region of MGE351.2381-00.0145 is dominated by a blob of 24 µm emission (~ 13") that is completely absent at the shorter wavelengths. The spiral structure, ~ 75" across at 24 µm, is detected at 5.8 as well as 8 and 24 µm. There also appears to be 70 µm emission associated with MGE351.2381-00.0145.

One possibility is that these are two spiral galaxies previously hidden due to their location behind the Galactic plane. This seems particularly plausible for MGE351.2381-00.0145, located at (l,b) = (351.24, -0.01); MGE314.2378+00.9793 is at a slightly higher latitude, (l,b)= 314.24, +0.99), but still well within the plane. Both are in rich star fields, as evidenced by the numerous  $3.6 \ \mu m$  sources in the figure. MGE314.2378+00.9793 coincides with an 843 MHz radio continuum source from the Sydney University Molongo Sky Survey (Bock et al. 1999), and MGE351.2381-00.0145 has a radio continuum source at 1.4 GHz from the NRAO VLA Sky Survey (NVSS, Condon et al. 1998). The location of MGE314.2378+00.9793 is also coincident with the Norma Wall of galaxies, about a degree from the two galaxies recently found with IRAC by the GLIMPSE team (Jarrett et al. 2007). (Those two galaxies, MGE316.8732-00.5991 and 317.0392-00.4974, are actually two of the three objects in the "miscellaneous" group with SIMBAD associations.) Follow-up observations to determine their radial velocities would be necessary to test this scenario for the two spiral sources.

A second possibility for MGE314.2378+00.9793 is that there are two rings superimposed, with one rotated about 30°. One trouble with this, though, is that while there is a point source reasonably well-centered in the overall structure, there do not seem to be point sources near the center of either of the potential separate ring structures.

An alternative explanation for MGE351.2381-00.0145 is some kind of rotating wind mechanism, creating a pinwheel nebula comparable to that around Wolf-Rayet stars such as WR 104 (Tuthill et al. 1999) or WR 98a (Monnier et al. 1999). The lack of a point source at the center does not really support that, though, as well as the fact that the angular size of the MGE351.2381-00.0145 nebula, several hundred times the  $\sim 0''_{2}$  of WR 104, makes the WR interpretation unlikely. On the other hand, we know of no spiral galaxies with such

strong central emission at 24  $\mu$ m yet not at 8  $\mu$ m.

Another "miscellaneous" object, MGE356.3395+02.0502, shown in Figure 6, is a central point source with a bright bar of emission plus a fainter halo above and below the bar. It, too, is an NVSS point source, and could be a smaller or more distant spiral seen edge-on, rather than face-on as with the first two objects. Unfortunately, at  $(l,b)\sim356.34$ , 2.05, it was outside the GLIMPSE coverage. Again, additional observations are needed to determine what this source actually is.

MGE305.3881+00.0804 has a morphological similarity to photoablating proplyd candidates observed at optical wavelengths in Orion (O'Dell et al. 1993) and the Carina Nebula (Smith et al. 2003). The Wolf-Rayet star WR 48a is about 2' distant and is approximately aligned with the head-tail orientation of this object. At a distance of 4 kpc, the  $\sim 1'$  tail is  $\sim 1$  pc in length,  $\sim 100$  times that of the Orion proplyds and  $\sim 10$  times those in Carina, which suggests that this could be a much more massive protoplanetary disk than those found in Orion or Carina.

MGE003.7032-01.7927 resembles a proplyd, but there is no apparent source driving the flow. A jet could be a possibility, but this is nothing like a YSO protostellar jet, and there is no signature of a counter-jet.

#### REFERENCES

- Benjamin, R. A., et al. 2003, PASP, 115, 953
- Billot, N., Flagey, N., Noriega-Crespo, A., Shenoy, S., Mizuno, D., Kraemer, K., & Latter, B. 2009, BAAS, 214, 316.05
- Bock, D. C.-J., Large, M. I., & Sadler, E. M. 1999, AJ, 117, 1578
- Carey, S. J., et al. 2009, PASP, 121, 76
- Chu, Y.-H., et al. 2009, AJ, 138, 691
- Churchwell et al. 2006, ApJ, 649, 759
- Clark, J. S., Egan, M. P., Crowther, P. A., Mizuno, D. R., Larianov, V. M., & Arkharov, A. 2003, A&A, 412, 185
- Condon, J. J., Cotton, W. D., Greisen, E. W., Yin, Q. F., Perley, R. A., Taylor, G. B., & Broderick, J. J. 1998, AJ, 115, 1693
- Cyganowski, C. J., et al. 2008, AJ, 136, 2391
- Egan, M. P., Clark, J. S., Mizuno, D. R., Carey, S. J., Steele, I. A., & Price, S. D. 2002, ApJ, 572, 288
- Egan, M. P., Leung, C. M., & Spagna, G. F. Jr. 1988, Comput. Phys. Commun., 48, 271
- Fazio, G., et al. 2004, ApJS, 154, 10
- Gehrz, R. D. 1989, in IAU Symp. 135, Interstellar Dust, Ed. L. J. Allamandola & A. G. G. M. Tielens (Dordrecht: Kluwer), 445
- Helfand, D. J., Becker, R. H., White, R. L., Fallon, A., & Tuttle, S. 2006, AJ, 131, 2525
- Houck, J., et al. 2004, ApJS, 154, 18
- Jarrett, T. H., et al. 2007, AJ, 133, 979
- Miszalski, B., Parker, Q. A., Acker, A., Birkby, J. L., Frew, D. J., & Kovacevic, A. 2008, MNRAS, 384, 525
- Mizuno, D. R., et al. 2008, PASP, 120, 1028
- Monnier, J. D., Tuthill, P. G., & Danchi, W. C. 1999, ApJ, 525, L97

- Morris, P. W., et al. 2006, ApJ, 640, L179
- O'Dell, C. R., Wen, Z., & Hu, X. 1993, ApJ, 410, 696
- Olnon, F. M., & Raimoud, E. 1986, A&AS, 65, 607
- Parker, Q., et al. 2003, in IAU Symp. 209, Planetary Nebulae: Their Evolution and Role in the Universe, ed. S. Kwok, M. A. Dopita, & R. Sutherland (San Francisco: ASP), 25
- Parker, Q. A., et al. 2006, MNRAS, 373, 79
- Phillips, J. P., & Ramos-Larios, G. 2008, MNRAS, 386, 995
- Rieke, G., et al. 2004, ApJS, 154, 25
- Smith, N., Bally, J., & Morse, J. 2003, ApJ, 587, L105
- Su, K. Y. L., et al. 2004, ApJS, 154, 302
- Su, K. Y. L., et al. 2007, AJ, 657, L41
- Tuthill, P. G., Monnier, J. D., & Danchi, W. C. 1999, Nature, 398, 487
- Walker, R., & Price, S. D. 1975, AFCRL-TR-75-0373
- White, R. L., Becker, R. H., & Helfand, D. J. 2005, AJ, 130, 586

This preprint was prepared with the AAS IAT<sub>E</sub>X macros v5.2.

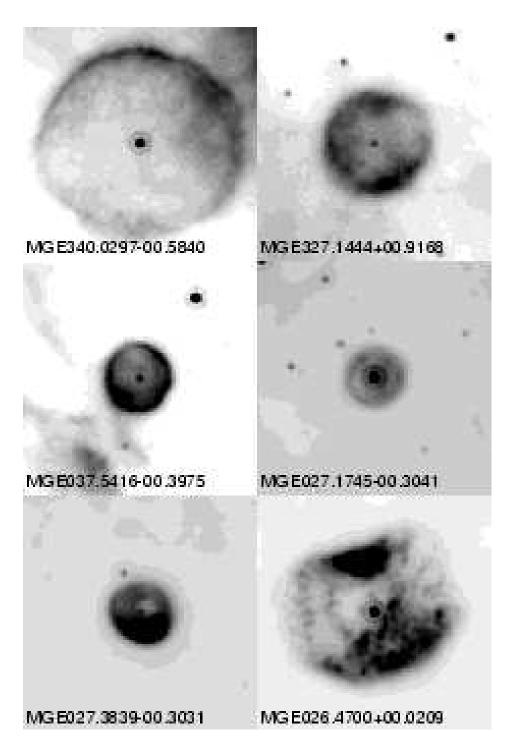


Fig. 1.— Examples of objects with central sources. The bottom row are "irregular" examples. Each panel is about 3'.3 across.

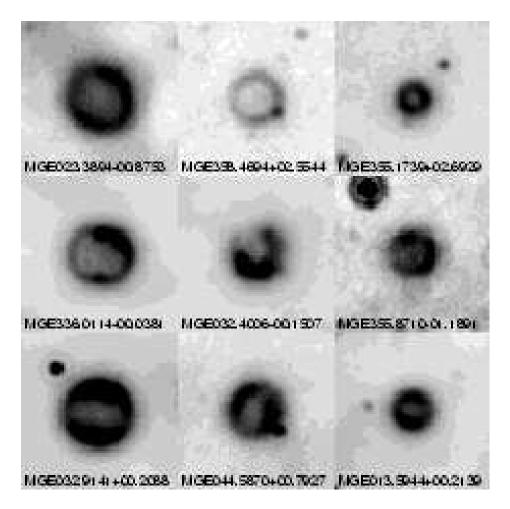


Fig. 2.— Examples of ring objects. Top row: Rings. Middle: Irregular rings. Bottom: Bilaterally symmetric. Each panel is about 1.'5 across.

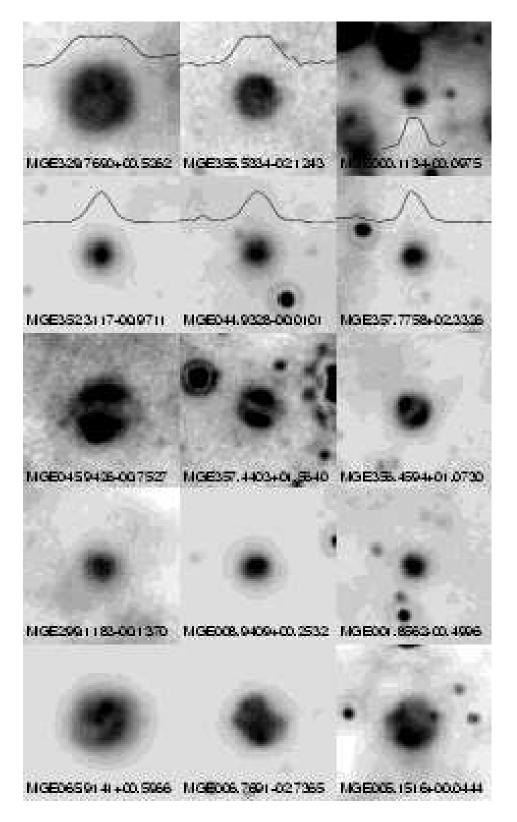


Fig. 3.— Examples of disk objects. Top to bottom: flat, peaked, bilaterally symmetric, oblong, and irregular. Each panel is about 1.5 across. The flat and peaked examples also have horizontal slices included to show the distinction between these subgroups.

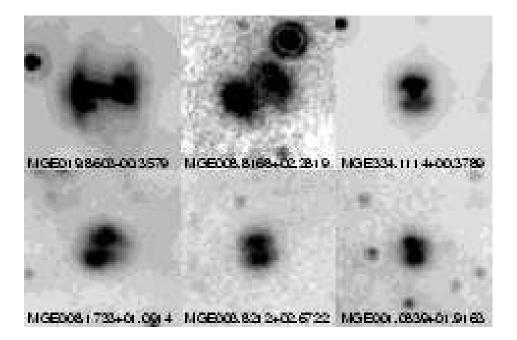
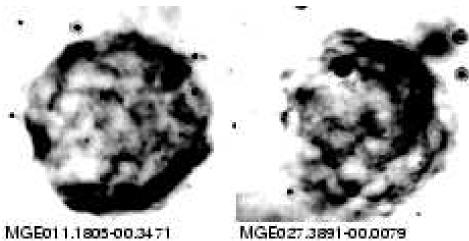
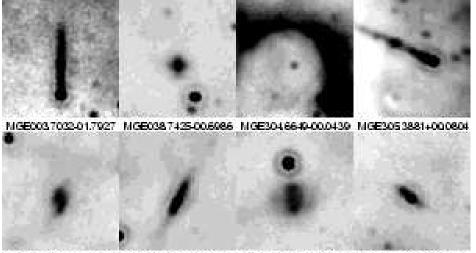


Fig. 4.— Examples of two-lobed objects. Each panel is about 1.5 across.



MGE027.3891-00.0079

Fig. 5.— Filamentary objects. Each panel is about 5.'6 across.



MGE3168733-00.5991 MGE317.0362-00.4974 MGE353.5188+01.5107 MGE356.3365+02.0502

Fig. 6.— Miscellaneous objects. Each panel is about 1.5 across. MGE316.8732-00.5991 and MGE317.0392-00.4974 are galaxies identified in the GLIMPSE survey (Jarrett et al. 2007).

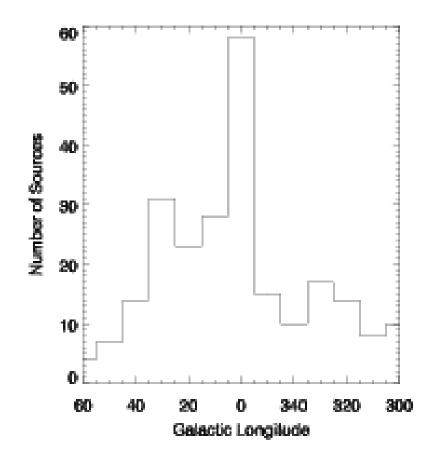


Fig. 7.— Histogram of Galactic longitudes of objects within 1° of the plane.

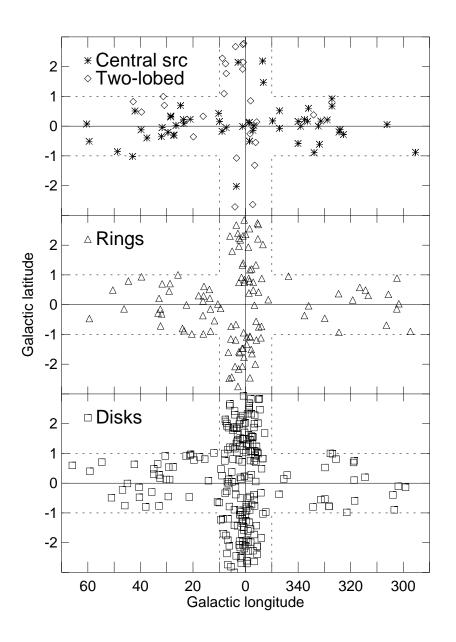


Fig. 8.— Locations of the catalog objects in Galactic coordinates. The dashed lines show the approximate limits of the MIPSGAL survey.

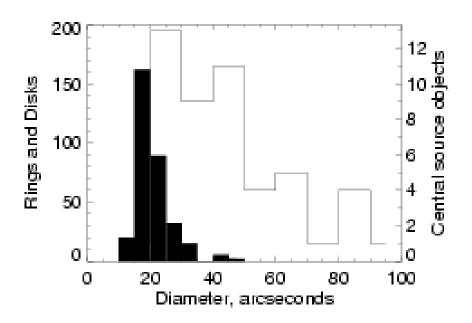


Fig. 9.— Distribution of object diameters for central-source objects (open histogram) and rings and disks combined (filled histogram).




Fig. 10.— Left to right: 8, 24, and 70  $\mu$ m images. Top: Definite detections at 8 and 70  $\mu$ m for flat disk MGE030.1503+00.1237. Center: Non-detections, bilaterally symmetric disk MGE002.2728-00.9131. Bottom: Ambiguous detections, bilaterally symmetric disk MGE007.7506-00.3392. Each panel is approximately 1'.3 across.




Fig. 11.— Three-color images of four objects. Red: 24  $\mu$ m, green: 8  $\mu$ m, blue: 3.6  $\mu$ m. Upper left: MGE015.8261+00.6109, no 8  $\mu$ m point source or extended emission. Upper right: MGE029.0781+00.4547, 8  $\mu$ m emission co-spatial with the 24  $\mu$ m emission. Lower left: MGE009.3521+00.4736, a thin ring of 8  $\mu$ m emission interior to the 24  $\mu$ m emission. Lower right: MGE337.5950-00.3664, the only instance where the 8  $\mu$ m emission surrounds the 24  $\mu$ m structure. The image size for MGE015.8261+00.6109 is 4'.2×4'.2; the other three are 2'.1×2'.1.




Fig. 12.— Left: Three-color image of MGE314.2378+00.9793. Red: 24  $\mu$ m, green: 8  $\mu$ m, blue: 3.6  $\mu$ m. There is 8 and 24  $\mu$ m emission from the central source but it is dominated by the 3.6  $\mu$ m emission with this stretch. The bright star to the right is IRAS 14195-5938. Right: Three-color image of MGE351.2381-00.0145.

Name	J2000 Coordinates		Diam.	F <sub>24</sub>	Detection Flags			SIMBAD Associations		
	$\alpha(^{h\ m\ s})$	$\delta(\circ \ ' \ '')$	('')	(Jy)	$8\mu m$ Point	$8\mu m$ Ext.	$70 \mu m$ Ext.	Dist. (")	Name	Objec Type
(1)	(2)	(3)	(4)	(5)	(6)	(7)	(8)	(9)	(10)	(11)
		1	a: Object	s with centra	l sources	-regula	r			
MGE002.8493+02.1430	$17 \ 44 \ 05.3$	$-25 \ 23 \ 16$	24	0.04(15)	-	-	?			
MGE003.5216-02.0237	$18 \ 01 \ 36.1$	$-26\ 55\ 40$	21	0.04(24)	-	-	N			
MGE007.3429-00.0549	18 02 22.3	-22 38 00	32	1.1(80)	Y	Y	-			*
MGE008.9460-00.1750	18 06 13.1	-21 17 45	15	0.13(35) 0.25(18)	Y Y	N ?	? ?	1.5	HD 313771	*
MGE009.9541+00.1556 MGE010.2114+00.4289	$18 \ 07 \ 05.2$ $18 \ 06 \ 36.2$	-20 15 16 -19 53 48	28 40	0.35(18) 18.(<1)	Y Y	$\mathbf{Y}^{\mathbf{k}}$	Ý	4.3	IRAS 18036-1954	PN?
MGE010.2114+00.4289 MGE021.0510+00.2292	$18\ 00\ 30.2$ $18\ 28\ 41.5$	$-10\ 27\ 06$	40	0.29(99)	Y	N	N	4.5	IIIAS 18030-1934	I IN:
MGE023.4499+00.0820	18 33 43.4	$-08\ 23\ 35$	25	1.7(34)	Ŷ	N	?			
MGE023.6857+00.2226	18 33 39.5	-08 07 08	44	3.7(29)	Ŷ	N	?			
MGE024.7290+00.6910	$18 \ 33 \ 55.3$	-06 58 38	50	11.(4)	Υ	Y	Y	1.1	V* V481 Sct	LBV
MGE027.1745-00.3041	$18 \ 41 \ 59.6$	$-05 \ 15 \ 41$	32	2.6(3)	Υ	?	Y			
MGE027.3839-00.3031	$18 \ 42 \ 22.5$	$-05 \ 04 \ 29$	38	11.(2)	Υ	Ν	Y	12.2	IRAS 18397-0507	$\mathbf{IR}$
MGE029.5086-00.2090	$18 \ 45 \ 55.9$	$-03 \ 08 \ 30$	34	7.0(5)	Y	Y	Y		j	
MGE031.7516-00.0479	18 49 27.3	-01 04 20	240	8.0(99)	Y	N	?			ID
MGE037.5416-00.3975	$19 \ 01 \ 16.6$ $19 \ 04 \ 20.9$	+03 55 11 +06 00 00	42	1.1(19)	Y Y	? N	? N	45.5	IRAS $18588 + 0350^{\circ}$	IR
MGE039.7412-00.1246 MGE042.0787+00.5084	$19\ 04\ 20.9$ $19\ 06\ 24.5$	$+08\ 00\ 00$ $+08\ 22\ 02$	46 21	0.34(39) 3.4(<1)	Y	N	Y	1.6	IRAS 19040+0817	IR
MGE042.9679-01.0183	$19\ 10\ 24.0$ $19\ 13\ 32.7$	$+08\ 22\ 02$ $+08\ 27\ 04$	38	0.12(59)	Ŷ	N	N	1.0	11010 10040   0011	110
MGE048.7815-00.8565	19 24 03.3	+13 39 50	30	0.14(16)	Ŷ	N	?			
MGE059.4884-00.5093	$19 \ 44 \ 42.9$	+23 11 34	48	0.18(20)	Υ	Ν	Ν			
MGE060.4530+00.0712	$19 \ 44 \ 37.5$	+24  19  06	55	0.84(11)	Υ	Ν	?	7.3	HBHA 2203-01 <sup>b</sup>	$Em^*$
MGE295.3343-00.8786	$11 \ 44 \ 17.8$	$-62\ 45\ 21$	40	1.6(10)	Υ	?	Υ	3.5	IRAS 11419-6228	IR
MGE306.1565+00.0494	$13 \ 19 \ 33.9$	-62 38 46	26	0.99(16)	Υ	Ν	N	1.0	CD-61 3738	*
MGE322.7707-00.2829	$15\ 25\ 59.7$	$-57 \ 04 \ 40$	22	0.04(20)	Y	Y	Y		i	
MGE324.0739-00.1200	15 33 08.2	$-56\ 12\ 19$ $-56\ 04\ 13$	45	1.2(17)	Y	N	?		1	
MGE324.4138-00.1964 MGE327.1444+00.9168	$15 \ 35 \ 26.5$ $15 \ 45 \ 59.1$	-56 04 13 -53 32 33	64 53	0.54(89) 1.4(19)	Y Y	N N	Y _	10.2	IRAS 15421-5323	IR
MGE328.9301+00.2092	$15 \ 45 \ 59.1$ $15 \ 58 \ 13.9$	-53 52 55 -52 57 51	55 55	2.5(99)	Y	N	?	10.2	INAS 10421-0020	IK
MGE331.3971+00.1685	$16\ 10\ 26.5$	$-51 \ 21 \ 25$	25	1.0(19)	Ŷ	N	?			
MGE332.2843-00.0002	$16\ 15\ 17.7$	$-50\ 52\ 18$	47	$106.(-)^{1}$	Ŷ	N	Ŷ	3.4	IRAS 16115-5044	pA*
MGE333.9204-00.8912	$16\ 26\ 34.2$	$-50 \ 21 \ 01$	25	9.2(2)	Υ	Ν	Y	22.3	IRAS 16228-5014 <sup>g</sup>	PN?
MGE336.0610+00.6001	$16\ 29\ 03.8$	-47 46 25	33	6.2(2)	Υ	Y	Y	16.2	IRAS $16254-4739^{f}$	$\mathbf{IR}$
MGE337.5544 + 00.2198	$16 \ 36 \ 42.8$	$-46 \ 56 \ 21$	28	7.5(6)	Υ	?	Y			
MGE338.9975-00.0082	$16 \ 43 \ 16.2$	$-46 \ 00 \ 42$	60	25.(18)	Y	Y	?	3.7	Wray 16-232	$Em^*$
MGE339.9975+00.1564	$16 \ 46 \ 17.3$	$-45 \ 08 \ 48$	24	2.0(24)	Y	Ν	?			
MGE340.0297-00.5840	16 49 37.7	-45 36 00	85	8.9(89)	Y	N	Y			
MGE347.0305+00.5154	$17 \ 08 \ 29.3$ $17 \ 11 \ 00.9$	$-39 \ 25 \ 15 \\ -39 \ 45 \ 17$	$\frac{45}{38}$	0.77(32) 5.0(21)	Y Y	N N	Y ?	4.4	IRAS 17050-3921	IR
MGE347.0516-00.0746 MGE353.2347+01.4703	$17\ 11\ 00.9$ $17\ 22\ 36.8$	-33 49 09	38 24	0.13(16)	1	IN	N			
MGE353.5303+02.1881	$17\ 22\ 35.1$	-33 10 06	225	5.1(27)	_	_	Y	45.0	Wray 15-680 <sup>a</sup>	$Em^*$
MGE356.8235+00.0139	17 37 47.5	-31 37 34	40	1.9(15)	Υ	Υ	_			
MGE357.1829-00.1434	$17 \ 39 \ 19.0$	-31 24 22	66	2.9(18)	Υ	Ν	_			
MGE358.5405 + 00.1299	$17 \ 41 \ 35.4$	$-30 \ 06 \ 38$	80	69.(15)	Υ	Y	-	1.4	Wray 17-96	LBV
MGE358.7700+00.1088	$17 \ 42 \ 14.0$	-29 55 36	25	1.2(10)	Y	Y	-			
		1b	: Objects	with central	sources-	-irregul	ar			
MGE001.0860-00.0132	$17 \ 48 \ 14.0$	$-28 \ 00 \ 52$	90	61.(28)	Y	?	-	1.1	MWC 272	$Em^*$
MGE026.4700+00.0209	$18 \ 39 \ 32.2$	$-05 \ 44 \ 20$	80	86.(2)	Υ	Υ	Υ	1.2	$2MASS^d$	LBV
MGE028.4451 + 00.3094	$18\ 42\ 08.2$	$-03 \ 51 \ 03$	80	20.(22)	Υ	?	Υ			
MGE028.4812+00.3368	$18 \ 42 \ 06.3$	-03 48 23	240	9.0(99)	Y	?	?			
MGE032.0204-00.3538	18 51 02.1	-00 58 21	66	3.3(55)	?	N	?			
MGE327.1201+00.6731	15 46 52.1	-53 44 58	92 20	0.50(29)	N	N 2	? V	0.0	IRAS 16122-5128	ID
MGE331.8690-00.6096 MGE336.3749+00.1647	$16 \ 16 \ 04.6$ $16 \ 32 \ 13.9$	-51 35 56 -47 50 39	30 70	$42.(-)^{m}$ 8.0(30)	Y ?	? N	Y ?	3.3	IRAS 10122-5128	IR
MGE349.7294+00.1747	$10 \ 52 \ 13.9$ $17 \ 17 \ 59.3$	-47 50 59 -37 26 09	68	44.(6)	Y	Y	Y	29.8	$SNR G349.7 + 00.2^{b}$	SNR
MGE358.5016-00.5048	$17 \ 17 \ 59.3$ $17 \ 43 \ 59.8$	$-37\ 20\ 09$ $-30\ 28\ 39$	140	14.(0) 14.(-)	Y	?	-	23.8	[RHI84] 10-469 <sup>b</sup>	*
				2a: Rin	gs				-	
				0.13(7)	?	Ν	_			
MGE000.4176+00.7559	$17 \ 43 \ 40.7$	-28 11 06	15							

Table 1. MIPSGAL disk and ring catalog

Table 1—Continued

Name	J2000 Co	ordinates	Diam.	$F_{24}$	Det	ection F	lags		SIMBAD Associations	3
	$\alpha(h m s)$	δ(°′″)	('')	(Jy)	$8\mu m$ Point	$8\mu m$ Ext.	$70 \mu m$ Ext.	Dist. (")	Name	Object
(1)	(2)	(3)	(4)	(5)	(6)	(7)	(8)	(9)	(10)	Туре (11)
MGE000.7235-00.9420	$17\ 51\ 00.6$	$-28\ 48\ 10$	15	0.01(88)	?	Ν	Ν			
MGE000.9363+01.3962	$17 \ 42 \ 26.9$	-27 24 26	16	0.12(15)	Ν	Ν	N		L	
MGE001.2124-02.0748	$17 \ 56 \ 36.2$	-28 57 18	18	0.04(13)	N	Ν	?	3.7	PN G001.2-02.0 <sup>b</sup>	PN?
MGE002.2128-01.6131	17 57 03.9	-27 51 30	18	0.26(11)	?	N	?			
MGE002.5021-01.5808	17 57 35.6	-27 35 31	18	0.08(10)	?	Ν	N	1.0	DUD 11744 0545	DN2
MGE002.5220+01.9643	17 44 00.3	-25 45 36	18	0.15(3)	- N	– N	Y ?	1.2	PHR J1744-2545	PN?
MGE003.4454-00.6454 MGE003.6547-00.6687	$17 56 05.2 \\ 17 56 38.7$	-26 18 24 -26 08 15	63 18	1.6(<1) 0.12(6)	N N	N	N			
MGE003.9942-02.0816	17 50 58.7 18 02 52.2	$-26 \ 32 \ 43$	18	0.12(0) 0.07(17)	-		?			
MGE005.5058-00.7281	$18\ 02\ 52.2$ $18\ 00\ 57.6$	$-26 \ 32 \ 43$ $-24 \ 33 \ 47$	30	3.3(2)	Y	?	Ý	3.2	IRAS 17578-2433	IR
MGE005.6102-01.1516	18 02 48.4	$-24 \ 40 \ 54$	20	2.3(4)	N	Ý	Ŷ	4.3	IRAS 17597-2441	IR
MGE006.2233-02.4777	18 09 13.3	-24 47 36	28	0.05(36)	-	_	N	4.0	11010 11001-2441	110
MGE010.5569+00.0188	18 08 50.5	$-19\ 47\ 38$	25	0.95(8)	Ν	Ν	?	30.0	IRAS 18058-1948	IR
MGE013.3662-00.1483	18 15 09.7	-17 24 40	21	0.44(25)	N	N	?			
MGE013.7676+00.5111	$18 \ 13 \ 32.5$	-16 44 36	18	0.32(14)	Ν	Ν	?			
MGE015.8263+00.6108	$18\ 17\ 15.4$	-14 53 10	45	0.62(22)	Ν	Ν	?			
MGE016.1871+00.1202	$18 \ 19 \ 45.1$	-14 48 02	16	0.05(32)	Ν	Ν	Ν			
MGE023.3894-00.8753	$18 \ 37 \ 02.9$	-08 53 14	30	0.36(18)	Ν	Ν	?			
MGE024.0055-00.8031	$18 \ 37 \ 56.0$	$-08 \ 18 \ 24$	21	0.08(35)	Ν	Ν	?			
MGE031.9075-00.3087	18  50  40.1	-01  03  09	25	1.4(7)	Ν	Ν	?	4.9	PK 031-00 1	PN
MGE039.6131 + 00.9358	19  00  19.2	$+06 \ 22 \ 18$	16	0.06(7)	Ν	Ν	Ν			
MGE301.6857 + 00.0304	$12 \ 40 \ 31.4$	-62 48 54	17	0.05(7)	Ν	Ν	?			
MGE302.3971+00.8908	$12 \ 46 \ 53.1$	-61 58 34	13	0.01(66)	Ν	Ν	—			
MGE306.4142-00.6894	$13 \ 22 \ 34.0$	$-63 \ 21 \ 02$	32	2.7(2)	Ν	Y	Y	0.1	Wray 16-127	PN
MGE316.5509+00.5814	$14 \ 41 \ 27.8$	$-59 \ 20 \ 58$	24	0.98(2)	N	N	?			
MGE337.5950-00.3666	16 39 26.1	-47  18  04	24	0.20(41)	Y	Y	?			
MGE354.1474-01.1141	17 35 27.6	-34 29 19	40	0.49(14)	Ν	Ν	-			
MGE355.1739+02.6929	17 23 01.6	-31 31 47	24	0.15(7)	-	-	N			
MGE356.0690+01.3365	17 30 39.1	-31 32 32	18	0.04(20)	N	N	N N			
MGE357.5633-01.6468	17 46 15.8	-31 52 25	20	0.06(19)	N ?	N	IN 			
MGE357.6735+01.2030	$17 \ 35 \ 15.0$ $17 \ 45 \ 38.4$	$-30 \ 16 \ 11 \\ -31 \ 01 \ 06$	21 15	0.15(7)	N	N N	N			
MGE358.2249-01.0885 MGE358.3271+01.1733	$17\ 45\ 58.4$ $17\ 36\ 59.4$	-31 01 08 -29 44 07	26	0.04(26) 0.19(6)	N	N	N			
MGE358.3271+01.1735 MGE358.3478-01.0603	$17 \ 30 \ 39.4$ $17 \ 45 \ 49.6$	-29 44 07 -30 53 55	20	0.19(0) 0.03(38)	N	N	N			
MGE358.3478-01.0003 MGE358.4694+02.5544	$17 \ 45 \ 45.0$ $17 \ 32 \ 01.1$	$-28\ 52\ 05$	24	0.05(38) 0.05(14)	_	_	N			
MGE358.6905+00.3921	17 40 55.8	$-29\ 50\ 40$	15	0.08(22)	Ν	Ν	_	4.5	[DVC98] 6	Rad
				. ,						
			10	2b: Rings-	-		2			
MGE000.4100+00.8386	17 43 20.5	-28 08 53	18	0.21(12)	N	N	?		L CL OC	DN
MGE000.5910-01.7683	17 53 57.5	-29 20 14	25	0.25(7)	? N	N	N ?	4.7	JaSt 96	PN DN
MGE000.9516-01.4656 MGE000.9899+02.3115	$17 53 35.9 \\ 17 39 05.1$	-28 52 23 -26 52 39	18 21	0.12(14) 0.27(4)	N 	N _	? ?	4.2	JaSt2 13	PN
	$17 \ 39 \ 05.1$ $17 \ 43 \ 23.4$	-26 52 59 -27 11 12	21 25	. ,	?	N	N	5.3	JaSt 45	PN
MGE001.2343+01.3341 MGE001.2920-01.4680	$17 \ 43 \ 23.4$ $17 \ 54 \ 23.6$	-27 11 12 -28 34 51	15	$0.13(11) \\ 0.03(14)$	N	N	N	0.4	JaSt2 15	PN
MGE001.5280+00.9171	$17 \ 54 \ 25.0$ $17 \ 45 \ 40.7$	-27 09 15	18	0.03(14) 0.20(7)	N	N	?	0.4	Jabt2 15	110
MGE002.0644+02.1789	17 42 07.5	$-26\ 02\ 12$	30	0.05(33)	_	_	?			
MGE002.5276+00.7462	17 48 39.2	$-26\ 23\ 16$	18	0.18(9)	?	Ν	-			
MGE002.5424+02.2426	17 43 00.0	-25 35 49	25	0.05(18)	_	_	?			
MGE002.6193-02.1625	18 00 08.1	-27 46 48	23	0.02(51)	_	_	N			
MGE002.9176+02.3920	$17 \ 43 \ 18.5$	-25  11  57	25	0.01(42)	-	_	Ν			
MGE003.5282+02.6745	17 43 39.3	-24 31 54	50	0.69(3)	_	_	Y	1.6	PN $G003.5+02.7^{b}$	PN
MGE003.7724-01.1833	17 58 53.6	$-26\ 17\ 35$	28	0.30(8)	Ν	Ν	?			
MGE005.2835-02.4370	18 07 03.3	-25 35 43	25	0.46(4)	-	-	?	1.2	PHR J1807-2535	PN
MGE005.9347+02.3035	$17 \ 50 \ 28.1$	-22 39 57	30	0.05(15)	_	_	Ν			
MGE006.5449-01.6013	$18 \ 06 \ 32.4$	-24  05  14	34	0.29(33)	-	-	Ν			
MGE009.4947-00.1225	18 07 10.1	-20 47 28	20	0.15(15)	Ν	Ν	Ν			
MGE011.8322-00.5388	$18 \ 13 \ 31.1$	-18 56 42	26	0.47(14)	Y	Ν	Υ			
MGE013.3211-00.8896	$18\ 17\ 48.5$	$-17 \ 48 \ 12$	18	0.32(6)	Ν	Υ	Ν			
MGE015.9774 + 00.2955	$18 \ 18 \ 42.2$	$-14 \ 54 \ 09$	18	0.18(51)	?	Ν	?			
MGE016.0749-00.9833	$18 \ 23 \ 34.1$	$-15 \ 25 \ 07$	25	0.13(42)	Ν	Ν	-			
MGE016.2280-00.3680	$18\ 21\ 36.9$	-14 59 41	18	0.30(35)	?	Ν	?	3.5	GPSR5 16.228-0.369	Rad
MGE017.8638+00.3028	$18 \ 22 \ 20.6$	-13 14 08	20	0.15(23)	?	Ν	?			

Table 1—Continued

Name	J2000 Co	ordinates	Diam.	$F_{24}$	Det	ection F	lags		SIMBAD Association	ıs
	$\alpha(^{h\ m\ s})$	$\delta(\circ ' '')$	('')	(Jy)	$8\mu m$ Point	$8\mu m$ Ext.	$70 \mu m$ Ext.	Dist. (")	Name	Object Type
(1)	(2)	(3)	(4)	(5)	(6)	(7)	(8)	(9)	(10)	(11)
MGE020.4513-00.9867	$18 \ 31 \ 57.1$	$-11 \ 32 \ 46$	32	0.35(14)	Ν	Ν	-			
MGE025.7137+01.0007	18 34 38.4	-05 57 38	17	0.04(61)	N	N	?			
MGE028.7440+00.7076	18 41 16.0	-03 24 11	23	0.25(10)	N	N Y <sup>k</sup>	?	10 -	ID 4 0 10441 0040	TD
MGE031.7290+00.6993 MGE032.3506-00.7153	$18 \ 46 \ 45.2$ $18 \ 52 \ 55.4$	-00 45 06 -00 50 37	44 23	1.2(8) 0.11(34)	? N	Y N	Y ?	12.7	IRAS 18441-0048	IR
MGE032.4006-00.1507	$18\ 52\ 50.4$ $18\ 51\ 00.3$	$-00\ 32\ 30$	33	0.69(7)	Y	N	?			
MGE046.2242-00.1416	19 16 32.6	+11 44 30	25	0.11(23)	N	N	N			
MGE050.5016 + 00.4896	$19\ 22\ 30.4$	+15 48 56	28	0.33(5)	?	Ν	?			
MGE059.4354-00.4662	$19\ 44\ 26.3$	+23  10  06	25	0.07(21)	Ν	Ν	Ν			
MGE297.2836-00.8995	12  00  58.8	-63  13  00	23	0.06(18)	?	Ν	Ν	12.3	HD 104375	*
MGE302.4617-00.1412	12 47 17.6	-63 00 33	20	0.15(23)	N	N	?			
MGE305.6516+00.3494	13 14 56.9	-62 23 53	19	0.59(33)	Y	?	N	0.0	DN Clara a Loo ab	DN
MGE313.3544+00.3123 MGE314.3603+00.4880	$14 \ 18 \ 27.6$ $14 \ 25 \ 39.2$	-60 47 11 -60 16 35	24 20	0.81(3) 0.08(29)	N ?	Y Y	? ?	0.2	PN G313.3+00.3 <sup>b</sup>	PN
MGE319.2193+00.1581	14 25 39.2 15 01 27.5	-58 32 26	20	1.3(4)	N	N	?			
MGE324.4811-00.9290	15 38 56.9	-56 37 21	18	0.03(99)	N	N	?			
MGE324.6051+00.3692	$15 \ 34 \ 12.4$	-55 29 56	25	0.21(7)	?	Υ	Y			
MGE329.8780-00.4579	$16 \ 05 \ 52.6$	-52 50 35	40	0.09(99)	Ν	Ν	N			
MGE336.0114-00.0381	$16 \ 31 \ 37.9$	$-48 \ 14 \ 54$	28	4.3(8)	Υ	Ν	Υ	28.4	IRAS 16278-4808 <sup>h</sup>	IR
MGE343.6641 + 00.9584	16 55 46.9	-41 48 42	21	0.13(22)	?	Ν	N			
MGE351.3662+00.1671	17 22 41.4	-36 05 50	18	0.11(13)	?	Ν	N			
MGE353.3934+02.0206	$17\ 20\ 52.2$ $17\ 26\ 26\ 4$	-33 22 34	18	0.17(6)	- N	– N	N ?			
MGE353.8415+00.8789 MGE353.9398-00.7336	$17 \ 26 \ 36.4 \\ 17 \ 33 \ 21.8$	-33 39 00 -34 27 24	$\frac{15}{24}$	$0.13(14) \\ 0.47(4)$	N N	N	-			
MGE354.9589-00.7468	17 36 04.8	-33 36 26	15	0.47(4) 0.15(11)	N	N	Ν			
MGE355.0606+00.4209	17 31 39.4	$-32\ 53\ 15$	15	0.27(4)	?	N	?			
MGE355.3208+02.2134	$17 \ 25 \ 16.6$	$-31 \ 40 \ 40$	23	0.05(23)	-	-	-			
MGE355.4464 + 02.7440	$17 \ 23 \ 32.9$	$-31 \ 16 \ 34$	20	0.01(78)	-	-	N			
MGE355.8710-01.1891	$17 \ 40 \ 12.3$	$-33 \ 04 \ 24$	24	0.08(18)	Ν	Ν	N			
MGE355.9808-00.5628	17 37 57.6	-32 38 48	24	0.09(25)	?	Ν	- N			
MGE356.3082-02.0001 MGE356.6350-00.0191	$17 \ 44 \ 35.8 \\ 17 \ 37 \ 26.8$	$-33 \ 07 \ 43 \\ -31 \ 48 \ 10$	25 18	0.09(10) 0.06(13)	-Y	- Y	N 			
MGE357.0783+00.4869	17 36 33.7	$-31 \ 09 \ 26$	15	0.00(13) 0.11(23)	N	N	_			
MGE357.0801+00.7581	17 35 30.0	-31 00 34	15	0.02(37)	?	N	Ν			
MGE357.8415-01.5069	$17 \ 46 \ 22.8$	-31 33 48	28	0.04(35)	?	Ν	Ν			
MGE358.3425-02.4585	$17 \ 51 \ 25.3$	-31 37 24	21	0.06(10)	-	-	N			
MGE358.5502+00.7938	$17 \ 39 \ 01.0$	-29 44 59	18	0.21(9)	Ν	Ν	?			
MGE358.8068+00.8872	17 39 17.0	-29 28 59	16	0.22(6)	N	N	?			
MGE358.9577+01.9334 MGE359.5381-01.0838	$17 \ 35 \ 36.5 \\ 17 \ 48 \ 46.6$	-28 47 42 -29 53 34	24 23	0.16(6) 0.03(15)	? ?	N N	N ?			
MGE359.5605-01.3330	17 49 49.0 17 49 49.0	$-30 \ 00 \ 06$	25	0.03(13) 0.18(7)	?	?	?			
MGE359.9600+02.3633	$17 \ 36 \ 24.6$	-27 43 10	29	0.03(19)	-	-	?			
			2c: Ri	ngs—bilatera	ally symn	netric				
MGE002.8866-02.7510	18 03 02.8	-27 50 17	22	0.05(15)	_	_	?			
MGE002.8866-02.7510 MGE005.1020+01.7969	$18\ 03\ 02.8$ $17\ 50\ 30.6$	$-27 \ 50 \ 17$ $-23 \ 38 \ 24$	18	0.05(15) 0.16(7)	_	_	N			
MGE013.5944+00.2139	18 14 17.1	-17 02 15	24	0.39(11)	Ν	Ν	N			
MGE022.5082-00.0086	$18 \ 32 \ 17.3$	$-09 \ 16 \ 13$	19	0.17(31)	?	Ν	Ν			
MGE029.0784 + 00.4545	$18\ 42\ 46.8$	$-03 \ 13 \ 17$	28	2.1(11)	Υ	Υ	Y	2.0	PN A55 36	PN
MGE032.9141+00.2088	18 50 39.7	+00 04 46	30	2.2(8)	Y	Ν	Y	9.9	IRAS 18481+0001	IR
MGE033.2929-00.2805 MGE044.5870+00.7927	18 53 05.7 19 10 04.3	$+00 11 36 \\ +10 43 28$	25 27	0.28(19) 0.16(11)	Y N	N N	? N			
MGE044.0010+00.1921	19 10 04.5	<b>⊤10 43 2</b> 8	21			14	1			
				3a: Disks						
MGE000.1134-00.0975	17 46 16.2	-28 53 24	16	1.2(13)	?	N	?	0.0	I. CL 00	DN
MGE000.6925-01.4687 MCE000.7067.01.5718	$17\ 53\ 00.6$ $17\ 52\ 27\ 0$	-29 05 52	18	0.08(7)	N 2	N	N ?	9.6	JaSt 88	PN PN
MGE000.7067-01.5718 MGE001.0178-01.9642	17 53 27.0 17 55 43.1	$-29 \ 08 \ 17$ $-29 \ 04 \ 04$	15 28	0.30(3) 1.4(2)	? ?	N Y	Ý	1.0 4.5	JaSt2 11 PN K 6-35 <sup>b</sup>	PN PN
MGE001.0178-01.9642 MGE001.0930+01.4875	17 55 43.1 17 42 28.2	-29  04  04 -27  13  34	28 23	1.4(2) 0.11(9)	í N	Y N	Y N	4.5 4.1	JaSt2 4	PN PN
MGE001.0930+01.4875 MGE001.7985+02.2079	17 42 28.2 17 41 23.5	-27 13 34 -26 14 50	20	0.03(11)		_	N	"I. I	Sabua I	1 11
MGE001.8248-00.9674	17 53 39.5	-27 52 05	16	0.12(8)	Ν	Ν	?			

Table 1—Continued

$ \begin{array}{c c c c c c c c c c c c c c c c c c c $	Name	J2000 Co	ordinates	Diam.	$F_{24}$	Det	ection F	lags		SIMBAD Associatio	ns
$ \begin{array}{ c c c c c c c c c c c c c c c c c c c$		$\alpha(h m s)$	$\delta(\circ ' '')$	('')	(Jy)					Name	
MCE002.011.02.1633         17 55 80.3         -28 16 55         20         0.06(12)         -         -         ?           MCE002.333.4-01.0637         17 43 32.1         -25 33 33         22         0.04(10)         -         N           MCE002.333.4-01.6832         17 44 32.1         -25 53 33         22         0.04(10)         -         N           MCE0005.5423.02.809         18 00 02 7         -25 32 53         30         0.029(3)         -         -         N           MCE0005.213-02.8060         17 49 32.8         -22 25 53         18         0.037(3)         -         N         N           MCE0006.2708-01.8661         17 50 3.6         -21 18 8         16         0.037(4)         -         N         N         -         N           MCE0006.708-01.8616         15 50.6         -21 18 8         16         0.02(4)         N         N         -         1.1         PN G006.4-0.12 <sup>h</sup> PN           MCE000.4497-01.2941         18 11 56.8         -15 23         15         1         1.0(2)         N         N         7           MCE001.5409-00.810         18 15 55.2         -10 20 15         20         0.02(5)         N         N         7           MCE001.6409-00	(1)	(2)	(3)	(4)	(5)					(10)	
$ \begin{array}{llllllllllllllllllllllllllllllllllll$	MGE001.8960-02.5094	17 59 52.6	$-28 \ 34 \ 47$	16	0.09(7)	-	_		1.2	PN G001.9-02.5	PN?
$ \begin{array}{llllllllllllllllllllllllllllllllllll$											
MCED202.0242.400.7801         17 44 43.4         -06 17 04         12         0.02(17)         N         N         -           MCED2005.0423.02.8608         18 09 02.7         -25 32 53         20         0.23(3)         -         -         N           MCED2005.0423.02.8608         18 09 02.7         -25 32 53         20         0.23(3)         -         -         N           MCED2006.0271+02.0408         17 49 32.8         -22 25 53         18         0.03(18)         -         -         N           MCED2007.0440+01.0501         17 55 03.6         -21 18 38         16         0.012(1)         -         -         N         0.2         PHR J1755-2118         PN           MCED201.170-00.816         15 45.9         -16 52 357         15         0.20(6)         N         N         ?           MCED201.5010-00.8048         18 15 58.5         -15 62 36         20         0.02(3)         N         N         ?           MCED201.6102-00.308         18 30.8         22.1         1.01 15         20         0.03(2)         N         N         ?           MCED201.6102-00.308         18 43 36.5         -0.3 24         16         0.003(3)         N         N         ?           MCED20					. ,						
$ \begin{array}{llllllllllllllllllllllllllllllllllll$											
MCE0200.5422-02.8009       16 00 02.7       -25 32 53       20       0.29(3)       -       -       N         MCE0200.6149-02.6063       17 49 0.43       -22 25 53       18       0.03(15)       -       -       N         MCE000.67149-02.6063       17 49 0.24       -22 0.53       18       0.05(18)       -       -       N         MCE000.7485-01.981       15 05 1.6       -21 0.138       16       0.13(4)       -       -       N       N         MCE000.407.049.2003       18 11 0.5       0.5 0.3       -21 0.2 18       10       0.13(4)       -       -       N       N       N         MCE001.407.00 0.816       18 14 5.8       -15 02 3.6       20       0.00(29)       N       N       ?       N       N       N       M       MCE021.40.704       18 24 0.40       -11 26 16       18       0.29(4)       ?       Y       Y       N       ?       MCE022.8434.00.120       18 44 5.0       -00 22 0.0 803       N <td></td>											
$ \begin{array}{l c c c c c c c c c c c c c c c c c c c$											
$ \begin{array}{llllllllllllllllllllllllllllllllllll$						_	_				
$ \begin{array}{cccccccccccccccccccccccccccccccccccc$	MGE006.0270+02.6063	$17 \ 49 \ 32.8$	-22 25 53	18	0.03(15)	-	-	?			
$ \begin{array}{llllllllllllllllllllllllllllllllllll$	MGE006.4993 + 01.8661		$-22 \ 24 \ 10$	18		-	-				
$ \begin{array}{cccccccccccccccccccccccccccccccccccc$											
$ \begin{array}{c c c c c c c c c c c c c c c c c c c $											
$ \begin{array}{cccccccccccccccccccccccccccccccccccc$									1.1	PN G009.4-01.2 <sup>5</sup>	$_{\rm PN}$
$ \begin{array}{c} \mathrm{MCE015.5409+00.8084} & \mathrm{Is} 15 5.8.5 & -15 02 36 & 20 & 0.06(29) & \mathrm{N} & \mathrm{N} & \mathrm{N} & \mathrm{?} \\ \mathrm{MCE017.418+00.8837} & \mathrm{Is} 18 19 29.9 & -13 17 56 & \mathrm{Is} 2 & 0.74(11) & \mathrm{N} & \mathrm{N} & \mathrm{N} & \mathrm{?} \\ \mathrm{MCE021.642+00.3784} & \mathrm{Is} 24 0.4 & -11 26 16 & \mathrm{Is} & 0.29(4) & \mathrm{?} & \mathrm{?} & \mathrm{N} & \mathrm{N} & \mathrm{N} \\ \mathrm{MCE021.642+00.3784} & \mathrm{Is} 42 62.1 & -10 01 15 & 0.00(36) & \mathrm{N} & \mathrm{N} & \mathrm{N} & \mathrm{N} \\ \mathrm{MCE020.1603+00.1227} & \mathrm{Is} 43 65.5 & -0.3 20 43 & \mathrm{Ic} & 0.09(36) & \mathrm{N} & \mathrm{N} & \mathrm{N} & \mathrm{N} \\ \mathrm{MCE020.0440.04496} & \mathrm{Is} 43 49.5 & -0.01 24 0 & \mathrm{Ic} & \mathrm{Ic} & 0.02(31) & \mathrm{N} & \mathrm{N} & \mathrm{N} & \mathrm{N} \\ \mathrm{MCE020.0450+00.1201} & \mathrm{Is} 43 49.5 & -0.01 24 0 & \mathrm{Is} & 0.01(20) & \mathrm{N} & \mathrm{N} & \mathrm{N} \\ \mathrm{MCE020.0450+00.1405} & \mathrm{Is} 50 0.40 & +0.04 43 & 21 & 0.03(54) & \mathrm{N} & \mathrm{N} & \mathrm{N} & \mathrm{N} \\ \mathrm{MCE020.0450+00.1405} & \mathrm{Ib} 50.04 & -0.04 24 & \mathrm{Is} & 0.12(20) & \mathrm{R} & \mathrm{N} & \mathrm{N} \\ \mathrm{MCE020.0450+00.14085} & \mathrm{Ib} 0.50.8 & +0.64 0.54 & \mathrm{Is} & 0.12(36) & \mathrm{N} & \mathrm{N} & \mathrm{N} \\ \mathrm{MCE021.0214+00.4885} & \mathrm{Ib} 2.5 & \mathrm{Is} 6.0 - 6.3 54 7 & \mathrm{Is} & 0.12(36) & \mathrm{N} & \mathrm{N} & \mathrm{N} \\ \mathrm{MCE31.0464+00.1018} & \mathrm{It} 58 0.2.2 & -60.28 26 & \mathrm{Ic} & 0.36(3) & \mathrm{N} & \mathrm{N} & \mathrm{N} \\ \mathrm{MCE31.0520+00.1984} & \mathrm{It} 2 8 0.12 & -60.28 26 & \mathrm{Ic} & 0.36(3) & \mathrm{N} & \mathrm{N} & \mathrm{N} \\ \mathrm{MCE323.7248+01.0008} & \mathrm{It} 54 84.16 & -53 0.704 & 21 & 0.39(8) & \mathrm{N} & \mathrm{Y} & - \\ \mathrm{MCE3327.7248+01.0008} & \mathrm{It} 54 84.16 & -53 0.704 & 21 & 0.39(8) & \mathrm{N} & \mathrm{Y} & - \\ \mathrm{MCE333.471+00.5330} & \mathrm{Ic} 13 22.9 & -51 55 0 & \mathrm{It} 5 & 0.29(23) & \mathrm{Y} & \mathrm{N} & \mathrm{Y} \\ \mathrm{MCE333.471+00.5330} & \mathrm{Ic} 13 22.9 & -51 55 0 & \mathrm{It} 5 & 0.29(23) & \mathrm{Y} & \mathrm{N} & \mathrm{Y} \\ \mathrm{MCE334.1575+00.3221} & \mathrm{It} 38 0.41 & -34 03 00 & \mathrm{Is} & 0.05(22) & \mathrm{N} & \mathrm{N} & - \\ \mathrm{MCE335.7340+01.6844} & \mathrm{It} 20 0.6 -33 8 11 2 & 22 & 0.05(14) & & - \\ \mathrm{MCE335.740+01.6844} & \mathrm{It} 20 & -33 8 11 2 & 22 & 0.05(14) & - & - \\ \mathrm{MCE335.740+02.01841} & \mathrm{It} 38 0.41 & -34 03 00 & \mathrm{Is} & 0.05(22) & \mathrm{N} & \mathrm{N} & - \\ \mathrm{MCE335.760+00.741} & \mathrm{It} 38 5.4 & -33 0.5 12 & \mathrm{Is} & 0.00(13) & - & - \\ MCE35$					. ,						
$ \begin{array}{cccccccccccccccccccccccccccccccccccc$											
$ \begin{array}{cccccccccccccccccccccccccccccccccccc$					. ,						
$ \begin{array}{c c c c c c c c c c c c c c c c c c c $											
$ \begin{array}{c c c c c c c c c c c c c c c c c c c $					. ,						
MGE030.1003+00.1237       18 45 55.2       -02 25 08       26       9.3 (< 1)       Y       Y       Y       Y       2.2       IRAS 18433-0228       IR         MGE033.4364+00.6435       18 43 49.7       -01 42 07       15       0.26(31)       N       N       ?       2.2       IRAS 18433-0228       IR         MGE033.4364+00.6435       18 50 04.0       +00 44 33       21       0.03(54)       N       N       ?       N         MGE031.412+00.4893       19 05 05.8       +06 40 54       18       0.17(20)       ?       N       ?       Y         MGE303.412+00.4893       12 55 46.9       -63 45 47       18       0.12(36)       N       N       ?       M       M       M       S       M       S       N       ?       N       N       ?       M       M       GE337.52449+0.10081       14 58 02.9       -58 03 12       12 0.23(9)       N       N       ?       M       GE328.2972-00.7801       15 59 18.9       -54 07 39       24       0.09(17)       N       N       ?       M       GE329.8273-00.3529       16 05 57.6       -52 55 55       16       0.52(2)       N       N       ?       M       GE341.576-00.2303       17 12 56.4       -34 04 20			-03 32 44	16		Ν	Ν	Ν			
MGE030.5495+00.9160       18 43 40.7       -01 42 07       15       0.26(31)       N       N       ?         MGE030.5495+00.9123       18 00.40       +00 44 33       21       0.03(54)       N       N       N       N         MGE030.5176+00.1423       19 05 50.8       +15 48 35       18       0.17(20)       ?       N       ?         MGE030.4121+00.8855       19 27 06.7       +15 48 35       18       0.12(36)       N       N       ?         MGE314.5220+00.1984       14 28 01.2       -60 28 26       16       0.36(3)       N       N       ?         MGE327.7248+01.0008       15 48 41.6       -53 07 04 21       0.23(9)       N       ?       .         MGE323.7290-700.7801       15 59 18.9       -54 07 39       24       0.09(17)       N       ?         MGE323.7290-720.7801       16 13 22.9       -51 55 05       15       0.22(23)       N       N       ?         MGE323.7240-7801       17 12 53.3       -39 46 22       16       0.54(11)       N       ?       ?         MGE324.1575-00.3221       17 32 21.6.1       -34 03 00       18       0.05(22)       N       N       -         MGE355.2340-0.1281       17 40 10.430	MGE029.4034-00.4496	$18 \ 46 \ 35.9$	$-03 \ 20 \ 43$	16	0.08(27)	Ν		?			
$ \begin{array}{c ccccccccccccccccccccccccccccccccccc$	MGE030.1503 + 00.1237	$18 \ 45 \ 55.2$	-02 25 08	26	9.3(<1)	Υ	$\mathbf{Y}^{\mathbf{k}}$		2.2	IRAS 18433-0228	IR
$ \begin{array}{c ccccccccccccccccccccccccccccccccccc$											
$ \begin{array}{c ccccccccccccccccccccccccccccccccccc$											
$ \begin{array}{c ccccccccccccccccccccccccccccccccccc$					. ,						
$ \begin{array}{c ccccccccccccccccccccccccccccccccccc$											
$ \begin{array}{c ccccccccccccccccccccccccccccccccccc$											
$ \begin{array}{cccccccccccccccccccccccccccccccccccc$					. ,						
$ \begin{array}{c ccccccccccccccccccccccccccccccccccc$											
$ \begin{array}{cccccccccccccccccccccccccccccccccccc$						Ν	Ν	?			
$\begin{array}{c ccccccccccccccccccccccccccccccccccc$	MGE329.7690 + 00.5262	$16\ 01\ 03.7$		30	0.27(30)						
$\begin{array}{c ccccccccccccccccccccccccccccccccccc$											
$ \begin{array}{cccccccccccccccccccccccccccccccccccc$					. ,						
$\begin{array}{c ccccccccccccccccccccccccccccccccccc$											
$\begin{array}{c ccccccccccccccccccccccccccccccccccc$											
$\begin{array}{cccccccccccccccccccccccccccccccccccc$											
$\begin{array}{c ccccccccccccccccccccccccccccccccccc$											
$\begin{array}{c ccccccccccccccccccccccccccccccccccc$					. ,		_				
$\begin{array}{cccccccccccccccccccccccccccccccccccc$	MGE355.6162-02.3903	$17 \ 44 \ 27.7$	-33 55 19	33		-	-	Ν	3.8	PHR J1744-3355	PN
$\begin{array}{c ccccccccccccccccccccccccccccccccccc$	MGE356.2849 + 00.9344	$17 \ 32 \ 47.2$	-31 34 54	18	0.43(11)	?	Ν	-			
$\begin{array}{c ccccccccccccccccccccccccccccccccccc$											
$\begin{array}{cccccccccccccccccccccccccccccccccccc$										DIL OFFICIAL O	534
$\begin{array}{cccccccccccccccccccccccccccccccccccc$					. ,				2.2	PK 357+01 3	ΡN
$\begin{array}{c ccccccccccccccccccccccccccccccccccc$											
$\begin{array}{c ccccccccccccccccccccccccccccccccccc$											
$ \begin{array}{cccccccccccccccccccccccccccccccccccc$					. ,						
$ \begin{array}{c ccccccccccccccccccccccccccccccccccc$											
$\begin{array}{c c c c c c c c c c c c c c c c c c c $											
$ \begin{array}{c ccccccccccccccccccccccccccccccccccc$	MGE359.8429-01.2646	$17 \ 50 \ 12.8$	$-29 \ 43 \ 27$	20	0.13(10)	?	Ν	?			
$ \begin{array}{c ccccccccccccccccccccccccccccccccccc$					3b: Disks—j	peaked					
$ \begin{array}{c ccccccccccccccccccccccccccccccccccc$	MGE000.1495-01.0708	17 50 10.3	$-29 \ 21 \ 42$	14	0.15(7)	Υ	Ν	Ν			
$ \begin{array}{c ccccccccccccccccccccccccccccccccccc$											
$ \begin{array}{c ccccccccccccccccccccccccccccccccccc$	-										
$\begin{array}{cccccccccccccccccccccccccccccccccccc$				18							
$\mathrm{MGE003.2861+01.3814}$ 17 47 58.5 -25 24 38 16 0.36(2) N N Y									7.8	JaSt 50	PN
NIGEUUS. (201-UU.3041 11 35 43.1 -23 55 51 12 U.U2(22) N N -											
	MGE003.7287-00.3847	17 55 43.1	-25 55 51	12	0.02(22)	N	N				

Table 1—Continued

Name	J2000 Co	ordinates	Diam.	$F_{24}$	Det	ection F	lags		SIMBAD Associations	
	$\alpha(h m s)$	$\delta(\circ \ \prime \ \prime \prime )$	('')	(Jy)	$8\mu m$ Point	$8 \mu m$ Ext.	$70 \mu m$ Ext.	Dist. (")	Name	Object Type
(1)	(2)	(3)	(4)	(5)	(6)	(7)	(8)	(9)	(10)	(11)
MGE004.3111+01.8455	17 48 33.1	-24 17 36	18	0.33(4)	-	_	Υ	0.2	PHR J1748-2417	PN
MGE004.7474 + 00.8115	$17 \ 53 \ 26.0$	$-24\ 26\ 49$	13	0.03(13)	Ν	Ν	-			
MGE006.1745-02.1048	$18\ 07\ 40.9$	-24 39 20	16	0.11(8)	-	-	?	2.5	PN G006.1-02.1	PN
MGE006.4395+00.1299	17 59 43.8	-23 19 35	16	1.2(2)	N	Y	?			
MGE006.9367+00.0497	18 01 06.4	-22 56 05	20	0.10(35)	N	N	Ν			
MGE007.1627-00.2781	18 02 49.7	-225401	11	0.02(71)	?	N	-			
MGE029.2228+00.5392	18 42 44.6	-03 03 15	16	0.17(16)	N	N Y	N ?	0.2	$C_{022}$ 408 + 0.161 <sup>n</sup>	Dal
MGE032.4982+00.1615 MGE032.8593+00.2806	$18 50 04.3 \\ 18 50 18.4$	-00 18 44 +00 03 48	16 15	$0.60(3) \\ 0.44(6)$	Y N	Y N	?	$2.3 \\ 1.4$	$G032.498+0.161^{n}$ $G032.859+0.280^{n}$	$\operatorname{Rad}$
MGE040.3704-00.4750	$18 \ 50 \ 18.4$ $19 \ 06 \ 45.8$	$+00\ 03\ 48$ $+06\ 23\ 53$	27	1.1(4)	N	$\mathbf{Y}^{\mathbf{k}}$	Ý	2.1	PN A55 41	PN
MGE040.3704-00.4730 MGE044.9328-00.0101	$19\ 00\ 45.8$ $19\ 13\ 37.2$	+10 39 34	21	0.07(11)	N	N	?	4.4	PN G044.9+00.0	PN
MGE301.8797-00.1036	13 13 37.2 12 42 10.7	-625723	16	0.03(20)	N	N	N	4.4	110 0044.9+00.0	1 10
MGE352.3117-00.9711	17 29 58.3	-35 56 56	18	0.37(9)	N	N	Y			
MGE353.4200-01.0326	$17 \ 33 \ 12.4$	$-35 \ 03 \ 20$	15	0.21(6)	?	Ν	-			
MGE353.4568+00.8258	$17 \ 25 \ 47.0$	-33 59 55	16	0.17(18)	Ν	Ν	-			
MGE354.5377+02.4713	$17 \ 22 \ 11.7$	-32  10  45	27	0.67(2)	_	_	Y	0.5	PHR J1722-3210 <sup>b</sup>	$_{\rm PN}$
MGE355.0574+02.8195	$17 \ 22 \ 13.7$	-31 33 15	16	0.04(14)	-	-	?			
MGE355.2534 + 02.0154	$17 \ 25 \ 52.3$	-31  50  40	15	0.13(58)	-	_	N			
MGE356.5561-00.7652	$17 \ 40 \ 13.6$	$-32 \ 16 \ 04$	14	0.15(20)	Ν	Ν	-			
MGE356.6214 + 01.9982	$17 \ 29 \ 29.5$	-30 43 01	16	0.10(8)	-	-	N			
MGE356.8155-00.3843	$17 \ 39 \ 21.3$	-31  50  44	15	0.72(4)	?	Ν	-	5.0	GPSR5 356.816-0.385	Rad
MGE357.2013+01.5550	17 32 41.4	-30 28 31	16	0.05(9)	?	N	Ν			
MGE357.7075-00.7184	17 42 54.1	-31 15 56	14	0.20(16)	N	N	-			
MGE357.7077+01.5812 MGE357.7758+02.3326	17 33 51.9	-30 02 10	16	0.07(12)	Ν	N _	N N			
MGE357.7758+02.3326 MGE359.3684+01.3182	$17 \ 31 \ 07.9$ $17 \ 38 \ 59.0$	$-29 34 10 \\ -28 46 41$	16 16	$0.04(24) \\ 0.24(4)$	_ N	N	N	5.1	JaSt 12	$_{\rm PN}$
MGE359.6760+01.2410	$17 \ 38 \ 39.0$ $17 \ 40 \ 01.6$	-28 40 41 -28 33 32	15	0.24(4) 0.22(5)	?	N	?	5.1	Jabt 12	I IN
			3c: T	Disks—bilate	rally even	motric				
MCE000 0680 09 1027	17 54 04.5	-29 57 25			Y	N	?			
MGE000.0689-02.1037 MGE000.1107+02.0286	$17 \ 34 \ 04.5$ $17 \ 38 \ 03.2$	$-29 \ 57 \ 25$ $-27 \ 46 \ 18$	18 18	$0.25(6) \\ 0.47(2)$	?	?	Ý	4.3	PHR J1738-2746	$_{\rm PN}$
MGE000.6713+01.4999	$17 \ 38 \ 03.2$ $17 \ 41 \ 25.2$	-27 40 18 -27 34 40	21	0.47(2) 0.15(5)	N	N	?	4.5	1 1111 51738-2740	I IN
MGE001.0040-01.2822	$17 \ 52 \ 59.9$	-28 44 06	18	0.25(5)	N	N	Ň	11.5	JaSt 87	$_{\rm PN}$
MGE001.0098-02.0666	17 56 06.3	$-29 \ 07 \ 34$	18	0.08(15)	N	N	?			
MGE002.0599-01.0642	17 54 34.4	-27 42 51	27	0.95(4)	?	Ν	?			
MGE002.2728-00.9131	$17 \ 54 \ 28.2$	$-27 \ 27 \ 15$	18	0.35(5)	Ν	Ν	Ν			
MGE003.0631-01.4329	$17 \ 58 \ 16.7$	$-27 \ 01 \ 56$	15	0.01(43)	Ν	Ν	N			
MGE003.3094 + 01.0342	$17 \ 49 \ 20.8$	$-25 \ 34 \ 10$	15	0.03(23)	Ν	Ν	N			
MGE003.5533-02.4421	$18 \ 03 \ 18.4$	$-27 \ 06 \ 22$	30	6.0(2)	-	-	-	1.0	IC 4673	PN
MGE003.8301-00.1385	17 55 00.0	-25 43 09	20	7.5(2)	Y	Y	_	19.6	IRAS 17519-2542 <sup>J</sup>	$\mathbf{IR}$
MGE006.1437-00.7853	$18 \ 02 \ 33.7$	-24  02  13	18	0.06(35)	Ν	Ν	_			
MGE006.5850-00.0135	18 00 35.2	-23 16 17	12	0.02(61)	N	N	?			
MGE006.7840+01.1298	17 56 43.0	-22 31 42	17	0.01(62)	?	Ν	N 2			
MGE007.0582-02.3635 MGE007.7506-00.3392	$18 \ 10 \ 32.9$ $18 \ 04 \ 18.8$	$-24 \ 00 \ 27$ $-22 \ 25 \ 07$	18 18	$0.20(14) \\ 0.47(6)$	- Y	?	? ?			
MGE007.7506-00.3392 MGE007.8745+00.7500	$18 \ 04 \ 18.8$ $18 \ 00 \ 29.3$	-22 25 07 -21 46 23	18 18	0.47(6) 0.14(9)	Y Y	r N	?			
MGE007.8745+00.7500 MGE008.5984-01.1993	$18\ 00\ 29.3$ $18\ 09\ 20.7$	-21 40 23 -22 05 50	18	0.14(9) 0.05(17)	1 _		N			
MGE032.9266-00.7652	$18 \ 54 \ 09.1$	$-00\ 21\ 13$	18	0.03(17) 0.02(22)	Ν	Ν	N			
MGE034.8961+00.3018	18 53 56.8	$+01\ 53\ 08$	21	0.27(12)	N	N	N			
MGE037.9742-00.7954	19 03 29.4	+04 07 20	20	0.12(14)	?	Ν	?			
MGE045.9426-00.7527	$19\ 18\ 12.7$	+11 12 26	28	0.06(24)	?	Ν	?			
MGE321.4940-00.9818	$15 \ 20 \ 51.9$	$-58 \ 21 \ 43$	18	0.08(10)	Υ	?	Ν			
MGE325.5783 + 00.8074	$15 \ 37 \ 55.2$	-54 34 25	15	0.06(7)	Ν	Ν	Ν			
MGE326.9346 + 00.9894	$15 \ 44 \ 34.1$	-53 36 48	14	0.06(31)	Ν	Ν	-			
MGE344.1648+00.2733	$17 \ 00 \ 20.0$	-41 50 43	24	0.99(3)	Ν	Y	Y			
MGE345.4797+00.1407	17 05 10.4	-40 53 06	21	12.(4)	N	Y	Υ	2.8	IC 4637	PN
MGE356.4594+01.0730	17 32 41.3	$-31 \ 21 \ 35$	18	0.08(16)	?	Ν	-	~ .	DID HEAS SSSS	DY
MGE356.5247+02.2864	$17 \ 28 \ 07.6$ $17 \ 30 \ 31.4$	-30 38 17	20	0.45(6)	-	-	Y	2.4	PHR J1728-3038	PN
MCIERCORIC LOI CECC	1730314	-30 36 42	17	0.07(82)	-	_	N			
MGE356.8316+01.8709					N	2		0.4	DUD 11722 2020	DN
MGE356.8316+01.8709 MGE357.3340+01.3123 MGE357.4403+01.5640	$17 \ 33 \ 58.3 \\ 17 \ 33 \ 15.5$	$-30 29 45 \\ -30 16 12$	21 20	0.20(6) 0.04(23)	N ?	? N	N N	0.4	PHR J1733-3029	PN

Table 1—Continued

Name	J2000 Co	ordinates	Diam.	$F_{24}$	Det	ection F	lags		SIMBAD Associations	
	$\alpha(^{h\ m\ s})$	$\delta(\circ ' '')$	('')	(Jy)	$8\mu m$ Point	$8\mu m$ Ext.	$70 \mu m$ Ext.	Dist. ('')	Name	Object Type
(1)	(2)	(3)	(4)	(5)	(6)	(7)	(8)	(9)	(10)	(11)
MGE358.4433-00.8992	17 45 25.0	-30 44 00	15	0.07(20)	?	?	Ν			
MGE358.6888 + 00.1824	$17 \ 41 \ 44.8$	-29 57 25	10	0.06(99)	Ν	Ν	-			
MGE359.6256-00.9322	$17 \ 48 \ 23.2$	-29 44 23	26	0.07(19)	?	Ν	?			
				3d: Disks-	-oblong					
MGE000.3521+01.7064	$17 \ 39 \ 52.0$	$-27\ 44\ 20$	16	0.18(3)	Ν	Ν	Y	13.4	JaSt 21	$_{\rm PN}$
MGE001.2693+00.7174 MGE001.5182-02.4587	$17 \ 45 \ 50.4$ $17 \ 58 \ 49.2$	-27 28 44 -28 52 55	16 16	0.44(2) 0.03(10)	Y _	N _	? ?	0.6	PN G001.5-02.4	PN
MGE001.8562-00.4996	$17\ 50\ 49.2$ $17\ 51\ 54.6$	-27 36 11	10	0.03(10) 0.07(11)	Ν	Ν	-	0.0	110 0001.5-02.4	1 10
MGE002.1604+01.2401	$17 \ 45 \ 55.0$	-26 26 46	16	0.28(3)	N	N	Υ	3.8	PN G002.1+01.2	PN?
MGE003.2610 + 01.8522	$17 \ 46 \ 08.1$	$-25 \ 11 \ 17$	15	0.07(11)	-	_	?			
MGE006.0169 + 01.2081	$17 \ 54 \ 44.8$	$-23 \ 09 \ 06$	18	0.21(7)	—	_	Y	1.2	PHR J1754-2309	PN?
MGE007.0999+01.9268	17 54 25.7	-21 51 15	20	0.06(15)	-	-	?			
MGE007.4345-01.7575	18 09 01.3	-23 23 08	16	0.10(13)	-	-	N			
MGE007.9853+00.9983	$17 59 47.8 \\ 18 04 36.3$	-21 33 13	16	0.28(6)	N ?	N Y	Y ?	1.6	C008 04007 L 0 252729	Rad
MGE008.9409+00.2532 MGE009.3523+00.4733	$18\ 04\ 38.9$ $18\ 04\ 38.9$	$-21 \ 05 \ 26$ $-20 \ 37 \ 27$	18 28	0.49(5) 2.5(2)	' N	Y	Ý	0.2	G008.94097+0.25373° PN PBOZ 33	PN?
MGE299.1183-00.1370	$12\ 18\ 00.9$	-62 45 40	18	0.04(21)	N	N	N	1.0	PHR J1218-6245	PN?
MGE318.9322+00.6959	14 57 35.5	$-58\ 12\ 06$	28	1.8(2)	N	Y	Y	4.0	PHR J1457-5818 <sup>b</sup>	PN
MGE358.2714-00.4486	$17 \ 43 \ 12.8$	-30 38 38	16	0.45(12)	Ν	Ν	-			
MGE358.8567 + 01.6271	$17 \ 36 \ 32.4$	$-29 \ 02 \ 42$	20	0.14(5)	Ν	Ν	N			
MGE358.9299-01.9684	$17 \ 50 \ 51.1$	$-30 \ 52 \ 07$	15	0.06(9)	Ν	Ν	Ν			
MGE359.5784-00.8461	17 47 56.1	-29 44 08	26	0.23(14)	Ν	Υ	?			
				3e: Disks—	-irregular					
MGE000.4900-02.1986	$17 \ 55 \ 25.9$	$-29 \ 38 \ 29$	25	0.09(55)	-	-	Υ	6.8	OGLEII <sup>c</sup>	$EB^*$
MGE000.6829+01.9996	$17 \ 39 \ 32.3$	-27 18 11	15	0.00(40)	Ν	Ν	Ν			
MGE000.7880+02.9357	17 36 14.2	-26 42 51	20	0.03(28)	_	_	N			
MGE000.9934+02.2747 MGE001.1947-01.0735	$17 \ 39 \ 13.9$ $17 \ 52 \ 37.3$	-26 53 39 -28 27 53	13 20	0.01(29) 0.09(21)	_ N	_ N	N N			
MGE001.2760-01.3496	17 52 57.5 17 53 53.5	$-28 \ 32 \ 05$	20 24	0.09(21) 0.09(18)	N	N	N			
MGE001.2846-01.2034	17 53 20.3	$-28 \ 27 \ 11$	21	0.32(5)	N	N	N	6.1	JaSt 92	PN
MGE001.4688-01.7089	$17 \ 55 \ 44.8$	$-28 \ 32 \ 59$	20	0.04(21)	?	Ν	?			
MGE001.6301-02.6875	$17 \ 59 \ 58.9$	-28 53 55	18	0.12(15)	_	_	?	26.6	PHR J1759-2853 <sup>b</sup>	$_{\rm PN}$
MGE001.9965 + 00.1976	$17 \ 49 \ 32.1$	$-27 \ 07 \ 32$	12	0.03(85)	Ν	Ν	-			
MGE002.0557+02.1161	$17 \ 42 \ 20.6$	-26  04  38	20	0.01(50)	Ν	Ν	Ν			
MGE002.3014-01.9492	17 58 35.0	-27 56 59	18	0.07(7)	N	N	N	3.6	PHR J1758-2756	PN
MGE002.4094-02.0786	17 59 20.1	$-27\ 55\ 14$	13	0.00(33)	? ?	N N	? ?			
MGE002.8530+01.4514 MGE003.5014+01.3314	$17 \ 46 \ 42.9$ $17 \ 48 \ 39.3$	-25 44 41 -25 15 07	18 20	$0.07(9) \\ 0.03(18)$	?	N N	?			
MGE004.0775+02.2998	$17 \ 46 \ 18.9$	-24 15 30	20 24	0.05(13) 0.05(22)	· _	_	N			
MGE004.0816+01.1591	17 50 37.4	-24 50 34	26	0.50(6)	?	Ν	?			
MGE004.1668 + 02.4238	$17 \ 46 \ 03.2$	$-24 \ 07 \ 04$	24	0.08(15)	_	_	N			
MGE004.2374-00.8916	$17\ 58\ 48.0$	-25 44 41	18	0.18(5)	?	Ν	N			
MGE004.2573-02.9981	$18 \ 07 \ 01.4$	-26 45 49	42	0.39(10)	-	-	?			
MGE004.2590-01.4204	18 00 53.3	-25 59 20	23	0.06(16)	?	Ν	N	0.0	DN GOOD AL OL O	DN
MGE004.6913+01.8888	$17 \ 49 \ 14.7$ $17 \ 52 \ 01.8$	-23 56 43 -24 13 21	21 23	0.02(28) 0.07(12)	N	– N	N N	2.3	PN G004.6+01.8	PN
MGE004.7784+01.2007 MGE004.8004+01.7757	$17 \ 52 \ 01.8$ $17 \ 49 \ 54.9$	-24 13 21 -23 54 35	23 25	$0.07(13) \\ 0.10(9)$	IN	IN	N			
MGE005.1516+00.0444	$17 \ 45 \ 54.5$ $17 \ 57 \ 14.4$	-24 29 06	20	0.24(16)	Ν	Ν	_			
MGE005.2641+00.3775	17 56 13.4	-24 13 13	16	1.1(2)	?	Y	_	2.7	$G005.264 + 0.377^{n}$	Rad
MGE006.6637-01.1965	$18\ 05\ 14.8$	$-23\ 47\ 09$	27	0.05(23)	-	-	Ν			
MGE006.7691-02.7365	$18 \ 11 \ 22.5$	$-24 \ 26 \ 24$	24	0.21(5)	-	-	?			
MGE007.0571+02.0063	17 54 02.4	-21 51 04	15	0.01(31)	-	-	Ν			
MGE007.6985+02.1443	17 54 55.1	-21 13 41	24	0.02(33)	-	_	N	10.0	CI000 405 1 CO 4D	D 1
MGE008.4067-01.6982 MGE010.0155-00.6520	18 10 50.0 18 10 12 7	-22 30 21	16	0.12(4)	N	N	N	16.0	G008.405-1.694 <sup>n</sup>	Rad
MGE010.0155-00.6520 MGE012.0367+01.0149	$\frac{18}{18} \ \frac{10}{13.7} \ \frac{13.7}{18} \ \frac{10}{11.6} \ \frac{13.7}{1.6}$	$-20 \ 35 \ 33 \\ -18 \ 01 \ 01$	21 32	$0.06(24) \\ 0.09(40)$	N N	N N	N N			
MGE020.8749+00.9698	$18\ 08\ 11.0$ $18\ 25\ 41.6$	$-10\ 15\ 46$	18	0.09(40) 0.04(21)	N	N	N			
				( )						
MGE021.4030-00.4666	$18 \ 31 \ 51.8$	$-10 \ 27 \ 43$	21	0.09(18)	?	Ν	?			

Table 1—Continued

Name	J2000 Co	ordinates	Diam.	$F_{24}$	Det	ection F	lags		SIMBAD Associations	
	$\alpha(^{h\ m\ s})$	δ(° ′ ″)	('')	(Jy)	$8\mu m$ Point	$8\mu m$ Ext.	$70 \mu m$ Ext.	Dist. $('')$	Name	Object Type
(1)	(2)	(3)	(4)	(5)	(6)	(7)	(8)	(9)	(10)	(11)
MGE027.5373+00.5473	$18 \ 39 \ 37.3$	-04 32 57	15	0.07(23)	Ν	Ν	Ν			
MGE034.9249+00.4834	18 53 21.1	+01 59 39	15	0.09(38)	N	N	?			
MGE035.7017-00.2975	18 57 33.1	+02 19 45	19	0.06(17)	N	Y	Y			
MGE042.3030+00.6323	$19\ 06\ 22.9$ 10 17 50 4	+08 37 24 +12 12 55	28 18	0.04(31)	N N	Y N	? ?			
MGE046.8232-00.2257 MGE054.6957+00.7074	$19 \ 17 \ 59.4$ $19 \ 30 \ 04.6$	$^{+12}$ 13 55 $^{+19}$ 36 31	18	$0.03(36) \\ 0.08(13)$	N	Y	Ý			
MGE054.0357+00.1014 MGE059.2301+00.4005	$19 \ 30 \ 04.0$ $19 \ 40 \ 43.1$	+13 50 51 +23 25 15	21	0.03(13) 0.07(12)	N	N	N			
MGE065.9141+00.5966	19 55 02.4	$+29\ 17\ 20$	33	1.1(4)	_	_	Y	0.8	NGC 6842	PN
MGE303.9339-00.3946	13 00 20.6	-63 14 56	25	0.10(20)	?	Y	Y			
MGE318.5117-00.5950	14 59 23.8	$-59 \ 32 \ 21$	28	0.29(10)	?	Ν	?			
MGE318.6228 + 00.7522	$14 \ 55 \ 18.5$	$-58\ 17\ 41$	15	0.01(31)	Ν	Ν	N			
MGE328.1916-00.7829	15  58  46.7	-54  11  54	24	1.1(10)	?	?	Y			
MGE334.3288-00.7978	$16\ 27\ 55.3$	-49 59 30	40	0.40(30)	Y	Y	Y			
MGE353.9103+00.4858	17 28 21.7	-33 48 41	15	0.04(47)	?	N	Ν			
MGE355.2478+00.9935 MCE255 4167+01 0242	$17\ 29\ 52.3$ $17\ 20\ 00\ 1$	-32 24 59	18	0.16(9)	? ?	N	_			
MGE355.4167+01.0342 MGE355.5953-02.1285	$17 \ 30 \ 09.1$ $17 \ 43 \ 20.0$	-32 15 11 -33 48 11	14 15	0.01(87) 0.02(29)	ſ _	N _	N			
MGE355.8086+01.2344	$17 \ 43 \ 20.0$ $17 \ 30 \ 22.8$	-33 48 11 -31 48 57	15 15	0.02(29) 0.07(14)	?	N	IN —			
MGE355.8839-01.4270	$17 \ 40 \ 22.0$ $17 \ 41 \ 12.1$	-33 11 18	18	0.19(4)	?	N	Y			
MGE356.0998+00.7001	$17 \ 33 \ 14.2$	-31 51 52	18	0.06(18)	?	N	N			
MGE356.1447+00.0550	$17 \ 35 \ 54.5$	-32  10  35	25	0.44(19)	Υ	Ν	?	8.9	GPSR5 356.144+0.053	Rad
MGE356.4537+00.8358	$17 \ 33 \ 36.4$	$-31 \ 29 \ 37$	15	0.12(12)	Ν	?	N			
MGE356.5084 + 01.0838	$17 \ 32 \ 46.3$	$-31 \ 18 \ 46$	24	0.32(5)	Ν	Ν	-			
MGE356.6408-00.5704	$17 \ 39 \ 39.5$	-32 05 33	15	0.24(12)	Ν	Ν	—			
MGE356.7168-01.7246	17 44 29.6	-32 38 11	18	0.60(3)	Y	N	Y	12.8	IRAS 17412-3236	IR
MGE356.7415+00.7421	17 34 42.4	-31 18 10	16	0.23(43)	N	N	Ν			
MGE357.8187+00.2875 MGE357.9893+02.8341	$17 \ 39 \ 11.7$ $17 \ 29 \ 44.7$	-30 38 19 -29 06 57	$\frac{16}{21}$	0.20(46) 0.21(4)	N	N _	- ?			
MGE357.9895+02.8541 MGE358.0888-01.5465	17 29 44.7 17 47 08.4	-31 22 21	21 20	0.21(4) 0.08(20)	N	N	N			
MGE358.1166+01.0764	17 36 50.8	$-29\ 57\ 53$	15	0.03(31)	N	N	N			
MGE358.1558+00.7594	17 38 10.8	-30 06 06	24	0.22(8)	N	N	-			
MGE358.2600+01.4563	$17 \ 35 \ 43.6$	$-29 \ 38 \ 22$	19	0.05(18)	Ν	Ν	Ν			
MGE358.5717 + 02.5207	$17 \ 32 \ 24.1$	$-28\ 48\ 02$	26	0.05(19)	-	-	N			
MGE358.5824 + 02.6873	$17 \ 31 \ 47.4$	$-28\ 42\ 03$	33	2.2(1)	-	-	Y	1.5	PK $358+025^{b}$	PN
MGE358.6633-01.3135	$17 \ 47 \ 35.8$	-30 45 38	15	0.01(22)	N	Ν	N			
MGE358.9738-02.2830	17 52 13.1	-30 59 28	21	0.02(23)	-	-	?			
MGE359.1142-01.6065	17 49 50.6	-30 31 30	20	0.02(45)	?	N	?			
MGE359.4290-00.5034 MGE359.4372-02.6997	$17 \ 46 \ 13.7$ $17 \ 54 \ 59.1$	-29 41 09 -30 48 09	15 18	$0.16(26) \\ 0.02(21)$	? N	N N	- ?			
MGE359.5136-02.6056	175459.1 175447.1	-30 48 09 -30 41 21	35	0.02(21) 0.02(34)	?	N	?			
MGE359.6095-01.9211	$17\ 52\ 16.2$	$-30\ 15\ 36$	29	0.02(04) 0.03(46)	N	?	?			
MGE359.8693+01.0316	17 41 18.1	-28 30 21	36	0.04(49)	N	N	?			
				4: Two	o-lobed					
MGE000.7126+02.7811	17 36 38.4	-26 51 39	19	0.02(21)	_	_	Ν			
MGE000.9066 + 02.1503	$17 \ 39 \ 29.9$	$-27 \ 02 \ 01$	18	0.20(3)	-	-	?			
MGE001.0651 + 02.7431	$17 \ 37 \ 37.7$	$-26 \ 35 \ 01$	18	0.06(7)	-	-	-			
MGE001.0839+01.9163	17 40 48.7	-27  00  27	18	0.05(14)	Ν	Ν	Ν			
MGE003.4305-01.0738	17 57 42.5	-26 32 05	19	0.05(16)	Ν	Ν	N			
MGE003.8212+02.6722	17 44 20.1	-24 17 00	18	0.05(13)	_	-	Ν	<b>P</b> 1	DN C004.0.00.7	DN
MGE004.0396-02.7139 MGE007.3587+01.7685	$18 \ 05 \ 26.2$ $17 \ 55 \ 34.7$	-26 48 56 -21 42 39	23 16	$0.07(14) \\ 0.36(2)$	_	_	- ?	$7.1 \\ 0.9$	PN G004.0-02.7 PN G007.3+01.7	PN PN
MGE007.6093+02.0988	175354.7 175453.7	$-21 \ 42 \ 59$ $-21 \ 19 \ 41$	30	0.36(2) 0.06(24)	_	_	N	0.9	1 1 3007.3701.7	1 19
MGE007.0093+02.0988 MGE008.1733+01.0914	175453.7 175951.1	-21 19 41 -21 20 39	18	0.00(24) 0.12(15)	N	N	N			
MGE008.8168+02.2819	17 56 48.7	$-20\ 11\ 34$	24	0.05(31)	-	_	-			
MGE016.1274+00.3327	18 18 51.6	-14 45 10	18	0.31(14)	Ν	Ν	?			
MGE019.8603-00.3579	$18\ 28\ 33.4$	$-11 \ 46 \ 43$	31	1.2(9)	Υ	?	?	11.6	IRAS 18257-1148	IR
MGE030.8780 + 00.6993	$18 \ 45 \ 12.0$	$-01 \ 30 \ 31$	18	0.15(13)	Ν	Ν	Ν			
MGE031.3183+00.9958	$18 \ 44 \ 56.9$	-00 58 54	18	0.05(21)	N	Ν	Ν			
MGE039.5964+00.4751	19 01 56.3	+06 08 46	20	0.05(31)	?	N	N	F ~	ID 10 10041 - 0000	ID
MGE042.7665+00.8222	19 06 33.6	$+09\ 07\ 20$	33	1.1(1)	Y	${}^{Y}_{Y^k}$	Y	5.2	IRAS 19041+0902	IR
MGE334.1114+00.3789	$16\ 21\ 47.3$	$-49 \ 19 \ 23$	21	0.99(4)	Y	¥	Y			

Table 1—Continued

Name	J2000 Coordinates		Diam.	$F_{24}$	Detection Flags			SIMBAD Associations			
(1)	$\alpha(h m s)$	δ(° ′ ′′)	('')	(Jy)	$8\mu m$ Point	$8\mu m$ Ext.	$70\mu m$ Ext.	Dist. ('')	Name	Objec Type	
(1)	(2)	(3)	(4)	(5)	(6)	(7)	(8)	(9)	(10)	(11)	
MGE355.7638+00.1424	$17 \ 34 \ 35.2$	-32 26 58	16	0.28(10)	?	Ν	Ν	9.9	NGC 6383 33	*iC	
MGE356.1617-00.5486	$17 \ 38 \ 21.8$	-32 29 10	18	0.05(38)	?	Ν	Ν				
MGE356.5146-01.3137	$17 \ 42 \ 19.7$	-32 35 35	33	0.18(16)	?	Ν	?				
MGE357.2784-02.6349	$17 \ 49 \ 34.3$	-32 37 38	18	0.04(30)	-	-	?				
MGE358.0815+00.8514	$17 \ 37 \ 38.2$	$-30 \ 06 \ 55$	15	0.29(5)	Y	Ν	Ν				
MGE358.2846-00.2593	$17 \ 42 \ 29.8$	$-30 \ 31 \ 59$	18	0.13(20)	?	Ν	-				
				5: Filamer	ntary						
MGE011.1805-00.3471	18 11 28.9	$-19 \ 25 \ 29$	260	33.(18)	?	Ν	?	22.6	SNR G011.2-00.3 <sup>b</sup>	SNR	
MGE027.3891-00.0079	$18 \ 41 \ 19.8$	-04 56 06	250	21.(89)	?	?	?	9.9	$LMH 31^{b}$	SNR	
				6: Miscella	neous						
MGE003.7032-01.7927	18 01 06.2	$-26 \ 39 \ 21$	60	0.01(68)	_	_	Ν				
MGE038.7425-00.6986	$19 \ 04 \ 33.5$	+04 50 58	14	0.04(14)	Y	Ν	N				
MGE304.6649-00.0439	$13 \ 06 \ 38.7$	-62 51 52		0.32(99)	Y	Ν	N	2.5	M01-221	*	
MGE305.3881+00.0804	$13 \ 12 \ 52.5$	-62 41 21	90	0.13(94)	Y	Ν	N				
MGE314.2378+00.9793	$14 \ 23 \ 21.0$	$-59 \ 51 \ 34$	63	0.11(99)	Y	Υ	?				
MGE316.8732-00.5991	$14 \ 47 \ 45.1$	$-60\ 17\ 02$	15	0.04(18)	Y	Υ	Y	7.0	[JKK2007] G2	G	
MGE317.0392-00.4974	$14 \ 48 \ 36.0$	$-60 \ 07 \ 13$	18	0.08(15)	Ν	$\mathbf{Y}^{\mathbf{k}}$	Y	23.7	[JKK2007] G1	G	
MGE351.2381-00.0145	$17 \ 23 \ 04.4$	$-36\ 18\ 20$	40	0.41(28)	Ν	Υ	Y		-		
MGE353.5188+01.5107	$17 \ 23 \ 13.5$	-33 33 44	21	0.11(13)	-	-	_				
MGE356.3395+02.0502	$17\ 28\ 33.9$	-30 55 23	14	0.03(18)	-	-	?				

<sup>a</sup>Although cut off from the MIPSGAL and GLIMPSE coverage, an MSX 8  $\mu$ m source, associated with Wray 15-1680, lies at the center of the ring. IRAS 17173-3305 is likely associated with the NE rim, but cannot be confirmed due to lack of coverage

<sup>b</sup>As mentioned in the text, a number of objects have secondary identifications not yet associated as such in SIMBAD. These are:

MGE001.0178-01.9642: IRAS 17525-2903 MGE001.2124-02.0748: PHR J1756-2857 MGE001.6301-02.6875: V\* V3987 Sgr MGE003.5282+02.6745: IRAS 17405-2430 MGE009.4257-01.2294: IRAS 18081-2123 MGE011.1805-00.3471: PSR J1811-1926 MGE027.3891-00.0079: PSR J1841-0456 MGE060.4530+00.0712: IRAS 19425+2411 MGE313.3544+00.3123: IRAS 14147-6033 MGE318.9322+00.6959: IRAS 14538-5800 MGE349.7294+00.1747: IRAS 17146-3723 MGE353.5300+02.1882: IRAS 17173-3305 MGE354.5377+02.4713: IRAS 17189-3207 MGE358.5824+02.6873: F3R 18

<sup>c</sup>Full name: OGLEII DIA BUL-SC39 4483

 $^{\mathrm{d}}\mathrm{Full}$  name: 2MASS J18393224-0544204

 ${\rm ^eIRAS}$  18588+0350 is associated with the SE rim

 $^{\rm f}\mathrm{IRAS}$  16254-7439 is associated with the SE rim

 $^{\rm g}{\rm IRAS}$  16228-5014 is associated with the SW rim

 $^{\rm h}{\rm IRAS}$  16278-4808 is associated with the NW rim

 $^{\rm i}{\rm IRAS}$  15293-5602 may be associated with the SE rim

 $^{\rm j}{\rm IRAS}$  18468-0109 may be associated with the WSW rim

<sup>k</sup>Extended emission seen in all IRAC bands

<sup>1</sup>Extended emission is partially saturated

 $^{\rm m}{\rm Central}$  source is saturated

<sup>n</sup>Object matched in White et al. (2005) catalog of compact Galactic radio sources

<sup>o</sup>Object matched in MAGPIS (Helfand et al. 2006) catalog of Galactic radio sources