A left-right symmetric model with $\mu \leftrightarrow \tau$ symmetry.

Juan Carlos Gómez-Izquierdo* and Abdel Pérez-Lorenzana[†]

Departamento de Física, Centro de Investigación y de Estudios Avanzados del I.P.N.

Apdo. Post. 14-740, 07000, México, D.F., México

(Dated: December 2008)

We analyze the leptonic sector in the left-right symmetric model dressed with a $(\mathbb{Z}_2)^3$ discrete symmetry which realizes, after weak spontaneous breaking, a small broken $\mu \leftrightarrow \tau$ symmetry that is suggested to explain observable neutrino oscillation data. $\mu \leftrightarrow \tau$ symmetry is broken at tree level in the effective neutrino mass matrix due to the mass difference $\tilde{m}_{\tau} \neq \tilde{m}_{\mu}$ in the diagonal Dirac mass terms, whereas all lepton mixings arise from Majorana mass matrix. In the limit of a small breaking we determined θ_{13} , and the deviation from maximal value of θ_{ATM} , in terms of the light neutrino hierarchy scale, m_3 , and a single free parameter h_s of the model.

PACS numbers: 14.60.Pq,12.60.-i,11.30.Fs

I. INTRODUCTION

The Standard Model (SM) has been a successful theory that explains most particle physics up to energies of about $100 \ GeV$. However, as it is well known, it provides no explanation for the phenomenon of neutrino oscillations that gives clear indications for the existence of non zero neutrino masses and mixings. Tiny squared neutrino mass differences had been confirmed by a number of experiments, including Kamiokande, Super-Kamiokande, KamLAND, SNO, K2K, and Minos, among others. All known data is well understood in the setup where there are three mass eigenstates $\nu_{1,2,3}$, and three weak eigenstates $\nu_{e,\mu,\tau}$, which are related to each other through the mixing matrix U_{PMNS} [1]. This matrix, in the standard parametrization, has three mixing angles named θ_{23} , θ_{12} , θ_{13} , one CP-violating Dirac phase, φ , and two Majorana phases. The mixing angles θ_{23} , and θ_{12} are measured in atmospheric and solar neutrino experiments, respectively, with very good accuracy, whereas the third angle, θ_{13} , and the CP-phases have not been measured yet, although the first is known to be small. Global data analysis on Ref. [2] provides $\sin^2 \theta_{12} = 0.304^{+0.022}_{-0.016}$; $\sin^2 \theta_{23} = 0.50^{+0.07}_{-0.06}$; and $\sin^2 \theta_{13} = 0.01^{+0.016}_{-0.011}$, which is still consistent with zero (see also Ref. [3] for an independent analysis regarding θ_{13}). A measurement of θ_{13} could be possible in future experiments [4], though. Data also indicates that there are two scales for the squared mass differences, $\Delta m_{\odot}^2 = (7.65^{+0.23}_{-0.20}) \times 10^{-5} \text{ eV}^2$ and $\Delta m_{ATM}^2 = (2.4^{+0.12}_{-0.11}) \times 10^{-3} \text{ eV}^2$, that define the oscillation lengths at the size of the scillation lengths. lation lengths at any given energy. All these prove that neutrinos are massive, and therefore that the SM needs to be extended to include their mass.

The simplest route to include neutrino masses and mixings to the SM is to add the missing right handed neutrino (RHN) states to the matter content, and then invoking the see-saw mechanism [5]. However, in this ap-

proach right RHN mass scale is introduced by hand, with no relation what so ever to the Higgs mechanism that gives mass to all other fields. The see-saw mechanism, on the other hand, comes in rather naturally in the context of left-right symmetric extensions of the SM [6], aside of other nice features, as for instance the recovery of parity symmetry, and the appearance of right handed currents at high energy, which makes such extensions also very appealing. Nonetheless, in any of these simple matter or gauge extension to the SM, a complete understanding of the peculiar mixing pattern of neutrinos is not possible without additional assumptions. This is usually taken as a motivation to include flavor symmetries to the models. As a matter of fact, a theoretical understanding of such numbers has been the goal of many theoretical works [7] in the last years among which the bimaximal and tribimaximal mixing scenarios have attracted some special attention in the literature. Of particular interest in some of those models is the fact that mixings angles are consistent with $\theta_{23} \approx 45^{\circ}$, $\theta_{13} \approx 0$; which, in the fermion basis where charged lepton masses are diagonal, seems to favor a $\mu \leftrightarrow \tau$ symmetry in the neutrino mass matrix. Indeed, a fundamental $\mu \leftrightarrow \tau$ symmetry in the theory would exactly predict $\theta_{23} = 45^{\circ}$, and $\theta_{13} = 0$.

Although $\mu \leftrightarrow \tau$ symmetry is indeed a flavor symmetry in SM interactions, it is not an exact one for the whole particle physics due to the different masses of muon and tau leptons. Nevertheless, having two of the predicted mixing angles so close to the observed values could be a good indication that $\mu \leftrightarrow \tau$ symmetry does have something to do in fixing the observed lepton mixings at some level. As it was shown in a recent analysis [8], the effect of the breaking produced by the sole charged lepton sector on neutrino mixings is rather negligible. This is because in a SM with three right handed neutrinos, dressed with an effective $\mu \leftrightarrow \tau$ symmetry in all neutrino couplings, the μ and τ mass difference enters into the mixings only through one-loop quantum corrections mediated by the W boson, and thus, which come out very suppressed. Besides, the implementation of the $\mu \leftrightarrow \tau$ symmetry in the SM turns out to be quite subtle, since RHN's do not lie along similar representations as other leptons. RHN's

e-mail:jcarlos@fis.cinvestav.mx

 $^{^{\}dagger}e\text{-mail:aplorenz} @ fis.cinvestav.mx \\$

are rather singlets of the theory, which drives us into an ambiguous definition of the meaning of lepton flavor in this sector. As a consequence, there is no unique or natural way to associate the properties of RHN under $\mu \leftrightarrow \tau$ symmetry. Only two generic classes of models do actually exist, depending on whether RHN's carry or not lepton number with them, though.

The situation is expected to be different in the left right symmetric model (LRSM), based on $SU(2)_L \times SU(2)_R \times$ $U(1)_{B-L}$ gauge symmetry, with explicit parity symmetry. LRSM has some advantages over the SM, in particular, as we already commented, it includes automatically right-handed neutrino fields in its matter content, providing a working frame where left and right handed fields are treated on the same footing. This is particularly important to give meaning to the mass scale of the right handed neutrinos, which here is now linked to the breaking of parity, as well as to the scale of right handed weak interactions. LRSM is also known to allow for Dirac and Majorana mass terms for neutrinos, and so, the see-saw mechanism naturally arises from it. A common draw back of the model is that it introduces many additional free parameters which have to be constrained. However currently this is hard to do due to the lack of experimental data. All the phenomenology of LRSM is so far only constrained by SM data. An extended analysis of the LRSM parameters has been done in [9]. Flavor symmetries in the context of LRSM had also been previously explored, see for instance [10], and, as it is usual on flavor extensions, extra particles are needed to support such symmetries.

In the minimal LRSM Dirac neutrino masses would now be subjected to obey similar patterns than those on the charge lepton sector, due to the common origin of mass terms, which usually arise from the same set of Yukawa couplings. This is of course a consequence of the fact that in the LRSM, RHN's are paired with the right handed leptons, which introduces by construction a meaningful lepton number for both the handed sectors. This makes the identification of $\mu \leftrightarrow \tau$ symmetry neat. The realization of flavor symmetries becomes more constrained and a bit more challenging from the theoretical point of view, though. In the particular case of μ \leftrightarrow τ symmetry, its realization requires the model to provide diagonal charge lepton masses at tree level, from where different μ and τ masses should arise naturally. This comes with the consequence of having a similar (diagonal) mass structure for the tree level Dirac neutrino masses, and thus, introducing an extra tree level source for the breaking of $\mu \leftrightarrow \tau$ symmetry. Yet, one would like to have small predictions for the value of θ_{13} and the deviation of maximality for θ_{23} , at most closer to the current experimental limits. The smallness of the induced breaking terms would possibly be a matter of parameter tuning, though. Another generic implication of these models would be that Dirac masses should not generate mixings. Lepton mixings would come solely from the Majorana mass terms, reducing in this way the number of free parameters that the theory would involve to reproduce the low energy data. To explore these aspects on such models is the main task of the present work.

 $\mu \leftrightarrow \tau$ flavor symmetry can be implemented in any model with the help of discrete groups like Z_2 , S_3 , A_4 among others [11], which still makes possible to build different realizations of the model with exact and broken $\mu \leftrightarrow \tau$ symmetry . We will follow this route for our model with the goal of providing a framework where a small broken $\mu \leftrightarrow \tau$ symmetry is realized and where charged lepton mass matrix m_{ℓ} is given in a properly diagonal form at tree level. Thus, we propose a LRSM with a $(Z_2)^3$ set of discrete flavor symmetries provides the realization of a tiny broken $\mu \leftrightarrow \tau$ symmetry, such that the symmetry will be broken only by the diagonal Dirac mass terms at tree level, and the lepton mixings will arise from the (yet symmetric) Majorana mass matrix alone (For models that use similar discrete symmetries in the context of the SM see for instance Ref. [12]). In this model, the breaking of the discrete symmetries shall induces sizable non zero θ_{13} , and the deviation of θ_{23} from 45°, controlled by a single parameter associated to the Yukawa couplings on charged lepton and Dirac neutrino masses. The paper is organized as follows: first of all, we present our LRSM extended with discrete symmetries and briefly argued on the scalar sector along section II. In section III, we comment on the the way we realize a small broken $\mu \leftrightarrow \tau$ symmetry. Finally, we present our predictions for the mixings with a minimal number of free parameters, assuming no CP violation. We close our discussion with a summary of conclusions.

II. THE EXTENDED LEFT-RIGHT MODEL WITH $\mu \leftrightarrow \tau$ SYMMETRY

The model we shall consider along our discussion is based on the usual $SU(2)_L \times SU(2)_R \times U(1)_{B-L}$ gauge symmetry, but with an enlarged matter content that includes two scalar bidoublets $\phi_i(B-L=0)$ (i=1,2), and four $SU(2)_R$ triplets, $\Delta_j(B-L=-2)$ (j=1...4), aside of the usual left $L_{\alpha}(B-L=-1)$ and right $R_{\alpha}(B-L=1)$ leptonic doublet representations, for $\alpha = e, \mu, \tau$. Here we assume parity conservation, where parity means the transformations: $L \leftrightarrow R, \phi_i \leftrightarrow \phi_i^{\dagger}$. Thus, there would also be a similar set of $SU(2)_L$ triplets. Nonetheless, they would not be involved in mass generation since they would have zero vacuum expectation values (vevs), and thus, we will not write them down explicitly.

In order to get a neutrino sector that be compatible with observations we will introduce three Z_2 discrete symmetries under which the matter fields should transform as:

$$Z_{2} : \phi_{2} \leftrightarrow -\phi_{2}; L_{\mu} \leftrightarrow L_{\tau}; R_{\mu} \leftrightarrow R_{\tau}; \Delta_{2} \leftrightarrow \Delta_{3};$$

$$Z_{2}' : \phi_{2} \leftrightarrow -\phi_{2}; L_{\mu} \leftrightarrow -L_{\tau}; R_{\mu} \leftrightarrow -R_{\tau}; \Delta_{2} \leftrightarrow -\Delta_{3};$$

$$Z_{2}'' : L_{\mu} \leftrightarrow -L_{\mu}; R_{\mu} \leftrightarrow -R_{\mu}; \Delta_{3} \rightarrow -\Delta_{3}; \Delta_{4} \rightarrow -\Delta_{4}.$$

where other fields not indicated remain invariant. Notice that Z_2 realizes the $\mu - \tau$ symmetry for the model, whereas Z'_2 and Z''_2 are additional symmetries whose role is to cancel all off-diagonal couplings among charged leptons, and thus the appearance of FCNC at three level. Above class of symmetries have been used before in the context of $SU(2)_L \times U(1)_Y$ models with three ν_R righthanded neutrinos [12], but in such a model $\mu \leftrightarrow \tau$ symmetry remains exact, and lepton mixings emerge from Majorana mass matrix. In our case, we will rather obtain a framework where this symmetry is broken at tree level in the effective neutrino mass matrix, following the spontaneous breaking of symmetries. Some details regarding the analysis of the scalar potential with these particle content and symmetries is given in the appendix.

Next, according to the above symmetries, the most general Yukawa couplings of leptons to Higgs bidoublets are given as

$$\begin{split} \overline{L}_e \left[h\phi_1 + \widetilde{h}\widetilde{\phi}_1 \right] R_e + \overline{L}_\mu \left[h_1\phi_1 + \widetilde{h}_1\widetilde{\phi}_1 - h_2\phi_2 - \widetilde{h}_2\widetilde{\phi}_2 \right] R_\mu \\ + \overline{L}_\tau \left[h_1\phi_1 + \widetilde{h}_1\widetilde{\phi}_1 + h_2\phi_2 + \widetilde{h}_2\widetilde{\phi}_2 \right] R_\tau + h.c. \end{split}$$

where $\tilde{\phi} = \tau_2 \phi^* \tau_2$. Parity symmetry is explicitly shown in above equation. This is a feature of the LRSM before spontaneous symmetry breaking. On the other hand, we can see that the combined discrete symmetries restrict enough above couplings, in a way such that only diagonal mass terms arise. Then, we can identify our basis with the true flavor one where $\mu \leftrightarrow \tau$ symmetry appears as an exact symmetry at the level of Yukawa couplings. However, as it is clear, after symmetry breaking one shall get the correct charged lepton masses $m_{\mu} \neq m_{\tau}$, signaling the breaking of $\mu \leftrightarrow \tau$ exchange invariance. By construction, such a breaking will also appear in the Dirac neutrino mass terms, which shall follow a similar profile. Moreover, this will be the only place where the exchange symmetry is broken afterwards.

The Lagrangian for the Yukawa couplings to triplets, allowed for the symmetries, is written as

$$\begin{bmatrix} f_1 \overline{(R_e)^C} R_e + f_2 \left(\overline{(R_\mu)^C} R_\mu + \overline{(R_\tau)^C} R_\tau \right) \end{bmatrix} \Delta_1 + f_{12} \begin{bmatrix} \left(\overline{(R_\mu)^C} \Delta_3 + \overline{(R_\tau)^C} \Delta_2 \right) R_e + \overline{(R_e)^C} \left(\Delta_3 R_\mu \right) \\ + \Delta_2 R_\tau \end{bmatrix} + f_{23} \begin{bmatrix} \overline{(R_\mu)^C} \Delta_4 R_\tau + \overline{(R_\tau)^C} \Delta_4 R_\mu \end{bmatrix} \\ + [R \to L] + h.c.$$
(1)

Here, the four triplets help us build a symmetric Majorana matrix which generates lepton mixings. As a matter of fact, since the Dirac mass matrix will be diagonal, the only source of mixings should arises from Eq.(1).

To get masses for all fermions, we have to break the gauge $SU(2)_L \times SU(2)_R \times U(1)_{B-L}$ symmetry in the usual way. So, the scalar field vacuum expectation values

are given as

$$\langle \phi_i \rangle = \begin{pmatrix} k_i & 0\\ 0 & k'_i \end{pmatrix}$$
 and $\langle \Delta_j \rangle = \begin{pmatrix} 0 & 0\\ V_j & 0 \end{pmatrix}$; (2)

where, in order to have the see-saw mechanism [5] at work, we have to assume that right-handed triplet vevs are larger than those of the bidoublets. So far, for simplicity we are leaving out CP-violating phases in our analysis, and so we neglected all phases in the vacuum expectation values as well as in Yukawa couplings.

As we already mentioned, charged lepton mass matrix, m_{ℓ} , is diagonal as well as the Dirac neutrino mass matrix, m_D . Their entries are explicitly given as

$$m_{e} = hk_{1}^{'} + \tilde{h}k_{1}, \ m_{\mu,\tau} = h_{1}k_{1}^{'} + \tilde{h}_{1}k_{1} \mp (h_{2}k_{2}^{'} + \tilde{h}_{2}k_{2});$$

$$\widetilde{m}_{e} = hk_{1} + \tilde{h}k_{1}^{'}, \ \widetilde{m}_{\mu,\tau} = h_{1}k_{1} + \tilde{h}_{1}k_{1}^{'} \mp (h_{2}k_{2} + \tilde{h}_{2}k_{2}^{'})$$
(3)

respectively, where Dirac neutrino masses, \tilde{m}_{ℓ} , have being labeled according to the corresponding lepton number. Notice that the model produces a μ - τ mass difference in a natural way, out of $\langle \phi_2 \rangle$ only. Notice also the similar profile that arises in neutrino masses where μ - τ symmetry comes out to be broken by the essentially the same source. At this level parity symmetry is broken since we have taken zero vevs for the left handed scalar triplets, and therefore, type I see-saw mechanism arises to explain small neutrinos masses.

On the other hand, right-handed neutrino mass matrix, M_R , is symmetric. This is due to the fact that the vacuum expectation values that minimize the potential satisfy that $\Delta_2 = \Delta_3$ ($V_2 = V_3$). This happens as a consequence of the discrete symmetries of the model, as we explicitly show in the appendix. Thus, we get

$$M_R = \begin{pmatrix} f_1 V_1 & f_{12} V_2 & f_{12} V_2 \\ f_{12} V_2 & f_2 V_1 & f_{23} V_4 \\ f_{12} V_2 & f_{23} V_4 & f_2 V_1 \end{pmatrix} ;$$
(4)

which clearly exhibits a μ - τ symmetric structure. For simplicity, in the see-saw analysis we parameterized the inverse Majorana mass matrix as

$$M_R^{-1} = \begin{pmatrix} x & y & y \\ y & w & z \\ y & z & w \end{pmatrix} , \qquad (5)$$

which of course maintains a symmetric profile.

We ought to comment two important things about the model: first of all, we should emphasize that, after spontaneous symmetry breaking, the Dirac mass terms, $\bar{\ell}_L m_\ell \ell_R + \bar{\nu}_{\ell L} m_D \nu_{\ell R}$, are not any more invariant under $\mu \leftrightarrow \tau$ because of the non zero mass differences $m_\tau - m_\mu$ and $\tilde{m}_\tau - \tilde{m}_\mu$, as we can see from Eq. (3); whereas the Majorana mass terms do possess exact $\mu \leftrightarrow \tau$ symmetry. Second, the symmetry breaking in the diagonal Dirac mass matrix will generate the same effect in the effective neutrino mass matrix, M_{ν} , when the see-saw mechanics be implemented. Indeed, one gets the mass matrix

$$M_{\nu} = -\begin{pmatrix} m_{ee} & m_{e\mu} & m_{e\tau} \\ m_{e\mu} & m_{\mu\mu} & m_{\mu\tau} \\ m_{e\tau} & m_{\mu\tau} & m_{\tau\tau} \end{pmatrix},$$
 (6)

that already exhibits the breaking of the $\mu \leftrightarrow \tau$ symmetry at tree level through the mass differences $m_{e\tau} - m_{e\mu} = y \tilde{m}_e (\tilde{m}_\tau - \tilde{m}_\mu) \neq 0$ and $m_{\tau\tau} - m_{\mu\mu} = w (\tilde{m}_\tau^2 - \tilde{m}_\mu^2) \neq 0$.

Although, this symmetry is not exact in neutrinos sector, it can be considered as an approximate symmetry as a result of a small breaking in the mass difference $\tilde{m}_{\tau} - \tilde{m}_{\mu}$. It is allowed, as we show down, because we have the freedom to manipulate the free parameters of LRSM, specifically in Eq. (3). Such that, the effective mass term can be separated $\bar{\nu}_L(M_{\nu})_{\mu\leftrightarrow\tau}\nu_L^C + \bar{\nu}_L\delta M_{\nu}\nu_L^C$ where the last term contains explicitly the breaking. The effect of such breaking in Eq. (6) must affect the lepton mixing that diagonalizes it, and calculable deviations get a small breaking symmetry caused in the mixing angles from the bimaximal mixing scenario.

III. MASSES AND MIXINGS

The matrix M_{ν} is diagonalized by U_{PMNS} (in the standard parametrization), with $\theta_{23} \approx \alpha - \frac{\pi}{4}$ where $|\alpha| \ll 1$. Notice that α parameter can lie in the first or quart quadrant of parameter space. θ_{12} is then identified as θ_{\odot} and now θ_{13} should be non zero. When θ_{13} and α go to zero, the mixing matrix becomes that of the bimaximal framework. Under this approximation, the following three conditions should be fulfilled in order to get a diagonal mass matrix:

$$\tan 2\theta_{\odot} \approx \sqrt{8} \left[\frac{\overline{m}_{e\mu}}{\overline{m}_{\mu\mu} + 2(m_{\mu\tau} - m_{ee})} \right];$$
(7)

$$\sin \theta_{13} \approx \frac{1}{\sqrt{2}} \left[\frac{4m_{\mu\tau}\delta - \epsilon \overline{m}_{e\mu}}{\overline{m}_{e\mu}^2 + 4m_{\mu\tau} \left(\frac{\overline{m}_{\mu\mu}}{2} - m_{\mu\tau} - m_{ee} \right)} \right];(8)$$

$$\sin \alpha \approx -\left[\frac{\epsilon \left(\frac{\overline{m}_{\mu\mu}}{2} - m_{\mu\tau} - m_{ee}\right) + \delta \overline{m}_{e\mu}}{\overline{m}_{e\mu}^2 + 4m_{\mu\tau} \left(\frac{\overline{m}_{\mu\mu}}{2} - m_{\mu\tau} - m_{ee}\right)}\right], \quad (9)$$

where we have defined $\overline{m}_{e\mu} = m_{e\mu} + m_{e\tau}$, $\overline{m}_{\mu\mu} = m_{\tau\tau} + m_{\mu\mu}$, $\delta = m_{e\tau} - m_{e\mu}$ and $\epsilon = m_{\tau\tau} - m_{\mu\mu}$. The last two parameters give us an account of how strong the breaking of the $\mu \leftrightarrow \tau$ symmetry is. We expect them to be small since they are related with α and θ_{13} as we can see from Eqs. (8) and (9). On the other hand, the eigenvalues of M_{ν} are given as

$$m_1 \approx m_{ee} - \frac{\sqrt{2}}{2} \overline{m}_{e\mu} \tan \theta_{\odot};$$
 (10)

$$m_2 \approx m_{ee} + \frac{\sqrt{2}}{2} \overline{m}_{e\mu} \cot \theta_{\odot};$$
 (11)

$$m_3 \approx \frac{1}{2}\overline{m}_{\mu\mu} - m_{\mu\tau}.$$
 (12)

Next, we would like to get some predictions out of this model, particularly for Eqs. (8) and (9) that depend of the elements of M_{ν} . In order to do this, we have to identify and properly choose the free parameters of our model. As we can see in M_{ν} , if one writes this matrix and Eqs. (7)-(9), in terms of Dirac and Majorana masses, one realizes that there are seven parameters: x, y, w and z, which stand for the elements of the inverse matrix M_B^{-1} and $\widetilde{m}_{e,\mu,\tau}$ corresponding to Dirac masses. We would like now to fix some of those parameters using neutrino observables others than those we are intending to predict at some level. Thus we take $\Delta m_{\odot}^2 = m_2^2 - m_1^2$, $\Delta m_{ATM}^2 =$ $\frac{1}{2}|m_1^2+m_2^2-2m_3^2|$, the scale of neutrino mass hierarchy, \tilde{m}_3 , and the solar mixing angle θ_{\odot} , as our inputs to fix the free parameters as much as possible. In spite of the lack of observables, we can only determine four of model free parameters in terms of these known ones. So, we decided to fix x, y, w and z, having in mind that the Dirac neutrino mass matrix is not invariant under $\mu \leftrightarrow \tau$ symmetry, and, as we have commented, that this is the only source of symmetry breaking. Thus, from above given definitions of Δm_{\odot}^2 , Δm_{ATM}^2 , and using Eqs. (7) and (12), we can solve the system of variables for the four inverse Majorana masses, which will be now given as

$$x = \frac{1}{\widetilde{m}_{e}^{2}} \left[\sin^{2} \theta_{\odot} A + \cos^{2} \theta_{\odot} B \right];$$

$$y = \frac{\sin 2\theta_{\odot}}{\sqrt{2}\widetilde{m}_{e} \left(\widetilde{m}_{\tau} + \widetilde{m}_{\mu} \right)} \left[A + B \right];$$

$$w = \frac{1}{\left(\widetilde{m}_{\tau}^{2} + \widetilde{m}_{\mu}^{2} \right)} \left[\sin^{2} \theta_{\odot} B + \cos^{2} \theta_{\odot} A + m_{3} \right];$$

$$z = \frac{1}{2\widetilde{m}_{\tau} \widetilde{m}_{\mu}} \left[\sin^{2} \theta_{\odot} B + \cos^{2} \theta_{\odot} A - m_{3} \right], \quad (13)$$

where

$$A = \sqrt{m_3^2 \pm \Delta m_{ATM}^2 + \frac{1}{2} \Delta m_{\odot}^2};$$

$$B = \sqrt{m_3^2 \pm \Delta m_{ATM}^2 - \frac{1}{2} \Delta m_{\odot}^2};$$
 (14)

and + (-) stands for inverted (normal) hierarchy case. So far, we still have three (Dirac mass) free parameters but, as it is easy to realize, the first Dirac mass, \tilde{m}_e , shall not be involved in the determination of $\sin \theta_{13}$ and $\sin \alpha$, since it has a null contribution to M_{ν} at the lower seesaw order. Therefore, as far as it matters for the mixings, we end up with two unknown parameters, which can be reduced to one by further considerations, as we will comment next. Hence, by introducing above expressions for the four Majorana masses into Eqs. (8) and (9), one gets the analytical forms

$$\sin \theta_{13} \approx -\frac{s2\theta(A-B)}{\sqrt{2}} \left[\frac{(2r-R)(Ac^2\theta + Bs^2\theta) - m_3(2r+R)}{m_3^2 - m_3(A+B) + AB} \right]; \quad (15)$$
$$\sin \alpha \approx \left[\frac{rs^2 2\theta(A-B)^2 - 2R(Ac^2\theta + Bs^2\theta + m_3)(As^2\theta + Bc^2\theta - m_3)}{2\left(m_3^2 - m_3(A+B) + AB\right)} \right] (16)$$

where we have defined $r = \frac{\widetilde{m}_{\tau} - \widetilde{m}_{\mu}}{\widetilde{m}_{\tau} + \widetilde{m}_{\mu}}$ and $R = \frac{\widetilde{m}_{\tau}^2 - \widetilde{m}_{\mu}^2}{\widetilde{m}_{\tau}^2 + \widetilde{m}_{\mu}^2}$, and, as before, we have used a simplifying notation where $s\theta$,

 $c\theta$ and $s2\theta$ stand for $\sin\theta_{\odot}$, $\cos\theta_{\odot}$ and $\sin 2\theta$, respectively. It is worth remarking how interesting feature the \tilde{m}_e Dirac mass independence of M_{ν} becomes to be. Because of this fact, m_{ee} , which fixes the strength of double beta decay, in here it is very well determined by the observables, as one can notice from first expression in Eq. (13), which gives

$$m_{ee} = \sin^2 \theta_{\odot} A + \cos^2 \theta_{\odot} B , \qquad (17)$$

that only depends in the unknown mass scale m_3 and the hierarchy.

In addition, we have two $(\tilde{m}_{\tau} \text{ and } \tilde{m}_{\mu})$ free parameters whose difference is the only source of $\mu \leftrightarrow \tau$ symmetry breaking. Given the ratio forms r and R, we can introduce a further phenomenologically motivated reduction of the parameters, observing that $\widetilde{m}_{\tau} - \widetilde{m}_{\mu}$ must be small to truly generate a tiny breaking of the symmetry. In order to do that, let us take the relation between charged lepton and Dirac masses from Eq.(3). Thus, without lost of generality, we can take $k'_i \ll k_i$ and assume that Yukawa couplings h_1 and h_2 are smaller than \tilde{h}_1 and h_2 respectively. Then, we easily imply that the parameter h_2/h_2 should be small to generate a tiny symmetry breaking. However, knowing that $h_1 < h_1$, its ratio will be further constrained for the condition $h_s = \frac{h_2}{\tilde{h}_2} / \frac{h_1}{\tilde{h}_1} \ll 1$, and as a result of the definition of r and R they will appear to be only depend on the new parameter h_s . Therefore, with this simple approximations we can reduce the number of effective free parameters from seven to five. It is worth stressing that this is possible since the final expressions for $\sin \theta_{13}$ and $\sin \alpha$ do not depend on Dirac neutrino mass but throughout the mass ratios r and R, which can finally be simplified by hidden one of the parameters in an effective ratio, as we could see.

IV. MODEL PREDICTIONS

As a result of the approximations introduced above, the expressions for s_{13} and $s\alpha$ given in Eqs.(15-16) are simplified into

$$\sin \theta_{13} \approx m_3 h_s \overline{m} \left[\frac{s 2_{\odot} \left(A - B \right)}{m_3^2 - m_3 \left(A + B \right) + AB} \right]; (18)$$

$$\sin \alpha \approx h_s \overline{m} \left[\frac{m_3^2 + m_3 c 2_{\odot} \left(A - B \right) - AB}{m_3^2 - m_3 \left(A + B \right) + AB} \right], (19)$$

where $\overline{m} = \frac{m_{\tau} - m_{\mu}}{m_{\tau} + m_{\mu}}$. We note that these expressions have a lineal dependence on h_s , this will allow us to get a direct correlation between the angles that does not depend on h_s , as we will show later on. Next, although we could obtain explicit expressions for each hierarchical case, we rather prefer to explore a more pictorical representation of the parameter space, by showing the experimentally allowed regions for h_s and the hierarchy mass scale m_3 , such that s_{13} and $s\alpha$ be right below the current experimental limits. To be more explicit, we considerer the upper limit value for s_{13} to be of the level of one sigma deviation, as given by the fits of current neutrino experiments data [2, 3]. We take the upper limit to be $\sin \theta_{13} < 0.16$ for the sake of demonstration. Additionally, we observe that $|\sin \alpha| = |\frac{1}{2} - \sin^2 \theta_{23}|$, and thus $\sin \alpha$ can be considered to be at most of the level of one sigma deviation from the central value in $\sin^2 \theta_{23}$, such that, at the end of day we are measuring indirectly $\sin \theta_{23}$. Here we assume the upper value $\sin \alpha < 0.07$. Under these two premises, we can plot the corresponding $\sin \theta_{13}$ and $\sin \alpha$ contour values in the $m_3 - h_s$ parameter space, respectively, that should bound the allowed parameter space. Our results are depicted in figures 1 and 2.

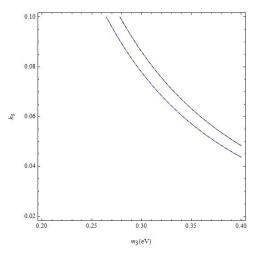


FIG. 1: One sigma region for $\sin \theta_{13}$ in the parameter space of h_s and m_3 , for both normal (continued line) and inverted (dashed line) hierarchies. The upper and lower contours have a value of $\sin \theta_{13} = 0.16$.

From figure 1, for $\sin \theta_{13}$ all the region below the curves is physically acceptable, besides, the one sigma region band. At the same time, one can observe that $\sin \theta_{13}$ allowed region is mostly insensible to hierarchy, this means, we can not differentiate between normal and inverted hierarchy, actually they are overlapped. So that, both hierarchies share the same parameter region for h_s and m_3 . In particular two extreme points we have to remark; for small values of h_s , m_3 is close to its maximal value, on the other hand, for large values of h_s , m_3 is larger than its middle maximal value. In addition, from the figure one may induce the window of values for $h_s \approx (0.04 - 0.1)$ and $m_3 \approx (0.26 - 0.4)$. The important result here is that h_s must be so tiny in order to have a consistent value for $\sin \theta_{13}$ according to the experimental limits. The same conclusion will arise to $\sin \alpha$, as we will see from figure 2.

Before starting the discussion about the plot in figure 2, we would like to comment that we have taken the absolute value of $\sin \alpha$ in the case of inverted hierarchy, which produces negative values for $\sin \alpha$, which already introduces a way to distinguish the hierarchy if

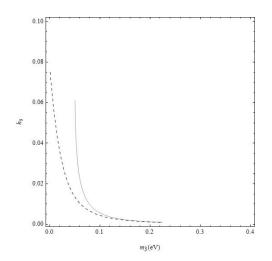


FIG. 2: One sigma region for $\sin \alpha$ in function of h_s and m_3 , for both normal (continued line) and inverted (dashed line) hierarchies. The upper and lower contours correspond to the limit value of $\sin \alpha = 0.07$.

one could identify in what direction θ_{23} deviates from maximal value. We also observe that the normal and inverted hierarchy can be easily differentiate at small values of m_3 . However, for tiny values of h_s (and large values for m_3) both of them are difficult to point out from each other (apart from the overall sign). This plot is more constrained since the allowed parameter region for $\sin \alpha$ remains below the contours for each hierarchy. Again, from this figure we infer the valid interval of values for $h_s \approx (0.001 - 0.07)$ and $m_3 \approx (0.001 - 0.22)$ for inverted hierarchy, and $h_s \approx (0.001 - 0.06)$ and $m_3 \approx (0.06 - 0.22)$ for normal hierarchy. Comparing the parameter regions of m_3 for $\sin \theta_{13}$ and $\sin \alpha$ graphics, this seems to be in disagreement since both set of values should be common in order to satisfy simultaneously such expressions. Nonetheless, in Figure 3 we show the valid region of values for m_3 to both hierarchy cases.

One interesting prediction of the model is that the ratio $s\alpha/s_{13}$ does not depend on the h_s parameter, as we already pointed out. So that, an appealing formula arises, and therefore this ratio may represent the key expression that allows to falsify this model

$$\frac{s\alpha}{s_{13}} = \left[\cot 2_{\odot} + \frac{m_3^2 - AB}{m_3 s 2_{\odot} (A - B)}\right],\tag{20}$$

where $cot2_{\odot} = cot2\theta_{\odot}$. This ratio is principally driven by the second part which has a clear dependence on m_3 and the rest of observables, also an extra contribution comes from the solar angle. This can be enhanced or decreased depending on the hierarchy scheme, in particular for strict normal hierarchy one obtains about 68.452 when taking central values of the observables. On the other hand, inverted hierarchy has a notable dependence on m_3 whose value is not well determined. One can in general depict the expected ratio in terms of m_3 , as we show explicitly in figure 3.

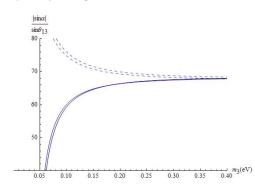


FIG. 3: One sigma region for $|\sin \alpha|/\sin \theta_{13}$ in function of m_3 , for both normal (continued line) and inverted (dashed line) hierarchies.

As we can see from figure 3, there is a clear difference between both hierarchy for small values of the m_3 mass scale; for normal hierarchy the ratio decreases with the hierarchy scale m_3 , whereas for inverted hierarchy the ratio rather increases (negatively) with m_3 . However, it is hard to differentiate between the two hierarchies for large m_3 . The most important point that we do want to remark about this plot is that our model, under the previous approximations, predicts that due to the correlation between $|\sin \alpha|$ and $\sin \theta_{13}$, the latter parameter will very likely lie in the range of 10^{-3} , which can be difficult to reach in future experiments, given that $|\sin \alpha| = |\frac{1}{2} - \sin^2 \theta_{23}|$ is already bounded below 10^{-2} by current experimental values. Nevertheless, this correlation will make possible to falsify our model in the following way, if future experiments achieve to measure $|\sin \alpha|$ and/or $\sin \theta_{13}$ then they should lie in the allowed region according to figure 3, on the contrary, if such were not the case, the model would be automatically discarded.

V. CONCLUSIONS

We studied the lepton sector of LRSM dressed with a Z_2^3 discrete symmetry, without CP violation. Using this symmetries we build a framework where the charged lepton mass matrix is diagonal at three level, so that we start since the beginning in the true flavor basis, and get a model that naturally realizes $\mu \leftrightarrow \tau$ symmetry. In addition, we have determined θ_{13} and the deviation from maximal value of θ_{ATM} in the limit of a small $\mu \leftrightarrow \tau$ symmetry breaking, that appears at tree level in the effective neutrino mass matrix. These two expressions are fixed in terms of one free parameters of the model, h_s , and the mass scale hierarchy m_3 ; a set of values for h_s and m_3 were found which are consistent with current limits imposed by the experimental data for $\sin \theta_{ATM}$ and $\sin \theta_{13}$.

The present model is quite elaborated, but predictive. In particular a correlation among $\sin \alpha$ and $\sin \theta_{13}$ arises which only depends on one neutrino mass scale m_3 . This is remarkable and provides a way to test the model, since the observed value of $|\sin \alpha| / \sin \theta_{13}$ would also provide a direct determination of m_3 for a given hierarchy. Also, this ratio does predict an allowed region for $\sin \theta_{13}$ which must be below 10^{-3} in order to satisfy the experimental data. Such a sensitivity could be hard to reach in future experiments but it seems possible. On the other hand, as an extra bonus of this model, a clear determination of the m_{ee} strength of double beta decay was found.

Acknowledgments

This work was supported in part by CONACyT, México, grant number 54576. The former author wants to say thanks to Dr. Abdel Pérez Lorenzana by sharing its knowledge during the Ph. D..

VI. APPENDIX

The most general form of the scalar potential of the LRSM was analyzed in [9], it has eighteen terms which are invariant under the gauge group $SU(2)_L \times SU(2)_R \times U(1)_{B-L}$ and parity. Now, from our scalar particle con-

- Z. Maki, M. Nakagawa, S. Sakata, Prog. Theor. Phys. 28 (1962) 870; B. Pontecorvo, Zh. Eksp. Teor. Fiz. 53 (1968) 1717) [Sov. Phys. JETP 26 (1968) 984].
- [2] Tomas Schwetz, Mariam Tórtola, José W. F. Valle, hepph/0808.2016v1.
- [3] M.C. Gonzales-Garcia, M. Maltoni, hep-ph/0812.3161v1.
- [4] K. Anderson *et al.*, hep-ex/0402041; F. Ardellier, *et al.* [Double Chooz Collaboration], hep-ex/0606025; A. B. Balantekin , et al. [Daya Bay Collaboration], hep-ex/0701029; Y. Itow, *et al.* [T2K Collaboration]=, hep-ex/0106019; D. S. Ayres et al. [NOvA Collaboration], hep-ex/0503053; D. G. Michael *et al.* [MINOS Collaboration], Phys. Rev. Lett. **97**, 191801 (2006).
- [5] M. Gell-Mann, P. Ramond, R. Slansky, in Supergravity, eds. D. Freedman and P. van Nieuwenhuizen (North Holland, Amsterdam, 1979) p. 315; T. Yanagida, in Proceedings of the Workshop on Unified Theory and Baryon Number in the Universe, eds. O. Sawada and A. Sugamoto (KEK, Tsukuba, Japan, 1979) p. 95; R.N. Mohapatra, G. Senjanovic, Phys. Rev. Lett. 44, 912 (1980); *idem* Phys. Rev. D23, 165 (1981); P. Minkowski, Phys. Lett. B67, 421 (1977).
- [6] J. C. Pati and A. Salam, Phys. Rev. D10, 275(1974); R.
 N. Mohapatra and J. C. Pati, Phys. Rev. D11, 566, 2558 (1975); G. Sejanovic and R. N. Mohapatra, Phys. Rev. D12, 1502 (1975).
- [7] R.N. Mohapatra, S. Nussinov, Phys. Rev. D 60, 013002 (1999); C.S. Lam, Phys. Lett. B507, 214 (2001); T.

7

tent: two bidoublets ϕ_i (i = 1, 2), and four triplets, Δ_j (j = 1...4), we should write the potential. Even though, it is larger than the original potential, it is possible to show by a lengthly calculation that it has a least a minimum. Here we are interested in showing that the triplets Δ_{2R} and Δ_{3R} have the same vev when we minimize the potential. So, without lost of generality, we just write the terms in which their vev's are involved after spontaneous symmetry breaking and they are given as:

$$V = \left(v_{2R}^2 + v_{3R}^2\right) \left[-\mu_1^2 + 2bv_{1R}^2 + 2b_1v_{4R}^2 + 4b_3k_1k_1' + b_2\left(k_1^2 + k_1'^2\right) + b_4k_1'^2 + b_5\left(k_2^2 + k_2'^2\right) + 4b_6k_2k_2' + b_7k_2'^2 \right] + b_8\left(v_{2R}^4 + v_{3R}^4\right) + 2b_9v_{2R}^2v_{3R}^2 + \dots \quad (21)$$

We can easily conclude from above expression that Δ_{2R} and Δ_{3R} have the same vev when we calculate two (minimization conditions), $\frac{\partial V}{\partial v_{2R}} = \frac{\partial V}{\partial v_{2R}} = 0$. This ensures that the Majorana mass matrix M_R invariant under $\mu \leftrightarrow \tau$ symmetry after spontaneous symmetry breaking. On the other hand, we have to keep in mind that all vev's will get depended only of parameters potential when we solve the simultaneous conditions for each vev.

Kitabayashi, M. Yasue, Phys. Rev. D 67, 015006 (2003);
W. Grimus, L. Lavoura, Phys. Lett. B572, 189 (2003);
Y. Koide, Phys. Rev. D 69, 093001 (2004); T. Fukuyama,
H. Nishiura, hep-ph/9702253.

- [8] Juan Carlos Gómez-Izquierdo, Abdel Pérez-Lorenzana, Phys. Rev. D 77, 113015 (2008).
- [9] N. G. Deshpande et al., Phys. Rev. D44, 837 (1991).
- [10] R. N. Mohapatra, S. Nussinov, Phys. Lett. B441, 299 (1998).
- [11] For an incomplete list, see for instance: P. F. Harrison, W. G. Scott, Phys. Lett.B547, 219 (2002); R. N. Mohapatra, JHEP 0410, 027 (2004); R. N. Mohapatra, S. Nasri, H.-B. Yu, Phys. Lett. B636, 114 (2006); A. S. Joshipura, hep-ph/0512252; E. Ma, Phys. Rev. D70, 031901(R) (2004); K. S. Babu, R. N. Mohapatra, Phys. Lett. B532, 77 (2002); K. Fuki, M. Yasue, hep-ph/0608042; A. Goshal, Mod. Phys. Lett. A19, 2579 (2004); T. Ohlsson, G. Seidl, Nucl. Phys. B643, 247(2002); Riazuddin, Eur. Phys. J. C51, 697 (2007); Y. Koide, E. Takasugi, arXiv:0706.4373; C. Luhn et al., Phys. Lett. B652, 27 (2007); M. Honda, M. Tanimoto, Prog. Theor. Phys. 19 (2008) 583; H. Ishimori et al., Phys. Lett. B662, 178 (2008).
- [12] Walter Grimus and Luís Lavoura, Phys. Lett. B572, 189 (2003); Walter Grimus and Luís Lavoura, JHEP07, 045 (2001).