Holographic quantum liquids in 1+1 dimensions

Ling-Yan Hung and Aninda Sinha

Perimeter Institute for Theoretical Physics, Waterloo, Ontario N2L 2Y5, Canada

E-mail: jhung, asinha@perimeterinstitute.ca

ABSTRACT: In this paper we initiate the study of holographic quantum liquids in 1+1 dimensions. Since the Landau Fermi liquid theory breaks down in 1+1 dimensions, it is of interest to see what holographic methods have to say about similar models. For theories with a gapless branch, the Luttinger conjecture states that there is an effective description of the physics in terms of a Luttinger liquid which is specified by two parameters. The theory we consider is the defect CFT arising due to a probe D3 brane in the AdS Schwarzschild planar black hole background. We turn on a fundamental string density on the worldvolume. Unlike higher dimensional defects, a persistent dissipationless zero sound mode is found. The thermodynamic aspects of these models are considered carefully and certain subtleties with boundary terms are explained which are unique to 1+1 dimensions. Spectral functions of bosonic and fermionic fluctuations are also considered and quasinormal modes are analysed. A prescription is given to compute spectral functions when there is mixing due to the worldvolume gauge field. We comment on the Luttinger conjecture in the light of our findings.

Keywords: AdS/CFT correspondence, Thermal Field Theory.

Contents

1.	Introduction			1	
2.	D-brane configurations Thermodynamics			5	
3.				9	
	3.1	Specif	ic heat	11	
		3.1.1	Case I: $\chi = 0$	11	
		3.1.2	Case II: $\chi \neq 0$	12	
4.	Sou	nd mo	odes	13	
5.	Bosonic fluctuations and spectral functions				
	5.1	The d	iagonal modes	17	
	5.2 The mixed modes				
		5.2.1	The spectral function of the mixed modes	19	
		5.2.2	Symmetries of the action and the spectral function	21	
		5.2.3	Numerical solutions and dispersion relations	22	
6.	Fer	mionic	fluctuations and spectral functions	2 5	
7.	Cor	nducti	vities	27	
8.	Discussion			29	
Α.	. Thermodynamics at small \tilde{d} and χ				
В.	. The mixed modes Lagrangian				
C.	More on stability				
D.	The explicit form of the Green's functions from the probe D3-brane				

1. Introduction

AdS/CFT [1] is a powerful tool in extracting information about the strongly coupled limit of a conformal field theory. The correspondence has been extended to the finite temperature limit [2]. In particular, there is recent interest in understanding the thermodynamics, transport

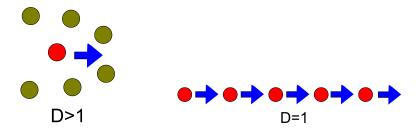


Figure 1: In higher dimensions, Landau Fermi liquid theory advocates description using independent quasiparticles. In 1+1 dimension, collective excitations are crucial and the quasiparticle description breaks down.

and spectral properties of strongly coupled low dimensional systems, which are of interest in condensed matter physics [3–11] (and [12–14] for recent reviews). Quantum liquids in one dimension have non-Fermi liquid properties and are thought to be of some relevance to the non-Fermi liquid properties of quasi-1D metals [15] and high- T_c superconductors [16].

Apart from its ubiquitous appearance and wide applications, one-dimensional Fermi liquids are of special theoretical interests on their own right. In one dimension, Fermi liquids behave very differently from their higher dimensional counterparts, which, in the weak coupling limit, can be very generally described by the Landau Fermi liquid theory (see for example a textbook introduction in [17]). The Landau Fermi liquid theory asserts that the free fermion description of the system is only mildly altered under the introduction of interaction, particularly if we are sufficiently close to the Fermi-surface. Interaction between the fermions can be accounted for by introducing a renormalised mass for the fermionic particles. These fermionic excitations decay in time, but sufficiently slowly as we get closer to the Fermi-surface, so that they are reasonably well defined quasi-particles within their life-time. This picture, however, completely breaks down in one dimension. The fundamental difference stems from the different topologies of the Fermi-surfaces, which, in one-dimension, comprises of only two distinct points in momentum space, instead of forming a continuous surface. This means that for an excitation from the ground state with a sufficiently small momentum, the energy of the excitation is completely determined. In higher dimensions a particle hole pair can acquire a continuous range of energies even for arbitrarily small total momentum. In 1D, this means that for small momentum change about the Fermi-points the density fluctuations, which are collective fluctuations, are eigenstates of the Hamiltonian. In fact, one can assume a quasiparticle description in one dimension and calculate the particle decay rate, which diverges for arbitrarily small but finite interactions, indicating a break-down of the quasi-particle picture.

The Luttinger liquid is introduced to model the effects of interaction in one dimensional fermion system, in an analytically controlled context [18]. For a spinless fermion, and ignoring back-scattering, which can be shown to be irrelevant in the low energy limit, the model is reduced via bosonisation, to a free theory that can be exactly solved, which gives us physical insight into the low energy spectrum [19–21](and for a review see [15, 22]). The energy eigenstates, as anticipated above, are related to density fluctuations of the fermion liquid by

a Bogoliubov transformation. This is a massless excitation with linear dispersion, which is one of the prominent features of the Luttinger liquid. In the more sophisticated model of spin-half Luttinger liquid, the diagonalisation of the Hamiltonian leads to two independent eigen-bosonic fluctuations, corresponding to the spin and charge densities fluctuations. They are again massless excitations which often move with different speeds, depending on the coupling. This is the famous spin-charge separation effect [15,21,22], which has recently been observed in experiments [23,24].

The Luttinger conjecture states [15,21] that any 1D model of correlated quantum particles (bosons or fermions) having a branch of gapless excitations will have as its stable low-energy fixed point the Luttinger model. The asymptotic low energy properties of the degree of freedom of this branch will be described by an effective renormalized Luttinger model characterized by only 2 parameters: a renormalized Fermi velocity v and a renormalized stiffness constant K. While successful in providing lots of physical intuition, the Luttinger liquid model involves lots of simplification, without which analytic control would have been impossible. In fact lattice methods are used to extract effective parameters of the continuum model. The holographic model is thus another analytic handle towards understanding low-dimensional systems. The usefulness of these models is that the dynamic properties can be extracted more easily than lattice methods. For example, in higher dimensions the fermion sign problem makes it next to impossible to extract useful information about fermion correlation functions using the lattice method.

The model we will study in this paper is a 1+1 dimensional defect CFT (dCFT). This is made from intersecting D3 branes and is the finite temperature generalization of [25]. The counterterms needed to compute correlation functions at zero temperature in this model were discussed in [26]. In order to be in a gapless phase, we will consider the phase described by the so-called black hole embeddings [27]. Moreover, we will turn on a finite chemical potential so that the black hole embeddings are the only physical ones [28]. Considering a defect CFT of this kind is also useful since it facilitates comparison with such theories in other dimensions. The crucial features of the D3-D7 model with a finite chemical potential which makes a 3+1 dimensional theory with fundamental matter are:

- A phase transition for low baryon densities and low temperatures [28].
- In a certain momenta regime, quasiparticles become a good description for the excitations in the spectral functions [29–31]. Spectral functions typically contain several Breit-Wigner resonances. A collective mode resembling the zero-sound was found [32,33]. All modes have a dissipative part.
- Dispersion relations for quasiparticles look like $\omega \sim a + bk^2$ for low k and $\omega \sim v_c k$ for high k. At higher k, the peaks dissolve and the notion of quasiparticles is lost. v_c is less than unity and a notion of a limiting velocity emerges [30,34].

These features are expected to hold even in the 2+1 dimensional dCFT [35].

The 1+1 dCFT at zero temperature and chemical potential is obtained by placing N_f D3 branes in the background geometry created by N_c D3 branes and considering the probe approximation $N_f \ll N_c$. The probe sees a $AdS_3 \times S^1$ geometry. This background is known to preserve half the original $\mathcal{N}=4$, d=4 supersymmetry and realizes a two dimensional (4,4) supersymmetry algebra. The conformal symmetry group is $SL(2,R) \times SL(2,R)$ inherited from the AdS_3 . The massless open string degrees of freedom correspond to a pair of $\mathcal{N}=4$ Yang-Mills multiplet coupled to a bifundamental (4,4) hypermultiplet living at the intersection. We send N_c to infinity keeping $N_f/N_c \ll 1$. This leaves a single $\mathcal{N}=4$ Yang-Mills multiplet coupled to the bifundamental at a 1+1 dimensional defect. We will be concerned with the case where the probe sits at the origin of the part of the AdS space transverse to its worldvolume. The modes corresponding to contracting the S^1 inside the S^5 saturates the Brietenlohner-Freedman bound for scalars in AdS_3 and hence are stable. The generating function for the field theory is given by the classical action of superstring theory on $AdS_5 \times S^5$ coupled to a Dirac-Born-Infeld theory on $AdS_3 \times S^1$.

We will be considering this setup at finite temperature. Finite temperature is introduced by replacing the AdS_5 by the 5-dimensional AdS-Schwarzschild black hole. This trick has been used to analyse the behaviour of higher dimensional defect CFTs at finite temperature [27–31, 35–40]. Part of this exercise is to see if we can probe the validity of the Luttinger conjecture using AdS/CFT. The other part is to probe differences between 1+1 dimensional theories and higher dimensional ones. To introduce a finite chemical potential and quark condensate, we look for a probe brane solution in the AdS black hole background with a nontrivial brane profile and world-volume electric field. The thermodynamics of the system is studied in detail. In the case when the probe wraps the maximal circle (in the notation used in this paper, $\chi = 0$) we analytically derive the expressions for the thermodynamic quantitites, where we find a heat capacity scaling as T in the high temperature limit, as expected in a 1+1d system, but T^2 in the low temperature region where the baryon density becomes important. For the non-maximal case ($\chi \neq 0$) we turn to numerics. The specific heat in this case, closely resembles that of the $\chi = 0$ case. We then compute holographically the Green's functions of various scalar, vector and fermionic operators by studying the world-volume fluctuations of the probe brane about the background solution.

Our analysis is divided into several steps. To begin with, we study the fluctuations of the longitudinal electric field for trivial embedding (where the brane passes straight through the horizon), very much in the spirit of [32]. We find that there is a massless (zero-sound) mode with dispersion given by the conformal result i.e. $\omega = \pm k/\sqrt{q}$, where q is the defect dimension, equals to one in this case. We obtain this result analytically in the hydrodynamic limit, and find no dissipation. We extend the study to larger frequencies ω and momenta k numerically, and find that the dispersion relation is unmodified, and remain dissipationless. More surprisingly, while it is by now known that these massless (sound) modes in holographic defect models disappear at finite temperatures for higher dimensional defects [41], the massless mode in our 1D defect survives at finite temperatures, with identical dispersion as in the case of zero temperature.

We then generalise the investigation to the case of mixed excitations, where the fluctuations of the electric field longitudinal to the defect are mixed with those of the embedding profile at finite momentum exchange, and in the presence of background world-volume electric field and a non-trivial probe embedding. To deal with the mixing, we explain in detail how the quasi-normal modes and spectral functions are obtained in principle [42], and implement the procedure numerically. It is interesting to see that the massless mode mentioned above survives even in this limit without dissipation. There is also a mode corresponding to pure dissipation, which originates from the profile fluctuation even before mixing is introduced. The dispersion of this mode is given schematically by $\omega \sim -i(a+bk^2)$, for some constant a and b dependent on the background electric field (controlling the chemical potential) and the probe embedding (controlling the quark mass and condensate). The higher quasi-normal modes for bosonic excitations, however, behave roughly as the higher dimensional ones, with a dispersion relation quadratic at small ω and k, and approaches that of the speed of light asymptotically for large ω and k.

It is interesting to note that while our analytic expressions for the dispersions for the massless mode appear to be independent of the charge density d, the limit $d \to 0$ at zero temperature is not a smooth one. In fact when d=0 the fluctuations can be solved exactly analytically at zero temperature and we find that the massless mode disappears. In fact the spectral function becomes a constant, for both the vector and scalar modes. At zero d and finite temperatures, the scalar fluctuations can again be solved exactly and the quasi-normal modes form a discrete infinite tower of modes. The massless dissipationless mode that appears in the longitudinal electric field fluctuations however, remains intact here.

This paper is organized as follows. In section 2, we discuss the setup and specify our conventions. In section 3, we consider the thermodynamics of our embeddings and carefully analyse the counterterms needed for the calculations. In section 4, we turn to the analysis of zero sound. In sections 5 and 6 we consider the spectral functions for bosonic and fermionic fluctuations. We conclude with a discussion in section 6. Appendix A gives some analytic results for the thermodynamics. Appendix B has a proof that when the real part of the quasinormal mode is non-zero, then the imaginary part of the mode has to be necessarily positive indicating no instabilities. Appendix C has some explicit calculations for the Green functions for the mixed modes considered in section 5.

2. D-brane configurations

We would like to begin with a review of the brane configuration, namely, the intersecting D3 systems, considered in this note. Its zero temperature limit has been studied in depth in [25, 26]. We have N_c D3 branes and N_f D3 branes intersecting over a 1+1 dimensional domain with four relatively transverse dimensions. The low energy effective field theory is given by a supersymmetric $U(N_c) \times U(N_f)$ Yang-Mills theory on a 1+1 dimensional defect. In the large N_c and large t'Hooft coupling $\lambda = 4\pi g_s N_c$ limit, such that $N_f/N_c \ll 1$, one could replace the N_c branes by the AdS geometry and treat the N_f D3 branes as probes

in the curved background. The excitations on the probe are then dual to the low energy excitations on the 1+1 dimensional defect. Although the 1+1 dimensional defect will be the primary focus of this paper, sometimes we will draw parallels to the well studied D3-D7, 3+1 dimensional setup as well. The brane-scans for the two setups are

$$0 \ 1 \ 2 \ 3 \ 4 \ 5 \ 6 \ 7 \ 8 \ 9$$

$$N_c \ D3: \ \times \times \times \times \times - - - - - -$$

$$1. \ N_f \ D7: \ \times \times \times \times \times \times \times \times - -$$

$$2. \ N_f \ D3: \ \times \times - - \times \times - - - -$$

In the zero temperature limit both these theories are supersymmetric. We will consider the abelian case only and leave the analysis for non-abelian effects for future work. At finite temperatures, the AdS geometry is deformed to that of an asymptotically AdS black hole [43]. The metric is given by

$$ds^{2} = \frac{r_{H}^{2}u^{2}}{L^{2}} \left[-(1 - \frac{1}{u^{4}})dt^{2} + \sum_{i}^{3} dx_{i}^{2} \right] + \frac{L^{2}}{u^{2}} \left[(1 - \frac{1}{u^{4}})^{-1} du^{2} + u^{2} d\Omega_{5}^{2} \right], \tag{2.2}$$

where the metric for the 5-sphere can be chosen to be

$$d\Omega_5^2 = d\theta^2 + \cos^2\theta d\zeta_1^2 + \sin^2\theta (d\zeta_2^2 + \sin^2\zeta_2 d\zeta_3^2 + \cos^2\zeta_2 d\zeta_4^2), \tag{2.3}$$

The temperature T of the system is related to the radius of the black hole horizon r_H by

$$T = \frac{r_H}{\pi L^2} \tag{2.4}$$

Embedding

In the D3-D7 setup, the probe wraps $\{x_0, x_1, x_2, x_3, u, \zeta_2, \zeta_3, \zeta_4\}$ while in the D3-D3 setup the probe wraps around $\{x_0, x_1, u, \zeta_1\}$. We will turn on a world-volume gauge field $A_0(u)$ which corresponds on the gauge theory side to having a chemical potential or a finite baryon density. In the presence of a chemical potential, it can be shown that the so-called black hole embedding is a physical embedding, which we will focus on. It is common to make a change of coordinates $\cos \theta = \chi(u)$ in the case of D3-D7, and for D3-D3 it is convenient to pick instead $\sin \theta = \chi(u)$. For black-hole embeddings, we require regularity at the horizon. In the literature [30], this is implemented by switching to a coordinate $\rho = \sqrt{u^2 + \sqrt{u^4 - 1}}$ and requiring that $\partial_{\rho}\chi(\rho = 1) = 0^1$. We also set $\chi(u = 1) = \chi_0$.

The resultant probe brane action for the D3-Dp setup is given by

$$\frac{\mathcal{F}_{\text{bulk}}}{k_B T} = I_{\text{bulk}} = \mathcal{T}_{\text{Dp}} \int d^{p+1} \sigma \sqrt{\det(G + 2\pi\alpha' F)}
= \frac{1}{k_B T} \int d^q \sigma du L_{\text{bulk}}
= \frac{\mathcal{N}}{k_B T} \int d^q \sigma du (1 - \chi^2)^{\frac{p-1}{4}} \sqrt{|\tilde{g}_{00}| \tilde{g}_{11}^{\frac{p-1}{2}} \tilde{g}_{uu} - (2\pi\alpha')^2 \tilde{g}_{11} F_{0u}^2},$$
(2.5)

¹In the near horizon limit $\rho \approx 1 + \sqrt{u-1}$. Therefore requiring $\partial_{\rho}\chi(\rho=1) = 0$ is equivalent to requiring that the expansion of χ in u to go like $\chi_0 + \chi_1(u-1) + \dots$

where \tilde{g} is the induced world-volume metric and explicitly for the D3-D3 case, and allowing for a non-trivial profile in $\chi(u)$, we have

$$d\tilde{s}^{2} = \frac{r_{H}^{2}u^{2}}{L^{2}} \left[-(1 - \frac{1}{u^{4}})dt^{2} + dx^{2} \right] + \frac{L^{2}}{u^{2}} \left[(1 - \frac{1}{u^{4}})^{-1} (1 + u^{2} \frac{(\partial_{u}\chi)^{2}}{(1 - \chi^{2})}) du^{2} + u^{2} (1 - \chi^{2}) d\zeta_{1}^{2} \right]. \tag{2.6}$$

Here, F = dA are world-volume gauge field strengths. In the Euclidean signature, the integral over the time direction is between zero and $1/(k_BT) = 1/T$ in our units where k_B , the Boltzmann constant, is set to one. This factor is made explicit after the second equality in equation (2.5). The normalization constant \mathcal{N} is given by

$$\mathcal{N} = N_0 T^{q+1}, \qquad N_0 = \frac{2V_{p-q-1}N_c N_f \lambda^{\frac{p-3}{4}}}{(2\pi)^{(p-1)}}.$$
 (2.7)

where q is the spatial dimension of the intersection domain, and V_{p-q-1} is the volume of the sphere wrapped by the probe Dp brane. We choose the gauge $A_u = 0$. The field strengths can be readily solved in terms of χ .

$$F_{0u} = d\sqrt{\frac{\tilde{g}_{uu}|\tilde{g}_{00}|(e^2 - |\tilde{g}_{00}|\tilde{g}_{11})}{\tilde{g}_{11}(b^2\tilde{g}_{11} - d^2|\tilde{g}_{00}| - (\tilde{g}_{11}(1 - \chi^2))^q|\tilde{g}_{00}|)}}.$$
(2.8)

where b,d and e are dimensionful integration constants from solving the equations of motion of F_{ux}, F_{0u} and F_{0x} respectively. They in fact parametrise the conserved magnetic and electric charges of the solution. Note that we have absorbed a $1/2\pi\alpha'$ in the definition of the constants b,d and e. For notational simplicity we will take L=1, unless stated otherwise.

We will concentrate on the simple case where there is a finite baryon density, corresponding to a non-trivial d, while leaving b = e = 0.

$$A_0(u) \sim \begin{cases} \mu + \frac{(d/r_H^2)}{u^2} & q = 3, \\ \mu + d \log u & q = 1. \end{cases}$$
 (2.9)

near the boundary. The thermodynamics interpretation of various quantities will be discussed in the next section. So for the numerics we have two tunable parameters χ_0 and d. The near horizon expansion for χ is given by

$$\chi = \chi_0 + \chi_1(u-1) + O((u-1)^2), , \qquad (2.10)$$

with
$$\chi_1 = -\frac{3\chi_0(1-\chi_0^2)^3}{4(\tilde{d}^2+(1-\chi_0^2)^3}$$
 for D3-D7 and $\chi_1 = -\frac{\chi_0(1-\chi_0^2)}{4(\tilde{d}^2+(1-\chi_0^2))}$ for the D3-D3 setup.

Here we have introduced dimensionless \tilde{d} defined as

$$\tilde{d} = \frac{d}{r_H^3}$$
 $q = 3$, $\tilde{d} = \frac{d}{r_H}$ $q = 1$. (2.11)

Typical profiles for D3-D3 at various values of d are plotted in figure (2). The asymptotic

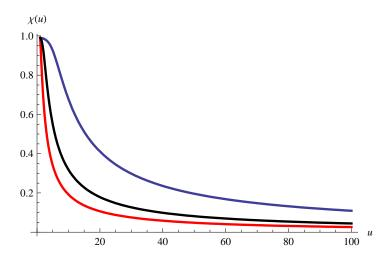


Figure 2: The figure plots examples of the embedding χ at $\tilde{d}=0.065$ (red curve), $\tilde{d}=0.5$ (black curve) and $\tilde{d}=1.6$ (blue curve).

expansion for χ reads

$$\chi(u) \sim \begin{cases} \frac{m}{u} + \frac{c}{u^3} & q = 3, \\ \frac{m}{u} + \frac{c \log u}{u} & q = 1. \end{cases}$$
(2.12)

In the supersymmetric limit m/u is an exact solution, both for q=1 and q=3. Hence, we will continue to use the same notation m and c for the D3 probe, as in the higher dimensional case. At $q=1, \chi$ saturates the Brietenlohner-Freedman bound. The asymptotic behaviour presented in (2.12) is as expected since the conformal dimension of the dual operator Δ_{\pm} $(q+1)/2 \pm \sqrt{(q+1)^2/4 + \tilde{m}^2}$, where \tilde{m} is the mass of the scalar field $(\tilde{m}^2 = -1 \text{ for } \chi)$, evaluates to $\Delta_{+} = \Delta_{-} = 1$ for χ at q = 1. This already suggests that the two possible large r behaviour are $\log(r/r_0)/r$ and 1/r, as we have confirmed. This however, also implies that only one conformally-invariant boundary condition is possible [44]. One could require physical fluctuations to behave as 1/r and setting the $\log(r/r_0)/r$ terms to zero. These, as mentioned above, correspond to the supersymmetric solutions. On the contrary, requiring the vanishing of the 1/r term at the boundary and keeping the $\log(r/r_0)/r$ term violates conformal invariance, since that is a scale dependent statement i.e. requires the choice of an arbitrary scale r_0 . There is therefore likewise only one natural way to incorporate an external source c_0 , and that is to require that χ behaves like $c_0 \log(r/r_0)/r$ in the AdS boundary $r \to \infty$. From the point of view of the dual field theory, this means that the expectation value of the dual operator has a logarithmic violation of conformal invariance in the presence of a source, since the two point function contains a logarithmic divergence. Considerations here apply similarly to the leading log term of the gauge field in (2.9). We will encounter this issue again in the discussion of the thermodynamics of the system.

Therefore, the roles played by m and c are interchanged, namely that m corresponds to the quark condensate and c to a source [26]. This is in contrast with the q > 1 scenarios [27].

We will make further comments about the appearance of the log as we proceed.

3. Thermodynamics

In this section we consider the thermodynamics of the 1+1 defect CFT. There are some interesting differences as compared to higher dimensional defects as will become clear. These differences arise due to the $\log u$ terms in the asymptotics of χ and A_t . We introduce the dimensionful source $\bar{C} = c\pi T$, which is the 1D analog of the quark mass in higher dimensional probes [27], and

$$n_q = \int d\zeta_1 \frac{\partial L_{\text{bulk}}}{\partial F_{rt}} = 2\pi (2\pi \alpha' N_f T_{D3}) d.$$
 (3.1)

Since \bar{C} and n_q are parameters of the dual defect CFT at q=1, the phase diagram of the system is obtained by keeping them fixed as the temperature T is varied. The ratio n_q/\bar{C} is therefore a handy parameter to label the dual CFT. We will find that below a certain value for n_q/\bar{C} the system exhibits an instability, similar to the D3-D7 case. We will be interested in values of n_q/\bar{C} where the system is stable. It should also be noted that while the Mermin-Wagner theorem states that at finite temperatures continuous symmetry cannot be generally broken in dimensions $d \leq 2$, the restriction is evaded in the large N limit [14].

To analyse the thermodynamics of this system we begin by computing the Euclidean action on-shell. From the asymptotic behaviour of the fields, it is clear that the action is divergent. The counterterms needed to cancel the divergence arising from χ have been given in [26].

$$L_1 = -\frac{\mathcal{N}}{2}\sqrt{\gamma},\tag{3.2}$$

$$L_2 = \frac{\mathcal{N}}{4} \log(\Lambda/r_0) \sqrt{\gamma} R_{\gamma}, \tag{3.3}$$

$$L_4 = \frac{\tilde{\mathcal{N}}}{2} \sqrt{\gamma} \chi^2(x, \tilde{\Lambda}) \left(1 - \frac{1}{\log(\Lambda/r_0)}\right), \tag{3.4}$$

where γ is the induced metric on the boundary, R_{γ} is the Ricci scalar evaluated on γ , and we have defined $\tilde{\Lambda} = \Lambda/r_H$. Since we are considering a flat boundary theory, L_2 does not contribute. It is important to note here that, since we have switched coordinates to dimensionless u, all functions of u in the boundary limit is evaluated at $\tilde{\Lambda}$. On the other hand, when the cut-off appears explicitly as a coefficient in the counter terms, it appears simply as Λ , and in the case of explicit log terms, $\log(\Lambda/r_0)$, for some arbitrary scale r_0 . To make sense of the dependence on r_0 , one should recall that there is a logarithmic violation of conformal invariance at non- vanishing d and c, as discussed in the previous section. Therefore there is dependence on an arbitrary scale r_0 , which appears inside these log's. The dependence on $\log r_0$ reminds us that whenever we perform a rescaling in r i.e. $r \to lr$, corresponding to a rescaling to a different energy scale in the dual theory, a contact term (which contributes only to the finite part of the Green's function) proportional to $\log l$ would appear in the action, as

discussed in [45]. This will not affect the physics (e.g. spectral functions, quasi-frequencies etc) we are interested in and we will set r_0 to unity in the rest of our discussions.

For non-vanishing d, there is also a logarithmic divergence in the action of the form $-d^2/2\log\tilde{\Lambda}$. This is a new divergence only appearing in 1+1 dimensions. We will add

$$L_F = \frac{\mathcal{N}}{2\log\Lambda} A_\mu A_\nu \gamma^{\mu\nu} \sqrt{\gamma} \,, \tag{3.5}$$

as a counterterm to remove the logarithmic divergence due to the gauge field. Note that the term preserves gauge invariance despite looking otherwise. The reason is that AdS/CFT puts restriction on the allowed gauge transformation $\delta A = d\Phi$ such that the asymptotics of A_{μ} are not altered. Since $A_{\mu}|_{u\to\infty} \sim a_0 + a_l \log u$, the leading term at the boundary of $d\Phi$ could at best be u^{-1} . The gauge transformation of (3.5) again goes like u^{-1} and thus vanishes at the AdS boundary. It is shown in the appendix that in the gauge $A_u = 0$, the boundary term can again be written in terms of gauge invariant variables.

What is the thermodynamics interpretation of μ , d, m and c? Firstly we observe that with a radial electric field, there is effectively a number n_q of fundamental strings stretching along the worldvolume of the probe D3 brane. This density of strings is given by $d = -\delta I_{\text{bulk}}/\delta F_{tu}$. As a result it is natural to interpret d as being proportional to a number density. This leads to identifying μ as the chemical potential². Similarly in cases of the higher dimensional defects, the brane separation which is controlled by m is identified as being proportional to the inverse temperature. However, unlike the higher dimensional defects, for the probe D3, m could be interpreted as the brane separation only in the supersymmetric theory. Moreover from the point of view of AdS/CFT, the source of the dual operator should be identified as the coefficient of the $\log u/u$ term i.e. c. As a result we will expect

$$\frac{\delta \mathcal{F}}{\delta n_q} = \mu \,, \qquad \frac{\delta \mathcal{F}}{\delta c} = m \,.$$
 (3.6)

This is consistent with the interpretation in [26] where m is identified as a vev in the dual field theory. Thermodynamically, we then have that the Euclidean action is a function of n_q and the source c rather than μ and m as in the higher dimensional defect case. Since $\overline{C} = c(\pi T)$ is kept fixed and corresponds to a source in the dual defect CFT, we can identify 1/c as the temperature. The free energy \mathcal{F} can thus be interpreted as the Helmholtz free energy.

The counterterms arising from $L_1 + L_2 + L_3 + L_4$ computes to

$$I_{ct} = \frac{\mathcal{N}}{k_B T} \int d^q \sigma \left(-\frac{\tilde{\Lambda}^2}{2} + \frac{d^2 \log \tilde{\Lambda} + 2\mu d}{2r_H^2} + \frac{1}{2} (m + c \log \tilde{\Lambda})^2 - mc - \frac{c^2}{2} \log \tilde{\Lambda} - \frac{(d^2 - r_H^2 c^2) \log r_H}{2r_H^2} \right),$$
(3.7)

and we define $\mathcal{F}/k_BT = I = I_{\text{bulk}} + I_{ct}$. Note that the last term above arises precisely because of the explicit appearance of $\log \Lambda/r_0$ in the definition of the counter terms.

²As we will see below the physical chemical potential $\overline{\mu}$ differ from μ by a constant in the case of a probe D3 brane. This applies also to the discussion of m, which will be discussed below.

After considering the variation of the action, this leads to

$$\delta \mathcal{F}/\mathcal{N} = -(m - c\log r_H)\delta c + (\mu - d\log r_H)/r_H\delta \tilde{d}.$$
 (3.8)

This confirms our expectation that the action is a function of c, \tilde{d} . It is not surprising that $m - c \log r_H$ and $\mu - d \log r_H$ appears in this particular combination. This is because the dimensionful vev's are defined as

$$\chi(r) = \frac{1}{r}(\overline{M} + \overline{C}\log r), \qquad A_r(r) = \overline{\mu} + d\log r, \tag{3.9}$$

implying that $\overline{M} + \overline{C} \log r_H = r_H m$ and similarly $\overline{\mu} + d \log r_H = \mu$. It is thus consistent to have these *physical* quantities \overline{M} and $\overline{\mu}$ appearing in the variation of the free energy.

3.1 Specific heat

Having discussed the interpretation of the Euclidean action in the previous section, we are ready to compute the specific heat capacity.

3.1.1 Case I: $\chi = 0$

For simplicity, let us begin with the massless case where $\chi = 0$. The entropy is obtained by differentiating the action at constant chemical potential. The chemical potential is given by the constant in the asymptotic expansion of the gauge potential A_0 .

$$\overline{\mu} = \mu - d \log r_H = \lim_{u \to \infty} A_0(u) - A'_0(u)(u \log u) - d \log r_H, \qquad A_0(u) = \int_1^u du F_{u0}. \quad (3.10)$$

At $\chi = 0$, they are explicitly,

$$F_{u0} = A_0'(u) = \frac{r_H d}{\sqrt{r_H^2 u^2 + d^2}}, \qquad \overline{\mu} = d(\log 2 - \log(r_H + \sqrt{d^2 + r_H^2})). \tag{3.11}$$

Combining with the counter terms, we have

$$\frac{\mathcal{F}}{N_0} = \frac{1}{4} \left(-2r_H \sqrt{d^2 + r_H^2} + d^2(1 + \log 4) - 2d^2 \log(r_H + \sqrt{d^2 + r_H^2}) \right). \tag{3.12}$$

As discussed in the previous section, at zero χ , $\mathcal{F} = k_B T I$ is simply a function of r_H and the baryon density d. Therefore the entropy S is given by

$$\frac{S}{N_0} = -\frac{1}{N_0} \frac{\partial \mathcal{F}}{\partial T} \bigg|_{d} = \pi \sqrt{d^2 + (\pi T)^2},\tag{3.13}$$

and the heat capacity c_v is

$$\frac{c_v}{N_0} = T \frac{\partial (S/N_0)}{\partial T} \bigg|_{d} = \frac{(\pi T)^2}{\sqrt{(\pi T)^2 + d^2}}.$$
 (3.14)

The heat capacity is linear in the temperature at sufficiently high temperatures as expected of a 1+1 dimensional quantum system. However, the temperature dependence becomes quadratic at low temperatures in the presence of a non-vanishing d. Note also that the result is unchanged if we subtract the zero temperature contribution to the free energy and the chemical potential. Note that in this limit i.e. $\chi = 0$, the entropy and subsequently the heat capacity are independent of the arbitrary scale r_0 , if we are keeping the baryon density fixed.

3.1.2 Case II: $\chi \neq 0$

When χ is non-zero, the above calculations can be done numerically. However, we would then have to take into account the contribution of χ and it's corresponding counter terms. We follow the procedure in [27] to obtain an explicit expression for the entropy $S = -\pi \partial_{r_H} \mathcal{F}_H$, keeping the baryon density d and $\bar{C} = r_H c$ fixed.i.e.

$$\partial_{r_H} c = -\frac{c}{r_H}, \qquad \partial_{r_H} \tilde{d} = -\frac{\tilde{d}}{r_H}.$$
 (3.15)

The entropy thus has five contributions.

$$S = -\pi(S_i + S_{ii} + S_{iii} + S_{iv} + S_v), \tag{3.16}$$

where

$$S_{i} = (\partial_{r_{H}} \mathcal{N}) \frac{\mathcal{F}}{\mathcal{N}}, \qquad S_{ii} = (\frac{-\tilde{\Lambda}}{r_{H}}) L_{bulk}(u) \big|_{\tilde{\Lambda}},$$

$$S_{iii} = (-\frac{\tilde{\Lambda}}{r_{H}}) \partial_{\tilde{\Lambda}} I_{ct}, \qquad S_{iv} = (\frac{-1}{r_{H}}) (c \partial_{c} + \tilde{d} \partial_{\tilde{d}}) \mathcal{F} = \frac{-\mathcal{N}}{r_{H}} (\tilde{d} \mu / r_{H} - c m + (\tilde{d}^{2} - c^{2}) \log r_{H}),$$

$$S_{v} = -\mathcal{N} \frac{(\tilde{d}^{2} - c^{2})}{2} \partial_{r_{H}} \log r_{H} = -\mathcal{N} \frac{(\tilde{d}^{2} - c^{2})}{2r_{H}}.$$

$$(3.17)$$

We have made used of the fact that $\delta \mathcal{F}/\mathcal{N} = -(m - c \log r_H)\delta c + (\mu/r_H - \tilde{d} \log r_H)\delta \tilde{d}$ in evaluating S_{iv} , and S_v is the explicit derivative with respect to r_H in the last $(\tilde{d}^2 - c^2)/2 \log r_H$ term in the counter terms in equation (3.7).

After a tedious but straight forward computation, we finally have

$$S = -2\frac{\mathcal{F}}{T}\left(1 - \frac{\mathcal{N}\left[\left(\mu/r_H - \tilde{d}\log(\pi T)\right)\tilde{d} - c(m - c\log(\pi T))\right]}{2\mathcal{F}}\right) + \mathcal{N}\frac{(\tilde{d}^2 - c^2)}{2T}.$$
 (3.18)

The corresponding heat capacity is given by

$$c_v = T\partial_T S \bigg|_{M,d} = S + \frac{\mathcal{N}}{T^2} \partial_T T^2 ((\mu/r_H - \tilde{d}\log \pi T)\tilde{d} - (m - c\log \pi T)c) - \mathcal{N} \frac{(\tilde{d}^2 - c^2)}{T}.$$
(3.19)

Derivative of c and μ with respect to T has to be implemented numerically. Typical plots of the free energy against temperature at fixed d/\overline{C} in the stable and unstable regimes are shown in figure $(3)^3$. At high temperatures, both the entropy and the specific heat scales as T, approaching the conformal result. Below $d/\overline{C} < 1$, the heat capacity could turn negative. This allows us to determine the phase diagram of the system. This agrees with a quasi-normal mode analysis, where an unstable mode that grows in time appears where the heat capacity is negative. The phase diagram is shown in figure $(4)^4$.

³The dotted line is added in by hand. Our numerical results end just before the dotted line begins and the region corresponds to very small $\tilde{d} \sim 0.01$ and an initial condition for χ at the horizon extremely close to one $\chi_0 \sim 1-10^{-7}$. It would require much more numerical accuracy to see the dotted line.

⁴At T=0, d=0, the supersymmetric solution $\chi=m/u$ is stable. Note that one could not smoothly go from a general black hole embedding to a supersymmetric solution by taking the $c\to 0$ limit. For more general χ , the Minkowski embedding is the only stable embedding [27].

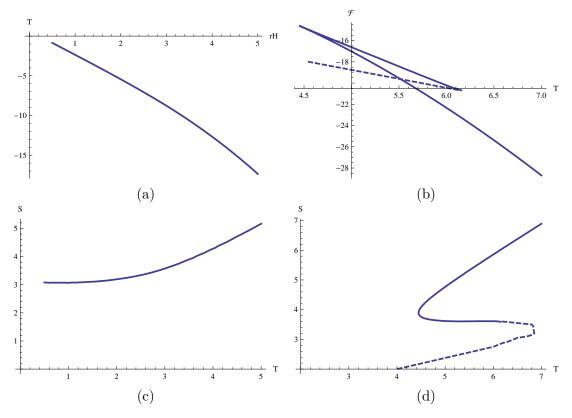


Figure 3: (a) and (c) are plots of free energy and the corresponding entropy against temperature in the stable regime, where $d/\bar{C} > 1$. (b) and (d) are typical plots of \mathcal{F} and S in the unstable regime, where $d/\bar{C} < 1$. The dotted line is added in by hand.

4. Sound modes

For simplicity, we would like to begin by considering the simpler embedding where $\chi=0$ all the way. The terms in the action mixing the gauge potential and the brane profile perturbations are zero in this case. Therefore we can consider the equations of motion of the longitudinal gauge perturbations independently of the other scalar fluctuations. The calculation in the zero temperature limit mimics that in [32]. The solution there however cannot be applied directly for probe D3's by simply substituting the defect dimension q=1 in our case. The probe D3 case however is straightforward to solve and one obtains a dissipationless mode with a dispersion given by the conformal value $\omega=\pm k$. In the finite temperature, the near horizon solution has a singularity and requires slightly more work. It is convenient to work with the coordinate z=1/u, which has the correct normalisation at the boundary and would avoid mistake when we begin to expand in power series of ω and q. The equation of motion at zero χ is given by

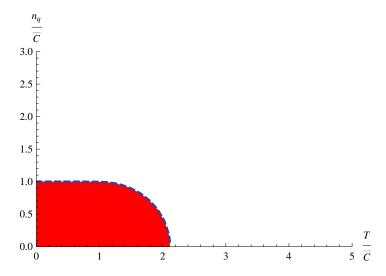


Figure 4: The phase diagram of the system. The shaded region (excluding the origin) is unstable.

$$\partial_z (F[z]E_x'[z]) + G[z]E_x[z] = 0,$$

$$F[z] = \frac{z(1 + \tilde{d}^2 z^2)^{3/2}(-1 + z^4)\omega}{2q^2(-1 + z^4) + 2(1 + \tilde{d}^2 z^2)\omega^2},$$

$$G[z] = \frac{z^3\sqrt{1 + \tilde{d}^2 z^2}}{2(-1 + z^4)}.$$
(4.1)

We would like to solve these equations in the limit, where ω and momentum k are much less than any other scales, in which case we can obtain a solution perturbatively in ω and k. We will follow the approach in [46]. To begin with, we isolate the singularity appearing in the near horizon limit, and write

$$E_x[z] = (1-z)^{\frac{-i\omega}{4}} (e_0[z] + \omega e_1[z] + \dots)$$
(4.2)

After making the substitution in equation (4.1) and removing the overall factor of $(1-z)^{\frac{-i\omega}{4}}$, we expand the resulting equations of motion in powers of ω and k. In the expansion we considered the case $\omega \sim k$. For each solution of $e_0, e_1...$ we have to set two boundary conditions. Since the singular part of the solution has been isolated, we require that $e_0[z]$ and $e_1[z]$ and so on, are regular at the horizon. Also, by convention we choose to absorb any constants $e_{i>0}[z\to 1]$ by e_0 , and therefore require that $e_{i>0}[z]$ vanish at the horizon. Given these conditions, we find that

$$e_0[z] = c_0$$

 $e_1[z] = c_0(c_1 - \frac{i(k^2 - \omega^2)\log[z]}{\omega^2} + \text{other terms})$ (4.3)

The solution $e_1[z]$ involves other complicated terms in $\log[1 + \tilde{d}^2 z^2]$ and $\log[1 + \tilde{d}^2 z^2 + \sqrt{(1 + \tilde{d}^2)(1 + \tilde{d}^2 z^2)}]$, which are regular at the boundary and do not concern us here. The constant c_1 can be expressed in terms of \tilde{d}, ω and k, by requiring that e_1 vanishes at the horizon. What is important however, is that the coefficient of the $\log[z]$ term is given by $(k^2 - \omega^2)$, which gives a quasi-normal mode at

$$\omega = \pm k,\tag{4.4}$$

in agreement with the conformal result of a sound mode in one-dimension. We can in fact evaluate the spectral function explicitly. To lowest order in ω and k, it is given by

$$\frac{\text{Im}(G_{xx})}{(2\mathcal{N})/(\pi^2 T^2)} = \frac{\omega^2}{\omega^2 - k^2} \text{Im}(\frac{c_0}{-\frac{ic_0(k^2 - \omega^2)}{\omega^2}}) = \frac{\omega^3}{(\omega^2 - k^2)^2},$$
(4.5)

and similarly for other components of the Green's functions of the currents, which are obtained by putting into the above expression appropriate pre-factors of k's and ω 's.

The real part of G_{xx} approaches a finite value in the hydrodynamic limit at k = 0. This is because as we consider higher order terms we find

$$\lim_{\omega \to 0} \operatorname{Re}(G_{xx}) \sim \operatorname{Re}\left(\frac{1 + \omega(H_R + iH_I) + \dots}{i\omega(1 + \omega(K_R + iK_I) + \dots)}\right)$$

$$= H_I - K_I \tag{4.6}$$

where $H_{R,I}$ and $K_{R,I}$ are overall zeroth order constants depending on ω, k . We will have to solve for still higher order corrections in order to determine K_I .

We followed this sound mode using the complete equation without taking the hydrodynamic limit and found that this dispersion relation remains exact beyond the hydrodynamic limit. In fact, even when χ is non-zero and mixing becomes important, as we will investigate in the following sections, this mode remains intact and dissipationless.

This should be put in sharp contrast with higher dimensional defect theories obtained from higher dimensional probes (i.e. D5 or D7), where the leading term in the boundary expansion of the gauge field is given by the constant term. However, for regularity at the horizon, e_0 continues to be a constant in these higher dimensional theories. The constant term at the boundary is then given by

$$E_x[z] = c_0(1 + \omega(c_1) + \dots) \tag{4.7}$$

where c_0 is an arbitrary constant, and c_1 depends on k and ω although it is overall zeroth order in ω and k. The quasi-normal modes are defined at the zeroes of the constant term. It is however clear that ω cannot begin at linear order in k, due to the presence of the constant term c_0 . This absence of a sound mode has been observed in [41], and is interpreted as the destruction of the Fermi-surface at finite temperature in the strongly coupled regime.

We have also looked for quasi-frequencies of the Θ fluctuations in the hydrodynamic limit, and for simplicity, at zero χ and zero chemical potential. In that case the regular solution

zeroth order in ω is non-trivial and contains a log term at the boundary, whose coefficient is independent of ω . The quasi-normal mode occurs at the zeroes of the coefficient of the log term, and therefore no higher order corrections in ω and k could cancel the zeroth order contribution, if we assume that $\omega \sim k$. We conclude that it does not contain a *sound mode* with linear dispersion.

While the above expression for the quasinormal frequency appears to be independent of \tilde{d} that controls the chemical potential, the sound mode actually disappears at zero temperature if we then also put $\tilde{d}=0$. The limit to $\tilde{d}=0$ is thus not a smooth one. The difference lies in the modified near horizon (i.e. $u\to 0$ or $z\to \infty$) expansion of the solution. Instead of $\exp(\pm i\omega z)/z$ we have $\exp(\pm iz\sqrt{\omega^2-k^2})/\sqrt{z}$. We pick the plus sign for regularity as in [32]. The equations of motion at $\tilde{d}=0$ and T=0 can in fact be solved exactly. The solution is given by

$$E_x(\omega, z) = c_1 I_0(z\sqrt{k^2 - \omega^2}) + \frac{c_2}{\sqrt{\pi}} K_0(z\sqrt{k^2 - \omega^2}), \tag{4.8}$$

where I and K are the modified Bessel functions. The constants c_1 and c_2 are fixed by the boundary condition, and they are related by

$$c_2 = \frac{-ic_1}{\sqrt{\pi}}. (4.9)$$

Then we can expand the solution in the boundary limit, and extract the coefficient of the log term and the constant. They are given by

$$E_x(z \to 0) = i\gamma + \pi + i\log(\frac{i\sqrt{\omega^2 - k^2}}{2}) + i\log(z) + \dots$$
 (4.10)

where γ is the Euler's constant. The log term becomes independent of ω and k and the massless sound mode disappears.

We can also obtain the Green's function from the solution⁵. At zero k this simply gives

$$G_{xx} = \frac{2\mathcal{N}}{\pi^2 T^2} \left(-\gamma + i\pi - \log(\frac{i\omega}{2}) \right). \tag{4.11}$$

A plot of the real and imaginary parts of the Green's function are shown in figure (5). The real part depends logorithmically on ω , where as the imaginary part is simply a constant $\pi/2$.

The result also agrees precisely with the high ω limit of the numerical solution at finite baryon density and temperature, which we will return to later along with the numerical solutions.

⁵We obtained the results at $r_H = 1$. As we will show more explicitly in the appendix, the explicit $\log r_H$ contribution in the counter term contributes only to the real part of the Green's function and does not affect the imaginary part, which is of more interest for our purpose.

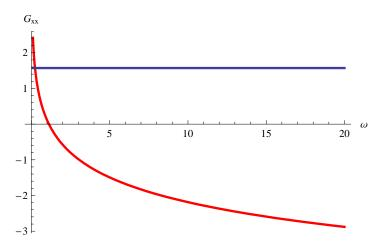


Figure 5: The red and blue curves plot respectively the real and imaginary parts of G_{xx} at zero \tilde{d} , T and k. The imaginary part is a constant given by $\pi/2$.

5. Bosonic fluctuations and spectral functions

5.1 The diagonal modes

Consider the fluctuations⁶ of the angular position ζ_2^7 , as defined in section (2) of the probe D3 brane. The diagonal modes exhibit the usual quasi-particle peaks and indicate no sign of the underlying instability in the system. Here we plot some representative spectral functions for the D3-D3 setup in figure (6), since it has never been studied before. The D3-D7 case was studied for example in [30]. The first peak is located precisely at $\omega = k$. The width of the peak increases with k, and the Green's function has a singularity at precisely $\omega = k = 0$.

5.2 The mixed modes

In the presence of a chemical potential and at a finite momentum, there is a mixing between the fluctuations of the longitudinal electric field E_x and the profile $\delta\theta$. This was first pointed out in [30]. These mixed modes were subsequently studied in detail in [31] for the case of probe D7's. This Lagrangian at quadratic order can be written as

$$\mathcal{L} = T_{1}\delta\theta^{2} + T_{2}\delta\theta_{x}^{2} + T_{3}\delta\theta_{t}^{2} + T_{4}\delta\theta_{u}^{2} + T_{5}\delta\theta\delta\theta_{u}$$

$$+ D_{1}\delta\theta_{x}F_{xt} + D_{2}\delta\theta_{u}F_{tu} + D_{3}\delta\theta F_{tu}$$

$$+ S_{1}F_{xt}^{2} + S_{2}F_{tu}^{2} + S_{3}F_{xu}^{2}.$$
(5.1)

⁶Note that we have not considered fluctuations of the probe along x^2 , x^3 inside the AdS_5 . The action of these modes include contributions from the WZ terms [25, 47, 48], and the boundary action evaluates to zero. They are related to surface operators in the dual theory [47, 48]. The usual mesonic excitations in the dCFT are described by fluctuations of the gauge field and of the transverse 3-sphere [27]. We will not discuss these surface operators any further in this work.

⁷We have not considered fluctuations of other angular directions on the transverse 3-sphere, since they are related to the ζ_2 mode by SO(4) rotations.

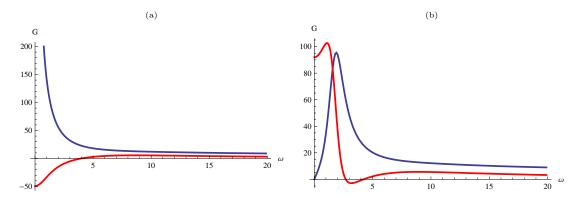


Figure 6: The real (red curve) and imaginary (blue curve) parts of the Green's functions corresponding to ζ_2 fluctuations, at $r_H = 1$, $d/\bar{C} = 1.074$ and (a)k = 0, and (b) at k = 2.

To avoid cumbersome notations, we have implicitly made a change of coordinates i.e. $(t,x) \to \frac{1}{\pi T}(t,x)$. As a result our 2-momenta are dimensionless quantitites normalized by the temperature. Here S_i, T_i, D_i are complicated functions of u whose complete expressions we will refrain from showing here. Their near horizon and boundary behaviour will be given in the appendix. The second line denotes mixing terms and all the mixing terms are proportional to \tilde{d} . We will work in the gauge $A_u = 0$. This leads to the constraint equation

$$\partial_t D_2 \delta \theta_u + \partial_t D_3 \delta \theta = 2 \partial_t (S_2 \partial_u A_t) + 2 \partial_x (S_3 \partial_u A_x). \tag{5.2}$$

The equation of motion for A_x and A_t are

$$\partial_t(D_1\delta\theta_x) = -2\partial_t(S_1F_{xt}) + 2\partial_u(S_3\partial_u A_x), \qquad (5.3)$$

$$-\partial_x(D_1\delta\theta_x) + \partial_u(D_2\delta\theta_u) + \partial_u(D_3\delta\theta) = 2\partial_x(S_1F_{xt}) + 2\partial_u(S_2\partial_uA_t). \tag{5.4}$$

Now we write

$$A_{\mu} = \int \frac{d\omega dk}{(2\pi)^2} e^{-i\omega t + ikx} a_{\mu}(u, \kappa), \qquad (5.5)$$

$$\delta\theta = \int \frac{d\omega dk}{(2\pi)^2} e^{-i\omega' t + i\kappa' x} \Theta(u, \kappa). \qquad (5.6)$$

Since A_{μ} and $\delta\theta$ are real, we have

$$\bar{\Theta}_{-\kappa} \equiv \bar{\Theta}(u, -\kappa) = \Theta(u, \kappa) \equiv \Theta_{\kappa}, \qquad \bar{a}_{\mu, -\kappa} \equiv \bar{a}_{\mu}(u, -\kappa) = a_{\mu}(u, \kappa) \equiv a_{\mu, \kappa},$$
 (5.7)

where $\bar{}$ denotes complex conjugation. The gauge invariant combination is $E_x = ka_t + \omega a_x$. Using the constraint equation we find

$$a'_{x} = \frac{k\Delta + 2i\omega S_{2}E'_{x}}{2i(\omega^{2}S_{2} + k^{2}S_{3})},$$
(5.8)

or equivalently

$$a_t' = \frac{2ikS_3 E_x' - \omega \Delta}{2i(\omega^2 S_2 + k^2 S_3)},$$
(5.9)

where

$$\Delta = -i\omega D_2 \Theta' - i\omega D_3 \Theta. \tag{5.10}$$

Using this we find

$$D_1 \omega k \Theta = -2S_1 \omega E_x + 2\partial_u \left(S_3 \frac{k\Delta + 2i\omega S_2 E_x'}{2i(\omega^2 S_2 + k^2 S_3)} \right). \tag{5.11}$$

After some algebra, the equation of motion for θ is found to be

$$2\partial_{x}(T_{2}\delta\theta_{x} + \frac{1}{2}D_{1}F_{xt}) + 2\partial_{t}(T_{3}\delta\theta_{t}) + 2\partial_{u}(T_{4}\delta\theta_{u} + \frac{1}{2}T_{5}\delta\theta) - 2T_{1}\delta\theta - T_{5}\delta\theta_{u} + D_{3}A'_{t} - \partial_{u}(D_{2}A'_{t}) = 0.$$
(5.12)

Note that our equations of motion explicitly violates spatial and time reversal. This is a result of the presence of a background worldvolume electric field F_{ut} . This will have implications in the spectral functions, which we will discuss in the next sub-section.

5.2.1 The spectral function of the mixed modes

Recall that for the mixed fluctuations, we have two coupled linear second-order differential equations, and as a result, there should be four independent pair of solutions $(E_x^i(u), \Theta^i(u)), i \in \{1, ...4\}$. By imposing the infalling boundary conditions at the horizon for both E_x and Θ , we are imposing two constraints and should be left with two independent solutions. The boundary values of E_x and Θ respectively source different operators, and given these two independent solutions, it is in principle possible to construct solutions with independent arbitrary boundary values $E_x(\infty)$ and $\Theta(\infty)$. i.e. in general

$$E_x(u) = AE_1(u) + BE_2(u), \qquad \Theta(u) = A\Theta_1(u) + B\Theta_2(u),$$
 (5.13)

which allow us to solve for A and B for any given pair of boundary values $\{E_x(\infty), \Theta(\infty)\}$. The Green's function is obtained by differentiating the on-shell action evaluated at the boundary with respect to $E_x(\infty)$ and $\Theta(\infty)$. It is therefore apparent that while explicit mixing terms in the on-shell action vanishes at the boundary, mixing terms involving the product of $\Theta(\infty)E_x(\infty)$ could still appear through the squares and products of A and B, which generally depend on both of these boundary quantities. It is important to emphasise that the sources $\{E_x(\infty), \Theta(\infty)\}$ are only independent if we have the freedom to pick A and B accordingly. Given a particular boundary condition at the horizon, the boundary values of the pair solution $(E_x(z), \Theta(z))$ of the equations of motion are not independent and therefore evaluating the action at such a particular solution and differentiating with respect to these correlated boundary values would not give the correct Green's function, as in [31]. In fact, it is apparent from the procedure taken in [31] that the diagonal elements of the spectral function (i.e. imaginary parts of the Green's function) are not proportional to the conserved current discussed

in section (5.2.2). By picking different horizon boundary values these spectral functions could turn negative, which already suggests that the procedure is pathological.

The study of mixed modes is well known in the context of shear modes in R-charged backgrounds [49]. The numerical procedure needed to search for quasi-normal modes have been discussed in [50]. We will discuss this procedure, and lay out the explicit way of computing spectral functions⁸. To implement the procedure numerically, where we are only capable of controlling the horizon values, we construct general solutions of E_x and Θ in the following manner. First, we construct two independent sets of solutions by picking two sets of horizon boundary conditions, for concreteness, say

$$E_1(u \to 1) \sim (1 - u)^{\frac{-i\omega}{4}} (1 + \dots) \qquad \Theta_1(u \to 1) \sim (1 - u)^{\frac{-i\omega}{4}} (1 + \dots),$$

$$E_2(u \to 1) \sim -(1 - u)^{\frac{-i\omega}{4}} (1 + \dots) \qquad \Theta_2(u \to 1) \sim (1 - u)^{\frac{-i\omega}{4}} (1 + \dots), \qquad (5.14)$$

where the ellipses again denote higher order terms in (u-1), which are solved in terms of the lower terms. Then we define two pairs of solutions

$$e_x = E_1(u,\kappa) - \frac{\Theta_1(u_\infty,\kappa)}{\Theta_2(u_\infty,\kappa)} E_2(u,\kappa), \qquad e_\theta = \Theta_1(u,\kappa) - \frac{\Theta_1(u_\infty,\kappa)}{\Theta_2(u_\infty,\kappa)} \Theta_2(u,\kappa), \quad (5.15)$$

$$t_x = E_1(u,\kappa) - \frac{E_1(u_\infty,\kappa)}{E_2(u_\infty,\kappa)} E_2(u,\kappa), \qquad t_\theta = \Theta_1(u,\kappa) - \frac{E_1(u_\infty,\kappa)}{E_2(u_\infty,\kappa)} \Theta_2(u,\kappa), \quad (5.16)$$

where we denote $\kappa = (\omega, k)$. These solutions are constructed such that the leading boundary terms in e_{θ} and t_x vanish. As a result, a general solution can be written as

$$E_x = n_e \left(E_0(\kappa) \frac{e_x(\kappa, u)}{e_x(\kappa, u_\infty)} + T_0(\kappa) \frac{n_\theta}{n_e} \frac{t_x(\kappa, u)}{t_\theta(\kappa, u_\infty)} \right) , \qquad (5.17)$$

$$\Theta = n_{\theta} \left(E_0(\kappa) \frac{n_e}{n_{\theta}} \frac{e_{\theta}(\kappa, u)}{e_x(\kappa, u_{\infty})} + T_0(\kappa) \frac{t_{\theta}(\kappa, u)}{t_{\theta}(\kappa, u_{\infty})} \right), \tag{5.18}$$

where for D3-D3⁹

$$n_e = \ln u_\infty \,, \qquad n_\theta = \frac{\ln u_\infty}{u_\infty} \,, \tag{5.19}$$

the normalizations chosen to respect the asymptotic boundary conditions. E_0 and T_0 determine the boundary values of E_x and Θ respectively, and source the corresponding dual operators. The boundary action can be shown to be schematically

$$-\mathcal{N} \int d\omega dk \frac{S_2}{\omega^2 - k^2} E_x E_x' + T_4 \Theta \Theta', \qquad (5.20)$$

with which we can compute a matrix of Green functions:

$$G = \mathcal{N} \begin{pmatrix} 2S_2 n_e^2 \frac{e_x'(\kappa, u)}{e_x(\kappa, u_\infty)} & S_2 n_e n_\theta \frac{t_x'(\kappa, u)}{t_\theta(\kappa, u_\infty)} + T_4 n_\theta n_e \frac{e_\theta'(-\kappa, u)}{e_x(-\kappa, u_\infty)} \\ S_2 n_e n_\theta \frac{t_x'(-\kappa, u)}{t_\theta(-\kappa, u_\infty)} + T_4 n_\theta n_e \frac{e_\theta'(\kappa, u)}{e_x(\kappa, u_\infty)} & 2T_4 n_\theta^2 \frac{t_\theta'(\kappa, u)}{t_\theta(\kappa, u_\infty)}, \end{pmatrix}$$
(5.21)

⁸We thank Andrei Starinets and Sean Hartnoll for discussion of the issue and pointing us to useful references.

⁹ for D3-D7 $n_e = 1, n_\theta = \frac{1}{u_\infty}$

where we have abosrbed the factors of $\omega^2 - k^2$ inside e_x to avoid clumsy notations. We also need to include the contribution due to the counter terms¹⁰. When the divergences are removed the Green's function would be given by

$$G = \mathcal{N} \begin{pmatrix} \frac{2e_x^{(1)}(k)}{e_x^{(0)}(k)} & \frac{t_x^{(1)}(k)}{t_\theta^{(0)}(k)} + \frac{e_\theta^{(1)}(-k)}{e_x^{(0)}(-k)} \\ \frac{t_x^{(1)}(-k)}{t_\theta^{(0)}(-k)} + \frac{e_\theta^{(1)}(k)}{e_x^{(0)}(k)} & \frac{2t_\theta^{(1)}(k)}{t_\theta^{(0)}(k)} \end{pmatrix}$$
(5.22)

where we denote with superscript (0) for the coefficients of the leading boundary term and (1) for the coefficients of the first sub-leading boundary term in the boundary expansion of the solutions. Clearly, the vanishing of the leading boundary term, corresponding to the defining condition of the quasi-normal modes, again coincides with singularities of the Green's function matrix. It is important to note that in (5.16), by construction, the zeroes of $e^{(0)}$ and $t^{(0)}$ coincide, and are proportional to

$$QNM = E_1\Theta_2 - E_2\Theta_1. (5.23)$$

This is the same definition for quasi-normal modes as in [50]. This also implies that all the entries in the Green's function matrix have a singularity at the same time. This is well known from the study of the coupled shear modes from the fluctuations of the background metric [49]. We will work out the Green's function matrix explicitly for the case of D3-probes in the appendix.

5.2.2 Symmetries of the action and the spectral function

In the absence of mixing, we have

$$\Theta_{\kappa} \to e^{i\phi_{1,\kappa}} \Theta_{\kappa} , \qquad a_{\mu,\kappa} \to e^{i\phi_{2,\kappa}} a_{\mu,\kappa}$$

to be symmetries of the action. This leads to a $U(1) \times U(1)$ symmetry for each k in the bulk action which leads to two (infinite sets of)conserved currents $J_{\Theta_{\kappa}}$ and $J_{E,\kappa}$. (This is probably an accidental symmetry of the quadratic action, to be broken by higher terms.)

In the presence of mixing, only $\phi_1 = \phi_2$ leads to a symmetry of the action. This happens when one turns on a non-zero d and a non-zero k. In this circumstance, the global symmetry breaks to a U(1) with a single conserved current. This works out to be

$$J(u) = 2\operatorname{Im}\left[T_4\bar{\Theta}'_{\kappa}\Theta_{\kappa} - \frac{1}{2}D_2\bar{\Theta}'_{\kappa}a_{t,\kappa} - \frac{1}{2}D_3\bar{\Theta}_{\kappa}a_{t,\kappa} + \frac{1}{2}D_2\bar{\Theta}_{\kappa}a'_{t,\kappa} + S_3\bar{a}'_{x,\kappa}a_{x,\kappa} + S_2\bar{a}'_{t,\kappa}a_{t,\kappa}\right].$$
(5.24)

Note that terms containing T_5 are not present in the conserved current since it is $\sim |\Theta_{\kappa}|^2$ which is real and is canceled out. Thus, we have a conservation equation

$$\partial_u J(u) = 0, (5.25)$$

¹⁰Again we are setting $r_H = 1$.

which leads to a condition for checking our numerics. As noted in [46], the imaginary part of the boundary terms of the Lagrangian evaluated on shell is proportional to the conserved current (5.24).i.e.

$$\frac{1}{2}J(u\to\infty)$$

and is thus independent of the radial coordinate u. Also we should note that terms containing D_i 's (i.e. all the mixed terms) in fact asymptote to zero at the boundary.

Explicitly, the current evaluated on-shell at the horizon, is given by

$$J(1) = \sqrt{1 + \tilde{d}^2 - \chi_0^2} (\omega + \frac{1}{\omega}), \tag{5.26}$$

where we have made use of the near horizon solutions of Θ and F_{tx} that satisfy the infalling boundary conditions as given in (5.14). The result is independent of the choice of signs in (5.14).

The first term in (5.26) originates from the $\bar{\Theta}\Theta'$ term while the second term from $\bar{a}_x a'_x$ and $\bar{a}_t a'_t$. The cross terms again vanish at the horizon. The sign of the expression is explicitly positive definite, and this follows from the signs of T_4 , S_2 and S_3 , and also the infalling boundary condition. In the absence of coupling, $U(1) \times U(1)$ symmetry is restored, such that the two terms in J(1) are conserved independently.

Recall that the spectral function are obtained from the quadratic boundary action in eq. (5.26). In fact, from our discussion in (5.22), the imaginary part of each of the diagonal elements of the of the Green's function matrix, is simply given by

$$\operatorname{Im}(G_{ee}) = \frac{J(e_x, e_t)}{|E_0|^2}, \qquad \operatorname{Im}(G_{tt}) = \frac{J(t_x, t_t)}{|T_0|^2},$$
 (5.27)

where $J(e_x, e_t)$ denotes that the current is evaluated on the first pair of solution (e_x, e_t) , and similarly for $J(t_x, t_t)$. Note that the counter terms, which are explicitly real, do not alter the value of the imaginary parts of the Green's function. The imaginary parts of the diagonal elements are thus proportional to the conserved current, which from (5.26), is shown to be positive definite, as is required by definition. The off-diagonal elements are not proportional to the current because each of the field that appears in the quadratic current is evaluated on a different solution.

The conserved current also serves as an important check of our numerics.

5.2.3 Numerical solutions and dispersion relations

We could identify numerically three distinct quasi-normal modes in the mixed system.

Figure (7) presents typical plots of the diagonal components of the Green's functions at vanishing k. Note that at zero k the equations of motion are decoupled and t_x and e_t are identically zero. As a result the off-diagonal terms in the Green's function matrix is also zero.

The first peak we found corresponds to the divergence in $\text{Im}(G_{xx})$ as $\omega \to 0$. At k=0 the equations of motion decouple and the divergence in $\text{Im}(G_{xx})$ corresponds precisely to the

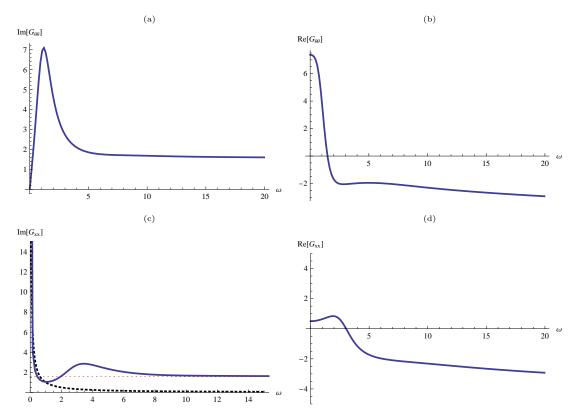


Figure 7: The real and imaginary parts of the diagonal components of the Green's functions at $d/\bar{C} = 1.074, k = 0$. The dotted black curve corresponds to $1/\omega$ and the dotted red horizontal curve corresponds to $\pi/2$. (All plots are obtained at $r_H = 1$.)

dissipationless quasi-normal mode as computed in the previous section in the hydrodynamic limit. As already mentioned in section (4) however, this mode remains there with unaltered dispersion even in the finite d and q limit, where mixing becomes important.

The second quasi-normal mode we found correspond to the second peak of $\text{Im}(G_{xx})$ in (7). Typical plots of it's dispersion are given in figure (8). The real part of the quasi-normal frequency begins roughly quadratic in k, but then asymptotically approaches $\omega_R = k$. The imaginary part ω_I decreases with increasing q, but then stabilises as k continues to increase, and show no sign of instabilities as far as we have checked.

The first peak in $\text{Im}(G_{\Theta\Theta})$ in fact corresponds to a pole at $\omega = 0 - i(a + Dk^2)$, for some constant a and D which depends on d and the embedding χ . The peak gets shifted from $\omega = 0$ because it happens that t_1 approaches zero also at $\omega = 0$. This is the third quasi-normal mode we followed. A typical plot of the dispersion of this pole is given in figure (9).

Beyond these three peaks visible in the plots of the spectral functions, they look completely smooth and we have not attempted to identify more quasi-normal modes.

Typical plots of the off-diagonal Green's functions at finite k are presented in figure (10). It is not surprising that the imaginary part of $G_{x\theta}$ goes negative since space (\mathcal{P}) and time (\mathcal{T})

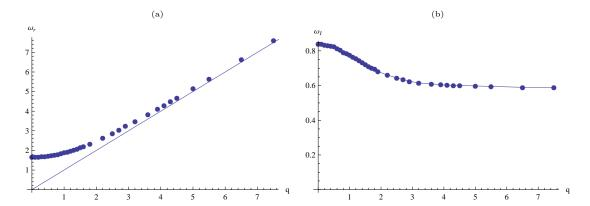


Figure 8: (a) and (b) shows a typical dispersion relation of the quasi-normal mode corresponding to the second peak in $\text{Im}G_{xx}$. Here $\omega = \omega_R - i\omega_I$. Similar behaviour was found in [30].

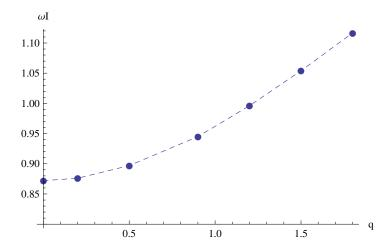


Figure 9: Typical plot of the dependence of ω_I on momentum q of the quasi-normal mode corresponding to the first peak in $G_{\Theta\Theta}$.

reversal symmetries are explicitly broken by the background electric field. This is consistent with the observation in [14] that positivity of $\text{Im}G_{x\theta}$ is guaranteed only when \mathcal{P} and \mathcal{T} are individually preserved. The diagonal components of the Green's functions at finite k look very similar to the k=0 case, except that the peaks are shifted, and therefore are not shown here. It is however important to point out that the imaginary parts of the diagonal elements remain positive definite at all frequencies. From the bulk perspective this is guaranteed by the conserved current, as already explained in (5.2.2). This is also required from the definition of the Green's function $G_{\mathcal{O}_A\mathcal{O}_A}(\omega)$ for any operator \mathcal{O}_A in the dual field theory. The imaginary part of the Green's function is given schematically by

$$\operatorname{Im} G_{\mathcal{O}_A \mathcal{O}_A}(\omega) \sim \mathcal{Z}^{-1} \sum_{\alpha, \beta} |\langle \alpha | \mathcal{O}_A | \beta \rangle|^2 (e^{-\beta \Xi_\alpha} \pm e^{-\beta \Xi_\beta}) \delta(\omega + \Xi_{\alpha\beta}), \tag{5.28}$$

where $\Xi_{\alpha} = E_{\alpha} - \mu N_{\alpha}$, $\Xi_{\alpha\beta} = \Xi_{\alpha} - \Xi_{\beta}$, \mathcal{Z} is the partition function, and the sum is over all

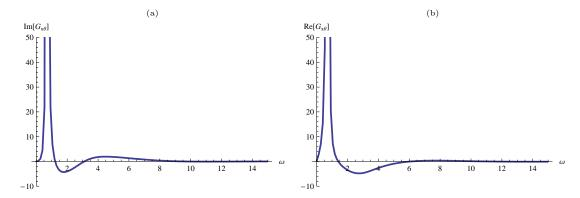


Figure 10: The real and imaginary parts of the $G_{x\theta}$ at $d/\bar{C} = 1.074, k = 0.7$ and $r_H = 1$.

eigenstates of the Hamiltonian. The + sign is taken for fermions and - for bosons. It is clear that every term in the sum is positive.

We note that in the high frequency limit $\omega \gg 1$, the Green's function approaches that of the conformal result i.e. the vanishing baryon density d and temperature limit. The numerical result matches precisely the analytic result obtained in equation (4.11).

6. Fermionic fluctuations and spectral functions

One of the most interesting aspects of a 1+1 dimensional system is the possibility of having spin-charge separation. Roughly speaking, this corresponds to charged fundamental fermions behaving as bound states of two degrees of freedom, one of which carries only spin and is called the spinon and the other which carries only charge and is called a holon. We use this as a motivation for studying the spectral function of world volume fermions. We however find no evidence of spin charge separation in these spectral functions.

The analysis follows [51]. Firstly, in this setup, since we are considering a single D3 probe, the fermions do not carry any U(1) charge. Hence the Dirac equation for fermions simply reads [52,53],

$$(G+F)^{\mu\nu}\Gamma_{\mu}D_{\nu}\psi = 0, \qquad (6.1)$$

where

$$D_{\nu} = \partial_{\nu} + \frac{1}{4} \omega_{\nu}^{ab} \Gamma_{ab} \,. \tag{6.2}$$

Here Greek letters will indicate curved space indices while Latin indices will represent tangent space indices.

For simplicity we will only consider the $\chi=0$ case leaving the massive case for future work. Following [51], the fermion spectral function exhibits two independent components given by $\text{Im}\xi_+$ and $\text{Im}\xi_-$ where ξ_\pm satisfy the following equations,

$$\xi'_{\pm} = \pm 2D\xi_{\pm} + i(A \pm C) + i(A \pm C)\xi_{\pm}^{2},$$
(6.3)

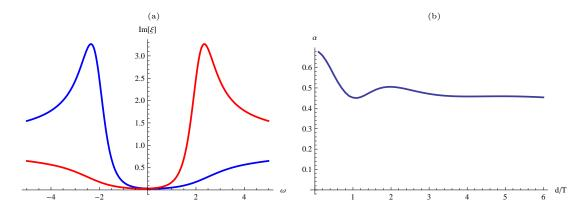


Figure 11: (a) A typical plot of the fermion spectral functions. The right branch in red is ξ_+ while the left branch in blue is ξ_- . (b) α vs d/T for $\chi = 0$, $r_H = 1$.

where

$$D = i \frac{F_{rt}k}{\sqrt{q_{rr}|q_{tt}|}}, \quad C = i \sqrt{\frac{g_{rr}}{g_{xx}}}k, \quad A = i \sqrt{\frac{g_{rr}}{|g_{tt}|}} + F_{rt} \frac{\partial_r g_{xx}}{4q_{rr}\sqrt{q_{rr}|q_{tt}|}}, \quad (6.4)$$

with

$$F_{rt} = \frac{d}{\sqrt{d^2 + r^2}} \,. \tag{6.5}$$

Here we have assumed a Fourier decomposition of the fermion fields with w, k denoting the energy and spatial momentum respectively. Infalling boundary conditions imposes

$$\xi_{\pm} = i \,, \tag{6.6}$$

at the horizon. It is easy to numerically solve for the spectral functions. A typical plot is shown in figure 11 (a). We should point out that there is no particle-hole asymmetry due to the absence of U(1) charge and also no sign of a fermi surface or a special momentum above which the quasiparticles disappear. The dispersion relation for large k is $\omega = \pm k$ with decreasing widths. If we do a fit for the height of the peaks as a function of k of the form $\text{Im}G(\Omega,k) = Ak^{\alpha}$, we find a trend as in figure 11(b) suggesting a significant deviation from the Landau Fermi liquid picture where $\alpha = -1$ [51]. Curiously for large d/T, α seems to asymptote to $\alpha_* \approx 0.45$. For low d/T, α is around 0.68. The exponent $\alpha/2$ is the "anomalous dimension" of the fermion operators [15]. From this we can extract the parameter K for the Luttinger model which is given by

$$\alpha = \frac{1}{4}(K + \frac{1}{K} - 2). \tag{6.7}$$

Using this and assuming a repulsive interaction in the effective Luttinger model (in effect choosing the root K < 1), we find K lies between 0.22 - 0.28. It is very interesting to compare the value for α for a massless fermion in the BTZ background, which can be extracted analytically. Considering the case that $T_L = T_R$ and making use of the analytic Green's

function of a fermion in this background [54], and setting the fermion mass m=0, we found that in the large k limit the height of a QNM peak scales as $k^{h_R-\tilde{h}_R}=k^{1/2}$, where $h_R=3/4, \tilde{h}_R=1/4$ as defined in [54]. This gives $\alpha=1/2$ and K evaluates to $K=2-\sqrt{3}\approx 0.27$, which is very close to what we found above numerically in the large d limit. Curiously, the value K=0.28 is used to describe a wide range of experimental results in carbon nanotubes [55]!

7. Conductivities

The conductivity can be extracted from the Green's function. At zero momentum, the conductivity is related to the current-current correlation function simply by

$$\sigma(w) = -\frac{iG_{J_xJ_x}(\omega)}{w},\tag{7.1}$$

whose temperature dependence at constant baryon density d can be readily obtained. Note that here we denote the *dimensionful* frequency by w, which is defined as $w = r_H \omega^{11}$. The results are shown in figure $(12)^{12}$.

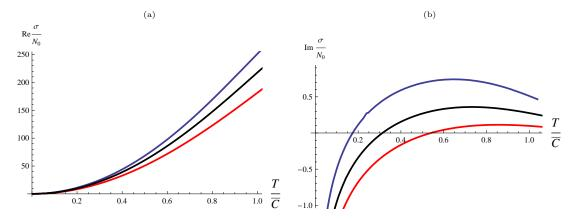


Figure 12: (a) and (b) show plots of the real and imaginary parts respectively of the conductivities as a function of temperature at q=0 and $\omega=w/r_H=0.01/(\pi T)$, where $d/\bar{C}=1.04$ (blue curve), 1.10 (black curve), and 1.20 (red curve).

From figure (12), it is clear that the real part of the conductivity, becomes independent of T in the high temperature limit. Re (σ) behaves like

$$\operatorname{Re}(\sigma(w/d, w/\overline{C} \ll 1))|_{\text{small } T} \sim T^0, \qquad \operatorname{Re}(\sigma(w/d, w/\overline{C} \ll 1))|_{\text{large } T} \sim T,$$
 (7.2)

This can be compared with a normal Fermi liquid, whose real dc conductivity falls off as $1/T^2$ in the low temperature limit. It is also interesting to compare this with a simple version of

¹¹The distinction between them is only important in this section where we would like to vary the temperature, instead of setting $r_H = 1$.

¹²Note that we have not included the logorithmic dependence $\log r_H$ in the imaginary part of the conductivity.

a spin half Luttinger liquid (see for example [15]), whose low frequency and low temperature conductivity can be parametrised in terms of the interaction strength,

$$Re(\sigma_{dc}) \sim T^{3-p^2 K_{\rho}},\tag{7.3}$$

where 1/p is the band filling, and K_{ρ} characterises the interaction strength of the charge density waves [15].

Using the result for the Green's function in section (4,5.2.1), we obtain also, at small frequencies,

$$\operatorname{Re}(\sigma(w)) \sim w^{-2}, \quad \operatorname{Im}(\sigma(w)) \sim w^{-1}.$$
 (7.4)

Note that the 1/w behaviour of $\text{Im}\sigma(w)$ is deduced from the fact that $\text{Re}(G_{xx})$ approaches a constant as $\omega \to 0$. This signals that the real part of the conductivity should contain a delta function $\delta(w)$ [14] on top of the $1/w^2$ divergence, although the delta function would not show up in the numerics or a perturbative expansion in w, since w is never taken to be strictly zero. We again compare with the Luttinger liquid behaviour given by

$$\operatorname{Re}(\sigma(w)) \sim w^{p^2 K_{\rho} - 5}.\tag{7.5}$$

It is tempting to fit our results with those of the simple Luttinger liquid discussed above. At larger values of the temperature, where the conductivity approaches a constant, our results for the real part of the conductivity can be roughly fitted with the Luttinger liquid, with the parameter $p^2K_{\rho} \approx 3$. Here K_{ρ} , p are treated as some effective parameters, a combined effect of all the degrees of freedom there in our theory.

Typical plots of the conductivity vs frequency at constant temperature is given in figure (13). Note that the real and imaginary parts are diverging at different powers of ω as $\omega \to 0$.

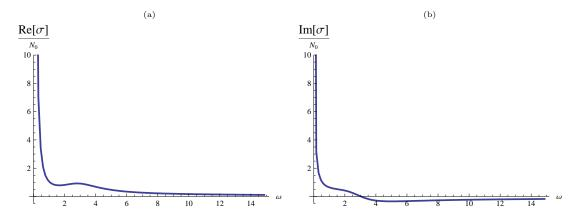


Figure 13: (a) and (b) show typical plots of the real and imaginary parts respectively of the conductivities as a function of the frequency at q = 0, $r_H = 1$.

8. Discussion

We studied 1+1 dimensional holographic quantum liquids using a D3-D3 defect CFT. We set up the thermodynamics and explained how the boundary terms differ when compared to higher dimensions. Unlike higher dimensions, it is necessary to introduce a gauge potential counterterm to remove the log divergence arising from it. We explained how to compute both bosonic and fermionic spectral functions in this setup. Unlike higher dimensions we found a dissipationless mode and a purely dissipative mode. The dissipationless mode is a pole in the density fluctuations, and can thus be interpreted as a sound mode. This is what is generally found in a Luttinger model after diagonalisation by bosonisation, from which one obtains the charge density wave as an eigen-fluctuation of the Hamiltonian, which disperses at a particular velocity v depending on the coupling of the mother fermions [15,21]. In our case, the velocity is simply v = 1, taking the conformal value¹³.

To the best of our knowledge, the latter purely dissipative mode is not present in any Luttinger model. It could be that the appearance of this mode is a large N artifact. This issue clearly merits further study. In the extended Hubbard model in 3+1 dimensions [56], a purely dissipative spin mode and a non-dissipative charge mode was found. We are not aware of similar studies for the extended Hubbard models in 1+1 D. In our case, when d=0, the dissipative mode disappears and it is likely that a Luttinger description holds and one may be able to extract the parameters v and K used in this description. We find that v=1 in all cases. For the fermions, assuming an effective Luttinger description, it was found that the parameter K > 0.22. In fact for a wide range of d/T we found $K \approx 0.28$. This value is reported in the literature [55] as describing a wide range of phenomena in carbon nanotubes. A simple estimate of K from the Luttinger model, making explicit use of the graphite band structure gives $K \sim 0.2$ [57], which demonstrates that K is a material dependent quantity. In fact more recently studies of Gallium Arsenide quantum wires gives a value of $K \sim 0.66$ [58]. These results, combining with the plot of α vs d/T in figure (11) would suggest that there is an upper bound on α , and thus a lower bound on K > 0.22. Clearly this deserves a closer look. It should be possible to determine the effective K and v for the bosonic sectors in the probe brane model but for this one needs to work out the fermionisation map between the Luttinger fermions and the AdS bosons. Moving the branes away from the origin of the moduli space [25] may also lead to different physics. A model that will be interesting to study is the D3-D7 setup making a 1+1 dCFT. This model will have chiral fermions. It would be interesting to compare with what is known about chiral Luttinger models [64]. A first step in this direction has been taken in [65]. Moreover, it will be interesting to answer: What is the holographic analogue of spin charge separation? In the spin-half Luttinger liquid, the charge and spin degrees of freedom are identified with $n(k)_{\uparrow} \pm n(k)_{\downarrow}$ respectively, where

¹³This is probably a result of working in the probe limit, where we are breaking conformal invariance "weakly". Deviation from the conformal result is probable upon taking into account back reaction.

¹⁴One of the achievements of AdS/CFT is to come up with the famous viscosity bound $\eta/s > 1/4\pi$ [59–61]. Although the precise number is doubtful [62,63], it is thought that a bound exists. In a similar spirit, one can look for other physical quantities where AdS/CFT methods would lead to a bound.

 $n(k)_{\uparrow,\downarrow}$ correspond to the Fourier components of the density operator of the spin up and down fermions respectively [15]. We have studied in this paper the Green's function of the charge density of the world-volume U(1), which we can naturally identify as the Green's function of the charge density wave, whose dual operators involve the bilinears of fermions belonging to the hypermultiplets [25]. We will treat the R-symmetries indices of the fermions in the dual dCFT as spin labels. One could then look for suitable fluctuations on the probe brane which would allow us to compute the Green's function of the spin-density wave. A candidate of such a fluctuation is that of A_{ζ_1} and one could generally expect that the quasi-normal modes would disperse differently from the charge density degree of freedom [66], leading to a natural realisation of spin-charge separation. So far we have identified the lowest mode of A_{ζ_1} which is also a purely dissipative mode. This is already suggestive of a spin-charge separation, with the spin density wave dispersing at v = 0 and the charge density wave at v = 1 [66].

One feature that exists in Luttinger liquids is the Schottky anomaly in the specific heat [67]. This happens when the number of states available in the microcanonical ensemble is finite and results in a bump in the specific heat. In Luttinger liquids, this is expected to happen at low temperatures. Although no such bump happens for the $\chi = 0$ case, we have not been able to convince ourselves about the accuracy in our numerics to rule this out at $\chi \neq 0$. Moreover, as shown in appendix A, for small χ, \tilde{d} one can have an analytic handle on the specific heat. We find there that for non-zero χ , the difference in the specific heat from the zero χ result is proportional to c^2 and is positive. Since for large temperatures, both cases will lead to $c_v \sim \pi T$, it seems that one prerequisite to have a bump is that the change in the specific heat from the $\chi = 0$ case is positive! So it could still be that a better handle on the numerics will lead to something interesting like the Schottky type specific heat.

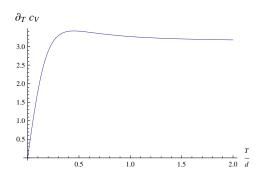


Figure 14: $\partial_T c_v$ vs T/d for $\chi = 0$. The maximum occurs at $T = \sqrt{2}d/\pi$.

We would like to conclude with the following observation. Since the low temperature specific heat behaves like $c_v \propto T^2$ and the high temperature specific heat behaves like $c_v \propto T$, it is clear that in the intermediate regime, $\partial_T c_v$ should have an interesting feature. As shown in figure (14), we indeed find that for $\chi = 0$, $\partial_T c_v$ exhibits a maximum for $T = \sqrt{2}d/\pi$. As we turn on χ we expect the position of this maximum to get shifted to the left (since generically the combination $\sqrt{\tilde{d}^2 - c^2}$ appears in place of \tilde{d}) and eventually vanish near $\tilde{d} \sim c$. The fact that the low temperature specific

heat behaves like T^{ℓ} and the high temperature one behaves like T^h with $h < \ell$ appears quite generic in these models. Hence we expect this maximum in $\partial_T c_v$ to persist in all such defect CFTs.

After this work was completed [68] appeared which deals with related issues.

Acknowledgments

It is a pleasure to thank Alex Buchel, Sean Hartnoll, Jaume Gomis, Bob McNees, Rob Myers, Miguel Paulos, Andrei Starinets, Javier Tarrio and David Tong for useful discussions. We thank Diptiman Sen for pointing out the reference to K=0.28 and alerting us to this result. AS thanks Greg van Anders for collaboration on the fermion Green function in related contexts. Research at Perimeter Institute is supported by the Government of Canada through Industry Canada and by the Province of Ontario through the Ministry of Research & Innovation. A significant part of the work was completed while L-Y. H was a student at DAMTP. She would like to thank the Gates Trust for financial support.

A. Thermodynamics at small \tilde{d} and χ

We have discussed the thermodynamics of the system at both vanishing and finite χ . We find that at finite χ numerical solutions of the embedding are used in the computation. We can in fact extract further analytic result in the limit of small \tilde{d} and χ , and expand the bulk action up to quadratic order in \tilde{d} and χ .

Doing that, we have

$$E_r = \frac{d}{r}, \qquad A(r) = d\log\frac{r}{r_H},$$
 (A.1)

which means $\mu = \overline{\mu} + d \log r_H = 0$.

The solution for χ is given by

$$\chi(u) = \frac{\overline{C}\sqrt{\pi}\left[\Gamma(1/4)^2 {}_2F_1(1/4, 1/4, 1/2, u^4) - 2u^2\Gamma(3/4)^2 {}_2F_1(3/4, 3/4, 3/2, u^4)\right]}{4r_H\Gamma(1/4)\Gamma(3/4)}, \quad (A.2)$$

where we have fixed the boundary condition at the horizon such that it is regular, and that at the AdS boundary the coefficient of the leading log term is simply $c = \overline{C}/r_H$.

We can substitute these expressions into the action and the counter terms. This gives

$$\frac{\mathcal{F}}{N_0} = r_H^2 \left(-\frac{1}{2} - \frac{c^2 \log 8}{4} - \frac{(\tilde{d}^2 - c^2)}{2} \log r_H \right),$$

$$\frac{S}{N_0} = r_H \left(1 + \frac{(\tilde{d}^2 - c^2)}{2} \right), \qquad \frac{c_v}{N_0} = r_H \left(1 - \frac{(\tilde{d}^2 - c^2)}{2} \right), \tag{A.3}$$

which agrees with the small d expansion of the analytic result (3.13,3.14) at zero c.

The expression $(\tilde{d}^2 - c^2)$ is strictly positive in the stable region and negative in the unstable region.

B. The mixed modes Lagrangian

We would like to specify in the table below the leading near horizon and boundary behaviour of the various functions we defined in equation (5.1).

	$u \rightarrow 1$	$u \to \infty$
T_1	$-\frac{1-\chi_0^2}{2\sqrt{1+\tilde{d}^2-\chi_0^2}}$	$-\frac{u}{2}$
T_2	$\frac{1 - \chi_0^2}{2\sqrt{1 + \tilde{d}^2 - \chi_0^2}}$	$\frac{1}{2u}$
T_3	$-\frac{\sqrt{1+\tilde{d}^2-\chi_0^2}}{8(u-1)}$	$-\frac{1}{2u}$
T_4	$2\sqrt{1+\tilde{d}^2-\chi_0^2}(u-1)$	$\frac{u^3}{2}$
T_5	$\frac{\chi_0^2(u-1)}{\sqrt{1+\bar{d}^2-\chi_0^2}}$	$c^2(\log u)^2$
D_1	$-\frac{\tilde{d}\chi_0\sqrt{1-\chi_0^2}}{4(1+\tilde{d}^2-\chi_0^2)}$	$-\frac{c\tilde{d}\log u}{u^4}$
D_2	$\frac{\tilde{d}\chi_0(u-1)}{\sqrt{1-\chi_0^2}}$	$c\tilde{d}\log u$
D_3	$-\frac{\tilde{d}\chi_0}{\sqrt{1-\chi_0^2}}$	$-\frac{c\tilde{d}\log u}{u}$
S_1	$-\frac{\sqrt{1+\tilde{d}^2-\chi_0^2}}{8(u-1)}$	$-\frac{1}{u^3}$
S_2	$-\frac{(1+\tilde{d}^2-\chi_0^2)^{3/2}}{2(1-\chi_0^2)}$	$-\frac{u}{2}$
S_3	$2\sqrt{1+\tilde{d}^2-\chi_0^2}(u-1)$	$\frac{u}{2}$

(B.1)

C. More on stability

Singularities of the spectral functions generally occur in the complex ω plane. When ω is complex, Θ_{-k} and similarly $a_{\mu,-k}$ cease to be the complex conjugates of Θ_k and $a_{\mu,k}$ respectively. We can, however, still obtain some analytic results on the stability of the system (i.e. determine the sign of ω_I at which the singularity is located). To that end, let us take equation (5.4)multiplied by $\bar{a}_{t,k}$, and subtract it by $a_{x,k}$ multiplied by the complex conjugate of (5.3) and finally adding to them $\bar{\theta}_k$ times (5.12). The resultant equation is given by (we will omit k in the expression)

$$2\bar{a}_{t}\partial_{u}(S_{2}a'_{t}) - 2a_{x}\partial_{u}(S_{3}\bar{a}'_{x}) + 2\bar{\Theta}\partial_{u}(T_{4}\Theta') + (T'_{5} - 2(T_{1} + k^{2}T_{2} + \omega^{2}T_{3}))|\Theta|^{2}$$

$$-2k^{2}S_{1}|a_{t}|^{2} + 2\bar{\omega}^{2}S_{1}|a_{x}|^{2} + 2k\bar{a}_{t}a_{x}S_{1}(\bar{\omega} - \omega)$$

$$+D_{1}k(\bar{\omega}\bar{\Theta}a_{x} - k\bar{a}_{t}\Theta) - \bar{a}_{t}\partial_{u}(D_{3}\Theta + D_{2}\Theta')$$

$$-D_{1}k(ka_{t}\bar{\Theta} + \omega a_{x}\bar{\Theta}) + \bar{\Theta}(D_{3}a'_{t} - \partial(D_{2}a'_{t})) = 0,$$
(C.1)

where the primes also denotes partial derivatives w.r.t. u. Taking the imaginary part and integrating by parts, we are left with

$$Im[\partial(2\bar{a}_t S_2 a'_t - 2a_x S_3 \bar{a}'_x + 2\bar{\Theta}T_4 \Theta' + a_t D_3 \bar{\Theta} + a_t D_2 \bar{\Theta}' + \Theta D_2 \bar{a}'_t)] = -\omega_I (4\omega_R (T_3 |\Theta|^2 + S_1 |a_x|^2) + D_1 k (a_x \bar{\Theta} + \bar{a}_x \Theta) + 2k S_1 (\bar{a}_t a_x + \bar{a}_x a_t)),$$
 (C.2)

where $\omega = \omega_R - i\omega_I$. The cross terms on the r.h.s. of (C.2)can be replaced by a single term using (5.3). After some simplification we are finally left with

$$\partial_u \left\{ \operatorname{Im} \left(2\bar{a}_t S_2 a_t' - 2a_x S_3 \bar{a}_x' + 2\bar{\Theta} T_4 \Theta' \right) + \frac{\omega_I}{|\omega|^2} \operatorname{Re} \left(2\bar{\omega} \bar{a}_x S_3 a_x' \right) \right\}$$

$$= -\omega_I \left(4\omega_R T_3 |\Theta|^2 - 2S_3 |a_x'|^2 \frac{\omega_R}{|\omega|^2} \right). \tag{C.3}$$

We have dropped cross terms inside the partial derivatives since we will eventually integrate over u from the horizon to the boundary, and the D terms vanish at both limits. The expression can be further simplified using (5.8,5.9), and explicitly integrating over u from the horizon to the boundary, we have

$$\left\{ 2\operatorname{Im}\left[S_{3} \frac{k\bar{a}_{t} + \omega_{R}\bar{a}_{x}}{\omega^{2} - k^{2}} E'_{x} + \bar{\Theta}T_{4}\Theta'\right] \right\} \Big|_{u \to \infty} + 2\omega_{R} \sqrt{1 + d^{2} - \chi_{0}^{2}} (u - 1)^{-\omega_{I}/2} \Big|_{u \to 1}$$

$$= \omega_{I}\omega_{R} \int_{1}^{\infty} V(u), \qquad (C.4)$$

where

$$V(u) = 4(-T_3)|\Theta|^2 + 2S_3 \frac{|a_x'|^2}{|\omega|^2}.$$
 (C.5)

We have also made used of the explicit form of the solutions of E_x and Θ at the horizon. From the explicit form of T_3 which is negative definite and S_3 which is positive definite, we can conclude that V(u) is positive definite.

Since the quasi-normal modes appear at the same time in Θ and E_x , the first term evaluated at the boundary is zero at a quasi-frequency. The l.h.s is evaluated explicitly at the horizon, and is positive definite. Therefore it implies that ω_I has to be positive, at the level of our approximations, where these perturbations are small. The analysis here does not guarantee stability, since the same analysis would have been valid in the case of a D7 probe, where we are well aware of the presence of instability from [28, 36, 37]. It is important to note that if the quasi-normal mode occurs at $\omega_R = 0$, the argument breaks down and our equations of motion could produce a quasi-frequency where ω_I takes a negative value. In fact we found precisely such a mode which gives a negative ω_I where the heat capacity turns negative, indicating instability.

D. The explicit form of the Green's functions from the probe D3-brane

We would like to work out explicitly the form of the Green's functions, including the counter terms for the probe D3-branes along the lines outlined in section (5.2.1).

Consider the probe D3 in the AdS black hole background. Ignoring for the moment the correct normalization, let us write the solutions in the boundary limit as

$$e_{x} = e_{l} \log[u] + e_{0} + \mathcal{O}(\frac{1}{u^{2}}), \ e_{t} = \frac{e_{1}}{u} + \mathcal{O}(\frac{1}{u^{2}}),$$

$$t_{x} = t_{0} + \mathcal{O}(\frac{1}{u^{2}}), \ t_{t} = t_{l} \frac{\log[u]}{u} + \frac{t_{1}}{u},$$
(D.1)

and recall that

$$\Theta = E_0 e_t + T_0 t_t, \qquad E_x = E_0 e_x + T_0 t_x$$

For notational simplicity, we denote $\{\Theta_{-k}, E_{x-k}\} = \{\bar{\Theta}_k, \overline{E_{xk}}\}$. This relation however, holds literally only when ω is real. We have

$$\begin{pmatrix} M_{\bar{e}e} & M_{\bar{e}t} \\ M_{\bar{t}e} & M_{\bar{t}t} \end{pmatrix} = \lim_{u \to \infty} \frac{-1}{2} \begin{pmatrix} 2 \frac{S_2}{\omega^2 - k^2} \bar{e}_x e_x' & \frac{S_2}{\omega^2 - k^2} \bar{e}_x t_x' + T_4 t_t \bar{e}_t' \\ \frac{S_2}{\omega^2 - k^2} e_x \bar{t}_x' + T_4 \bar{t}_t e_t' & 2T_4 \bar{t}_t t_t' \end{pmatrix},$$
(D.2)

which explicitly evaluates to

$$M_{\bar{e}e} = |e_l|^2 \log[u_\infty] + \bar{e}_0 e_l - |e_1|^2,$$

$$M_{\bar{e}t} = \frac{1}{2} \left(\bar{e}_1 (t_l - t_1) - \bar{e}_1 t_l \log[u_\infty] - (\bar{t}_l e_1 \log[u_\infty] + \bar{t}_1 e_1) + \bar{t}_0 e_l \right),$$

$$M_{\bar{t}e} = \overline{M_{\bar{e}t}},$$

$$M_{\bar{t}t} = -|t_l \log[u_\infty] + t_1|^2 + |t_l|^2 \log[u_\infty] + \bar{t}_1 t_l,$$
(D.3)

so that the Green's function matrix again appears to be divergent. Here we have absorbed a factor of $1/(\omega^2 - k^2)$ into e_x and t_x momentarily to avoid clumsy notation.

At the same time, counter terms have to be taken into account. Let us therefore evaluate the counter terms in (3.2,3.5), where the quadratic terms are given by

$$C = \int d^2x \left\{ u_{\infty}^2 \bar{\Theta} \Theta \left(1 - \frac{1}{\log[r_H u_{\infty}]}\right) - \frac{A_{\mu} A_{\nu} \eta^{\mu\nu}}{\log[r_H u_{\infty}]} \right\}. \tag{D.4}$$

Using the equations (5.9,5.8), and the asymptotic behaviour of the functions $S_{1,2} \sim \pm u/2$ and that the D_i terms are subleading at the boundary, we have,

$$a_x(u \to \infty, k) = \frac{\omega E_x(u, k)}{\omega^2 - k^2} + a_x^0, \qquad a_t(u \to \infty, k) = \frac{-kE_x(u, k)}{\omega^2 - k^2} + a_t^0,$$
 (D.5)

for some constants a_{μ}^{0} .

Combining the above equations we have

$$ka_t(u \to \infty, k) + \omega a_x(u \to \infty, k) = E_x(u \to \infty, k) + \omega a_x^0 + ka_t^0.$$
 (D.6)

This implies that

$$\omega a_x^0 + k a_t^0 = 0. \tag{D.7}$$

As a result, at the boundary, the counter terms $A_{\mu}A^{\mu}$ evaluates to $E_x E_x/(\omega^2 - k^2)$.

The contribution of the counter terms to the Green's functions are thus given by

$$C_{\bar{e}e} = -|e_l|^2 (\log[u_\infty] + \log r_H) - (\bar{e}_0 e_l + e_0 \bar{e}_l) + |e_1|^2,$$

$$C_{\bar{e}t} = \frac{1}{2} \left((t_l \bar{e}_1 \log[u_\infty] + t_1 \bar{e}_1) - t_0 \bar{e}_l - t_l \bar{e}_1 - \bar{e}_1 (t_l - t_1) - \bar{e}_l t_0 + \bar{e}_1 t_l \log[u_\infty] \right),$$

$$C_{\bar{t}e} = \overline{C_{\bar{e}t}},$$

$$C_{\bar{t}t} = |t_l \log[u_\infty] + t_1|^2 - (|t_l|^2 (\log[u_\infty] + \log r_H) + \bar{t}_l t_1 + \bar{t}_1 t_l).$$
(D.8)

Note that the $\log r_H$ contribution is explicitly real, which we will drop from now (i.e. setting $r_H = 1$).

Combining with (D.2), and restoring factors of $\omega^2 - k^2$ we have

$$\begin{pmatrix} G_{\bar{e}e} & G_{\bar{e}t} \\ G_{\bar{t}e} & G_{\bar{t}t} \end{pmatrix} = \mathcal{N} \begin{pmatrix} \frac{2\bar{e}_l e_0}{\omega^2 - k^2} & \frac{\bar{e}_l t_0}{\omega^2 - k^2} + t_l \bar{e}_1 \\ \frac{e_l \bar{t}_0}{\omega^2 - k^2} + \bar{t}_l e_1 & 2\bar{t}_l t_1 \end{pmatrix}.$$

Putting back the correct normalisations as defined in (5.17, 5.18), we have finally

$$\begin{pmatrix} G_{\bar{e}e} & G_{\bar{e}t} \\ G_{\bar{t}e} & G_{\bar{t}t} \end{pmatrix} = \mathcal{N} \begin{pmatrix} 2\frac{e_0}{e_l(\omega^2 - k^2)} & \frac{t_0}{t_l(\omega^2 - k^2)} + \frac{\bar{e}_1}{\bar{e}_l} \\ \frac{\bar{t}_0}{t_l(\omega^2 - k^2)} + \frac{e_1}{e_l} & 2\frac{t_1}{t_l} \end{pmatrix},$$

as advertised in (5.22).

References

- [1] J. M. Maldacena, The large N limit of superconformal field theories and supergravity, Adv. Theor. Math. Phys. 2 (1998) 231–252, [hep-th/9711200].
- [2] E. Witten, Anti-de Sitter space, thermal phase transition, and confinement in gauge theories, Adv. Theor. Math. Phys. 2 (1998) 505-532, [hep-th/9803131].
- [3] F. Denef, S. A. Hartnoll, and S. Sachdev, Quantum oscillations and black hole ringing, arXiv:0908.1788.
- [4] C. P. Herzog and A. Yarom, Sound modes in holographic superfluids, arXiv:0906.4810.
- [5] G. T. Horowitz and M. M. Roberts, Zero Temperature Limit of Holographic Superconductors, arXiv:0908.3677.
- [6] S. S. Gubser, S. S. Pufu, and F. D. Rocha, Quantum critical superconductors in string theory and M- theory, arXiv:0908.0011.
- [7] J. P. Gauntlett, J. Sonner, and T. Wiseman, *Holographic superconductivity in M-Theory*, arXiv:0907.3796.
- [8] T. Faulkner, H. Liu, J. McGreevy, and D. Vegh, *Emergent quantum criticality, Fermi surfaces*, and AdS2, arXiv:0907.2694.
- [9] S. S. Gubser and A. Nellore, Ground states of holographic superconductors, arXiv:0908.1972.
- [10] P. Basu, J. He, A. Mukherjee, and H.-H. Shieh, Holographic Non-Fermi Liquid in a Background Magnetic Field, arXiv:0908.1436.
- [11] J. Alanen, E. Keski-Vakkuri, P. Kraus, and V. Suur-Uski, AC Transport at Holographic Quantum Hall Transitions, arXiv:0905.4538.
- [12] A. Starinets, Holographic recipes for Relativistic Heavy Ion Physics, talk given at PASCOS 2009, Hamburg, FRG.
- [13] J. McGreevy, Holographic duality with a view toward many-body physics, arXiv:0909.0518.
- [14] S. A. Hartnoll, Lectures on holographic methods for condensed matter physics, arXiv:0903.3246.
- [15] J. Voit, One-Dimensional Fermi liquids, cond-mat/9510014.
- [16] P. W. Anderson, Luttinger-liquid behavior of the normal metallic state of the 2D Hubbard model, Phys. Rev. Lett. 64 (Apr, 1990) 1839–1841.
- [17] X. G. Wen, Quantum Field Theory of Many-Body Systems, . Oxford, UK: Univ. Pr. (2004) 505 p.
- [18] J. M. Luttinger, An exactly soluble model of a many-fermion system, Journal of Mathematical Physics 4 (1963) 1154–1162.
- [19] D. Mattis and E. H. Lieb, Exact solution of a many-fermion system and its associated boson field, Journal of Mathematical Physics 6 (1965) 304–312.
- [20] A. Luther and I. Peschel, Single particle states, Kohn anomaly and pairing fluctuations in one dimensions, Physical Review B 9 (1974) 2911–2919.

- [21] F. Haldane, Luttinger liquid theory of one-dimensional quantum fluids:I. Properties of the Luttinger model and their extension to general 1D interacting spinless Fermi gas, Journal of Physics C: Solid State Physics 14 (1981) 2585–2609.
- [22] Sumathi Rao and Diptiman Sen, An introduction to bosonization and some of its applications, cond-mat/0005492.
- [23] Auslaender, O. M. and Steinberg, H. and Yacoby, A. and Tserkovnyak, Y. and Halperin, B. I. and Baldwin, K. W. and Pfeiffer, L. N. and West, K. W., *Spin-Charge Separation and Localization in One Dimension*, *Science* 308 (apr, 2005) 88–92, [arXiv:cond-mat/0507065].
- [24] Jompol, Y. and Ford, C. J. B. and Griffiths, J. P. and Farrer, I. and Jones, G. A. C. and Anderson, D. and Ritchie, D. A. and Silk, T. W. and Schofield, A. J., *Probing Spin-Charge Separation in a Tomonaga-Luttinger Liquid*, *Science* 325 (jul, 2009) 597–.
- [25] N. R. Constable, J. Erdmenger, Z. Guralnik, and I. Kirsch, Intersecting D3-branes and holography, Phys. Rev. D68 (2003) 106007, [hep-th/0211222].
- [26] A. Karch, A. O'Bannon, and K. Skenderis, Holographic renormalization of probe D-branes in AdS/CFT, JHEP 04 (2006) 015, [hep-th/0512125].
- [27] D. Mateos, R. C. Myers, and R. M. Thomson, Thermodynamics of the brane, JHEP 05 (2007) 067, [hep-th/0701132].
- [28] S. Kobayashi, D. Mateos, S. Matsuura, R. C. Myers, and R. M. Thomson, *Holographic phase transitions at finite baryon density*, *JHEP* **02** (2007) 016, [hep-th/0611099].
- [29] J. Erdmenger, M. Kaminski, P. Kerner, and F. Rust, Finite baryon and isospin chemical potential in AdS/CFT with flavor, JHEP 11 (2008) 031, [arXiv:0807.2663].
- [30] R. C. Myers and A. Sinha, The fast life of holographic mesons, JHEP 06 (2008) 052, [arXiv:0804.2168].
- [31] J. Mas, J. P. Shock, J. Tarrio, and D. Zoakos, Holographic Spectral Functions at Finite Baryon Density, JHEP 09 (2008) 009, [arXiv:0805.2601].
- [32] A. Karch, D. T. Son, and A. O. Starinets, Zero Sound from Holography, arXiv:0806.3796.
- [33] M. Kulaxizi and A. Parnachev, Comments on Fermi Liquid from Holography, Phys. Rev. D78 (2008) 086004, [arXiv:0808.3953].
- [34] Q. J. Ejaz, T. Faulkner, H. Liu, K. Rajagopal, and U. A. Wiedemann, A limiting velocity for quarkonium propagation in a strongly coupled plasma via AdS/CFT, JHEP 04 (2008) 089, [arXiv:0712.0590].
- [35] R. C. Myers and M. C. Wapler, Transport Properties of Holographic Defects, JHEP 12 (2008) 115, [arXiv:0811.0480].
- [36] R. C. Myers, A. O. Starinets, and R. M. Thomson, Holographic spectral functions and diffusion constants for fundamental matter, JHEP 11 (2007) 091, [arXiv:0706.0162].
- [37] D. Mateos, S. Matsuura, R. C. Myers, and R. M. Thomson, *Holographic phase transitions at finite chemical potential*, *JHEP* 11 (2007) 085, [arXiv:0709.1225].
- [38] H.-H. Shieh and G. van Anders, Comments on Holographic Fermi Surfaces, JHEP 03 (2009) 019, [arXiv:0810.1661].

- [39] M. Kulaxizi and A. Parnachev, *Holographic Responses of Fermion Matter*, *Nucl. Phys.* **B815** (2009) 125–141, [arXiv:0811.2262].
- [40] M. C. Wapler, Holographic Experiments on Defects, arXiv:0909.1698.
- [41] K.-Y. Kim and I. Zahed, Baryonic Response of Dense Holographic QCD, JHEP 12 (2008) 075, [arXiv:0811.0184].
- [42] I. Amado, C. Hoyos-Badajoz, K. Landsteiner, and S. Montero, *Hydrodynamics and beyond in the strongly coupled N=4 plasma*, *JHEP* (2008) 133, [arXiv:0805.2570].
- [43] E. Witten, Anti-de Sitter space and holography, Adv. Theor. Math. Phys. 2 (1998) 253-291, [hep-th/9802150].
- [44] I. R. Klebanov and E. Witten, AdS/CFT correspondence and symmetry breaking, Nucl. Phys. B556 (1999) 89-114, [hep-th/9905104].
- [45] M. Bianchi, D. Z. Freedman, and K. Skenderis, How to go with an RG flow, JHEP 08 (2001) 041, [hep-th/0105276].
- [46] A. Nunez and A. O. Starinets, AdS/CFT correspondence, quasinormal modes, and thermal correlators in N = 4 SYM, Phys. Rev. **D67** (2003) 124013, [hep-th/0302026].
- [47] J. Gomis and S. Matsuura, Bubbling surface operators and S-duality, JHEP 06 (2007) 025, [arXiv:0704.1657].
- [48] N. Drukker, J. Gomis, and S. Matsuura, Probing N=4 SYM With Surface Operators, JHEP 10 (2008) 048, [arXiv:0805.4199].
- [49] D. T. Son and A. O. Starinets, Hydrodynamics of R-charged black holes, JHEP 03 (2006) 052, [hep-th/0601157].
- [50] I. Amado, M. Kaminski, and K. Landsteiner, Hydrodynamics of Holographic Superconductors, JHEP 05 (2009) 021, [arXiv:0903.2209].
- [51] H. Liu, J. McGreevy, and D. Vegh, Non-Fermi liquids from holography, arXiv:0903.2477.
- [52] M. Aganagic, C. Popescu, and J. H. Schwarz, D-brane actions with local kappa symmetry, Phys. Lett. B393 (1997) 311–315, [hep-th/9610249].
- [53] M. Aganagic, C. Popescu, and J. H. Schwarz, Gauge-invariant and gauge-fixed D-brane actions, Nucl. Phys. B495 (1997) 99–126, [hep-th/9612080].
- [54] N. Iqbal and H. Liu, Real-time response in AdS/CFT with application to spinors, Fortsch. Phys. 57 (2009) 367–384, [arXiv:0903.2596].
- [55] M. Bockrath et al, Luttinger-liquid behavior in carbon nanotubes, Nature 397 (1999) 598.
- [56] G. D. Mahan, Many-Particle Physics, Kluwer Academic/Plenum Publishers (2000) 408.
- [57] Kane, Charles and Balents, Leon and Fisher, Matthew P. A., Coulomb Interactions and Mesoscopic Effects in Carbon Nanotubes, Phys. Rev. Lett. 79 (Dec, 1997) 5086–5089.
- [58] Levy, E. and Tsukernik, A. and Karpovski, M. and Palevski, A. and Dwir, B. and Pelucchi, E. and Rudra, A. and Kapon, E. and Oreg, Y., Luttinger-Liquid Behavior in Weakly Disordered Quantum Wires, Physical Review Letters 97 (nov, 2006) 196802-+, [arXiv:cond-mat/0509027].

- [59] A. Buchel, J. T. Liu, and A. O. Starinets, Coupling constant dependence of the shear viscosity in N=4 supersymmetric Yang-Mills theory, Nucl. Phys. B707 (2005) 56-68, [hep-th/0406264].
- [60] R. C. Myers, M. F. Paulos, and A. Sinha, Quantum corrections to eta/s, Phys. Rev. D79 (2009) 041901, [arXiv:0806.2156].
- [61] P. Kovtun, D. T. Son, and A. O. Starinets, Viscosity in strongly interacting quantum field theories from black hole physics, Phys. Rev. Lett. 94 (2005) 111601, [hep-th/0405231].
- [62] A. Buchel, R. C. Myers, and A. Sinha, $Beyond\ eta/s = 1/4pi$, $JHEP\ 03\ (2009)\ 084$, [arXiv:0812.2521].
- [63] A. Sinha and R. C. Myers, The viscosity bound in string theory, arXiv:0907.4798.
- [64] X. G. Wen, Chiral Luttinger liquid and the edge excitations in the fractional quantum Hall states, Phys. Rev. B 41 (1990) 12838.
- [65] M. Fujita, W. Li, S. Ryu, and T. Takayanagi, Fractional Quantum Hall Effect via Holography: Chern- Simons, Edge States, and Hierarchy, JHEP 06 (2009) 066, [arXiv:0901.0924].
- [66] A. Sinha and L.-Y. Hung. work in progress.
- [67] S.-i. Suga, Tomonaga-Luttinger liquid in quasi-one-dimensional antiferromagnet BaCo2V2O8 in magnetic fields, J. Phys. Soc. Jpn. 77 (2008) 074717-1-4, [arXiv:0805.2971].
- [68] D. Maity, S. Sarkar, N. Sircar, B. Sathiapalan, and R. Shankar, Properties of CFTs dual to Charged BTZ black-hole, arXiv:0909.4051.