The Confinement Property in SU(3) Gauge Theory

A. V. Zayakin^{1,2*} and J. Rafelski^{1,3†}

¹ Department für Physik der Ludwig-Maximillians-Universität München und

Maier-Leibniz-Laboratory, Am Coulombwall 1, 85748 Garching, Germany

² ITEP, B.Cheremushkinskaya, 25, 117218, Moscow, Russia and

³ Department of Physics, University of Arizona, Tucson, Arizona, 85721 USA

(Dated: May 10, 2009)

We study confinement property of pure SU(3) gauge theory, combining in this effort the nonperturbative gluon and ghost propagators obtained as solutions of Dyson–Schwinger equations with solutions of an integral ladder diagram summation type equation for the Wilson loop. We obtain the string potential and effective UV coupling.

PACS numbers: 12.38.Aw,11.15.Pg,11.15.Tk

I. OVERVIEW

The problem of explaining quark confinement has been of foremost importance since the formulation of quantum chromodynamics (QCD). The principal manifestation of confinement is the linear growth of QCD potential between color charges. This is known to be the property of the Wilson loop [1]. However, it has been impossible so far to use this in an analytic *ab initio* calculation in 3 + 1dimensional QCD. We want to deal with this challenging problem by combining:

a) the Erickson–Semenoff–Szabo–Zarembo (ESSZ) [2, 3] formulation for Bethe–Salpeter type equation for Wilson loops, with

b) Dyson–Schwinger equations (DSE) for the gluon and ghost propagator in Landau gauge [4, 5].

We solve DSE for gluons and ghosts in the pure glue two-point sector. Then we insert the resulting QCD coupling $\alpha = g^2/4\pi$ and the gluon propagator into ESSZ equation for a rectangular (non-supersymmetric) Wilson loop, and solve this integral equation, which yields the Wilson potential.

The ESSZ type ladder (or rainbow) diagram summation has long been a major tool for extracting nonperturbative information about dynamics of a gauge theory. However the strength of this method is more evident in $\mathcal{N} = 4$ supersymmetric Yang–Mils due to higher order vertex correction cancelation. In principle the use of ESSZ ladder summation in our context of nonsupersymmetric QCD is doubtful, and we will make several efforts to establish this approach: we will study the vertex correction terms by comparing the leading order (LO) contribution to the next to LO (NLO) contribution of the three-gluon vertex, and we will consider convergence of the entire procedure by evaluating the string tension at different DSE scale fixing points. Within QCD, the DSE for propagators and vertex functions have been studied in great depth, for review see [4, 5] and references therein. The relevant results on three-point functions are seen in [6], and on quark propagator in [5], the question of confinement inherent alone in DSE are discussed in [7, 8, 9], the uniqueness of the infrared (IR) scaling of Green functions established and gluon propagator IR non-singularity strictly supported in [10], the IR universality established in [4].

Below in section II we describe the ESSZ equations in a pure Yang–Mills theory with an arbitrary propagator (form-factor). In section III we present DSE and our solution, our results are in agreement with the standard state-of-the art calculations of ghost and gluon propagators in Landau gauge. In section IV we evaluate the ESSZ truncated Wilson loop employing the DSE propagators from section III and check the significance of the NLO vertex correction. In section V we discuss the reasons why confining potential is not observed either in pureglue two-point sector of DSE, or ESSZ solely, yet it is seen in the combination thereof.

II. ESSZ EQUATION

The Wilson loop

$$W(C) = \langle \operatorname{tr} \operatorname{Pexp}\left\{ \oint_C A_\mu(x) dx^\mu \right\} \rangle \tag{1}$$

offers information about the behaviour of quarks in the theory, and the quark-antiquark potential is

$$V(L) = -\lim_{T \to \infty} \frac{1}{T} \ln W(C_{T,L}), \qquad (2)$$

where $C_{T,L}$ is a rectangular Wilson loop in the (x^0, x^1) plane, with T being loop temporal length, and L loop spatial length, $T \gg L$.

The Wilson loop Eq. (1) can be represented in terms of a perturbative expansion, which can be found e.g. in the review [11]. A set of Feynman rules for Wilson loops can

^{*}Electronic address: Andrey.Zayakin@physik.lmu.de

 $^{^{\}dagger} \rm Electronic ~address: rafelski@physics.arizona.edu$

be found in [12], which will be of use to us below. Perturbative treatment of Wilson loops is not useful in the non-Abelian case, and especially in the present context, as it yields obviously wrong results for Yang–Mills theory, for which it predicts a Coulomb-type potential [11]. A large- N_c partial summation of ladder diagrams has been proposed in [2, 3] and performed for a circular and a rectangular loop in $\mathcal{N} = 4$ supersymmetric model (SUSY). This method is adapted here to the case of a non-SUSY theory, for the case that the partial summation of perturbation theory (PT) series for propagators has already been performed in terms of solving DSE.

Consider a trapezoidal loop $W(C) = \Gamma(T_1, T_2; L)$ with long parallel temporal sides of lengths T_1, T_2 , separated by a spatial distance L. Then the requirement that adding a propagator to the summed expression does not change it leads to the following integral equation for the sum of all ladder diagrams:

$$\Gamma(T_1, T_2, L) = 1 + \frac{g^2 N_c}{4\pi^2} \int^{T_1} dt_1 \int^{T_2} dt_2 \times (3) \times \Gamma(t_1, t_2, L) D_{\mu\nu} ((x_1 - x_2)^2) \dot{x}_1^{\mu} \dot{x}_2^{\nu},$$

dots denote derivatives in $t_{1,2}$ respectively, where $x_1^{\mu} = x_1^{\mu}(t_1)$, $x_2^{\nu} = x_2^{\nu}(t_1)$ are paths running over the Wilson loop as functions of t_1, t_2 . For a rectangular loop $x_1 = (-L/2, t_1, 0, 0), x_2 = (L/2, t_2, 0, 0)$. Configuration space propagator is related to the momentum-space form-factor $F(p^2)$, introduced in the next Section III by:

$$D_{\mu\nu}(x^2) = \frac{1}{(2\pi)^4} \int \frac{d^4 p e^{-ipx}}{p^2} F(p^2) \left(g_{\mu\nu} - \frac{p_{\mu} p\nu}{p^2}\right).$$
(4)

For simplicity we write $D_{\mu\nu}(x^2)\dot{x}_1^{\mu}\dot{x}_2^{\nu} \equiv D(x^2)$. Boundary conditions imposed upon Γ are

$$\Gamma(T,0;L) = \Gamma(0,T;L) = 1.$$
 (5)

The potential is related to $\Gamma(T_1, T_2; L)$ in the following way

$$V(L) = -\lim_{T \to \infty} \frac{1}{T} \ln \Gamma(T, T; L).$$
(6)

Equation (3) is depicted symbolically in Fig. (1). Obviously, if we write down the first term for $\Gamma(T_1, T_2; L)$ in the g^2 expansion of the solution, we shall reproduce the perturbative result for the Wilson loop.

The central filled square in Fig. (1) symbolizes an irreducible kernel, containing (potentially) all the possible loop corrections. A convenient way of solving Eq. (3) is to consider the equivalent differential equation:

$$\frac{\partial^2 \Gamma(t_1, t_2; L)}{\partial t_1 \partial t_2} = \frac{g^2 N_c}{4\pi^2} D\left((t_1 - t_2)^2 + L^2 \right) \Gamma(t_1, t_2; L),$$
(7)

We now introduce the variables $x = (t_1 - t_2)/L$, $y = (t_1 + t_2)/L$. With this Ansatz the separation of variables becomes possible, and using the form:

$$\Gamma = \sum_{n} \psi_n(x) e^{\frac{\Omega_n y}{2L}} \tag{8}$$

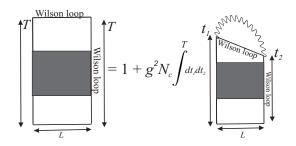


FIG. 1: Summation of ladder/rainbows for a Wilson loop.

we will be solving the 1d-equation

$$-\frac{d^2}{dx^2}\psi_n(x) + U(x;L)\psi_n(x) = -\frac{\Omega_n^2}{4}\psi_n(x), \quad (9)$$

with the effective potential

$$U(x;L) = -\frac{g^2 N_c}{4\pi^2} L^2 D\left(L^2(1+x^2)\right)$$
(10)

We are solely interested in the unique ground state solution of Eq. (9), since the Wilson quark-quark potential is

$$V(L) = -\lim_{T \to \infty} \frac{1}{T} \log \sum_{n} \psi_n(x) e^{\frac{\Omega_n T}{L}} = -\frac{\Omega_0}{L}.$$
 (11)

A degeneracy in solutions of Eq. (9) may arise and thus complicate the situation, however, we have never observed it in our numeric calculations shown below in section IV. It is now evident, that in order to complete the Wilson potential evaluation we need the propagator Dand the coupling $\alpha = g^2/4\pi$ derived from DSE in order to be able to evaluate $V = \Omega_0(L)/L$.

III. DYSON–SCHWINGER EQUATIONS

We now obtain the nonperturbative input to ESSZ equations, i.e. the Dyson–Schwinger improved gluon propagator and coupling α . The difference between DSE and the simple renormalization group (RG) improved quantity is in the IR and medium momentum ranges, their ultra violet (UV) behaviour being identical (up to 1 loop at least). Our DSE procedure uses the technique described in [13], the reader familiar with this may skip the current section where we demonstrate that the results of [13] are independently reproduced by us.

We employ in our work the Newton-method based numerical technique described in [14]. We solve a system for ghost and gluon propagators, corresponding to the representation seen in figure Fig. (2). Here bulbs denote dressing of the propagators, and transparent bulbs – dressing of vertices.

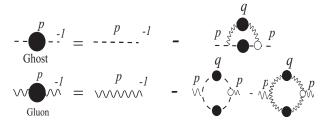


FIG. 2: Diagrammatic representation of DSE.

These equations can be written in the form:

$$\begin{cases} \frac{1}{G(p^2)} - \frac{1}{G(\bar{\mu}_c^2)} = -\left(\Sigma(p^2) - \Sigma(\bar{\mu}_c^2)\right), \\ \frac{1}{F(p^2)} - \frac{1}{F(\bar{\mu}_g^2)} = -\left(\Pi(p^2) - \Pi(\bar{\mu}_g^2)\right), \end{cases}$$
(12)

where vacuum polarization is

$$\Pi(p^2) = \Pi^{2c}(p^2) + \Pi^{2g}(p^2), \tag{13}$$

$$\Pi^{2c}(p^2) = N_c g^2 \int \frac{d^d q}{(2\pi)^d} M_0(p^2, q^2, r^2) G(q^2) G(r^2),$$

$$\Pi^{2g}(p^2) = N_c g^2 \int \frac{d^d q}{(2\pi)^4} Q_0(p^2, q^2, r^2) F(q^2) F(r^2),$$

(14)

and self-energy is

$$\Sigma(p^2) = N_c g^2 \int K_0(p^2, q^2, r^2) G(q^2) F(r^2) \frac{d^d q}{(2\pi)^d}.$$
 (15)

Here $\bar{\mu}_{g,c}$ are subtraction points, $\bar{\mu}_c = 0$, $\bar{\mu}_g = \bar{\mu}$, $\bar{\mu}$ is the limit of the interval $p^2 \in (0, \bar{\mu}^2)$ in the momentum space where we solve DSE, coupling g^2 is meant to be $g^2(\bar{\mu}^2)$. F is gluon propagator form-factor in Landau gauge, defined via relation

$$D_{\mu\nu}^{F\,ab}(p) = \delta^{ab} \left(g_{\mu\nu} - \frac{p_{\mu}p_{\nu}}{p^2} \right) \frac{F(p^2)}{p^2 + i\epsilon}, \qquad (16)$$

and the ghost propagator non-trivial behaviour is described by the form-factor ${\cal G}$

$$D^{G\,ab}(p) = \frac{\delta^{ab}}{p^2 + i\epsilon} G(p^2). \tag{17}$$

Variable z is the logarithmic variable

$$z = \ln \frac{p^2}{\mu^2},\tag{18}$$

and scale μ is yet to be defined upon solving Dyson– Schwinger equations from comparing the obtained coupling $\alpha_{DSE}(z)$ to the known values of $\alpha_{PDG}(p^2)$ at point M:

$$\alpha_{DSE}(\ln(M^2/\mu^2)) = \alpha_{PDG}(M^2).$$
 (19)

The coupling constant $g^2/4\pi \equiv \alpha$ is expressed in terms of G, F solely, as vertex is finite in Landau gauge (at one-loop level)

$$\alpha_{\rm DSE}(\ln(p^2)) = \alpha_{\rm DSE}(\sigma)F(p^2)G^2(p^2).$$
 (20)

In our case, we shall use varying scale fixing point M so that we can prove that our results are independent of scale fixing point choice within the error margin of our procedure.

The kernels M_0, K_0, Q_0 are known in literature, but for self-containedness of the paper we show them here:

$$K_0(x, y, \theta) = \frac{y^2 \sin^4(\theta)}{\left(-2\cos(\theta)\sqrt{xy} + x + y\right)^2},$$

$$M_0(x, y, \theta) = -\frac{y^2 \sin^4(\theta)}{3x\left(-2\cos(\theta)\sqrt{xy} + x + y\right)},$$
(21)

$$Q_{0}(x, y, \theta) = -\frac{1}{12x \left(-2\cos(\theta)\sqrt{xy} + x + y\right)^{2}} \times \left\{y\sin^{2}(\theta) \left[2\cos(2\theta) \left(6x^{2} + 31xy + 6y^{2}\right) - -12x\cos(3\theta)\sqrt{xy} + xy\cos(4\theta) - 48\cos(\theta)\sqrt{xy}(x + y) - -12y\cos(3\theta)\sqrt{xy} + 3x^{2} + 27xy + 3y^{2}\right]\right\}.$$
(22)

For convenience, variables $x = p^2$, $y = q^2$ are introduced; variable θ is defined via $(p-q)^2 = x + y - 2\sqrt{xy}\cos\theta$.

To solve Dyson–Schwinger equations we use the Ansatz [13]:

$$F(z) = \begin{cases} \exp\left(\sum_{i}^{\bar{n}} a_{i}T_{i}(z)\right), z \in (\ln \epsilon, \ln \bar{\mu}^{2}), \\ F(\bar{\mu})\left(1 + \omega \log \frac{p^{2}}{\bar{\mu}^{2}}\right)^{\gamma}, z > \ln \bar{\mu}^{2}, \\ Az^{2\kappa}, z < \ln \epsilon, \end{cases}$$

$$G(z) = \begin{cases} \exp\left(\sum_{i}^{\bar{n}} b_{i}T_{i}(z)\right), z \in (\ln \epsilon, \ln \bar{\mu}^{2}), \\ G(\sigma)\left(1 + \omega \ln \frac{p^{2}}{\bar{\mu}^{2}}\right)^{\delta}, z > \ln \bar{\mu}^{2}, \\ Bz^{-\kappa}, z < \epsilon. \end{cases}$$

$$(23)$$

Here T_i are Tschebyschev polynomials, a_i, b_i are unknown coefficients yet to be determined from the numerical solution, \bar{n} is the number of polynomials used (mostly $\bar{n} = 30$ has been used here, allowing precision of 10^{-10} for coefficients), $\delta = -9/44$, $\gamma = -1 - 2\delta$, $\omega = 11N_c\alpha(\sigma)/(12\pi)$. The IR scaling κ is chosen to be the standard

$$\kappa = 0.59$$

for the case of Brown–Pennington truncation with $\zeta = 1$ [15], which is our case (ζ already set to its number value everywhere). Following [5], we employ renormalization constant Z_1 redefinition, so that no momentum dependence could possibly enter it, that is

$$\mathcal{Z}_1 = \frac{G(y)^{(1-a/\delta-2a)}}{F(y)^{(1+a)}} \frac{G(y)^{(1-b/\delta-2b)}}{F(y)^{(1+b)}}.$$
 (24)

Again, following [5] we choose

$$a = b = 3\delta, \tag{25}$$

which minimizes its momentum dependence. Renormalization constant \mathcal{Z}_1 refers to the piece with ghost loop in vacuum polarization. The equations are solved by using Newton's method, very clearly described for this particular application by Bloch [14]. The results of the solution are propagator formfactors F, G, shown in Fig. (3), the IR behaviour of the propagators corresponds to the standard ghost enhancement and gluon suppression.

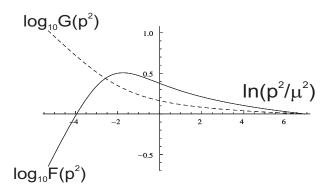


FIG. 3: Ghost (dashed line) and gluon (solid line) propagator formfactors obtained in DSE in Landau gauge.

The coupling α obtained from DSE Eq. (20) is shown in Fig. (4). We compare it to the standard coupling from Particle Data Group [16], and note that the both coincide very well in the UV. We also note here that the IR fixed point seen in the Figure is

$$\alpha(0) \approx 2.9$$

for $N_c = 3$, which is consistent with the up-to-date Dyson–Schwinger results reported by other groups [4, 5].

IV. SOLVING ESSZ EQUATION

We have to find the lowest eigenvalue of a Schrödinger equation Eq. (9)

$$\left(-\frac{1}{2}\frac{d^2}{dx^2} + U(x;L)\right)\psi(x) = \mathcal{E}\psi(x)$$
(26)

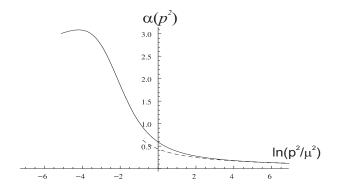


FIG. 4: Running coupling from Dyson–Schwinger equations: our solution of DSE (solid line), and standard PDG coupling (dashed).

where the auxiliary potential U(x) is related by an linear integral transform to gluon form-factor as

$$U(x) = -\frac{2\pi\alpha N_c}{(1+x^2)^2} \frac{1}{(2\pi)^2} \int \frac{du}{u} \times \left(uJ_1(u) - (1-3x^2)J_2(u) \right) F\left(\ln\left(\frac{u^2}{L^2\mu^2(1+x^2)}\right) \right),$$
(27)

where μ is defined at point M as given in (19), M varying from 1 to 10 GeV, u is dummy scalar dimensionless integration variable. The coupling α , in the sense of DSE approach, is taken here at the scale of $\frac{2\pi}{L}$, rather than bare. We solve the Schrödinger equation with shooting method and find its ground state. Special care is taken to make sure this state is not degenerate. As a result we get the QCD potential $V(L) = -\frac{2\sqrt{2|\mathcal{E}|}}{L}$. The potential is defined up to additive constant, so we shift it to provide convenient comparison to existent results. It is shown in Fig. (5) below, and is compared with lattice results by Gubarev et al. [17] and Necco [18]. Linear IR behaviour of the potential can be clearly seen from Figure. We fit the potential by the standard expression

$$V(L) = -\frac{4}{3}\frac{\alpha_0}{L} + c_0 + \sigma L.$$
 (28)

Dependence on string tension σ on the scale fixing point choice is shown in Fig. (6). We see that the variance of σ does not exceed that of different lattice results, shown in the table (I). The error we quote arises from an average of results obtained at different scale fixing points. This yields $\alpha_0 = 0.24$ and $\sigma = 1.07 \pm 0.1$.

The key result, the linear confining potential comes as a surprise. It invites the question, how great are the corrections coming from three-point vertex? One actually shouldn't have thought that QCD can be described with ESSZ partial summation structure. Considering the vertex, the auxillary potential is then modified:

$$U(x) = U^{(1)}(x) + 4\pi\alpha N_c U^{(2)}(x), \qquad (29)$$

TABLE I: Comparison of string tension from different sources

Author	Year	$\sigma, {\rm GeV/fm}$
Bali et al. [19]	2000	1.27
LJ	2003	
Gubarev et al. [17]	2007	0.978
	2009	
Present work	2009	1.07 ± 0.1

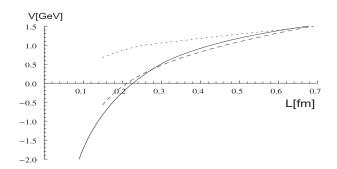


FIG. 5: Potential as function of distance, solid line – our result, dashed line – result by Necco, 2003 [18], dotted line – result by Gubarev et al. 2007 [17].

where $U^{(2)}(x)$ comes, in the leading $1/N_c$ order, from the Wilson loop diagram shown in Fig. (7).

Calculating the diagram in Landau gauge with rules as defined in [12] we obtain:

$$U^{(2)}(t_1, t_2) = \int d^4 y \int_0^1 dt_3 \frac{1}{(y - x_1)^2 (y - x_2)^2 (y - x_3)^2} \times \left[(u_1 u_2) (u_3 y) \left(\frac{1}{(y - x_1)^2} - \frac{1}{(y - x_2)^2} \right) + \text{cyclic permut.} \right]$$
(30)

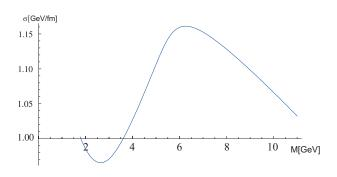


FIG. 6: Dependence of string tension σ on scale fixing point M.

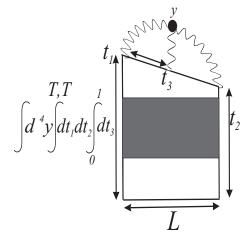


FIG. 7: Terms in ESSZ equations generating two-loop correction to the auxiliary potential $U^{(2)}(x)$.

with

$$\begin{cases}
 x_1 = (-L/2, t_1, 0, 0) \\
 x_2 = (L/2, t_2, 0, 0) \\
 x_3 = (-L/2 + Lt_3, t_1 + t_3(t_2 - t_1), 0, 0) \\
 u_1 = (0, 1, 0, 0) \\
 u_2 = (0, 1, 0, 0) \\
 u_3 = (L, t_2 - t_1, 0, 0)
\end{cases}$$
(31)

Numerical evaluation of this integral shows that within the whole range of values of t_1, t_2 with which we work, $U^{(2)}(t_1, t_2) = U^{(2)}(t_1 - t_2) \equiv U^{(2)}(x)$. This makes separation of variables still possible and provides an extra test for reasonability of our model. Numerical values of $U^{(2)}(x)$ are such that $U^{(2)}(x)/U^{(1)}(x) \approx 10^{-3}$, which makes its contribution to auxillary potential ground state negligible. This allows us to justify validity of ESSZ equation application in the non-SUSY case: vertex correction is present but numerically suppressed.

V. DISCUSSION AND CONCLUSION

ESSZ approach to SUSY Wilson loops has worked very well in [2, 3]. The reason for that is absence of NLO corrections in the maximally supersymmetric theory. At small coupling their result has restored the perturbatively known IR singularity structure. Moreover, the calculation originally performed in the small coupling limit, could be continued into large coupling limit. At large coupling the solution to ESSZ equation reproduces almost exactly the gravity dual result [22, 23, 24] (up to an overall numerical factor very close to unity). Actually this result, though in a different theory, has been a guide for our QCD treatment: as we are dealing with the IR strongly coupled theory, we are certainly out of order of applicability of any perturbative treatment, and even summation of diagrams would be suspicious. The reason why the ESSZ equation has never been applied to non-SUSY contents is obvious. It is clear from [2, 3] that when a perturbative propagator input is being used only a non-confining Wilson loop, with a Coulomb-type potential may be obtained. This follows from the fact that dependence on Wilson loop spatial size L may be scaled out of the ESSZ equation, so that any potentials one gets from it are Coulombic, varying from each other by coupling rather than distance dependence. Thus such a result would have been a priori useless in understanding anything about strong coupling IR regime of gauge theory, where confinement governs the dynamics. This maybe the reason why summation à la ESSZ has not before been employed in pure Yang-Mills theory.

On the other hand, reaching to confinement alone using the DSE solutions remains a challenge so far. The main reason for that is the renowned theorem by West [21], stating that confinement is provided by a very IR-singular propagator $D(q^2) \sim 1/q^4$. We know however that gluon propagator is regular in the IR in the DSE approach. Therefore a direct perturbative calculation of Wilson loop with a Dyson–Schwinger propagator yields no confinement whatsoever. Only quark-gluon vertex functions [7, 8, 9] coming from DSE can render something looking like confinement, which is then related to the singular behaviour of the quark-gluon vertex in the IR.

This could be one of the possible ways to approach within the DSE the confinement problem, however, it requires a violation of Ward identities in the IR by using two different couplings in quark and in gluon sector, quark coupling being singular, gluon one being regular. Rather than to involve three-particle functions, we apply ESSZ summation with DSE solutions which are possessing intrinsic scale, distance L is no more possible to scale out of ESSZ Bethe-Salpeter equations. Thus the resulting Wilson potential is no more necessarily being Coulombic.

The reliability of our result may be questioned in what concerns the DSE input. The first issue is the truncation of the DSE system we solve to only two-point functions. The truncation is justified by using Landau gauge, in which ghost-gluon vertex does not acquire one-loop corrections. True, three-point gluon and quark-gluon functions are important *per se* for bound states [25]; however, it has been proved that they don't change ghost dominance property [6]. In this sense, vertex functions are unimportant for our particular context.

The other question is whether Green function obtained from DSE are physically relevant. We note that it is rather medium-energy range that provides the most important contribution into the auxillary potential U(x; L)rather than the perhaps more model dependent IR piece. It has been shown in a number of papers, see e.g. [26], that the key DSE result, ghost singularity, is not really observed on lattice, and the gluon propagator is not necessarily zero. This issue has yet to be understood and resolved. We speculate here \dot{a} propos that a nonperturbative summation a la ESSZ could improve significantly the properties of a correlator of gluon strengths with Wilson lines

$$\mathcal{F}(x) = \langle \operatorname{tr} F_{\mu\nu}(x) U(C) F^{\mu\nu}(0) U^+(C) \rangle \qquad (32)$$

U(C) being a phase factor

$$U(C) = \operatorname{Pexp}\left\{ig \int_{C} A_{\mu} dx^{\mu}\right\},\tag{33}$$

which differs from Wilson loop since the path is connecting the arguments in Eq. (32) i.e. points x and 0. Eq. (32)hade recently been of great interest [27] as it represents an important vacuum property. As far as we know, a Bethe–Salpeter equation for this kind of correlator has not been developed yet. We attempted to evaluate it perturbatively [28]. The present effort arose from this earlier one but should have actually anteceded it, for then a framework for ESSZ summation may have been closer or even in hand.

A hypothesis should be considered that using a relevant component of the non-perturbative input from Dyson–Schwinger equations one may be able to obtain a self-consistent picture of the QCD vacuum with all higher correlation functions, colour confinement and condensates, which is supported at the simplest LO level by the presented calculation.

To conclude, combining Dyson–Schwinger summation for gluon and ghost propagators with the Ericson– Semenoff–Szabo–Zarembo summation (truncation) for Wilson loop, we have obtained the string tension and have further demonstrated that its value is nearly not dependent on the selection of the DSE scale fixing point, thus establishing the internal consistency of this novel description of confinement. The string tension determined by our method for the pure SU(3) gauge theory is $\sigma = 1.07 \pm 0.1$. The UV Couloumb behaviour is governed by $\alpha_0 \approx 0.24$.

One can actually be quite amazed that our method has worked so well in QCD, without supersymmetry, thus with vertices non-compensated. One can speculate that the two truncated summations are complementary, ESSZ taking care of ladders and DSE taking care of rainbows in the vertices. Among interesting further steps in the development of this framework we recognize the formulation and evaluation of a similar ESSZ equation or a correlator of two gluons, having in mind its application to gluon non-local condensate Eq. (32). Another, perhaps more challenging further development could be to solve ESSZ and DSE jointly, without the separation into partial systems.

Acknowledgments

We thank Prof. Dr. D. Habs for hospitality at the Physics Department at LMU Garching. One of us (A.Z.) thanks K.Zarembo for useful correspondence. This work was supported by the DFG Cluster of Excellence MAP (Munich Centre of Advanced Photonics), by RFBR Grant 07-01-00526, and by a grant from the U.S. Department of Energy DE-FG02-04ER4131.

- [1] K. G. Wilson, Phys. Rev. D 10, 2445 (1974).
- [2] J. K. Erickson, G. W. Semenoff, R. J. Szabo and K. Zarembo, Phys. Rev. D 61, 105006 (2000) [arXiv:hep-th/9911088].
- [3] J. K. Erickson, G. W. Semenoff and K. Zarembo, Nucl. Phys. B 582, 155 (2000) [arXiv:hep-th/0003055].
- [4] M. Q. Huber, R. Alkofer, C. S. Fischer and K. Schwenzer, Phys. Lett. B 659, 434 (2008) [arXiv:0705.3809 [hep-ph]].
- [5] R. Alkofer, C. S. Fischer, M. Q. Huber, F. J. Llanes-Estrada and K. Schwenzer, arXiv:0812.2896 [hep-ph].
- [6] R. Alkofer, M. Q. Huber and K. Schwenzer, arXiv:0812.4045 [hep-ph].
- [7] R. Alkofer, C. S. Fischer, F. J. Llanes-Estrada and K. Schwenzer, Annals Phys. **324**, 106 (2009) [arXiv:0804.3042 [hep-ph]].
- [8] R. Alkofer, C. S. Fischer, F. J. Llanes-Estrada and K. Schwenzer, PoS LAT2007, 286 (2007) [arXiv:0710.1154 [hep-ph]].
- [9] R. Alkofer, C. S. Fischer, F. J. Llanes-Estrada and K. Schwenzer, Int. J. Mod. Phys. E 16, 2720 (2007) [arXiv:0705.4402 [hep-ph]].
- [10] R. Alkofer, M. Q. Huber and K. Schwenzer, arXiv:0801.2762 [hep-th].
- [11] Y. M. Makeenko, Surveys High Energ. Phys. 10, 1 (1997).
- [12] R. A. Brandt, F. Neri and M. a. Sato, Phys. Rev. D 24, 879 (1981).
- [13] C. S. Fischer, R. Alkofer and H. Reinhardt, Phys. Rev. D 65, 094008 (2002) [arXiv:hep-ph/0202195].
- [14] J. C. R. Bloch, Few Body Syst. 33, 111 (2003) [arXiv:hep-ph/0303125].

- [15] N. Brown and M. R. Pennington, Phys. Rev. D 38, 2266 (1988).
- [16] C. Amsler *et al.* [Particle Data Group], Phys. Lett. B 667, 1 (2008).
- [17] P. Y. Boyko, F. V. Gubarev and S. M. Morozov, PoS LAT2007, 307 (2007) [arXiv:0712.0656 [hep-lat]].
- [18] S. Necco, arXiv:hep-lat/0306005.
- [19] G. S. Bali *et al.* [TXL Collaboration and T(X)L Collaboration], Phys. Rev. D **62**, 054503 (2000) [arXiv:hep-lat/0003012].
- [20] A. Laschka, N. Kaiser and W. Weise, arXiv:0901.2260 [hep-ph].
- [21] G. B. West, Phys. Lett. B **115**, 468 (1982).
- [22] J. M. Maldacena, Phys. Rev. Lett. 80, 4859 (1998) [arXiv:hep-th/9803002].
- [23] S. J. Rey and J. T. Yee, Eur. Phys. J. C 22, 379 (2001) [arXiv:hep-th/9803001].
- [24] A. Brandhuber, N. Itzhaki, J. Sonnenschein and S. Yankielowicz, JHEP 9806, 001 (1998) [arXiv:hep-th/9803263].
- [25] A. Cucchieri, A. Maas and T. Mendes, Phys. Rev. D 77, 094510 (2008) [arXiv:0803.1798 [hep-lat]].
- [26] A. Sternbeck, L. von Smekal, D. B. Leinweber and A. G. Williams, PoS LAT2007, 340 (2007) [arXiv:0710.1982 [hep-lat]].
- [27] A. Di Giacomo, E. Meggiolaro, Yu. A. Simonov and A. I. Veselov, Phys. Atom. Nucl. **70** (2007) 908 [arXiv:hep-ph/0512125].
- [28] A. V. Zayakin and J. Rafelski, arXiv:0812.3616 [hep-ph].