ADONIS high contrast infrared imaging of Sirius-B.

J.M. Bonnet-Bidaud^{1,2} and E. Pantin^{1,2}

- ¹ CEA, Irfu, Service d'Astrophysique, Centre de Saclay, 91191 Gif-sur-Yvette, France. (e-mail: bonnetbidaud@cea.fr)
- ² Laboratoire AIM, CEA-CNRS-Université Denis Diderot, Paris, France

Received; accepted

ABSTRACT

Context. Sirius is the brightest star in the sky and a strong source of diffuse light for modern telescopes so that the immediate surroundings of the star are still poorly known.

Aims. We study the close surroundings of the star (2 to 25") by means of adaptive optics and coronographic device in the near-infrared, using the ESO/ADONIS system.

Methods. The resulting high contrast images in the JHKs bands have a resolution of $\sim 0.2''$ and limiting apparent magnitude ranging from $m_K = 9.5$ at 3" from Sirius-A to $m_K = 13.1$ at 10". These are the first and deepest images of the Sirius system in this infrared range.

Results. From these observations, accurate infrared photometry of the Sirius-B white dwarf companion is obtained. The JH magnitudes of Sirius-B are found to agree with expectations for a DA white dwarf of temperature (T=25000K) and gravity ($\log g=8.5$), consistent with the characteristics determined from optical observations. However, a small, significant excess is measurable for the K band, similar to that detected for "dusty" isolated white dwarfs harbouring suspected planetary debris. The possible existence of such circumstellar material around Sirius-B has still to be confirmed by further observations.

These deep images allow us to search for small but yet undetected companions to Sirius. Apart from Sirius-B, no other source is detected within the total 25" field. A comparison of the flux expected from the faintest known brown dwarfs at the distance of Sirius demonstrates that the above limiting magnitudes correspond to a star of spectral type later than T5 at 5" and T7 at 10". Using theoretical spectra of brown dwarfs and planet-size objects, we also show that the end of the brown dwarf sequence is reached in the outer part of the image. The minimum detectable mass is around $10 \, M_{Jup}$ inside the planetary limit, indicating that an extrasolar planet at a projected distance of $\sim 25 \, AU$ from Sirius would have been detected.

Key words. stars:binaries:visual – stars:individual:Sirius – stars:white dwarf, brown dwarfs

1. Introduction

Although Sirius is the brightest star in the sky, it is by no means an easy target for modern astronomy. Its extreme brightness $(m_{\nu}=-1.46)$ in fact presents significant problems for both observations and precise photometric in the immediate surroundings of the star.

Sirius is known to be a binary system since the prediction of a companion by Bessel in 1844 and subsequent observation by Alvan Clark in 1862 of Sirius-B which worked out to be the closest white dwarf (see Wesemael & Fontaine 1982). The system was also proposed to be triple because a visual companion was reported consistently around 1930 (see Baize 1931) and persistent periodic (~ 6yr) residuals were also noticed in the A-B binary orbit (Volet 1932; Benest & Duvent 1995). The existence of an interacting third star in an eccentric orbit was also proposed to explain the apparent historical change in color of Sirius (Gry & Bonnet-Bidaud 1990; Bonnet-Bidaud & Gry

1991).

Over many years, Sirius-B was monitored extensively in the optical (Gatewood & Gatewood 1978), although the stellar field around Sirius was virtually unknown till recently. Due to the high diffuse background produced by the bright Sirius-A, long exposures such as those of the Palomar plates generate a large $\sim 1^\circ$ overexposed spot at the star position. The first catalogue of stars in a (2.5x4)′ field around Sirius was provided in an effort to isolate possible companion candidates (Bonnet-Bidaud & Gry 1991; Bonnet-Bidaud, Colas & Lecacheux 2000). It enabled the identification of an unrelated $m_g{\simeq}12$ background star that was in close (\sim 7") conjunction with Sirius during the years around 1930, due to its high proper motion. This conjunction most likely explains the spurious companion reported at that time.

Modern techniques for data from space and ground-based observatories have allowed considerable progress to be achieved in the search and study of faint companions around bright stars. Schoeder et al. (2000) imaged Sirius-A at 1.02 μ m, with the Hubble Space Telescope (HST) Planetary Camera

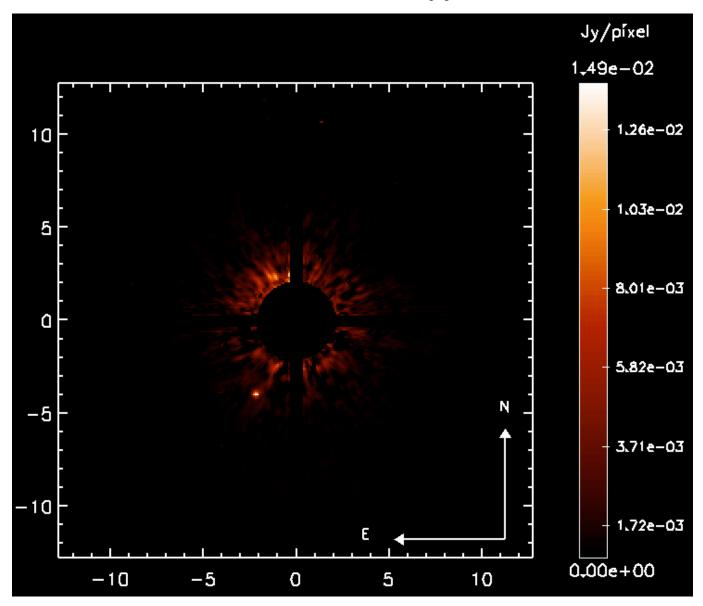


Fig. 1. ADONIS Ks-band image of the white dwarf companion of Sirius. The pixel scale is 0.1"/pixel, the total field is 25.6x25.6" and the linear flux scale is given to the right. The Sirius star is centered under a 3.9" diameter coronographic mask and an additive numerical mask has been added to provide a clearer display. The white dwarf companion, Sirius-B, is clearly seen in the lower-left quadrant at a separation of 5.0".

and provided first constraints within 17" of the star. Kuchner & Brown (2000) using the HST-NICMOS camera in coronographic mode covered the central 3.5" at a similar 1.10 μ m wavelength in a search of exozodiacal dust around Sirius-A. The HST-STIS spectrograph was also used to measure accurate UBVRI magnitudes of Sirius-B from its visual spectrum (Barstow et al. 2005).

Since these observations, ground-based coronographs using adaptive optics in the near infrared have emerged as a powerful new tool in searching for faint companions to nearby stars. We present the first JHK infrared images of a 25" field around Sirius-A acquired using such a device. The high constrast images allow the precise determination of Sirius-B infrared colors and provide the strongest constraints in the region 3-10 arcsec-

onds from Sirius-A of the existence of a small companion in the Sirius system, down to a planetary size.

2. Observations

Sirius was observed during two epochs from 2000 January, 14 to 16 and 2001 January, 13, using the SHARP II+ camera coupled with the adaptive optics system ADONIS, and mounted onto the ESO 3.6m telescope at La Silla, Chile (Rousset & Beuzit 1999). A pre-focal optics coronograph (Beuzit et al. 1997) was used to reject the direct starlight of Sirius-A and increase the integration time in each elementary exposure. Because of the high brightness of Sirius-A, we had to use a large mask (diameter of 3.92"). The SHARP camera was used with a pixel scale of 100 mas to increase the sensitivity to point-

like faint companion and provide a total (25.6x25.6)" field of view. J (1.25 μ m), H (1.64 μ m), and Ks (2.15 μ m) large band exposures were obtained. The seeing was quite stable during these observations at $\sim 1''$ on average (on a timescale of 1 night), but could reach a value of 1.7" for H band data of January 2000. We spent a total observing time of 300 s in J band, 410 s in H band and 800 s in the Ks band. The Point Spread Function (PSF) was monitored frequently by interlaced observations of two reference stars, 2 Cma (B1 II/III, m_v=1.98) and γ Cma (B8 II, m_V =4.097). For selecting suitable reference stars and minimizing the PSF diffferences, three criteria were considered in order of importance: the distance on the sky to the target, the brightness match at the wavefront analysis wavelength (0.6 μ m), and the spectral type match. The two reference stars are the most effective compromise and cover both the brightness and spectral type range. These reference stars were used later in the reduction process to subtract the wings of the stellar PSF, and increase the sensitivity to a faint companion. Typical FWHM of the PSF were 0.2" in J band and 0.3" in H and Ks bands. Observations of empty fields were also performed to estimate and remove the background flux, which can be significant in K band observations. The reference stars HR 3018 and HD 19904 were used for photometric calibration.

3. Reduction procedure

First, standard reduction techniques (including bias subtraction and flat-field correction) were applied to the data. For each filter, we obtained a set of Sirius observations and corresponding PSFs. In spite of the use of a coronograph mask, the image surface brightness was still dominated by the stellar emission at any distance from the star. To search for faint companions, we had to subtract numerically the starlight wings. The approximate subtraction of a scaled PSF to Sirius images provides inaccurate results because of slight shifts (up to 1 pixel) in position on the array between the reference star and the object, uncertainties in the fluxes (given by the literature), and a residual background (ADONIS bench emission, different airmasses). We developed a specific method to achieve an optimum subtraction.

3.1. Subtraction of the PSF

For a pair of Sirius image (Obj) and corresponding PSF (Psf), we attempt to estimate automatically three parameters: a shift $(\delta x, \delta y)$ between the two images, a scaling factor R, and a residual background Bg. These parameters are estimated by minimizing the following error functional:

$$J = J_{\chi^2} + \alpha_{neg}J_{neg} + \alpha_{bal}J_{bal} \tag{1}$$

where

$$J_{\chi^2} = \sum_{\text{subframe}} |\text{Obj} - S(\text{Psf}/R, \delta x, \delta y) - Bg|$$
 (2)

where

$$J_{neg} = \sum_{\text{negative pixels}} |\text{Obj} - S(\text{Psf}/R, \delta x, \delta y) - Bg|$$
 (3)

and

Table 1. JHK Photometry of Sirius-B

Band	Jan. 2000	Jan. 2001	Mean	Abs. Mag.(*)
$J(1.215\mu m)$	$9.11^{+0.08}_{-0.06}$	$9.17^{+0.16}_{-0.13}$	$9.14^{+0.12}_{-0.09}$	$12.03^{+0.12}_{-0.09}$
H (1.654 μ m)	$9.34^{+0.36}_{-0.24}$	$9.02^{+0.14}_{-0.09}$	$9.17^{+0.23}_{-0.16}$	$12.06^{+0.23}_{-0.16}$
$K_s (2.157 \mu m)$	$9.12^{+0.29}_{-0.23}$	$8.91^{+0.09}_{-0.07}$	$9.01^{+0.18}_{-0.14}$	$11.90^{+0.18}_{-0.14}$

(*) using the Hipparcos parallax π =0.3791 "

$$J_{bal} = \sqrt{\sum_{i} \sum_{i} (\text{med}(\text{quad}_{i}) - \text{med}(\text{quad}_{j}))^{2}}$$
 (4)

(5)

where $[quad_i]$ designates one of the 4 square quadrants around the star, the [S] function represents the image shift, and [med] function is the median estimator. The sum of the χ^2 term is performed over a subframe located in a region of the images close to the star (typically between circles of 25 and 50 pixels in radii), from which unreliable pixel values are excluded (bad pixels, pixels belonging to areas contaminated by diffracted light from the coronograph support/telescope spider). The J_{ν^2} expresses the fidelity of the shifted/rescaled PSF to the object image, the J_{neg} prevents overestimation of the ratio (R) parameter that would produce a large, centered zone of negative pixels in the PSF subtracted result, while, J_{bal} prevents non uniformities in the four quadrants, which are particularly high when the shift parameters are estimated incorrectly. We note that the central part of the images is not saturated and that bad pixels and the centermost region (where the coronographic mask is located) are excluded from the computation of the median value. α_{neg} and α_{bal} are two weight parameters with optimal values determined experimentally as 1.0 and 2.0 respectively, so that the χ^2 minimum value is of the order of the number of pixels.

The functional minimum is found using a zeroth-order minimization algorithm called "simplex" (Press 1993). The method was first verified using simulated data whose input parameters (shifts, scaling factor) were recovered with an accuracy of higher than 5 %.

To evaluate the errors in the subtraction process and test the stability of the PSF, the same subtraction process was applied using the two calibration stars. Figure 1 shows the resulting subtracted image in the Ks filter. Residuals level can be seen from random structures around the coronographic mask. A point-like object can be seen easily in this subtracted high contrast image. This is the first direct image of the white dwarf companion of Sirius (pinpointed by the arrow) in this energy range. The image has a sharper contrast than a comparable one produced using the WFPC2 camera on the HST telescope (Barstow et al. 2005), although the A-B magnitude difference does not differ significantly between the optical and infrared.

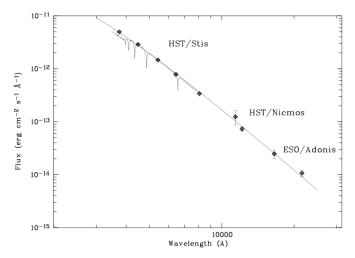


Fig. 2. Sirius-B energy distribution from optical to infrared. Monochromatic fluxes (black dots) are from UBVRI (HST-STIS), 1.104 μ m (HST-NICMOS) and JHKs magnitudes (this work). Also shown in the optical is the best Koester theoretical model (see text). The full line corresponds to a pure blackbody at a T=25 190K temperature. See text for a more detailed comparison to theoretical models in the infrared.

4. Infrared photometry of Sirius-B

In spite of the high image quality, the photometric measurements for the companion observed in Fig. 1 is difficult. To obtain accurate photometric measurements, special care must be taken to remove systematic effects due to light contamination. The high level of surrounding residuals prevents the use of standard photometric estimation methods such as encircled energy summation. After assessing many methods using simulated data, the most accurate one proved to be a method based on PSF fitting of the source. It is unaffected by the surrounding residual structures produced by the PSF subtraction, and depends weakly on uncertainties when estimating the background in the image. The photometric measurements of the WD are given in Table 1 for the two epochs. The uncertainties given in this table were estimated by combining the actual surrounding residual uncertainties and the results of simulations based on Monte Carlo trial processes. Fluxes were converted into magnitudes using the filter responses and zero-points defined by Tokunaga (2000) in the MKO system, which do not differ significantly from the calibration given by Cohen et al. (2003b). The last column of Table 1 provides the average absolute magnitudes computed using the parallax distance determined by the Hipparcos satellite (ESA 1997). These are the first accurate JHK magnitudes for Sirius-B, which can be compared to theoretical expectations.

The optical photometry as well as the temperature and gravity of the white dwarf (logT= 25 190K, logg=8.556) were determined accurately using HST Balmer lines spectroscopy (Barstow et al. 2005). Figure 2 shows the measured energy distribution of Sirius-B from optical to infrared, compared to the flux distribution from a pure blackbody at T=25 190K, scaled to the optical flux at 5500Å. Also shown in the optical range is the synthetic WD spectrum interpolated in tem-

perature and gravity from a grid of WD models with LTE atmospheres (Finley et al. (1997), Koester (2000) private communication). UBVRI fluxes were converted to the magnitude system of Cohen et al. (2003a). The flux measured at 1.104 μ m from HST-NICMOS observations (Kuchner & Brown 2000) is also shown. The JHKs infrared fluxes are already in remarkable agreement with this simple black body extrapolation.

In the infrared range, comparison to more detailed synthetic colors of DA white dwarfs was performed by interpolating the grid of synthetic photometry provided by Holberg & Bergeron (2006) on the basis of LTE model atmospheres. In these new models, JHKs magnitudes are computed in the filters and magnitude scale of Cohen et al. (2003b), which are equivalent to our measurements. Considering the remaining uncertainities in the WD mass and radius (Barstow et al. 2005), the model magnitudes for a pure H atmosphere white dwarf at the Sirius-B temperature and gravity were scaled to the V absolute magnitude ($M_v=11.422$). The theoretical predictions for the Sirius white dwarf magnitudes are then $M_J=12.033$, $M_H=12.120$, and M_{Ks} =12.213 which yield "observed-theoretical" magnitude differences of $0.001^{+0.12}_{-0.09}$, $-0.058^{+0.23}_{-0.16}$, and $-0.309^{+0.18}_{-0.14}$, respectively in the JHKs bands. The error bars were computed here not from an "assumed" normal distribution but from the true distribution of residuals amplitudes, derived from the image statistics in the related region. They correspond to an exclusion of a false excess detection at a 99,64% confidence level. Whereas the J and H magnitudes reproduces accurately the predicted values, the K magnitude has a small but significant excess of ~ 0.3 magnitude (see Figure 2). Interestingly, a similarly small K excess was also recently measured for selected cool (T \leq 12 000K), isolated white dwarfs for which an overall excess of flux at wavelength longer than 2m with characteristics consistent with circumstellar dust or debris is found (von Hippel et al. 2007). In a Spitzer mid-infrared survey of 124 white dwarfs, four "dusty" white dwarfs were found with dusty environment that may represent the remains of planetary systems (Reach et al. 2005) and a metal-rich gas disk was discovered around a hotter (T=22 500K) WD, possibly associated with planetary debris material (Gaensicke et al. 2008). It is therefore possible that the small departure observed in the K band indicates a similar circumstellar material around Sirius-B.

5. Looking for a third star

The high contrast images obtained here in the near infrared are useful for constraining the existence of a possible small mass companion in the Sirius system. No point-source other than Sirius-B can be detected in the field, down to a certain limiting sensitivity that depends on the filter used. We estimate our limiting magnitudes in each filter (J,H,Ks) by simulating a point source hidden in the residuals of the PSF subtracted image. The minimum detectable magnitude in the different regions of the image was computed by evaluating the standard deviation and cumulative probability of the residuals in each sector. The detection limit was set from the true probability to correspond to a significance $P \geq 0.9$, which in our case corresponds to a 10

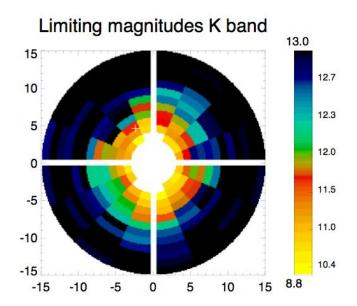


Fig. 3. Azimutal variation of the limiting magnitudes in the K_s band image for a point source in a 15" field around Sirius (scale in arcsec). The vertical right color scale gives the range of limiting apparent magnitude for the different sectors.

 σ limit for the peak intensity detection and a 500 σ limit for a PSF integrated intensity.

Figure 3 shows the results for the K_s image. Significant azimuthal variations of up to ~ 1 mag. are present in the image with variations decreasing toward the outer part of the image as the level of PSF subtraction residuals decreases with the distance to Sirius. Typical limiting sensitivities as a function of distance to Sirius were derived by azimuthally averaging the residual levels of the PSF subtracted image and are shown in Figure 4 for the different filters. The most robust constraints are obtained for the J and K_s filters. For the filter K_s, the upper limits range in absolute magnitude from $M_{Ks} \sim 12.4$ at 3" of Sirius-A to $M_{Ks} \sim 16.0$ at 10". At these levels, M dwarfs are already excluded. Using an extrapolation of the empirical mass-luminosity relations estimated by Delfosse et al. (2000), $M_{Ks} \ge 10$ as in Figure 4 corresponds to a mass $M \le 0.08$ M⊙. These magnitudes are only comparable with those observed for the faintest dwarfs known. In the last ten years, hundreds of L and T dwarfs have been discovered. We used the catalog of 71 L and T dwarfs of Knapp et al. (2004), in which 45 have known distance and therefore absolute K magnitudes (see their table 8). Figure 5 shows this selected observed sample with our magnitude upper limits at the different distances from Sirius-A. Using the polynomial fit of Knapp et al. (2004, table 12), the upper limits at 5" and 10" correspond to spectral types later than T4.8 and T7.0, respectively. There is no simple mass-luminosity relation for L and T dwarfs since many parameters (gravity, age, metallicity,..) are involved (see Burrows et al. 2006) but a approximate estimation can be obtained from distributions computed from various models (Burgasser 2004). The upper limit at 10" corresponds to a companion mass in the range $M=(0.042-0.052) M\odot \text{ or } (44-54)$ M_{Jup} , down to the brown dwarf range and close to planetary

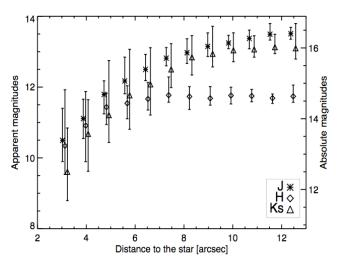


Fig. 4. Plot of the limiting sensitivities in magnitudes as a function of the angular separation to the star in the three nearinfrared bands (crosses: J, open lozenges: H, open triangles: K_s). Points are slightly shifted horizontally for clarity. Note that the vertical lines are not statistical error bars but mark the minimum/maximum range of azimuthal variations at a given radius. The right scale gives the absolute magnitude at the Sirius distance.

Table 2. Limiting Ks magnitudes and masses around Sirius

Separation	3"	5"	10"
Distance (AU)	7.9	13.2	26.4
$m_{Ks}(obs)$	9.5	11.2	13.1
$M_{Ks}(obs)$	12.4	14.1	16.0
Models*			
M_{Ks} (models)	13.1	14.3	16.6
Mass (M_{Jup})	30	20	10

^(*) Burrows et al. (2006) models

limits. Independent estimations can also be obtained using theoretical L-T dwarfs models. We used published spectral models for brown dwarf (Burrows et al. 2006) and planetary (Burrows et al. 2003) masses to compute the expected infrared magnitudes. We selected the models with solar abundances and an age of 250 Myr appropriate for Sirius (Liebert et al. 2003) and derived the temperature and gravity corresponding to a given mass, using the Burrows Brown Dwarf and Extra-Solar Giant Planet Calculator. The corresponding theoretical spectra were then convolved with the filter response to compute the magnitudes. Table 2 gives the closest masses compatible with the observed upper limit at different projected distances from Sirius. From our K-image, a third star with a mass $\sim 30 M_{Jup}$ could be detected close to Sirius (~ 8 AU), while a miminum mass of $\sim 10 \text{ M}_{Jup}$ is reached at a distance of $\sim 26 \text{ AU}$. This final limit indicates that an extrasolar planet around Sirius at a distance comparable to the Sun-Neptune distance would have been detected. These are the best constraints in a (4-25") region around Sirius-A. From the published HST-NICMOS up-

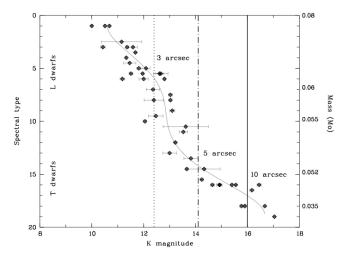


Fig. 5. Limiting K absolute magnitude at different angular separations from Sirius-A (10": thick line - 5": dash-dotted line - 3 ": dotted line) compared to the faintest observed L and T dwarfs (black dots). Spectral types (left scale) are coded by 01=L01, 10=T0, 19=T9 and representative masses are indicated on the right-hand side axis. The thin line is the best M_{K} spectral type fit from Knapp et al. (2004).

per limit at a shorter (1.1 μ m) wavelength (Kuchner & Brown 2000), we used the same above method to derive a limit of ~ 45 M_{Jup} and ~ 15 M_{Jup} , closer to Sirius, at a separation of 2" and 3", respectively. With the negative optical search in the wider (2.5x4') field (Bonnet-Bidaud, Colas & Lecacheux 2000), this weakens considerably the possibility of a third star in the Sirius system.

The high resolution achieved by adaptive optics also allows the search for a suspected faint star in a close orbit around Sirius-B. From an analysis of the orbit residuals, a \sim 6yr periodicity is present and a general three-body model indicates that possible stable orbits exist with a restricted range of masses M≤ 0.038 M☉ (40 M_{Jup}) and semi-major axis a_0 =(1-2.5) AU (Benest & Duvent 1995). The reconstructed PSF of FWHM = 0.31 +/-0.05" in the Ks band is equivalent to a 0.8 AU separation from Sirius-B at the system distance therefore the companion could be resolved in our image. At the position of Sirius-B (5"), the upper limit in our K image is $M_{Ks} = 14.1$. This corresponds to a theoretical mass of $\sim 20 \text{ M}_{Jup}$ (Table 2), lower than the predicted mass. Our limit therefore also excludes a suspected faint component to Sirius-B unless the orientation is very unfavourable.

6. Conclusions

The infrared image of the Sirius field presented here is the first high constrast image in the JHK wavelength range. Despite the coronagraphic device associated with adaptive optics, the light contamination of the brightest Sirius dominates the field. A precise subtraction of the diffuse background and a careful calibration enable us however to derive very accurate constraints on the different objects in the field. The infrared absolute magnitudes of Sirius-B are determined to be $M_J=12.03^{+0.12}_{-0.09}$, M_H =12.06^{+0.23}, and M_{Ks} =11.90^{+0.18}. The JH values are in ex-

cellent agreement with the white dwarf theoretical model of a DA white dwarf at a temperature and gravity determined accurately from the HST image. A small departure is visible in the K band, which may indicate a possible circumstellar material around Sirius-B, similar to that observed around some selected "dusty" white dwarfs. This has yet to be confirmed by observations at longer $(2 - 15\mu m)$ wavelengths, where most of the "dust" emission is expected. The high quality image also allows a deep search for possible low-mass objects in the field. Although the residual background after subtraction shows significant azimuthal variations, mean limiting magnitudes in the field reach the planetary limit for an object located at the Sirius distance. The deep field obtained here around Sirius provides a limit of (30-10) M_{Jup} in the (8-26) AU region and complementary HST-NICMOS observations yield a similar limit down to 5 AU. Since the most central part of the image (≤ 5 AU) has still not been covered, this does not fully eliminate the possibility of a third member in the sytem but the probability of a triple system is now low.

Acknowledgements. We thank the 3.6m ESO team for their helpful support during the observations and F. Marchis and O. Marco for useful advices. We also thank an anonymous referee for very useful comments and insightful remarks to improve the manuscript.

References

Baize, P., 1931, L'Astronomie 45, 383-397

Barstow, M. A.; Bond, H. E.; Holberg, J. B. et al., 2005, MNRAS 362, 1134

Benest, D..; Duvent, J.-L., 1995, A&A, 299, 621

Beuzit, J.-L.; Mouillet, D.; Lagrange, A.-M.; Paufique, J., 1997, A&AS, 125, 175

Bonnet-Bidaud, J.M., Gry, C., 1991, A&A 252, 193

Bonnet-Bidaud, J.-M.; Colas, A.; Lecacheux, J., 2000, A&A, 360, 991

Burrows, A.; Sudarsky, D.; Ludine, J., 2003, ApJ, 596, 587

Burrows, A.; Sudarsky, D.; Hubeny, I., 2006, ApJ, 640, 1063 Burgasser, A., 2004, ApJS, 155, 191

Cohen, M.; Megeath, S. T.; Hammersley P.; Martin-Luis F.; Stauffer J., 2003, AJ, 125, 2645

Cohen, M.; Wheaton, W. A.; Megeath, S. T., 2003, AJ, 126, 1096

Delfosse, X.; Forweille, T.; Segrensan, D. et al., 2000, A&A, 364, 217

ESA 1997, The Hipparchos and Tycho catalogues, ESA SP-1200, Noordwijk

Finley D.S., Koester D., Basri G., 1997, ApJ 488, 375

Gatewood, G., Gatewood, C., 1978, ApJ 225, 191

Gaensicke B.T., Marsh T.R., Southworth J., Rebassa-Mansergas A., 2008, Science 314, 1908

Gry, C., Bonnet-Bidaud, J.M., 1990, Nat. 347, 625

Holdberg, J. B.; Bergeron, P., 2006, AJ 132, 1121

Kuchner, M. J.; Brown, M. E, 2000, PASP 112, 827

Knapp, G.R.; Leggett, S. K.; Fan, X. et al., 2004, ApJ, 127, 3553

Liebert, J., Young P., Arnett D. et al., ApJ 630, 692

Press, W.H., 1993, in Numerical Recipes, ed. Camb. Univ. Press

- Reach W.T., Kuchner M., von Hippel T. et al., 2005, ApJ 635, L161
- Rousset, G.; Beuzit, J.-L., Adaptive optics in astronomy, ed F. Roddier. Cambridge, 1999
- Schroeder, D. J.; Golimowski, D. A.; Brukardt, R. A. et al., 2000, AJ 119, 906
- Tokunaga, A.T., in Allen's Astrophysical Quantities, 4th edition, ed. A.N. Cox, Springer-Verlag, NY, p. 143 (2000)
- Volet, Ch, 1932, Bull. Astron. Paris 8, 51-64
- von Hippel T., Kuchner M., Kilic M., Mullally F., and Reach W.T., 2007, ApJ 662, 554
- Wesemael, F., Fontaine, G., 1982, J. R. Astron. Soc. Can. 76, 35