# Perturbation theory of N point-mass gravitational lens systems without symmetry: small mass-ratio approximation

# H. Asada

Faculty of Science and Technology, Hirosaki University, Hirosaki 036-8561, Japan

Accepted Received

#### ABSTRACT

This paper makes the first attempt to determine positions of images by gravitational lensing due to an arbitrary number of coplanar masses without any symmetry on a plane, as a function of source and image positions. For this purpose, a perturbation scheme is formulated under a small mass-ratio approximation. Two main results of this paper are as follows. First, we investigate perturbative structures of a singlecomplex-variable polynomial, which has commonly used because of being analytic and apparently simple. Image positions are presented explicitly for binary lens systems up to the third order in mass ratios, for triples up to the second order and for arbitrary N point masses at the linear order. Thereby, we show that the single-complex-variable formalism contains not only physical roots but also unphysical ones that do not satisfy the lens equation. This result is consistent with a fact that the degree of the polynomial, namely the number of zeros, exceeds the maximum number of lensed images if N=3 (or more). Secondly, in order to avoid inclusions of unphysical roots, we propose a dual-complex-variables formalism, which is equivalent to the lens equation and thus non-analytic, is more useful at least at perturbative levels than the complex polynomial. Also using this new formalism, we present image positions perturbatively, which clarifies the dependence on parameters. Magnifications are also discussed.

**Key words:** gravitational lensing – cosmology: theory – stars: general – methods: analytical.

### 1 INTRODUCTION

Gravitational lensing has become one of important subjects in modern astronomy and cosmology (e.g., Schneider 2006, Weinberg 2008). It has many applications as gravitational telescopes in various fields ranging from extra-solar planets to dark matter and dark energy at cosmological scales. This paper focuses on gravitational lensing due to a N-point mass system. Indeed it is a challenging problem to express the image positions as functions of lens and source parameters. There are several motivations. One is that gravitational lensing offers a tool of discoveries and measurements of planetary systems (Schneider and Weiss 1986, Mao and Paczynski 1991, Gould and Loeb 1992, Bond et al. 2004, Beaulieu et al. 2006), compact stars, or a cluster of dark objects, which are difficult to probe with other methods. Gaudi et al. (2008) have recently found an analogy of the Sun-Jupiter-Saturn system by lensing. Another is theoretically oriented, that is, pursuing a transit between a particle method and a fluid (mean field) one. For microlensing studies, particle methods are employed, because the systems consist of stars, planets or MACHOs. In cosmological lensing, on the other hand, light propagation is considered for the gravitational field produced by inhomogeneities of cosmic fluids, say galaxies or large scale structures of the universe (e.g., Refregier 2003 for a review). It seems natural, though no explicit proof has been given, that observed quantities computed by continuum fluid methods will agree with those by discrete particle ones in the limit  $N \to \infty$ , at least on average, where N is the number of particles.

Related with the problems mentioned above, we should note an astronomically important effect caused by the finiteness of N. For most of cosmological gravitational lenses (both of strong and weak ones), a continuum approximation can be safe and has been really worked well. There exists an exceptional case, however, for which discreteness becomes important. One example is a quasar microlensing due to a point-like lens object, which is possibly a star in a host galaxy (for an extensive review, Wambsganss 2006). A galaxy consists of very large number N particles, and light rays from an object at cosmological distance may have a chance to pass very near one of the point masses. As a con-

sequence of finite-N effect in large N point lenses, anomalous changes in the light curve are observed. For such a quasar microlensing, hybrid approaches are usually employed, where particles are located in a smooth gravitational field representing a host galaxy. It is thus likely that N point-mass approach will be useful also when we study such a finite-N effect at a certain transit stage between a particles system and a smooth one. Along this course, An (2007) investigated a N point lens model, which represents a very special configuration that every point masses are located on regular grid points.

For a N point-mass lens at a general configuration, very few things are known in spite of many efforts. Among known ones is the maximum number of images lensed by N point masses. Witt (1990) showed by a direct calculation that the maximum number of observed images is at most  $N^2 + 1$ . Mao. Petters and Witt (1997) showed that the possible maximum number is at least 3N + 1. At last, a careful study by Rhie (2001 for N=4, 2003 for general N) revealed that it is possible to obtain the maximum number of images as 5(N-1). This theorem for polynomials has been extended to a more general case including rational functions by Khavinson and Neumann (2006), who learned Rhie's works after posting a preprint (See Khavinson and Neumann 2008 for an elegant review on a connection between the gravitational lens theory and the algebra, especially the fundamental theorem of algebra, and its extension to polynomials and rational functions).

### **Theorem** (Khavinson and Neumann 2006):

Let r(z) = p(z)/q(z), where p and q are relatively prime polynomials in z, and let n be the degree of r. If n > 1, then the number of zeros for  $r(z) - z^* \le 5(n-1)$ . Here, z and  $z^*$  denote a complex number and its complex conjugate, respectively.

Furthermore, Bayer, Dyer and Giang (2006) showed that in a configuration of point masses, replacing one of the point deflectors by a spherically symmetric distributed mass only introduces one extra image. Hence they found that the maximum number of images due to N distributed lensing objects located on a plane is 6(N-1)+1.

In spite of many efforts on N lensing objects, image positions are still unknown even for N point-mass lenses in a general configuration under the thin lens approximation. Hence it is a challenging problem to express the image positions as functions of lens and source locations. Once such an expression is known, one can immediately obtain magnifications via computing the Jacobian of the lens mapping (Schneider et al. 1992).

Only for a very few cases such as a single point mass and a singular isothermal ellipsoid, the lens equation can be solved by hand and image positions are known, because the lens equation becomes a quadratic or fourth-order one (For a singular isothermal ellipsoid, Asada et al. 2003). For the binary lens system, the lens equation has the degree of five in a complex variable (Witt 1990). It has the same degree also in a real variable (Asada 2002a, Asada et al. 2004). This improvement is not trivial because a complex variable brings two degrees of freedom. This single-real-variable polynomial has advantages. For instance, the number of real roots (with vanishing imaginary parts) corresponds to that of lensed images. The analytic expression of the caustic, where the number of images changes, is obtained by the fifth-order poly-

nomial (Asada et al. 2002c). Galois showed, however, that the fifth-order and higher polynomials cannot be solved algebraically (van der Waerden 1966). Hence, no formula for the quintic equation is unknown. For this reason, some numerical implementation is required to find out image positions (and magnifications) for the binary gravitational lens for a general position of the source. Only for special cases of the source at a symmetric location such as on-axis sources, the lens equation can be solved by hand and image positions are thus known (Schneider and Weiss 1986). For a weak field region, some perturbative solutions for the binary lens have been found (Bozza 1999, Asada 2002b), for instance in order to discuss astrometric lensing, which is caused by the image centroid shifts (for a single mass, Miyamoto and Yoshii 1995, Walker 1995; for a binary lens, Safizadeh et al. 1999, Jeong et al. 1999, Asada 2002b).

If the number of point masses N is larger than two, the basic equation is much more highly non-linear so that the lens equation can be solved only by numerical methods. As a result, observational properties such as magnifications and image separations have been investigated so far numerically for N point-mass lenses. This makes it difficult to investigate the dependence of observational quantities on lens parameters.

This paper is the first attempt to seek an analytic expression of image positions without assuming any special symmetry. For this purpose, we shall formulate a perturbation scheme for N point-mass lens systems, so that the scheme can work systematically at each order.

Under three assumptions of weak gravitational fields, thin lenses and small deflection angles, gravitational lensing is usually described as a mapping from the lens plane onto the source plane (Schneider et al. 1992). Bourassa and Kantowski (1973, 1975) introduced a complex notation to describe gravitational lensing. Their notation was exclusively used to describe lenses with elliptical or spheroidal symmetry (Borgeest 1983, Bray 1984, Schramm 1990). For N point lenses, Witt (1990) succeeded in recasting the lens equation into a single-complex-variable polynomial. This is in an elegant form and thus has been often used in investigations of point-mass lenses. An advantage in the single-complexvariable formulation is that we can use some mathematical tools applicable to complex-analytic functions, especially polynomials (Witt 1993, Witt and Petters 1993, Witt and Mao 1995). One tool is the fundamental theorem of algebra: Every non-constant single-variable polynomial with complex coefficients has at least one complex root. This is also stated as: every non-zero single-variable polynomial, with complex coefficients, has exactly as many complex roots as its degree, if each root is counted as many times as its multiplicity. On the other hand, in the original form of the lens equation, one can hardly count up the number of images because of nonlinearly coupled properties. This theorem, therefore, raises a problem in gravitational lensing. The single-variable polynomial due to N point lenses has the degree of  $N^2 + 1$ , though the maximum number of images is 5(N-1). This means that unphysical roots are included in the polynomial. First, we thus investigate explicitly behaviors of roots for the polynomial lens equation from the viewpoint of perturbations. Secondly, we shall develop a formulation suitable for perturbations, so that the appearance of unphysical roots can be avoided.

This paper is organised as follows. In Section 2, the complex description of gravitational lensing is briefly summarised. The lens equation is embedded into a single-complex-variable polynomial in Section 3. Perturbative roots for the complex polynomial are presented for binary and triple systems in sections 4 and 5, respectively. They are extended to a case of N point lenses in section 6. In section 7, a dual-complex-variables formalism and its perturbation scheme are developed for a binary lens for its simplicity. The perturbation scheme is extended to a N point lens system in section 8. Section 9 is devoted to the conclusion.

## 2 POLYNOMIAL FORMALISM USING COMPLEX VARIABLES

We consider a lens system with N point masses. The mass and two-dimensional location of each body is denoted as  $M_i$  and the vector  $\boldsymbol{E}_i$ , respectively. For the later convenience, let us define the angular size of the Einstein ring as

$$\theta_E = \sqrt{\frac{4GM_{tot}D_{LS}}{c^2D_LD_S}},\tag{1}$$

where G is the gravitational constant, c is the light speed,  $M_{tot}$  is the total mass  $\sum_{i=1}^{N} M_i$  and  $D_L$ ,  $D_S$  and  $D_{LS}$  denote distances between the observer and the lens, between the observer and the source, and between the lens and the source, respectively. In the unit normalised by the angular size of the Einstein ring, the lens equation becomes

$$\beta = \theta - \sum_{i}^{N} \nu_{i} \frac{\theta - e_{i}}{|\theta - e_{i}|^{2}}, \tag{2}$$

where  $\beta = (\beta_x, \beta_y)$  and  $\theta = (\theta_x, \theta_y)$  denote the vectors for the position of the source and image, respectively and we defined the mass ratio and the angular separation vector as  $\nu_i = M_i/M_{tot}$  and  $e_i = E_i/\theta_E = (e_{ix}, e_{iy})$ .

In a formalism based on complex variables, twodimensional vectors for the source, lens and image positions are denoted as  $w = \beta_x + i\beta_y$ ,  $z = \theta_x + i\theta_y$ , and  $\epsilon_i = e_{ix} + ie_{iy}$ , respectively (See also Fig. 1). By employing this formalism, the lens equation is rewritten as

$$w = z - \sum_{i}^{N} \frac{\nu_i}{z^* - \epsilon_i^*},\tag{3}$$

where the asterisk \* means the complex conjugate. The lens equation is non-analytic because it contains both z and  $z^*$ .

### 3 EMBEDDING THE LENS EQUATION INTO AN ANALYTIC POLYNOMIAL

The complex conjugate of Eq. (3) is expressed as

$$w^* = z^* - \sum_{i}^{N} \frac{\nu_i}{z - \epsilon_i}.$$
 (4)

This expression can be substituted into  $z^*$  in Eq. (3) to eliminate the complex variable  $z^*$ . As a result, we obtain a  $(N^2 + 1)$ -th order analytic polynomial equation as (Witt

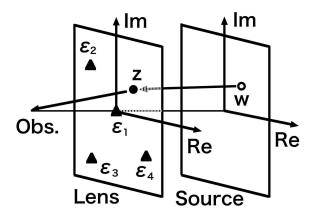


Figure 1. Notation: The source and image positions on complex planes are denoted by w (the circle) and z (the filled disk), respectively. Locations of N point masses are denoted by  $\epsilon_i$  (filled triangles) for  $i=1,\cdots,N$ . Here, we assume the thin lens approximation.

1990)

$$(z - w) \prod_{\ell=1}^{N} \left( (w^* - \epsilon_{\ell}^*) \prod_{k=1}^{N} (z - \epsilon_k) + \sum_{k=1}^{N} \nu_k \prod_{j \neq k}^{N} (z - \epsilon_j) \right)$$

$$= \sum_{i=1}^{N} \nu_i \prod_{\ell=1}^{N} (z - \epsilon_{\ell})$$

$$\times \prod_{m \neq i}^{N} \left( (w^* - \epsilon_m^*) \prod_{k=1}^{N} (z - \epsilon_k) + \sum_{k=1}^{N} \nu_k \prod_{j \neq k}^{N} (z - \epsilon_j) \right).$$
(5)

Equation (A3) in Witt (1990) takes a rather complicated form because of inclusion of nonzero shear  $\gamma$  due to surrounding matter. Bayer et al. (2006) uses a complex formalism in order to discuss the maximum number of images in a configuration of point masses, by replacing one of point deflectors by a spherically symmetric distributed mass. In their lens equation (3) for point lenses, the plus symbol in front of the summation symbols in the parentheses should read minus one. Only after taking account of this typo, their equation could agree with Eq. (5). In order to show this agreement, one may use  $(-1)^{2N} = 1$  and  $(-1)^{2N-1} = -1$ . It is worthwhile to mention that Eq. (5) contains not only all the solutions for the lens equation (2) but also unphysical false roots which do not satisfy Eq. (2), in price of the manipulation for obtaining an analytic polynomial equation, as already pointed out by Rhie (2001, 2003) and Bayer et al. (2006). Such an inclusion of unphysical solutions can be easily understood by remembering that we get unphysical roots as well as true ones if one takes a square of an equation including the square root. In fact, an analogous thing happens in another example of gravitational lenses such as an isothermal ellipsoidal lens as a simple model of galaxies (Asada et al. 2003).

In general, the mass ratio  $\nu_i$  satisfies  $0 < \nu_i < 1$ , so that it can be taken as an expansion parameter. Without loss of generality, we can assume that the first lens object is the

4

most massive, namely  $m_1 \geq m_i$  for  $i = 2, 3, \dots, N$ . Thus, formal solutions are expressed in Taylor series as

$$z = \sum_{p_2=0}^{\infty} \sum_{p_3=0}^{\infty} \cdots \sum_{p_N=0}^{\infty} \nu_2^{p_2} \nu_3^{p_3} \cdots \nu_N^{p_N} z_{(p_2)(p_3)\cdots(p_N)}, \tag{6}$$

where the coefficients  $z_{(p_2)(p_3)\cdots(p_N)}$  are independent of  $\nu_i$ .

Up to this point, the origin of the lens plane is arbitrary. In the following, the origin of the lens plane is chosen as the location of the mass  $m_1$ , such that one can put  $\epsilon_1 = 0$ . This enables us to simplify some expressions and to easily understand their physical meanings, mostly because gravity is dominated by  $m_1$  in most regions except for the vicinity of  $m_i$   $(i \neq 1)$ . Namely, it is natural to treat our problem as perturbations around a single lens by  $m_1$  (located at the origin of the coordinates).

In numerical simulations or practical data analysis, however, one may use the coordinates in which the origin is not the location of  $m_1$ . If one wishes to consider such a case of  $\epsilon_1 \neq 0$ , one could make a translation by  $\epsilon_1$  as  $z \rightarrow z + \epsilon_1$ ,  $w \to w + \epsilon_1$  and  $\epsilon_i \to \epsilon_i + \epsilon_1$  in our perturbative solutions that are given below.

## PERTURBATIVE SOLUTIONS FOR A POLYNOMIAL FORMALISM 1: BINARY LENS

In this section, we investigate binary lenses explicitly up to the third order. This simple example may help us to understand the structure of the perturbative solutions. For an arbitrary N case, expressions of iterative solutions are quite formal (See below).

For simplicity, we denote our expansion parameter as  $m \equiv \nu_2$ . This means  $\nu_1 = 1 - m$ . We also denote  $\epsilon_2$  simply by  $\epsilon$ .

In powers of m, the polynomial equation is rewritten as

$$\sum_{k=0}^{2} m^k f_k(z) = 0, (7)$$

where we defined

$$f_{0}(z) = (z - \epsilon)^{2} [(w^{*} - \epsilon^{*})z + 1](w^{*}z^{2} - ww^{*}z - w),$$

$$f_{1}(z) = (z - w)$$

$$\times \Big(\epsilon(z - w)[(2w^{*} - \epsilon^{*})z + 2] - \epsilon^{*}z^{2}(z - \epsilon) - \epsilon z\Big),$$

$$f_{2}(z) = \epsilon^{2}(z - w).$$
(8)

We seek a solution in expansion series as

$$z = \sum_{p=0}^{\infty} m^p z_{(p)}.$$
 (9)

#### 4.1 0th order

At  $O(m^0)$ , the lens equation becomes the fifth-order polynomial equation as  $f_0 = 0$ . Zeroth order solutions are obtained by solving this. All the solutions are  $\epsilon$  (doublet),  $\alpha_3$  and  $\alpha_{\pm}$ , where we defined

$$\alpha_3 = \frac{1}{\epsilon^* - w^*},$$

$$\alpha_{\pm} = \frac{w}{2} \left( 1 \pm \sqrt{1 + \frac{4}{ww^*}} \right). \tag{10}$$

One of the roots,  $\alpha_3$ , is unphysical, because it does not satisfy Eq. (2) at  $O(m^0)$ . By using all the 0th order roots including unphysical ones,  $f_0$  is factorised as

$$f_0(z) = w^* (w^* - \epsilon^*) (z - \epsilon)^2 (z - \alpha_3) (z - \alpha_+) (z - \alpha_-).$$
 (11)

#### 4.2 1st order

Next, we seek 1st-order roots. We put  $z = \alpha_{\pm} + mz_{(1)} +$  $O(m^2)$ . At the linear order in m, Eq. (5) becomes

$$z_{(1)}f_0'(\alpha_{\pm}) + f_1(\alpha_{\pm}) = 0, \tag{12}$$

where the prime denotes the derivative with respect to z. Thereby we obtain a 1st-order root as

$$z_{(1)} = -\frac{f_1(\alpha_{\pm})}{f_0'(\alpha_{\pm})}. (13)$$

The similar manner cannot be applied to a case of  $\epsilon$ , because it is a doublet root with  $f_0(\epsilon) = f_0'(\epsilon) = 0$ , while  $f_0''(\epsilon) \neq 0$ . At  $O(m^2)$ , Eq. (5) can be factorised as

$$(z_{(1)}[(w^* - \epsilon^*)\epsilon + 1] + \epsilon)$$

$$\times (z_{(1)}[(\epsilon - w)(w^*\epsilon + 1) - \epsilon] + \epsilon(\epsilon - w)) = 0.$$
(14)

Hence, we obtain two roots as

$$z_{(1)} = \frac{\epsilon}{(\epsilon^* - w^*)\epsilon - 1}, \tag{15}$$

$$z_{(1)} = -\frac{\epsilon(\epsilon - w)}{(\epsilon - w)(w^*\epsilon + 1) - \epsilon}.$$
 (16)

Here, the latter root expressed by Eq. (16) is unphysical and thus abandoned, because it doesn't satisfy the original lens equation (2). On the other hand, the former root by Eq. (15) satisfies the equation and thus expresses a physically correct image.

#### 4.3 2nd Order

First, we consider perturbations around zeroth-order solutions of  $\alpha_{\pm}$ . At  $O(m^2)$ , Eq. (5) is linear in  $z_{(2)}$  and thus easily solved for  $z_{(2)}$  as

$$z_{(2)} = -\frac{z_{(1)}^2 f_0''(\alpha_{\pm}) + 2z_{(1)} f_1'(\alpha_{\pm}) + 2f_2(\alpha_{\pm})}{2f_0'(\alpha_{\pm})}.$$
 (17)

Next, we investigate a multiple root  $\epsilon$ . At  $O(m^3)$ , Eq. (5) becomes linear in  $z_{(2)}$ . It is solved as

$$z_{(2)} = -\frac{z_{(1)}^3 f_0'''(\epsilon) + 3z_{(1)}^2 f_1''(\epsilon) + 6z_{(1)} f_2'(\epsilon)}{6[z_{(1)} f_0''(\epsilon) + f_1'(\epsilon)]}.$$
 (18)

#### 4.4 3rd Order

Around zeroth-order solutions of  $\alpha_{\pm}$ , Eq. (5) at  $O(m^3)$  is linear in  $z_{(2)}$  and thus solved as

$$z_{(3)} = -\frac{1}{f_0'(\alpha_{\pm})} [z_{(1)}z_{(2)}f_0''(\alpha_{\pm}) + \frac{1}{6}z_{(1)}^3f_0'''(\alpha_{\pm}) + z_{(2)}f_1'(\alpha_{\pm}) + \frac{1}{2}z_{(1)}^2f_1''(\alpha_{\pm}) + z_{(1)}f_2'(\alpha_{\pm})]. \quad (19)$$

Also around the multiple root  $\epsilon$ , Eq. (5) at  $O(m^3)$  becomes linear in  $z_{(2)}$ . It is solved as

$$z_{(3)} = -\frac{1}{z_{(1)}f_0''(\epsilon) + f_1'(\epsilon)} \times \left[\frac{1}{2}z_{(2)}^2f_0''(\epsilon) + \frac{1}{2}z_{(1)}^2z_{(2)}f_0'''(\epsilon) + \frac{1}{24}z_{(1)}^4f_0''''(\epsilon) + z_{(1)}z_{(2)}f_1''(\epsilon) + \frac{1}{6}z_{(1)}^3f_1'''(\epsilon) + 2z_{(2)}f_2'(\epsilon)\right],$$
(20)

where we used  $f_2''(z) = 0$ .

Table 1 shows a numerical example of perturbative roots and their convergence.

## 5 PERTURBATIVE SOLUTIONS FOR A POLYNOMIAL FORMALISM 2: TRIPLET LENS

In a binary case, we have only the single parameter m for the perturbations. For N point masses, we have to take account of couplings among several expansion parameters. In addition, the degree of the polynomial becomes  $N^2+1$ , so that we cannot write down the whole equation. In order to get hints for N point-mass lenses, in this section, we investigate triple-mass lenses explicitly up to the second order in  $\nu_2$  and  $\nu_3$ .

The polynomial equation is rewritten as

$$\sum_{p_2=0}^{3} \sum_{p_3=0}^{3} (\nu_2)^{p_2} (\nu_3)^{p_3} g_{(p_2)(p_3)}(z) = 0, \tag{21}$$

where we defined

$$g_{(0)(0)}(z) = (z - \epsilon_2)^3 (z - \epsilon_3)^3 [(w^* - \epsilon_2^*)z + 1] \times [(w^* - \epsilon_3^*)z + 1](w^*z^2 - ww^*z - w).$$
 (22)

We seek a solution in expansion series as

$$z = \sum_{p_2=0}^{\infty} \sum_{p_3=0}^{\infty} (\nu_2)^{p_2} (\nu_3)^{p_3} z_{(p_2)(p_3)}.$$
 (23)

#### 5.1 0th order

Zeroth order solutions are obtained by solving the tenthorder polynomial equation as  $g_{(0)(0)}=0$ . The roots are  $\epsilon_2$ (doublet),  $\epsilon_3$  (doublet),  $\alpha_3$ ,  $\alpha_4$  and  $\alpha_{\pm}$ , where we defined

$$\alpha_3 = \frac{1}{\epsilon_2^* - w^*},$$

$$\alpha_4 = \frac{1}{\epsilon_3^* - w^*}.$$
(24)

For the same reason in the binary lens,  $\alpha_3$  and  $\alpha_4$  are unphysical, in the sense that it does not satisfy the lens equation (2). By using all the 0th order roots,  $g_{(0)(0)}$  is factorised as

$$g_{(0)(0)}(z) = w^*(w^* - \epsilon_2^*)(w^* - \epsilon_3^*)(z - \epsilon_2)^3(z - \epsilon_3)^3 \times (z - \alpha_3)(z - \alpha_4)(z - \alpha_+)(z - \alpha_-).$$
 (25)

#### 5.2 1st order

Here, we seek 1st-order roots. The image position is expanded as  $z = \alpha_{\pm} + \nu_2 z_{(1)(0)} + \nu_3 z_{(0)(1)} + O(\nu_2^2, \nu_3^2, \nu_2 \nu_3)$ . By making a replacement in notations as  $2 \leftrightarrow 3$ , one can construct  $z_{(0)(1)}$  from  $z_{(1)(0)}$ . Hence, we focus on  $z_{(1)(0)}$  below. At the linear order in  $\nu_2$ , Eq. (5) becomes

$$z_{(1)(0)}g_{(0)(0)}(\alpha_{\pm}) + g_{(1)(0)}(\alpha_{\pm}) = 0.$$
(26)

Thereby we obtain a 1st-order root as

$$z_{(1)(0)} = -\frac{g_{(1)(0)}(\alpha_{\pm})}{g'_{(0)(0)}(\alpha_{\pm})}.$$
(27)

For the triple mass lens system, the root  $\epsilon_2$  becomes triplet with  $g_{(00)}(\epsilon_2) = g'_{(00)}(\epsilon_2) = g'_{(00)}(\epsilon_2) = 0$ , while  $g'''_{(00)}(\epsilon) \neq 0$ . After rather lengthy but straightforward calculations, Eq. (5) at  $O(\nu_2^2)$  can be factorised as

$$\begin{aligned}
& \left( z_{(1)(0)}[(w^* - \epsilon_2^*)\epsilon_2 + 1] + \epsilon_2 \right) \\
& \times \left( z_{(1)(0)}[(w^* - \epsilon_3^*)\epsilon_2 + 1] + \epsilon_2 \right) \\
& \times \left( z_{(1)(0)}[(\epsilon_2 - w)(w^*\epsilon_2 + 1) - \epsilon_2] + \epsilon_2(\epsilon_2 - w) \right) \\
&= 0. 
\end{aligned} \tag{28}$$

Hence, we obtain three roots as

$$z_{(1)(0)} = \frac{\epsilon_2}{(\epsilon_2^* - w^*)\epsilon_2 - 1}, \tag{29}$$

$$z_{(1)(0)} = \frac{\epsilon_2}{(\epsilon_3^* - w^*)\epsilon_2 - 1}, \tag{30}$$

$$z_{(1)(0)} = -\frac{\epsilon_2(\epsilon_2 - w)}{(\epsilon_2 - w)(w^* \epsilon_2 + 1) - \epsilon_2}.$$
 (31)

At the linear order in  $\nu_2$ , true solutions for the triple lens system has to agree with that for the binary system, when one takes a limit as  $\nu_3 \to 0$ . Therefore, out of the above three roots, ones expressed by Eqs. (30) and (31) must be abandoned.

## 6 PERTURBATIVE SOLUTIONS FOR A POLYNOMIAL FORMALISM 3: N POINT-MASS LENS

In the previous section, we have learned couplings between the second and third masses. Now we are in a position to investigate a lens system consisting of N point masses.

The polynomial lens equation (5) is expanded as

$$\sum_{p_2=0}^{N} \sum_{p_3=0}^{N} \cdots \sum_{p_N=0}^{N} (\nu_2)^{p_2} (\nu_3)^{p_3} \cdots (\nu_N)^{p_N} \times g_{(p_2)(p_3)\cdots(p_N)}(z) = 0.$$
(32)

For this equation, we seek a solution in expansion series as

$$z = \sum_{p_2=0}^{\infty} \sum_{p_3=0}^{\infty} \cdots \sum_{p_N=0}^{\infty} (\nu_2)^{p_2} (\nu_3)^{p_3} \cdots (\nu_N)^{p_N} \times z_{(p_2)(p_3)\cdots(p_N)}.$$
(33)

#### 6.1 0th order

Zeroth order solutions are obtained by solving the  $(N^2 + 1)$ th-order polynomial equation as  $g_{(0)\cdots(0)} = 0$ . The roots

Table 1. Example of perturbative roots in the single-complex-polynomial: We assume  $\nu=0.1$ , e=1 and two cases of w=2 (on-axis) and w=1+i (off-axis). In this example, the number of images is three. "Polynomial" in the table means all the five roots for the single-complex-polynomial. They are obtained by numerically solving the polynomial. Image positions are determined also by numerically solving the lens equation. They are listed in the column "Lens Eq.". In the table, "None" means that it does not exist. These tables show that, as we go to higher orders, the perturbative roots become closer to the correct ones for the single-complex-polynomial, including the two unphysical roots.

Case 1	On-axis	$\nu = 0.1$	e = 1	w = 2	
Root	1	2	3	4	5
1st. 2nd. 3rd.	2.43921 2.43855 2.43858	-0.389214 -0.388551 -0.388519	0.95 0.95 0.949938	-0.925 -0.924063 -0.924016	0.975 0.974063 0.974016
Polynomial	2.43858	-0.388517	0.949937	-0.924013	0.974013
Lens Eq.	2.43858	-0.388517	0.949937	None	None

Case 2	Off-axis	$\nu = 0.1$	e = 1	w = 1 + i	
Root	1	2	3	4	5
1st. 2nd. 3rd.	1.33716+1.40546 i 1.33632+1.40363 i 1.33634+1.40371 i	-0.337158-0.355459 i -0.336316-0.354881 i -0.336275-0.354839 i	0.95-0.05 i 0.95-0.05 i 0.95-0.05025 i	0.025-0.925 i 0.02625-0.9225 i 0.0262813-0.922281 i	0.975-0.025 i 0.97375-0.02625 i 0.973656-0.0263438 i
Polynomial	1.33633+1.40371 i	-0.336272-0.354835 i	0.950015-0.0502659 i	0.0262762-0.922254 i	0.973646-0.0263517 i
Lens Eq.	1.33633+1.40371 i	-0.336272-0.354835 i	0.950015-0.0502659 i	None	None

are  $\alpha_i \equiv -1/w_i^*$ ,  $\alpha_{\pm}$ , and  $\epsilon_i$  (with multiplicity = N) for  $i = 2, \dots, N$ , where for later convenience we denoted

$$w_i = w - \epsilon_i. \tag{34}$$

Like in the binary lens,  $\alpha_i$  is unphysical, in the sense that it does not satisfy the lens equation (2). By using all the 0th order roots,  $g_{(0)\cdots(0)}$  is factorised as

$$g_{(0)\cdots(0)}(z) = (z - \alpha_{+})(z - \alpha_{-})w^{*} \prod_{j=2}^{N} (w_{j}^{*})$$

$$\times \prod_{k=2}^{N} (z - \epsilon_{k})^{N} \prod_{\ell=2}^{N} (z + \frac{1}{w_{\ell}^{*}}), \tag{35}$$

where this degree is  $N^2 + 1$  in agreement with that of the polynomial equation.

#### 6.2 1st order

Next, we seek 1st-order roots. In the similar manner in the double or triple mass case, we can obtain a 1st-order root as

$$z_{(0)\cdots(1_k)\cdots(0)} = -\frac{g_{(0)\cdots(1_k)\cdots(0)}(\alpha_{\pm})}{g'_{(0)\cdots(0)}(\alpha_{\pm})},$$
(36)

where  $1_k$  denotes that the k-th index is the unity, namely  $p_k = 1$ .

For N point mass lens systems, a root  $\epsilon_k$  is multiplet with multiplicity = N. Without loss of generality, we choose  $\epsilon_2$  as a root in the following discussion. Calculations done above for a double or triple mass system suggest that Eq.

(5) at  $O(\nu_2^2)$  can be factorised as

$$\prod_{k=2}^{N} \left( z_{(10\cdots 0)}[(w_k^*)\epsilon_2 + 1] + \epsilon_2 \right) 
\times \left( z_{(10\cdots 0)}[w_2(w^*\epsilon_2 + 1) + \epsilon_2] + \epsilon_2 w_2 \right) = 0.$$
(37)

By using this factorisation, we obtain N roots. At the linear order in  $\nu_2$ , however, true solutions for the present lens system has to agree with that for the binary system, because one can take the limit as  $\nu_p \to 0$  for  $p \ge 3$ . Therefore, only the  $-\epsilon_2/(w_2^*\epsilon_2 + 1)$  out of the above N roots is correct for the original lens equation. The same argument is true of any  $\epsilon_i$ .

# 7 PERTURBATIVE SOLUTIONS FOR ZZ\*-DUAL FORMALISM 1: BINARY LENS

As shown above, an analytic polynomial formalism is apparently simple. When we solve perturbatively the polynomial equation, however, we find unphysical roots which satisfy the polynomial but does not the original lens equation. In the polynomial formalism, therefore, we are required to check every roots and then to pick up only the physical roots satisfying the original lens equation with discarding unphysical ones. It is even worse that the order of the polynomial grows rapidly as  $N^2+1$ , as the number of the lens objects increases. This means that the perturbative structure of the formalism becomes much more complicated as N increases. In this section, we thus investigate another formalism, which allows a more straightforward calculation especially without needing extra procedures such as deleting physically incorrect roots.

First, we focus on a binary case for its simplicity. The lens equation is rewritten as

$$C(z, z^*) = mD(z^*), \tag{38}$$

where we defined

$$C(z,z^*) = w - z + \frac{1}{z^*},$$
 (39)

$$D(z^*) = \frac{1}{z^*} - \frac{1}{z^* - \epsilon^*}. \tag{40}$$

One of advantages in this  $zz^*$ -formulation is that the master equation (38) is linear in m. Therefore, counting orders in m can be drastically simplified when we perform iterative calculations. On the other hand, an analytic polynomial is second order in m. In fact, practical perturbative computations in the polynomial formalism are quite complicated, in the sense that several different terms ( $f_0$ ,  $f_1$  and  $f_2$  for a binary case) may make the same order-of-magnitude contributions at each iteration step.

We seek a solution in expansion series as

$$z = \sum_{k=0}^{\infty} m^k z_{(k)}.$$
 (41)

The complex conjugate of this becomes

$$z^* = \sum_{k=0}^{\infty} m^k z_{(k)}^*. \tag{42}$$

According to these power-series expansions of z and  $z^*$ , both sides of the lens equation are expanded as

$$C(z, z^*) = \sum_{k=0}^{\infty} m^k C_{(k)},$$
(43)

$$D(z^*) = \sum_{k=0}^{\infty} m^k D_{(k)}, \tag{44}$$

where  $C_{(k)}$  and  $D_{(k)}$  are independent of m. At  $O(m^k)$ , Eq. (38) becomes

$$C_{(k)} = D_{(k-1)}, (45)$$

which shows clearly a much simpler structure than a polynomial case such as Eqs. (17) and (18). Equation (40) indicates that  $D(z^*)$  has a pole at  $z^* = \epsilon^*$ . Therefore, we shall discuss two cases of  $z_{(0)} \neq \epsilon$  and  $z_{(0)} = \epsilon$ , separately.

#### 7.1 Oth order $(z_{(0)} \neq \epsilon)$

Zeroth order solutions are obtained by solving the equation as

$$C(z_{(0)}, z_{(0)}^*) = 0.$$
 (46)

The solution for this is the well-known roots for a single mass lens. In order to help readers to understand the  $zz^*$ -dual formulation, we shall derive the roots by keeping both z and  $z^*$ . In conventional treatments, a single lens case is reduced to one-dimensional one by choosing the source direction along the x-axis in vector formulations or the real axis in complex ones. Eq. (46) is rewritten as

$$z_{(0)}z_{(0)}^* - 1 = wz_{(0)}^*. (47)$$

The L. H. S. is purely real so that the R. H. S. must be real. Unless w=0, therefore, one can put  $z_{(0)}=Aw$  by introducing a certain real number A. By substituting  $z_{(0)}=Aw$  into Eq. (47), one obtains a quadratic equation for A as

$$ww^*A^2 - ww^*A - 1 = 0. (48)$$

This is solved as

$$A = \frac{1}{2} \left( 1 \pm \sqrt{1 + \frac{4}{ww^*}} \right),\tag{49}$$

which gives the 0th-order solution.

In the special case of w=0, Eq. (47) becomes  $|z_{(0)}|=1$ , which is the Einstein ring. In the following, we assume  $w\neq 0$ .

## 7.2 1st order $(z_{(0)} \neq \epsilon)$

In units of  $z_{(0)}$ , the expansion series of z is normalised as

$$z = z_{(0)} \sum_{k=0}^{\infty} m^k \sigma_{(k)}, \tag{50}$$

where we defined  $\sigma_{(k)} = z_{(k)}/z_{(0)}$ .

First, we investigate a case of  $z_{(0)} \neq \epsilon$ . At the linear order in m, Eq. (38) becomes

$$z_{(1)} + \frac{z_{(1)}^*}{(z_{(0)}^*)^2} = -\frac{1}{z_{(0)}^*} + \frac{1}{z_{(0)}^* - \epsilon^*}.$$
 (51)

In order to solve Eq. (51), we consider an equation linear in both z and  $z^*$  as

$$z + az^* = b, (52)$$

for two complex constants  $a, b \in C$ .

Unless |a| = 1, the general root for this equation is

$$z = \frac{b - ab^*}{1 - aa^*}. (53)$$

This can be verified by a direct substitution of Eq. (53) into Eq. (52). If |a| = 1, Eq. (52) is underdetermined, in the sense that it could not provide the unique root without any additional constraint condition on z and  $z^*$ .

By using directly Eq. (53), Eq. (51) is solved as

$$z_{(1)} = \frac{1}{z_{(0)}^2 (z_{(0)}^*)^2 - 1} \left( \frac{\epsilon^* z_{(0)}^2 z_{(0)}^*}{z_{(0)}^* - \epsilon^*} - \frac{\epsilon z_{(0)}}{z_{(0)} - \epsilon} \right).$$
 (54)

## 7.3 2nd order $(z_{(0)} \neq \epsilon)$

At  $O(m^2)$ , Eq. (38) is

$$z_{(2)} + a_2 z_{(2)}^* = b_2, (55)$$

where we defined

$$a_2 = \frac{1}{(z_{(0)}^*)^2}, (56)$$

$$b_2 = -D_{(1)} + \frac{(\sigma_{(1)}^*)^2}{z_{(0)}^*}. (57)$$

Here,  $D_{(1)}$  is written as

$$D_{(1)} = -\frac{\sigma_{(1)}^*}{z_{(0)}^*} + \frac{\sigma_{(1)}^*}{z_{(0)}^* - \epsilon^*}.$$
 (58)

By using the relation (53), Eq. (55) is solved as

$$z_{(2)} = \frac{b_2 - a_2 b_2^*}{1 - a_2 a_2^*}. (59)$$

## 7.4 3rd order and nth order $(z_{(0)} \neq \epsilon)$

Computations at  $O(m^3)$  are similar to those at  $O(m^2)$  as shown below. At  $O(m^3)$ , Eq. (38) takes a form as

$$z_{(3)} + a_3 z_{(3)}^* = b_3, (60)$$

where we defined

$$a_3 = \frac{1}{(z_{(0)}^*)^2}, (61)$$

$$b_3 = -D_{(2)} + \frac{2\sigma_{(1)}^* \sigma_{(2)}^* - (\sigma_{(1)}^*)^3}{z_{(0)}^*}.$$
 (62)

Here,  $D_{(2)}$  is written as

$$D_{(2)} = -\frac{\sigma_{(2)}^* - (\sigma_{(1)}^*)^2}{z_{(0)}^*} + \frac{z_{(2)}^*}{(z_{(0)}^* - \epsilon^*)^2} - \frac{(z_{(1)}^*)^2}{(z_{(0)}^* - \epsilon^*)^3}.$$
 (63)

Using the relation (53) for Eq. (60), we obtain

$$z_{(3)} = \frac{b_3 - a_3 b_3^*}{1 - a_3 a_3^*}. (64)$$

In the similar manner, one can obtain iteratively nthorder roots  $z_{(n)}$ , which obeys an equation in the form of Eq. (52), and thus can use Eq. (53) to obtain  $z_{(n)}$ .

#### 0th and 1st order $(z_{(0)} = \epsilon)$ 7.5

Next, we investigate the vicinity of  $z = \epsilon$ , which is a pole of D. The other pole of D is z=0, which makes also C(z,z\*)divergent. Therefore, z = 0 and its neighbourhood are abandoned. Let us focus on a root around  $z = \epsilon$ .

We assume  $z = \epsilon + mz_{(1)} + O(m^2)$ . Then, the relevant terms in expansion series of C and D become

$$C_{(0)} = w - \epsilon + \frac{1}{\epsilon^*}, \tag{65}$$

$$D_{(-1)} = -\frac{1}{z_{(1)}^*}, (66)$$

where the index -1 means that the inverse of m appears because of the pole at  $\epsilon$ . Therefore, the lens equation at  $O(m^0)$ becomes linear in  $z_{(1)}^*$  without including  $z_{(1)}$ . Immediately, it determines  $z_{(1)}^*$ . Its complex conjugate becomes

$$z_{(1)} = -\frac{\epsilon}{(w^* - \epsilon^*)\epsilon + 1}. (67)$$

This shows a clear difference between  $z_{(0)} = \epsilon$  and  $z_{(0)} \neq \epsilon$ cases. Equation (51) for the latter case contains both  $z_{(1)}$ and  $z_{(1)}^*$ , so that we must use a relation such as Eq. (53).

## 2nd, 3rd and nth order $(z_{(0)} = \epsilon)$

Next, we consider the lens equation at  $O(m^1)$ , namely  $C_{(1)} = D_{(0)}$ . This determines  $z_{(2)}^*$  as

$$z_{(2)}^* = (z_{(1)}^*)^2 \left( C_{(1)} - \frac{1}{\epsilon^*} \right),$$
 (68)

where we may use

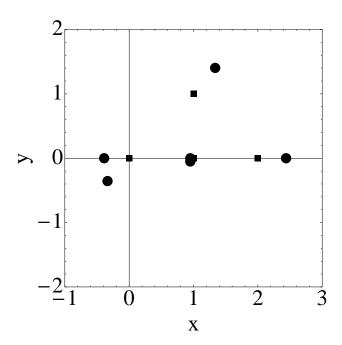


Figure 2. Perturbative image positions for a binary lens case. This plot corresponds to Tables 1 and 2. The lenses  $(e_1 = 0, e_2 =$ 1) and sources (w = 2 and w = 1+i) are denoted by filled squares. The image positions are denoted by filled disks. Perturbative images at the 1st, 2nd and 3rd orders are overlapped so that we cannot distinguish them in this figure.

$$C_{(1)} = -z_{(1)} - \frac{z_{(1)}^*}{(\epsilon^*)^2}. (69)$$

Let us consider  $O(m^2)$  to look for  $z_{(3)}$ . Equation of  $C_{(2)} = D_{(1)}$  provides  $z_{(3)}^*$  as

$$z_{(3)}^* = (z_{(1)}^*)^2 C_{(2)} + \frac{(z_{(1)}^*)^3}{(\epsilon^*)^2} + \frac{(z_{(2)}^*)^2}{z_{(1)}^*}, \tag{70}$$

where we can use

$$C_{(2)} = -z_{(2)} - \frac{z_{(2)}^*}{(\epsilon^*)^2} + \frac{(z_{(1)}^*)^2}{(\epsilon^*)^3}.$$
 (71)

By the same way, one can obtain perturbatively nth-order solutions  $z_{(n)}$  around  $z_{(0)} = \epsilon$ .

Table 2 shows an example of perturbative roots in the dual-complex-variables formalism and their convergence. Tables 1 and 2 suggest that the polynomial approach and the dual-complex-variables formalism are consistent with each other, regarding the true images. Figure 2 shows image positions on the lens plane, corresponding to these tables.

## PERTURBATIVE SOLUTIONS FOR ZZ\*-DUAL FORMALISM 2: LENSING BY N POINT MASS

The purpose of this section is to extend the proposed method to a general case of gravitational lensing by an arbitrary number of point masses.

The lens equation is written as

$$C(z, z^*) = \sum_{k=2}^{N} \nu_k D_k(z^*), \tag{72}$$

**Table 2.** Example of perturbative images via the dual-complex-variables formalism: We assume the same values for parameters as Table 1. Good agreements with these tables suggest a consistency between the single-complex-polynomial and the dual-complex-variables formalism, regarding the true images except for unphysical roots.

Case 1 (On-axis)	$\nu = 0.1$	e = 1	w = 2
Root	1	2	3
1st. 2nd. 3rd.	2.43921 2.43855 2.43858	-0.389214 -0.388551 -0.388519	0.95 0.95 0.949938
Lens Eq.	2.43858	-0.388517	0.949937

Case 2 (Off-axis)	$\nu = 0.1$	e = 1	w = 1 + i
Root	1	2	3
1st. 2nd. 3rd.	1.33716+1.40546 i 1.33632+1.40363 i 1.33634+1.40371 i	-0.337158-0.355459 i -0.336316-0.354881 i -0.336275-0.354839 i	0.95-0.05 i 0.95-0.05 i 0.95-0.05025 i
Lens Eq.	1.33633+1.40371 i	-0.336272-0.354835 i	0.950015-0.0502659 i

where  $C(z, z^*)$  was defined by Eq. (39) and we defined

$$D_k(z^*) = \frac{1}{z^*} - \frac{1}{z^* - \epsilon_*^*}. (73)$$

 $C(z,z^*)$  and  $D_k(z^*)$  in the lens equation (72) are expanded as

$$C(z,z^{*}) = \sum_{p_{2}=0}^{\infty} \sum_{p_{3}=0}^{\infty} \cdots \sum_{p_{N}=0}^{\infty} (\nu_{2})^{p_{2}} (\nu_{3})^{p_{3}} \cdots (\nu_{N})^{p_{N}} \times C_{(p_{2})(p_{3})\cdots(p_{N})}(z,z^{*}),$$

$$C(z^{*}) = \sum_{p_{2}=0}^{\infty} \sum_{p_{3}=0}^{\infty} \cdots \sum_{p_{N}=0}^{\infty} (\nu_{2})^{p_{2}} (\nu_{3})^{p_{3}} \cdots (\nu_{N})^{p_{N}}$$

$$C(z^{*}) = \sum_{p_{2}=0}^{\infty} \sum_{p_{3}=0}^{\infty} \cdots \sum_{p_{N}=0}^{\infty} (\nu_{2})^{p_{2}} (\nu_{3})^{p_{3}} \cdots (\nu_{N})^{p_{N}}$$

$$D_{k}(z^{*}) = \sum_{p_{2}=0}^{\infty} \sum_{p_{3}=0}^{\infty} \cdots \sum_{p_{N}=0}^{\infty} (\nu_{2})^{p_{2}} (\nu_{3})^{p_{3}} \cdots (\nu_{N})^{p_{N}} \times D_{k(p_{2})(p_{3})\cdots(p_{N})}(z^{*}),$$
(75)

where  $C_{(p_2)(p_3)\cdots(p_N)}$  and  $D_{k(p_2)(p_3)\cdots(p_N)}$  are independent of any  $\nu_i$ . We seek a solution in expansion series as

$$z = \sum_{p_2=0}^{\infty} \sum_{p_3=0}^{\infty} \cdots \sum_{p_N=0}^{\infty} (\nu_2)^{p_2} (\nu_3)^{p_3} \cdots (\nu_N)^{p_N} z_{(p_2)(p_3)\cdots(p_N)}, (76)$$

where  $z_{(p_2)(p_3)\cdots(p_N)}$  is a constant to be determined iteratively. The perturbed roots are normalised by the zeroth-order one as

$$\sigma_{(p_2)(p_3)\cdots(p_N)} = \frac{z_{(p_2)(p_3)\cdots(p_N)}}{z_{(0)\cdots(0)}}.$$
(77)

Equation (73) shows that  $D_k(z^*)$  has a pole at  $z^* = \epsilon_k^*$ . Therefore, we shall discuss two cases of  $z_{(0)} \neq \epsilon_k$  or  $z_{(0)} = \epsilon_k$ , separately.

## **8.1** Oth order $(z_{(0)\cdots(0)} \neq \epsilon_i \text{ for } i = 1, \cdots, N)$

Zeroth order solutions are obtained by solving the equation as

$$C(z, z^*) = 0. (78)$$

This has been solved for the binary lens case. The solution is given as

$$z_{(0)\cdots(0)} = Aw, \tag{79}$$

with the coefficient A defined by Eq. (49).

## **8.2** 1st order $(z_{(0)\cdots(0)} \neq \epsilon_i \text{ for } i = 1, \cdots, N)$

At the linear order in  $\nu_k$ , Eq. (72) is

$$C_{(0)\cdots(1_k)\cdots(0)} = \nu_k D_{k(0)\cdots(0)},$$
 (80)

where  $1_k$  denotes that the k-th index is the unity. This equation is rewritten as

$$z_{(0)\cdots(1_k)\cdots(0)} + a_{(0)\cdots(1_k)\cdots(0)} \times z_{(0)\cdots(1_k)\cdots(0)}^* = b_{(0)\cdots(1_k)\cdots(0)}, (81)$$

where we defined

$$a_{(0)\cdots(1_k)\cdots(0)} = \frac{1}{(z^*_{(0)\cdots(0)})^2},$$
 (82)

$$b_{(0)\cdots(1_k)\cdots(0)} = \frac{\epsilon_k^*}{z_{(0)\cdots(0)}^*(z_{(0)\cdots(0)}^* - \epsilon_k^*)}, \tag{83}$$

By using Eq. (53), we obtain

$$= \frac{b_{(0)\cdots(1_k)\cdots(0)}}{b_{(0)\cdots(1_k)\cdots(0)} - a_{(0)\cdots(1_k)\cdots(0)} b_{(0)\cdots(1_k)\cdots(0)}^*} \cdot \frac{b_{(0)\cdots(1_k)\cdots(0)} - a_{(0)\cdots(1_k)\cdots(0)} b_{(0)\cdots(1_k)\cdots(0)}^*}{1 - a_{(0)\cdots(1_k)\cdots(0)} a_{(0)\cdots(1_k)\cdots(0)}^*}.$$
 (84)

## **8.3** 2nd order $(z_{(0)\cdots(0)} \neq \epsilon_i \text{ for } i = 1, \cdots, N)$

Let us consider two types of second-order solutions as  $z_{(0)\cdots(2_k)\cdots(0)}$  and  $z_{(0)\cdots(1_k)\cdots(1_\ell)\cdots(0)}$  for  $k\neq \ell$ , separately.

First, we shall seek  $z_{(0)\cdots(2_k)\cdots(0)}$ . At  $O(\nu_k^2)$ , Eq. (72)

$$z_{(0)\cdots(2_k)\cdots(0)} + a_{(0)\cdots(2_k)\cdots(0)} z_{(0)\cdots(2_k)\cdots(0)}^*$$

$$= b_{(0)\cdots(2_k)\cdots(0)},$$
(85)

where we defined

$$a_{(0)\cdots(2_k)\cdots(0)} = \frac{1}{(z_{(0)\cdots(0)}^*)^2},$$
 (86)

$$b_{(0)\cdots(2_k)\cdots(0)} = -D_{k(0)\cdots(1_k)\cdots(0)} + \frac{\left(\sigma_{(0)\cdots(1_k)\cdots(0)}^*\right)^2}{z_{(0)\cdots(0)}^*}, (87) \qquad D_{(0)\cdots(-1_k)\cdots(0)} = -\frac{1}{z_{(0)\cdots(1_k)\cdots(0)}^*}$$

where  $D_{k(0)\cdots(1_k)\cdots(0)}$  is written as

$$D_{k(0)\cdots(1_k)\cdots(0)} = -z^*_{(0)\cdots(1_k)\cdots(0)}$$

$$\left(\frac{1}{(z^*_{(0)\cdots(0)})^2} - \frac{1}{(z^*_{(0)\cdots(0)} - \epsilon_k)^2}\right).(88)$$

By using the relation (53) for Eq. (85), we obtain

$$= \frac{b_{(0)\cdots(2_k)\cdots(0)}}{b_{(0)\cdots(2_k)\cdots(0)} - a_{(0)\cdots(2_k)\cdots(0)}b_{(0)\cdots(2_k)\cdots(0)}^*} \cdot \frac{b_{(0)\cdots(2_k)\cdots(0)} - a_{(0)\cdots(2_k)\cdots(0)}b_{(0)\cdots(2_k)\cdots(0)}^*}{1 - a_{(0)\cdots(2_k)\cdots(0)}a_{(0)\cdots(2_k)\cdots(0)}^*}.$$
 (89)

Next, let us determine  $z_{(0)\cdots(1_k)\cdots(1_\ell)\cdots(0)}$ . At  $O(\nu_k\nu_\ell)$ for  $k < \ell$ , Eq. (72) becomes

$$z_{(0)\cdots(1_{k})\cdots(1_{\ell})\cdots(0)} + a_{(0)\cdots(1_{k})\cdots(1_{\ell})\cdots(0)} z_{(0)\cdots(1_{k})\cdots(1_{\ell})\cdots(0)}^{*}$$

$$= b_{(0)\cdots(1_{k})\cdots(1_{\ell})\cdots(0)}, \qquad (90)$$

where we defined

$$a_{(0)\cdots(1_{k})\cdots(1_{\ell})\cdots(0)} = \frac{1}{(z_{(0)\cdots(0)}^{*})^{2}},$$
(91)  
$$b_{(0)\cdots(1_{k})\cdots(1_{\ell})\cdots(0)} = -D_{k(0)\cdots(1_{\ell})\cdots(0)} - D_{\ell(0)\cdots(1_{k})\cdots(0)} + \frac{2\sigma_{(0)\cdots(1_{k})\cdots(0)}^{*}\sigma_{(0)\cdots(1_{\ell})\cdots(0)}^{*}}{z_{(0)\cdots(0)}^{*}}.$$
(92)

Here,  $D_{k(0)\cdots(1_{\ell})\cdots(0)}$  and  $D_{\ell(0)\cdots(1_k)\cdots(0)}$  are written as

$$D_{k(0)\cdots(1_{\ell})\cdots(0)} = -z_{(0)\cdots(1_{\ell})\cdots(0)}^{*} \left(\frac{1}{(z_{(0)\cdots(0)}^{*})^{2}} - \frac{1}{(z_{(0)\cdots(0)}^{*} - \epsilon_{k})^{2}}\right), (93)$$

$$D_{\ell(0)\cdots(1_{k})\cdots(0)} = -z_{(0)\cdots(1_{k})\cdots(0)}^{*} \left(\frac{1}{(z_{(0)\cdots(0)}^{*})^{2}} - \frac{1}{(z_{(0)\cdots(0)}^{*} - \epsilon_{\ell})^{2}}\right). (94)$$

By using the relation (53) for Eq. (90), we obtain

$$\begin{split} z_{(0)\cdots(1_k)\cdots(1_\ell)\cdots(0)} \\ &= \frac{b_{(0)\cdots(1_k)\cdots(1_\ell)\cdots(0)} - a_{(0)\cdots(1_k)\cdots(1_\ell)\cdots(0)} b_{(0)\cdots(1_k)\cdots(1_\ell)\cdots(0)}^*}{1 - a_{(0)\cdots(1_k)\cdots(1_\ell)\cdots(0)} a_{(0)\cdots(1_k)\cdots(1_\ell)\cdots(0)}^*}. \end{split}$$

# 0th and 1st order $(z_{(0)\cdots(0)} = \epsilon_k)$

Next, we investigate the vicinity of  $z = \epsilon_k$ , which is a pole of  $D_k$ . The other pole of  $D_k$  is z = 0, which makes  $C(z, z^*)$ divergent. Therefore, z = 0 and its neighbourhood are abandoned. Let us focus on a root around

$$z_{(0)\cdots(0)} = \epsilon_k. \tag{96}$$

If we admitted  $z_{(0)\cdots(1_{\ell})\cdots(0)}$  around  $\epsilon_k$  for  $l\neq k$ , only the  $D_k$  function would contain the inverse of  $\nu_{\ell}$ , which introduces a term at  $O(\nu_k/\nu_\ell)$  in the lens equation and leads to inconsistency. Namely, the lens equation prohibits  $z_{(0)\cdots(1_{\ell})\cdots(0)}$  around  $\epsilon_k$  for  $l\neq k$ . This agrees with the polynomial case. We thus assume  $z = \epsilon_k + \nu_k z_{(0)\cdots(1_k)\cdots(0)} + \nu_k z_{(0)\cdots(1_k)\cdots(0)}$  $O(\nu_k^2)$ . Then, we obtain

$$C_{(0)\cdots(0)} = w - \epsilon_k + \frac{1}{\epsilon_k^*}, \tag{97}$$

$$D_{(0)\cdots(-1_k)\cdots(0)} = -\frac{1}{z_{(0)\cdots(1_k)\cdots(0)}^*}, \tag{98}$$

where  $-1_k$  means that the inverse of  $\nu_k$  appears because of the pole at  $\epsilon_k$ . Therefore, the lens equation at  $O(\nu_k^0)$  becomes linear in  $z^*_{(0)\cdots(1_k)\cdots(0)}$  without including  $z_{(0)\cdots(1_k)\cdots(0)}$ . Immediately, it determines  $z^*_{(0)\cdots(1_k)\cdots(0)}$ . Hence, its complex conjugate provides

$$z_{(0)\cdots(1_k)\cdots(0)} = -\frac{\epsilon_k}{(w^* - \epsilon_k^*)\epsilon_k + 1}.$$
 (99)

## **2nd order** $(z_{(0)\cdots(0)} = \epsilon_k)$

Here, we consider the lens equation at  $O(\nu_k^1)$ , namely  $C_{(0)\cdots(1_k)\cdots(0)} = D_{(0)\cdots(0)}$ , where

$$D_{(0)\cdots(0)} = \frac{1}{\epsilon_k^*} + \frac{z_{(0)\cdots(2_k)\cdots(0)}^*}{(z_{(0)\cdots(1_k)\cdots(0)}^*)^2}.$$
 (100)

Hence, we obtain  $z_{(0)\cdots(2_k)\cdots(0)}^*$  and thereby its complex conjugate as

$$z_{(0)\cdots(2_k)\cdots(0)} = \left(z_{(0)\cdots(1_k)\cdots(0)}\right)^2 \left(C_{(0)\cdots(1_k)\cdots(0)}^* - \frac{1}{\epsilon_k^*}\right), (101)$$

where  $C_{(0)\cdots(1_k)\cdots(0)}$  becomes

$$C_{(0)\cdots(1_k)\cdots(0)} = -\left(z_{(0)\cdots(1_k)\cdots(0)} + \frac{z_{(0)\cdots(1_k)\cdots(0)}^*}{\epsilon_k^{*2}}\right). \quad (102)$$

Next, we consider a root at  $O(\nu_k^1 \nu_\ell^1)$ , where we can assume  $k < \ell$  without loss of generality. At this order, the inverse of  $\nu_k$  appears. The lens equation at  $O(\nu_\ell^1)$  becomes

$$C_{(0)\cdots(1_{\ell})\cdots(0)} = D_{k(0)\cdots(-1_{k})\cdots(0)} + D_{\ell(0)\cdots(0)}, \tag{103}$$

$$D_{k(0)\cdots(-1_k)\cdots(1_\ell)\cdots(0)} = \frac{z_{(0)\cdots(1_k)\cdots(1_\ell)\cdots(0)}^*}{(z_{(0)\cdots(1_k)\cdots(0)}^*)^2}.$$
 (104)

Hence, we obtain  $z^*_{(0)\cdots(1_k)\cdots(1_\ell)\cdots 0)}$  and thereby its complex conjugate as

$$z_{(0)\cdots(1_{k})\cdots(0)}$$

$$= (z_{(0)\cdots(1_{k})\cdots(0)})^{2}$$

$$\times (C_{(0)\cdots(1_{\ell})\cdots(0)}^{*} - D_{\ell(0)\cdots(0)}^{*}), \qquad (105)$$

where  $C_{(0)\cdots(1_{\ell})\cdots(0)}$  and  $D_{\ell(0)\cdots(0)}$  are written as

$$C_{(0)\cdots(1_{\ell})\cdots(0)} = -z_{(0)\cdots(1_{\ell})\cdots(0)} - \frac{z_{(0)\cdots(1_{\ell})\cdots(0)}^*}{\epsilon_h^{*2}}, \quad (106)$$

$$D_{\ell(0)\cdots(0)} = \frac{1}{\epsilon_*^*} - \frac{1}{\epsilon_*^* - \epsilon_*^*}. \tag{107}$$

This direct computation shows that  $z_{(0)\cdots(1_k)\cdots(1_\ell)\cdots(0)}$  does not exist because  $z_{(0)\cdots(1_{\ell})\cdots(0)}$  is prohibited in the vicinity of  $\epsilon_k$ . This is also consistent with the polynomial case at the second order.

#### 8.6 Magnifications

Before closing this paper, it is worthwhile to mention magnifications by N point-mass lensing in the framework of the present perturbation theory that is intended to solve the lens equation to obtain image positions. The amplification factor is the inverse of the Jacobian for the lens mapping. It is expressed as

$$A \equiv \left(\frac{\partial \beta}{\partial \theta}\right)^{-1}$$

$$= \left(\frac{\partial (w, w^*)}{\partial (z, z^*)}\right)^{-1}$$

$$= \left(\left|\frac{\partial w}{\partial z}\right|^2 - \left|\frac{\partial w}{\partial z^*}\right|^2\right)^{-1}, \tag{108}$$

where the terms in the last line can be computed directly by a derivative of Eq. (3), the lens equation in a complex notation. Amplifications of each image are obtained by substituting its image position into Eq. (108). Practical numerical estimations may follow this procedure. For illustrating this, Figs. 3 and 4 show examples of light curves by a binary lens via the perturbative approach. These curves are well reproduced. However, double peaks due to caustic crossings cannot be reproduced by the present method.

As an approach enabling a simpler argument before going to numerical estimations, we use the functional form of perturbed image positions. In the perturbation theory, lensed images can be split into two groups. One is that their zeroth-order root is not located at a lens object  $(z_{(0)\cdots(0)} \neq \epsilon_k)$ . In the other group, zeroth-order roots originate from a lens position at  $\epsilon_k$ . We call the former and latter ones mutually-interacting and self-interacting images, respectively, because all the lens objects make contributions to mutually-interacting images at the linear order as shown by Eq. (84). On the other hand, self-interacting images are influenced only by the nearest lens object at  $\epsilon_k$  at the linear and even at the second orders as shown by Eqs. (99) and (101). Figure 5 shows graph representations for the two groups of images.

For the simplicity, we consider stretching of images roughly as  $|\partial z/\partial w|$ , though rigorously speaking it must be the amplification. Table 1 and Equation (76) mean that the complex derivative becomes for mutually-interacting images

$$\frac{\partial z}{\partial w} = \frac{\partial z_{(0)\cdots(0)}}{\partial w} + \sum_{k} \nu_{k} \frac{\partial z_{(0)\cdots(1_{k})\cdots(0)}}{\partial w}, \tag{109}$$

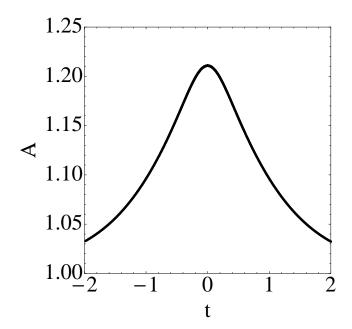
and for self-interacting images

$$\frac{\partial z}{\partial w} = \nu_k \frac{\partial z_{(0)\cdots(1_k)\cdots(0)}}{\partial w},\tag{110}$$

where we used that  $\epsilon_k$  is a constant.

For the simplicity, we assume  $\nu_k = O(1/N)$  for a large N case. Then, the linear order term in self-interacting images is O(1/N), and thus they become negligible as  $N \to \infty$ . On the other hand, mutually-interacting ones have non-vanishing terms even at the zeroth order. Hence, they can play a crucial role.

However, we should take account of a spatial distribution of lens objects. If they are clustering and thus dense at a certain region, then the total flux of light through such a dense region is not negligible any more. Let us denote the fraction of the clustering particles by f. Total contributions from such clustering self-interacting images are estimated approximately as a typical image magnification multiplied by the number of the particles, namely  $fN \times \nu_k (\sim 1/N) = O(f)$ , which does not vanish even as



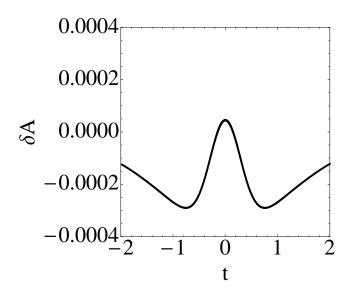
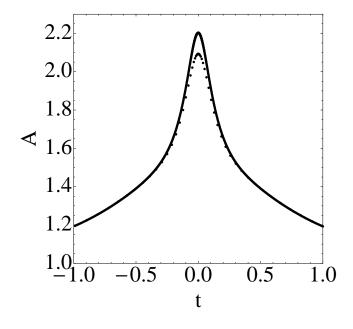
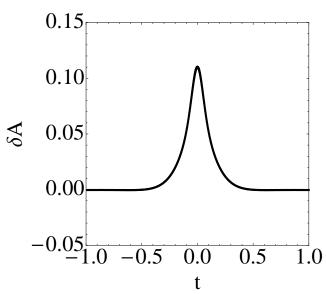


Figure 3. Light curves by two methods. One is based on a numerical case that the lens equation is solved numerically. The other is due to the first order approximation. The top figure shows that the two curves are overlapped, where A denotes the total amplification. The bottom panel shows the residual by the two methods. The residual is defined as the difference between A computed numerically and A in the linear approximation. We assume the source trajectory as w=1.4+it. Here, the time t is in units of the Einstein cross time, which is defined as  $\theta_E/v_\perp$  for the transverse angular relative velocity. The lens parameters are  $\nu_2=0.1$  and e=1.

 $N \to \infty$ . Figures 6 and 7 show an example of a large N case, where N is chosen as 1000.



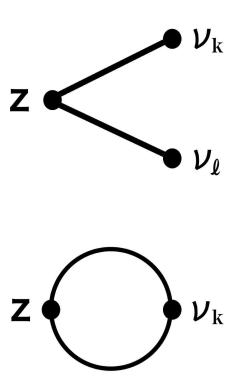


**Figure 4.** Light curves by two methods. In this figure, we assume a different source trajectory as w=0.8+it. The lens parameters are the same as  $\nu_2=0.1$  and e=1 in Fig. 3. The solid curve in the top panel denotes a case when the lens equation is numerically solved. The dotted curve is drawn by using the linear order approximation. The bottom panel shows the residual between the two curves.

## 9 CONCLUSION

Under a small mass-ratio approximation, this paper developed a perturbation theory of N coplanar (in the thin lens approximation) point-mass gravitational lens systems without symmetries on a plane. The system can be separated into a single mass lens as a background and its perturbation due to the remaining point masses.

First, we investigated perturbative structures of the single-complex-variable polynomial, into which the lens



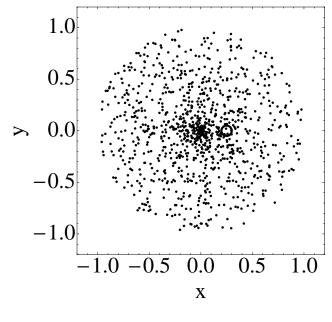
**Figure 5.** Graph representations of interactions among point masses for images at the second order level. The top and bottom graphs represent a mutually-interacting image and a self-interacting one, respectively.

equation is embedded. What we showed is that some of zeroth-order roots of the polynomial do not satisfy the lens equation and thus are unphysical. This inclusion of correct but unphysical roots is consistent with the earlier work on a theorem on the maximum number of lensed images (Rhie 2001, 2003).

Next, the dual-complex-variables formalism was proposed to avoid inclusions of unphysical roots. We presented an explicit form of perturbed image positions as a function of source and lens positions. As a key tool for perturbative computations, Eq. (53) was also found. For readers' convenience, the perturbative roots are listed in Table 3.

There are numerous possible applications along the course of the perturbation theory of N point-mass gravitational lens systems. For instance, it will be interesting to study lensing properties such as magnifications by using the functional form of image positions.

Furthermore, the validity of the present result may be limited in the weak field regions. It is important also to extend the perturbation theory to a domain near (and possibly inside) the caustics. Then, positions of images with the maximum number would be written as a function of source and lens positions. The present perturbation method considers only the images which exist in the small mass limit as  $\nu_i \to 0$ . Consequently, the number of images obtained



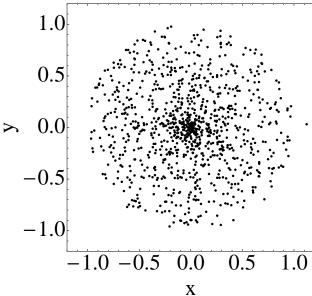


Figure 6. Example of a large N case. Here, we assume a truncated isothermal sphere projected onto a single lens plane with N=1000, where the truncation radius is the unity. For the simplicity, we assume equal masses. The source located at 0.25 is denoted by the circle. The top figure shows locations of the N point masses on the lens plane. The bottom shows a plot of image positions by using the perturbative solutions at the second order. In practice, the linear-order and second-order roots make no difference distinguishable by eyes in the figure.

by the present perturbation method is less than the maximum number for a N point-mass lens. This suggests that other images do not have the small mass limit. This is also in agreement with previous works. For instance, the appearance of the maximum number of images for a binary lens requires a finite mass ratio and the caustic crossing (Schneider and Weiss 1986).

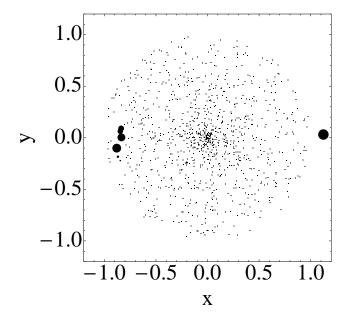


Figure 7. Plot of image positions with lensing amplification for a case of N=1000. The source and lenses are the same as those in Fig. 6. Here, we take account of amplifications by lensing. The area of a disk corresponding to each image is proportional to the magnification factor in arbitrary units. Large amplifications near  $\pm 1$  are caused by the mutually-interacting images. On the other hand, a concentration of small but many images around the center are due to the self-interacting images, because lens objects have a large number density there. These three regions may correspond to three images for a singular isosphere lens in the limit of  $N\to\infty$ .

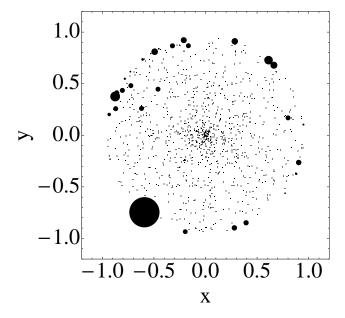


Figure 8. Einstein ring broken by the lens discreteness due to the finite-N effect. The lenses are the same as those in Figs. 6 and 7. The source is located at the origin of the coordinates. Amplifications are taken into account. The area denotes the magnification factor in arbitrary units.

Table 3. List of the coefficients in perturbative positions of images lensed by N point masses: The image positions are expressed in the form of  $z = \sum_{p_2} \cdots \sum_{p_N} (\nu_2)^{p_2} \cdots (\nu_N)^{p_N} z_{(p_2) \cdots (p_N)}$ . The top and bottom panels show the cases of  $z_{(0) \cdots (0)} = \epsilon_i$  and  $z_{(0) \cdots (0)} \neq \epsilon_i$ , respectively. In the columns, "None" means that the corresponding coefficient does not exist.

Case 1:	$z_{(0)\cdots(0)} \neq$	$ \stackrel{\prime}{\epsilon} \epsilon_i \ (i=1,\cdots,N) $
$z_{(0)\cdots(0)}$	Eq. (79)	
$z_{(0)\cdots(1_k)\cdots(0)}$	Eqs. (82)-	(84)
$z_{(0)\cdots(2_k)\cdots(0)}$	Eqs. (86)-	(89)
$z_{(0)\cdots(1_k)\cdots(1_\ell)\cdots(0)}$	Eqs. (91)-	(95)
Case 2:		$z_{(0)\cdots(0)}=\epsilon_k$
$z_{(0)\cdots(0)}$		Eq. (96)
$z_{(0)\cdots(1_k)\cdots(0)}$		Eqs. (99)
$z_{(0)\cdots(1_\ell)\cdots(0)}$ for $\ell$	$2 \neq k$	None
$z_{(0)\cdots(2_k)\cdots(0)}$		Eq. (101)
$z_{(0)\cdots(1_k)\cdots(1_\ell)\cdots(0)}$	for $\ell \neq k$	None

#### ACKNOWLEDGMENTS

The author would like to thank S. Mao, N. Rattenbury and E. Kerins for the hospitality at the Manchester Microlensing Conference, where this work was initiated. He is grateful also to D. Bennett and Y. Muraki for stimulating conversations at the conference. This work was supported in part by a Japanese Grant-in-Aid for Scientific Research from the Ministry of Education, No. 19035002.

## REFERENCES

An, J. H., 2007, MNRAS, 376, 1814

Asada H., 2002a, A&A, 390, L11

Asada H., 2002b, ApJ, 573, 825

Asada H., Kasai T., Kasai M., 2002c, Prog. Theor. Phys.,  $108,\,1031$ 

Asada H., Hamana T., Kasai M., 2003, A&A, 397, 825

Asada H., Kasai T., Kasai M., 2004, Prog. Theor. Phys., 112, 241

Bayer, J., Dyer, C. C., Giang, D., 2006, Gen. Rel. Grav., 38, 1379

Beaulieu, J. P., et al., 2006, Nature, 439, 437

Bond, I. A., et al., 2004, ApJ, 606, L155

Borgeest, U., 1983, A&A, 128, 162

Bourassa, R. R., Kantowski R., Norton, T. D., 1973, ApJ, 185, 747

Bourassa, R. R. Kantowski, R., 1975, ApJ, 195, 13

Bozza V., 1999, A&A, 348, 311

Bray, I., 1984, MNRAS, 208, 511

Gaudi, B. S., et al., 2008, Science, 319, 927

Gould, A., Loeb, A., 1992, ApJ, 396, 104

Jeong, Y., Han, C. Park, S. 1999, ApJ, 511, 569

Khavinson, D. Neumann, G. 2006, Proc. Amer. Math. Soc. 134, 1077

Khavinson, D. Neumann, G. 2008, Not. Amer. Math. Soc. 55, 666

Mao, S. Paczynski, B. 1991, ApJ, 374, 37L

Mao, S., Petters, A. Witt, H. J. 1997 in *Proceedings* of the Eighth Marcel Grossmann Meeting on General Relativity, Ed. R. Ruffini, (Singapore, World Scientific) astro-ph/9708111

Miyamoto, M. Yoshii, Y. 1995, AJ, 110, 1427

Refregier, A., 2003, ARAA, 41, 645

Rhie, S. H., 2001, arXiv:astro-ph/0103463

Rhie, S. H., 2003, arXiv:astro-ph/0305166

Safizadeh, N., Dalal N. Griest, K., 1999, ApJ, 522, 512

Schneider, P., Weiss, A., 1986, A&A. 164, 237

Schneider P., Ehlers J., Falco E. E., 1992, *Gravitational Lenses* (Springer-Verlag)

Schneider, P., 2006 Extragalactic Astronomy And Cosmology: An Introduction (Heidelberg, Springer-Verlag)

Schramm, T., 1990, A&A, 231, 19

van der Waerden, B. L., 1966, Algebra I (Heidelberg, Springer-Verlag)

Walker, M. A. 1995, ApJ, 453, 37

Wambsganss, J., 2006, in *Proceedings of the 33rd Saas-Fee Advanced Course* (Heidelberg, Springer-Verlag): arXiv: astro-ph/0604278

Weinberg, S. 2008, *Cosmology* (Oxford: Oxford Univ. Press)

Witt, H. J., 1990, A&A. 236, 311

Witt, H. J., 1993, ApJ, 403, 530

Witt, H. J. Petters, A., 1993, J. Math. Phys. 34, 4093

Witt, H. J. Mao, S., 1995, ApJ. 447, L105

This paper has been typeset from a TEX/  $\LaTeX$  file prepared by the author.