Spin squeezing of atomic ensembles by multi-colour quantum non-demolition measurements

M. Saffman¹, D. Oblak², J. Appel², and E. S. Polzik²

¹ Department of Physics, University of Wisconsin,
1150 University Avenue, Madison, Wisconsin 53706

² Danish National Research Foundation Centre for Quantum Optics (QUANTOP),
Niels Bohr Institute, Copenhagen University, Blegdamsvej 17, DK- 2100 Copenhagen Ø, Denmark
(Dated: November 10, 2018)

We analyze the creation of spin squeezed atomic ensembles by simultaneous dispersive interactions with several optical frequencies. A judicious choice of optical parameters enables optimization of an interferometric detection scheme that suppresses inhomogeneous light shifts and keeps the interferometer operating in a balanced mode that minimizes technical noise. We show that when the atoms interact with two-frequency light tuned to cycling transitions the degree of spin squeezing ξ^2 scales as $\xi^2 \sim 1/d$ where d is the resonant optical depth of the ensemble. In real alkali atoms there are loss channels and the scaling may be closer to $\xi^2 \sim 1/\sqrt{d}$. Nevertheless the use of two-frequencies provides a significant improvement in the degree of squeezing attainable as we show by quantitative analysis of non-resonant probing on the Cs D1 line. Two alternative configurations are analyzed: a Mach-Zehnder interferometer that uses spatial interference, and an interaction with multi-frequency amplitude modulated light that does not require a spatial interferometer.

PACS numbers: 42.50.Nn, 42.50.Lc, 32.80.Qk, 03.65.Ta

I. INTRODUCTION

Coupling between light beams and atomic ensembles is of interest for processing and storing quantum information, and for enabling high precision measurements of fundamental physical quantities[1]. Recent developments in atomic clocks have demonstrated a measurement uncertainty that is limited by the quantum projection noise of atomic spin measurements[2]. Reductions in the measurement uncertainty may be achieved by using spin squeezed states (SSS) of atomic ensembles [3, 4]. Such states were generated using an off-resonant quantum nondemolition (QND) interaction with a coherent light beam [5, 6]. Preparation of an atomic sample in a SSS reduces the variance of a projective measurement of the spin by a factor of $\xi^2 = 1/(1 + \kappa^2)$ below that of an ensemble prepared in a coherent spin state (CSS). Here κ is a constant proportional to the light matter interaction strength. Development of techniques for generating strongly squeezed atomic samples is therefore of great interest as a route to improving the precision of atomic

Spin squeezed states can be generated via a QND interaction described by a Hamiltonian of the form $\mathcal{H}_{\text{QND}} \sim \hat{F}_z \hat{S}_z$, with $\hat{\mathbf{F}}$ and $\hat{\mathbf{S}}$ referring to spin degrees of freedom of the atoms and the light respectively. In this paper we will focus on the situation where the atomic pseudospin $\hat{\mathbf{F}}$ is defined in the basis $|3\rangle = |f = 3, m_f = 0\rangle$ and $|4\rangle = |f = 4, m_f = 0\rangle$ corresponding to the clock transition between f = 3 and f = 4 ground state hyperfine levels in Cs. The optical pseudospin operator $\hat{\mathbf{S}}$ may be defined in a basis of polarization, spatial, or frequency modes of the light. One of the challenges encountered in preparation of spin squeezing is the fact that the above QND Hamiltonian is only an approxima-

tion that neglects additional aspects of the light-matter interaction which serve to reduce the usable amount of squeezing. For example in the case of polarization dependent optical Faraday rotation there are nonlinear terms in the atomic tensor polarizability which give a non QND like interaction[7, 8] leading to decoherence of atomic superposition states. We will consider \hat{z} polarized light beams as was used in our recent observation of Rabi oscillations on the Cs clock transition[9]. The \hat{z} polarized light couples to the atomic basis states without any nonlinear terms. Nevertheless spatial inhomogeneity of the light-atom coupling strength leads to inhomogeneous atomic phase shifts. It is still possible to obtain a strongly squeezed ensemble characterized by a nonsymmetric entanglement measure in this situation[10]. However, the presence of inhomogeneous coupling is problematic in the context of reducing projection noise in atomic clock experiments, since it limits the fidelity with which ensemble rotation operations can be performed[11].

In this paper we study the use of multi-frequency light beams for creating SSS. It was first shown in [12] that also with multiple probe frequencies a QND interaction can be obtained. Here we consider a pair of two-frequency amplitude modulated light fields that are analogous to a carrier suppressed frequency modulation (FM) spectroscopy[13]. We use carrier frequencies symmetrically placed with respect to an atomic resonance to engineer an effective QND interaction, while canceling inhomogeneous light shifts. In the spirit of Ref. [10] multiple frequencies encoded in a light beam with a common spatial mode provides a convenient method to ensure the matched interactions needed for nonsymmetric entanglement generation. We proceed in Sec. II by recalling the form of the interaction between an atomic ensemble and an off-resonant light field and estimate the degree of

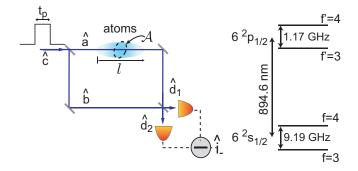


FIG. 1: (color online) Interferometric setup for QND measurement of atomic spin on the Cs D1 line. The coherent state input mode \hat{c} is split into two equal intensity parts at the first beamsplitter, and then recombined at the output beamsplitter to give output modes \hat{d}_1 , \hat{d}_2 that are measured by photodetectors to generate a difference current \hat{i}_- .

squeezing obtainable by probing of the Cs D1 line. We show that the interaction with a linearly polarized single frequency probe beam suffers from inhomogeneous light shifts. The inhomogeneous shifts can be eliminated using two probe beams of different frequencies in a Mach-Zehnder interferometer as discussed in Sec. III. Provided the number of photons is large compared to the number of atoms this interaction has the potential for producing SSS without unwanted inhomogeneous light shifts. For an idealized light-atom interaction the twofrequency technique leads to spin squeezing that scales as $\xi^2 \sim 1/d$ where d is the resonant optical depth of the ensemble. Although loss channels on the Cs D1 line limit the asymptotic squeezing to $\xi^2 \sim 1/\sqrt{d}$ we show nevertheless that the quantitative performance is better than for one-frequency probing.

In Sec. IV we present an alternative configuration which eliminates the spatial Mach-Zehnder interferometer in favor of frequency domain phase shifts. This is attractive since it removes the requirement of mechanical stability inherent in using an interferometer. We conclude in Sec. V with a discussion of the results obtained.

II. QND MEASUREMENT WITH A SINGLE PROBE BEAM

Consider an interferometric measurement of the collective atomic spin using the arrangement shown in Fig. 1. This type of setup has been analyzed in detail in several papers[14, 15] and we will limit ourselves to a brief discussion in order to define notation to be used in what follows. An input beam in a coherent state is split into two parts with equal amplitudes. A cloud of atoms placed in one arm of the Mach-Zehnder imparts a phase shift on the light. The phase shift is transformed into an electronic signal by measuring the difference of the photocurrents of the output detectors. Essentially this configuration was used in Ref. [9] except that the probing light was tuned

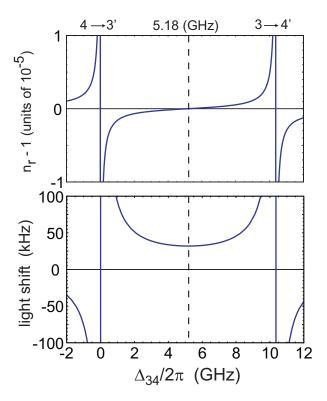


FIG. 2: (color online) Refractive index and differential light shift near the D1 line for \hat{z} polarized light, an atomic density of 1×10^{11} cm⁻³ prepared with $\langle \hat{F}_z \rangle = 0$, $\mathcal{A} = \pi w^2$ with $w = 20 \ \mu\text{m}$, and an optical power of $P = 10^{-6}$ W.

close to the Cs D2 line, instead of the D1 line considered here.

The QND interaction generating spin squeezing in our system is governed by the Hamiltonian \mathcal{H}_{QND} ~ $\hat{F}_z(\hat{N}_{\rm ph}/2 + \hat{S}_z)$ where $\hat{F}_z = \sum_{i=1}^{N_{\rm at}} \hat{f}_z^{(i)}$, and \hat{S}_z are operators for the z component of collective atomic[16] and photonic spins respectively and $\hat{N}_{\rm ph}$ is the photon number operator (for convenience we set $\hbar = 1$). The dimensionless single particle pseudospin operators are $\hat{f}_x^{(i)} = \frac{1}{2} \left(\hat{\rho}_{34}^{(i)} + \hat{\rho}_{43}^{(i)} \right), \ \hat{f}_y^{(i)} = -\frac{i}{2} \left(\hat{\rho}_{34}^{(i)} - \hat{\rho}_{43}^{(i)} \right),$ $\hat{f}_z^{(i)}=\frac{1}{2}\left(\hat{
ho}_{44}^{(i)}-\hat{
ho}_{33}^{(i)}\right)$ for the atoms, while the continuous operators describing the light field are written as $\hat{S}_x = \frac{1}{2} \left(\hat{a}^{\dagger} \hat{b} + \hat{b}^{\dagger} \hat{a} \right) t_{\text{p}}, \ \hat{S}_y = -\frac{i}{2} \left(\hat{a}^{\dagger} \hat{b} - \hat{b}^{\dagger} \hat{a} \right) t_{\text{p}}, \ \hat{S}_z =$ $\frac{1}{2}\left(\hat{a}^{\dagger}\hat{a}-\hat{b}^{\dagger}\hat{b}\right)t_{\mathrm{p}}$. Here $\hat{\rho}_{jk}^{(i)}$ are ground state matrix elements of the single atom slowly varying density operator, \hat{a} is the annihilation operator for the field that interacts with the atoms, and b is the annihilation operator for the local oscillator field in the lower arm of the interferometer which has no direct interaction with the atoms. The above definitions are supplemented by the number operators for atoms and photons: $\hat{N}_{\rm at} = \sum_{i=1}^{N_{\rm at}} \left(\hat{\rho}_{33}^{(i)} + \hat{\rho}_{44}^{(i)}\right)$ and $\hat{N}_{\rm ph} = t_{\rm p} \left(\hat{a}^{\dagger} \hat{a} + \hat{b}^{\dagger} \hat{b} \right)$, with $t_{\rm p}$ the duration of the light pulse.

The probe beam refractive index and differential light shift of the clock states $|3\rangle, |4\rangle$ are shown in Fig. 2 for light of wavelength λ and frequency ω that is near resonant with the D1 line of Cs. A probe beam tuned to the zero index shift point indicated in Fig. 2 receives equal and opposite phase shifts from population in the f=3 and f=4 states. The effective refractive index is therefore proportional to the population difference of these states and is given by $n_r=1-\frac{\lambda}{2\pi l}2\langle\hat{F}_z\rangle\tilde{\kappa}$. When the probe light is π polarized (linearly polarized along \hat{z}) the interaction constant is

$$\tilde{\kappa} = \left(\frac{\lambda^2}{2\pi\mathcal{A}}\right) \frac{\frac{2\Delta_{34}}{\gamma}}{1 + \frac{4\Delta_{34}^2}{\gamma^2}},\tag{1}$$

 \mathcal{A} is the transverse area of the light beam and atomic ensemble, l is the length of the ensemble, $\Delta_{jk} = \omega - (E_{6p_{1/2},f'=j} - E_{6s_{1/2},f=k})/\hbar$ is the detuning of the probe beam from the corresponding optical transition, and γ is the radiative linewidth (FWHM) of the excited states. We assume that the atoms are cold so that it is not necessary to account for the presence of Doppler broadening.

In the limit of large detuning where the photon scattering rate and accompanying population changes are small the pseudospin operators transform as $\hat{\mathbf{F}}^{\text{out}} = \hat{\mathbf{R}}_z(\hat{\theta}_{\text{at}})\hat{\mathbf{F}}^{\text{in}}$, $\hat{\mathbf{S}}^{\text{out}} = \hat{\mathbf{R}}_z(\hat{\theta}_{\text{ph}})\hat{\mathbf{S}}^{\text{in}}$, with

$$\hat{\mathbf{R}}_z(\hat{\theta}) = \begin{pmatrix} \cos(\hat{\theta}) & \sin(\hat{\theta}) & 0 \\ -\sin(\hat{\theta}) & \cos(\hat{\theta}) & 0 \\ 0 & 0 & 1 \end{pmatrix}.$$

It follows from the form of $\mathcal{H}_{\mathrm{QND}}$ that the rotation angles are

$$\hat{\theta}_{\rm at} = 2\tilde{\kappa}(\hat{N}_{\rm ph}/2 + \hat{S}_z^{\rm in}) \tag{2a}$$

$$\hat{\theta}_{\rm ph} = -2\tilde{\kappa}\hat{F}_z^{\rm in}.\tag{2b}$$

These angles characterize the strength of the light-atom coupling.

Consider atoms and photons prepared in CSS's as shown in Fig. 3. The atomic pseudospin is aligned such that $\langle \hat{F}_x^{\text{in}} \rangle = \langle \hat{F}_z^{\text{in}} \rangle = 0$, and $\langle \hat{F}_y^{\text{in}} \rangle = \langle \hat{N}_{\text{at}} \rangle / 2 = N_{\text{at}} / 2$. For the atoms, we may assume that we prepared the CSS by starting with a definite number of atoms in $|3\rangle$ so that initially $\langle \hat{F}_z \rangle = -N_{\rm at}/2$ and then used a perfect $\pi/2$ pulse to create the state with $\langle \hat{F}_y \rangle = N_{\rm at}/2$. The variances of the prepared state are $\langle (\Delta \hat{F}_x^{\rm in})^2 \rangle = \langle (\Delta \hat{F}_z^{\rm in})^2 \rangle = N_{\rm at}/4$ and $\langle (\Delta \hat{F}_{y}^{\text{in}})^{2} \rangle = 0$. As for the light, the input port of the interferometer divides the light equally between the two arms giving $\langle \hat{S}_y^{\text{in}} \rangle = \langle \hat{S}_z^{\text{in}} \rangle = 0$, $\langle \hat{S}_x^{\text{in}} \rangle = \langle \hat{N}_{\text{ph}} \rangle / 2 =$ $N_{\rm ph}/2$ and input variances $\langle (\Delta \hat{S}_x^{\rm in})^2 \rangle = \langle (\Delta \hat{S}_y^{\rm in})^2 \rangle =$ $\langle (\Delta \hat{S}_z^{\rm in})^2 \rangle = N_{\rm ph}/4.$ With these initial conditions we have $\langle \hat{\theta}_{\rm ph} \rangle = 0$ but $\langle \hat{\theta}_{\rm at} \rangle \neq 0$ due to the presence of a nonzero differential light shift of the atomic states. We will return to the significance of the light shift below.

To lowest order in the interaction strength we find the

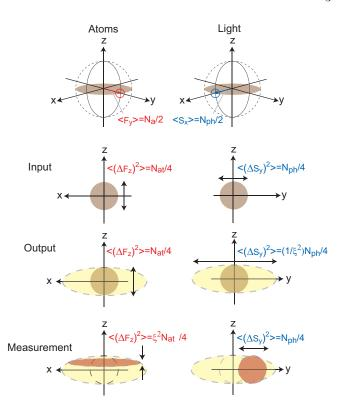


FIG. 3: (color online) Bloch sphere representation of CSS of atoms and light. The top two rows show the initial states and their fluctuations. The output states after the interaction show that the atoms and light are rotated about the z axis leading to unequal fluctuations transverse to the mean spin directions. Measurement of the light with quantum limited uncertainty projects the atoms into a SSS with the variance of \hat{F}_z reduced by a factor of ξ^2 .

output variance of the light is

$$\langle (\Delta \hat{S}_y^{\text{out}})^2 \rangle = \langle (\Delta \hat{S}_y^{\text{in}})^2 \rangle + (2\tilde{\kappa})^2 \langle \Delta (\hat{F}_z^{\text{in}} \hat{S}_x^{\text{in}})^2 \rangle$$
$$= \frac{N_{\text{ph}}}{4} (1 + \kappa^2). \tag{3}$$

where $\kappa^2 = \frac{1}{4}\tilde{\kappa}^2 N_{\rm at} N_{\rm ph}$.

To be of use, the operators for the light interacting with the atoms in one arm of a Mach - Zehnder interferometer as shown in Fig. 1, must be related to a light observable at the interferometer output. To that end, we choose the phase of the interferometer so that the powers in the two outputs are equal. At this position the interferometer has the greatest sensitivity to anticipated phase changes from the atomic sample and, additionally, any classical noise on the laser power is rejected. The field operators at the output beam splitter shown in Fig. 1 are related to the internal fields by $\hat{d}_1 = \frac{1}{\sqrt{2}}(\hat{a} + i\hat{b}),$ $\hat{d}_2 = \frac{1}{\sqrt{2}}(\hat{a} - i\hat{b})$. Consequently, the components of the light operator $\hat{\mathbf{S}}$ transform as $\hat{S}_{dx} = \hat{S}_z$, $\hat{S}_{dy} = -\hat{S}_x$, $\hat{S}_{dz} = -\hat{S}_{y}$ where subscript d refers to the interferometer output fields. The output beams are detected and the photocurrents subtracted. The difference photocurrent is proportional to $\hat{\imath}_{-} = \hat{d}_{1}^{\dagger}\hat{d}_{1} - \hat{d}_{2}^{\dagger}\hat{d}_{2} = 2\hat{S}_{dz} = -2\hat{S}_{y}$. Combining with Eq. (3) we have $\langle \hat{\imath}_{-} \rangle = 0$ and

$$\langle (\Delta \hat{\imath}_{-})^{2} \rangle = 4 \langle (\Delta \hat{S}_{u}^{\text{out}})^{2} \rangle = N_{\text{ph}} (1 + \kappa^{2}). \tag{4}$$

When there are no atoms the variance of the measured difference current is given by $N_{\rm ph}$, the coherent state result as expected. When atoms are present ($\kappa^2 > 0$) the variance increases linearly with the number of atoms, which is just the projection noise of a CSS.

A single quantum limited measurement of the difference photocurrent with variance $N_{\rm ph}$ represents a reduction by a factor of $1 + \kappa^2$ compared to the variance given by Eq. (4). As is shown pictorially in Fig. 3 the measurement projects the atoms into a spin squeezed state (SSS) with the variance of the z component reduced by the same factor, such that

$$\langle (\Delta \hat{F}_z^{\text{out}})^2 \rangle \rightarrow \frac{N_{\text{at}}}{4} \frac{1}{1 + \kappa^2}.$$
 (5)

The SSS is characterized by the degree of squeezing [3, 4]

$$\xi^2 = \frac{\langle (\Delta \hat{F}_z^{\text{out}})^2 \rangle_{\text{SSS}}}{\langle (\Delta \hat{F}_z^{\text{in}})^2 \rangle_{\text{CSS}}} = \frac{1}{1 + \kappa^2}.$$
 (6)

A detailed discussion of the projective reduction of the atomic variance using a wavefunction formalism can be found in [14]. In order to reduce the uncertainty in a Ramsey measurement of an atomic clock frequency additional operations are needed which include interchanging the variances of \hat{F}_x and \hat{F}_z as described in Ref. [15].

The degree of spin squeezing given by Eq. (6) neglects the deleterious effects of inelastic light scattering which reduces the magnitude of the coherent spin state and adds noise to the z components of the pseudo spins. It is well known[17] that the maximum attainable spin squeezing accounting for light scattering scales as $\xi^2 \sim 1/\sqrt{d}$ with d the resonant optical depth of the atomic sample. An exact calculation of the degree of spin squeezing in a real atomic system is very cumbersome. Previous work has provided analytical results in a Gaussian approximation supplemented by numerical analysis to account for atomic decay and light scattering [17, 18]. The Gaussian state based calculations assume an idealized two-level atomic structure. The effect of atomic redistribution to other internal states due to light scattering was accounted for in [19] for the case of ⁸⁷Rb probed on the D2 line using an approximate analysis valid for not too large decay rates. Here we follow the spirit of [19] in the setting of the Cs D1 line.

With π polarized light tuned between the resonances as shown in Fig. 2 it is readily shown that $\kappa^2 \simeq d\eta/2$ where $d = \sigma_0 N_{\rm at}/\mathcal{A},\, \sigma_0 = \lambda^2/2\pi,\,$ and η is the integrated probability that an atom scatters a photon during the probing pulse. The result of the coherent QND interaction can thus be written as $\xi^2 = 1/(1+\frac{1}{2}d\eta)$. Inelastic scattering events result in either decoherence and return of an atom to its original state with probability $\eta_{\rm dc}$, or

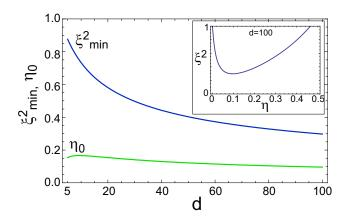


FIG. 4: Optimized spin squeezing and scattering parameter as a function of optical depth d from Eq. (7). The inset shows the variation of ξ^2 with η at d=100. Realistic experimental parameters for Cs atoms in an optical dipole trap as in[9] are $\lambda=0.894~\mu\text{m},~ \mathcal{A}=\pi r^2,~ r=50~\mu\text{m},~ l=2(\pi r^2/\lambda)=1.8~\text{cm},$ atomic density $n_{\rm at}=10^{10}~\text{cm}^{-3}$. These values give $N_{\rm at}=1.4\times10^6~\text{and}~d=22$. With $N_{\rm ph}=9.5\times10^{10}~\text{we get}~\eta=0.15$ and $\xi^2=0.56$.

loss to states with $m_f = \pm 1$ with probability η_l . These "loss" states couple to the probing light with slightly different strengths. For the Cs D1 line and π polarized light the coupling is about 6% weaker for $m_f = \pm 1$ than for $m_f = 0$. As we have defined the atomic pseudospin in the basis of $m_f = 0$ states we will consider population of $m_f \neq 0$ states as a loss mechanism and ignore the coupling of these states to the probing light. In practice this assumption may be made realistic by interspersing the QND interaction with cleaning steps that remove the population of $m_f \neq 0$ states. This could be done by, for example, coherently shelving the populations of the basis states to other levels and blowing away any population in the $m \neq 0$ states using resonant light. Accounting for the relevant Clebsch-Gordan coefficients we find $\eta_l = 2\eta/3$, $\eta_{\rm dc} = \eta/3$ and a short calculation then gives

$$\xi^2 = \frac{1 - \frac{2}{3}\eta}{1 + \frac{1}{2}d\eta} + \frac{4}{3}\eta \frac{\left(1 - \frac{2}{3}\eta\right)\left(1 - \frac{3}{4}\eta\right)}{(1 - \eta)^2}.$$
 (7)

For $d \gg 1$ the squeezing is optimized for $\eta_0 \simeq \sqrt{3/2d}$ which gives $\xi_{\min}^2 \simeq \sqrt{32/3d}$. Figure 4 shows the degree of spin squeezing as a function of optical depth and scattering probability. We see that at d=100 the optimum is to set $\eta_0 \simeq 0.10$ which gives $\xi_{\min}^2 \simeq 0.30$.

The above discussion is still highly idealized in that it assumes a uniform interaction strength for all atoms in the sample. The zero phase shift frequency shown in Fig. 2 imparts unequal light shifts to the clock states. In a practical situation with a probing beam of Gaussian profile the strength of the light field will vary across the sample leading to inhomogeneous broadening and rapid loss of coherence between the clock states. The resulting dephasing of Rabi oscillations on the clock transition has been shown to be well described by a model that accounts

for a Gaussian beam profile and a Gaussian distribution of atoms in the ensemble[11]. In order to eliminate the inhomogeneous broadening it is necessary to use a probe frequency that results in equal light shifts for both clock states. This is possible using π polarization on the D2 line or linear polarization at an angle of 45° from \hat{z} on the D1 line[8]. Unfortunately, as shown in [8], the frequencies for which the light shifts are equalized are relatively close to resonance leading to strong photon scattering, and correspond to a nonzero phase shift of the light, so the interferometer operates in an undesired unbalanced configuration.

III. QND MEASUREMENT WITH TWO PROBE BEAMS

We now show that it is possible to eliminate the inhomogeneous light shifts, and operate the interferometer in a balanced configuration, while retaining the freedom of choosing the detuning to optimize the interaction strength. To achieve this we use two π polarized beams, one of frequency ω_3 tuned close to the $f=3\to f'=4$ transition and one of frequency ω_4 tuned close to the $f=4\to f'=3$ transition. We introduce two sets of continuous operators $\hat{S}_{3x}, \hat{S}_{3y}, \hat{S}_{3z}$ and $\hat{S}_{4x}, \hat{S}_{4y}, \hat{S}_{4z}$ for the two light fields respectively. These are defined in the same way as in the previous section with the replacements $\hat{a}\to\hat{a}_3,\,\hat{b}\to\hat{b}_3,\,$ etc. .

The light atom interaction is now characterized by four coupling constants corresponding to the interaction of each frequency with each of the ground states. We will be interested in detunings such that the interaction of ω_3 light with population in f=4, and the interaction of ω_4 light with population in f=3 is about one hundred times weaker than the interaction of each frequency with the population of the near resonant levels. We therefore only need to consider the two coupling constants to the near resonant levels

$$\tilde{\kappa}_3 = \left(\frac{\lambda^2}{2\pi\mathcal{A}}\right) \frac{\frac{2\Delta_{43}}{\gamma}}{1 + \frac{4\Delta_{43}^2}{2}},\tag{8a}$$

$$\tilde{\kappa}_4 = \left(\frac{\lambda^2}{2\pi\mathcal{A}}\right) \frac{\frac{2\Delta_{34}}{\gamma}}{1 + \frac{4\Delta_{34}^2}{\gamma^2}},\tag{8b}$$

where $\Delta_{jk} = \omega_k - (E_{6p_{1/2},f'=j} - E_{6s_{1/2},f=k})/\hbar$.

Two conflicting requirements arise when using multiple probe beams. On the one hand we would like the total differential light shift to vanish. As seen in Fig. 2 this implies that Δ_{34} and Δ_{43} should have the same sign. On the other hand, in order to main to maintain equal intensities at both output ports of the interferometer, which minimizes technical noise in the detection process, the two probe beams should acquire opposite phase shifts from their near resonant level implying that Δ_{34} and Δ_{43} should have opposite signs. We can solve this difficulty by choosing Δ_{34} , Δ_{43} to have the same sign but let them

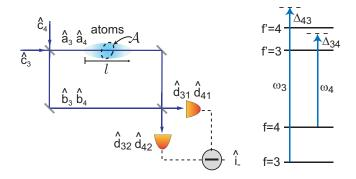


FIG. 5: (color online) Two frequency QND measurement of atomic spin. The probe frequencies are injected into different input ports as discussed in the text.

be injected into different input ports as shown in Fig. 5. Alternatively we could inject the two input fields \hat{c}_3, \hat{c}_4 into the same port, but with opposite circular polarizations and replace the input beamsplitter with a polarizing beamsplitter. A half-wave plate is then inserted into the arm that does not interact with the atoms to rotate by π the polarizations of \hat{b}_3 and \hat{b}_4 so that they are aligned with the polarizations of \hat{a}_3 and \hat{a}_4 respectively when they are recombined at a nonpolarizing output beamsplitter. With either version the mean difference current is zero because the optical fields are phase shifted with opposite signs and their contributions to the difference current cancel.

We proceed by choosing $\Delta_{43} = \Delta_{34}$ which gives $\tilde{\kappa}_3 = \tilde{\kappa}_4$. Solving the Heisenberg equations for the light and atom evolution we find $\hat{\mathbf{F}}^{\text{out}} = \hat{\mathbf{R}}_z(\hat{\theta}_{\text{at}})\hat{\mathbf{F}}^{\text{in}}$, $\hat{\mathbf{S}_3}^{\text{out}} = \hat{\mathbf{R}}_z(\hat{\theta}_{\text{ph},3})\hat{\mathbf{S}_3}^{\text{in}}$, $\hat{\mathbf{S}_4}^{\text{out}} = \hat{\mathbf{R}}_z(\hat{\theta}_{\text{ph},4})\hat{\mathbf{S}_4}^{\text{in}}$, with the rotation angles

$$\hat{\theta}_{\rm at} = \tilde{\kappa}_4 [(\hat{N}_{\rm ph,4}/2 + \hat{S}_{z4}^{\rm in}) - (\hat{N}_{\rm ph,3}/2 + \hat{S}_{z3}^{\rm in})]$$
(9a)

$$\hat{\theta}_{\text{ph,3}} = -\tilde{\kappa}_4 (\hat{N}_{\text{at}}/2 - \hat{F}_z^{\text{in}}) \tag{9b}$$

$$\hat{\theta}_{\text{ph},4} = -\tilde{\kappa}_4 (\hat{N}_{\text{at}}/2 + \hat{F}_z^{\text{in}}). \tag{9c}$$

The rotation angles are a factor of 2 smaller than those of Eqs. (2) since now each frequency is assumed to only interact with one atomic ground state level.

The initial conditions for the mean values of the pseudospin operators are $\langle \hat{F}_y^{\rm in} \rangle = N_{\rm at}/2$, $\langle \hat{S}_{3,x}^{\rm in} \rangle = N_{\rm ph,3}/2$, $\langle \hat{S}_{4,x}^{\rm in} \rangle = -N_{\rm ph,4}/2$, and all other components are zero. The opposite signs of the values of $\langle \hat{S}_{3,x}^{\rm in} \rangle$ and $\langle \hat{S}_{4,x}^{\rm in} \rangle$ is precisely a result of the injection of the two fields through two different input ports to the interferometer. Note that in contrast to the single probe beam situation we now have $\langle \hat{\theta}_{\rm at} \rangle = 0$ which implies that there is no differential Stark shift of the clock transition due to the probe beams, provided they have equal mean photon numbers which we will assume below. It follows immediately from Eq. (3) that the output variances of the light are

$$\langle (\Delta \hat{S}_{3y}^{\text{out}})^2 \rangle = \langle (\Delta \hat{S}_{4y}^{\text{out}})^2 \rangle = \frac{N_{\text{ph},4}}{4} (1 + \kappa^2)$$
 (10)

where now $\kappa^2 = \frac{1}{4} \tilde{\kappa}_4^2 N_{\rm at} N_{\rm ph,4}$. The difference photocurrent at the output of the Mach-Zehnder is proportional to $\hat{\imath}_- = \hat{d}_{31}^\dagger \hat{d}_{31} - \hat{d}_{32}^\dagger \hat{d}_{32} + \hat{d}_{41}^\dagger \hat{d}_{41} - \hat{d}_{42}^\dagger \hat{d}_{42} = -2(\hat{S}_{3y}^{\rm out} + \hat{S}_{4y}^{\rm out})$. The expected value of the difference current is $\langle \hat{\imath}_- \rangle = 0$ and the variance is

$$\begin{split} \langle (\Delta \hat{\imath}_{-})^{2} \rangle &= 4 \langle \Delta (\hat{S}_{3y}^{\text{out}} + \hat{S}_{4y}^{\text{out}})^{2} \rangle \\ &= 2 N_{\text{ph,4}} \left[1 + 2 \kappa^{2} \left(1 + \frac{N_{\text{at}}}{2 N_{\text{ph,4}}} \right) \right]. \end{split} \tag{11}$$

The variance includes a term proportional to $\kappa^2 N_{\rm at}/N_{\rm ph.4}$ which is quadratic in the number of atoms. The reason the variance was strictly linear in the number of atoms for the single probe beam, but has a quadratic correction for two probe beams, can be seen by comparing Eq. (2b) with (9b,9c). In the two probe beam case the rotation angles include an additional factor of $N_{\rm at}/2$. Each probe is phase shifted proportional to the (fixed) number of atoms. However, the noise of the photocurrent difference depends on $\hat{S}_{3x} - \hat{S}_{4x}$ which has a coherent state variance. This gives a contribution to the measured photocurrent variance that is quadratic in the number of atoms. Thus the two-probe technique is suitable for observing atomic projection noise in the limit when $N_{\rm at}/N_{\rm ph,4} \ll 1$. Fortunately this limit is readily achievable in practice.

From an experimental perspective the two input configuration has further advantages. Most importantly, the common mode noise e.g. arising from small displacements of the interferometer pathlength due to acoustics or vibrations, yields an opposite change in the output signal of the two probe fields. Hence, for equal power in the two input beams this noise will to first order be suppressed in the output photocurrent. In the configuration where the probe fields enter the interferometer through two spatially separated input ports it is crucial that the fields have a very good spatial overlap in order that they interact with the atomic sample in exactly the same way. The configuration where the two fields enter the interferometer with orthogonal circular polarizations on a beamsplitter facilitates this mode overlap more readily as the fields may be spatially overlapped in a polarization-maintaining fiber before the interferometer.

In order to find the achievable spin squeezing we must again account for inelastic scattering. Before calculating the result for the Cs D1 line let us consider an idealized situation where the probe at ω_3 couples $|3\rangle \rightarrow |3'\rangle$ which only decays to $|3\rangle$ and the probe at ω_4 couples $|4\rangle \rightarrow |4'\rangle$ which only decays to $|4\rangle$. In this situation all moments of the \hat{F}_z operator are unchanged by photon scattering and the reduction in spin squeezing is only due to a reduction in the magnitude of the coherent spin state: $\langle |\hat{F}_y| \rangle \rightarrow (1-\eta)\langle |\hat{F}_y| \rangle$. With the definition of spin squeezing relevant for Ramsey spectroscopy defined in [4] we find

$$\xi^2 = \frac{1}{(1-\eta)^2} \frac{1}{1+d\eta} \tag{12}$$

where we have used $2\kappa^2 = d\eta$. From this equation one

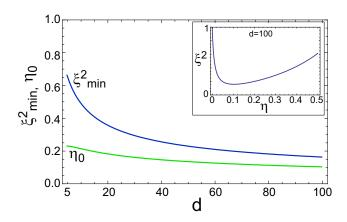


FIG. 6: Optimized spin squeezing and scattering parameter as a function of optical depth d from Eq. (14). The inset shows the variation of ξ^2 with η at d=100. With the same atomic parameters as in Fig. 4 we have again d=22. Taking $N_{\rm ph}=9.\times10^7$ and $\Delta_{43}/2\pi=150$ MHz we get $\eta=0.17$ and $\xi^2=0.34$.

may find the inelastic scattering rate that yields the highest squeezing

$$\eta_0 = \frac{d-2}{3d},\tag{13}$$

which for $d \gg 1$ gives $\eta_0 \sim 1/3$. The corresponding maximal squeezing for large resonant optical densities is $\xi_{\min}^2 = 27/(4d)$. This 1/d scaling as opposed to the usual $1/\sqrt{d}$ is an attractive feature in the context of cold atomic samples with limited optical depth.

Such an idealized situation is difficult to achieve in practice with available atomic level structures. One possibility is to use the basis states $|F, m = \pm F\rangle$ and the transitions $|F, m = \pm F\rangle \rightarrow |F' = F + 1, m' = \pm F \pm 1\rangle$. Such states may not be well suited for atomic clocks since the clock frequency is defined by Zeeman shifts and will be both relatively small and linearly sensitive to magnetic field fluctuations. In the case of Cs we may alternatively use two-colour probing of the clock states $|3\rangle$, $|4\rangle$ with π polarized light on the D2 line. With frequencies chosen such that f = 3 couples to f' = 2 and f = 4 couples to f' = 5 the effect of photon scattering is to populate states with $m_f \neq 0$, but the value of f is not changed. Since the states with $m_f \neq 0$ have a slightly different coupling strength to the light than the clock states some noise is added to the population difference measurement. It can be shown that for not too strong scattering such that we only need consider states with $m_f=\pm 1$ and optical depth not more than about 50 the relation $\xi_{\min}^2 = 27/(4d)$ is still a good estimate to an accuracy of about 20%. Although we cannot achieve the asymptotic 1/d scaling of the spin squeezing for very large d, we nevertheless retain the other advantages of two-colour probing discussed above.

For a quantitative comparison with the one probe results of Fig. 4 let us again consider two-colour probing of

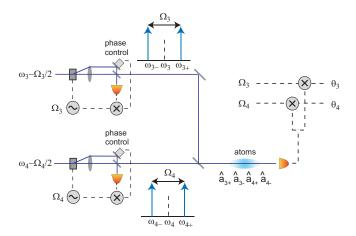


FIG. 7: (color online) Arrangement for spin squeezing with amplitude modulated light. Solid lines are optical beam paths and dashed lines are electrical signals.

the Cs D1 line as specified earlier in this section. Scattering of a photon at ω_3 couples $|3\rangle$ to $|30\rangle, |31\rangle, |3-1\rangle, |41\rangle$, or $|4-1\rangle$, with the kets labeled as $|fm\rangle$. Similarly scattering of an ω_4 photon couples $|4\rangle$ to $|40\rangle, |41\rangle, |4-1\rangle, |31\rangle$, or $|3-1\rangle$. We denote the probabilities of these events by coefficients $\eta_{fm}^{(3)}$ for ω_3 and $\eta_{fm}^{(4)}$ for ω_4 . For the Cs D1 line we find $\eta_{30}^{(3)} = \eta/6$, $\eta_{3\pm 1}^{(3)} = \eta/16$, $\eta_{4\pm 1}^{(3)} = 5\eta/48$, and $\eta_{40}^{(4)} = \eta/6$, $\eta_{4\pm 1}^{(4)} = 5\eta/48$, $\eta_{3\pm 1}^{(4)} = \eta/16$. The coefficients are normalized so that $\sum_{f,m} \eta_{fm}^{(3)} + \eta_{fm}^{(4)} = \eta$. As in the discussion preceding Eq. (7) we assume that population in the $m \neq 0$ states is removed from the system. Calculating as in Refs. [18, 19] we find

$$\xi^2 = \frac{(1 - \frac{2}{3}\eta)^3}{(1 - \eta)^2} \frac{1}{1 + d\eta} + \frac{2}{3}\eta \frac{(1 - \frac{2}{3}\eta)^2}{(1 - \eta)^2}.$$
 (14)

For $d \gg 1$ the optimum scattering probability scales as $\eta_0 \sim 1/\sqrt{d}$ and $\xi_{\min}^2 \sim 1/\sqrt{d}$. Figure 6 shows the calculated spin squeezing as a function of optical depth. We see that for large d the spin variance is about twice smaller than for the single frequency probing of Fig. 4.

IV. SPIN SQUEEZING WITH AMPLITUDE MODULATED LIGHT

An alternative approach to spin squeezing that does not rely on spatial interferometry is to measure the phase shifts between different frequency components of an amplitude modulated light field. The basic scheme is shown in Fig. 7. By performing the phase sensitive measurements in the frequency domain there is no need for the atoms to be placed inside a mechanical resonator that has interferometric stability. This has the advantage that the relative phases of the different frequency components can be stabilized in a quiet environment that is physically separated from the atoms.

We now have four optical frequencies interacting with the atoms where the two $\omega_{3\pm}$ are symmetrically placed at a detuning of $\pm\Omega_3/2$ about ω_3 and $\omega_{4\pm}$ are symmetrically detuned by $\pm\Omega_4/2$ about ω_4 . The central frequencies ω_3 and ω_4 are chosen such that the magnitude of the phase shift is equal for light at the lower and upper sideband, typically implying that ω_3 and ω_4 are set very near the resonance frequencies of the relevant atomic transitions. We emphasize that there is no light actually present at ω_3, ω_4 whereas the interaction strength and photon scattering rate can be adjusted as desired by variation of the detunings Ω_3, Ω_4 .

The applicable continuous light operators are combinations of the sideband frequencies interacting with each transition. We introduce photon annihilation operators \hat{a}_{3+} , \hat{a}_{3-} , \hat{a}_{4+} , \hat{a}_{4-} and construct the operators

$$\hat{S}_{3x} = \frac{1}{2} \left(\hat{a}_{3+}^{\dagger} \hat{a}_{3-} + \hat{a}_{3-}^{\dagger} \hat{a}_{3+} \right) t_p$$

$$\hat{S}_{3y} = -\frac{i}{2} \left(\hat{a}_{3+}^{\dagger} \hat{a}_{3-} - \hat{a}_{3-}^{\dagger} \hat{a}_{3+} \right) t_p$$

$$\hat{S}_{3z} = \frac{1}{2} \left(\hat{a}_{3+}^{\dagger} \hat{a}_{3+} - \hat{a}_{3-}^{\dagger} \hat{a}_{3-} \right) t_p,$$

and similarly with 3 replaced by 4. The photon number operators once again are defined as $\hat{N}_{\text{ph},3} = \left(\hat{a}_{3+}^{\dagger}\hat{a}_{3+} + \hat{a}_{3-}^{\dagger}\hat{a}_{3-}\right)t_p$, and likewise for the F=4 ground state.

With the approximation of negligible photon scattering $\hat{N}_{\rm at}, \hat{F}_z, \ \hat{S}_{3z}$, and \hat{S}_{4z} are constants of the motion. We can therefore integrate the Heisenberg equations for the light and atomic evolution to get $\hat{\mathbf{F}}^{\rm out} = \hat{\mathbf{R}}_z(\hat{\theta}_{\rm at})\hat{\mathbf{F}}^{\rm in}$, $\hat{\mathbf{S}_3}^{\rm out} = \hat{\mathbf{R}}_z(\hat{\theta}_{\rm ph,3})\hat{\mathbf{S}_3}^{\rm in}$, $\hat{\mathbf{S}_4}^{\rm out} = \hat{\mathbf{R}}_z(\hat{\theta}_{\rm ph,4})\hat{\mathbf{S}_4}^{\rm in}$, with the rotation angles

$$\hat{\theta}_{\text{at}} = \tilde{\kappa}_4 \hat{S}_{z4}^{\text{in}} - \tilde{\kappa}_3 \hat{S}_{z3}^{\text{in}} \tag{15a}$$

$$\hat{\theta}_{\text{ph.3}} = \tilde{\kappa}_3 (\hat{N}_{\text{at}}/2 - \hat{F}_z^{\text{in}}) \tag{15b}$$

$$\hat{\theta}_{\text{ph }4} = \tilde{\kappa}_4 (\hat{N}_{\text{at}}/2 + \hat{F}_{\tilde{\epsilon}}^{\text{in}}).$$
 (15c)

where κ_3 and κ_4 are the common interaction strength of the respective pairs of sideband frequencies. For equal powers in the sidebands the initial conditions for the light operators are $\langle \hat{S}_{3,x}^{\rm in} \rangle = N_{\rm ph,3}/2$, $\langle \hat{S}_{4,x}^{\rm in} \rangle = N_{\rm ph,4}/2$ with all other components equal to zero. As $\langle \hat{S}_{3,z}^{\rm in} \rangle = \langle \hat{S}_{4,z}^{\rm in} \rangle = 0$ Eq. (15a) displays that there is no change in the expectation values of the components of atomic spin $\hat{\mathbf{F}}$ even when $\kappa_3 \neq \kappa_4$. In other words, the light shift is canceled by the combined influence of the two sidebands for each atomic level.

However, for the atomic output variance we find

$$\langle (\Delta \hat{F}_x^{\text{out}})^2 \rangle = \frac{N_{\text{at}}}{4} (1 + \kappa^2), \qquad (16)$$

where

$$\kappa^2 = 4 \left(\tilde{\kappa}_3^2 N_{\text{ph},3} + \tilde{\kappa}_4^2 N_{\text{ph},4} \right) N_{\text{at}}.$$
(17)

The coupling constant κ^2 is effectively four times bigger than for the Mach Zehnder scheme. The reason being that now all the light interacts with the atoms.

For the light, the photo detector measures the combined power of all the involved fields. The detector does not respond to the high frequency interference between ω_3 and ω_4 so the photocurrent operator is proportional to

$$\hat{i} = (\hat{a}_{3+}^{\dagger} + \hat{a}_{3-}^{\dagger})(\hat{a}_{3+} + \hat{a}_{3-}) + (\hat{a}_{4+}^{\dagger} + \hat{a}_{4-}^{\dagger})(\hat{a}_{4+} + \hat{a}_{4-})$$

$$= \hat{N}_{\text{ph},3} + \hat{N}_{\text{ph},4} + \hat{N}_{\text{ph},3}\cos[\Omega_{3}t + 4\tilde{\kappa}_{3}(\hat{N}_{\text{at}}/2 - \hat{F}_{z})]$$

$$+ \hat{N}_{\text{ph},4}\cos[\Omega_{4}t + 4\tilde{\kappa}_{4}(\hat{N}_{\text{at}}/2 + \hat{F}_{z})]. \tag{18}$$

The photocurrent is split in two and mixed with the local oscillators Ω_3 and Ω_4 respectively to give two outputs

$$\hat{N}_{\rm ph,3} \sin[4\tilde{\kappa}_3(\hat{N}_{\rm at}/2 - \hat{F}_z)] \simeq \hat{N}_{\rm ph,3} 4\tilde{\kappa}_3(\hat{N}_{\rm at}/2 - \hat{F}_z) = \theta_3$$

$$\hat{N}_{\rm ph,4} \sin[4\tilde{\kappa}_4(\hat{N}_{\rm at}/2 + \hat{F}_z)] \simeq \hat{N}_{\rm ph,4} 4\tilde{\kappa}_4(\hat{N}_{\rm at}/2 + \hat{F}_z) = \theta_4$$

The difference of the measured phase angles is

$$\theta = 4\hat{N}_{\text{ph},4}\tilde{\kappa}_{4}(\hat{N}_{\text{at}}/2 + \hat{F}_{z}) - 4N_{\text{ph},3}\tilde{\kappa}_{3}(\hat{N}_{\text{at}}/2 - \hat{F}_{z})$$

$$= 2(\tilde{\kappa}_{4}\hat{N}_{\text{ph},4} - \tilde{\kappa}_{3}\hat{N}_{\text{ph},3})\hat{N}_{\text{at}} + 4(\tilde{\kappa}_{4}\hat{N}_{\text{ph},4} + \tilde{\kappa}_{3}\hat{N}_{\text{ph},3})\hat{F}_{z}.$$
(19)

We can choose the coupling constants and intensities such that $\tilde{\kappa}_4 N_{\text{ph},4} = \tilde{\kappa}_3 N_{\text{ph},3}$. With this choice

$$\hat{\theta} = 2\tilde{\kappa}_4 (\hat{N}_{\text{ph,4}} - \frac{N_{\text{ph,4}}}{N_{\text{ph,3}}} \hat{N}_{\text{ph,3}}) \hat{N}_{\text{at}} + 8\tilde{\kappa}_4 \hat{N}_{\text{ph,4}} \hat{F}_z$$
(20)

which has a variance

$$(\Delta \hat{\theta})^{2} = \kappa^{2} N_{\text{at}} + 16(\tilde{\kappa}_{4})^{2} N_{\text{ph,4}}^{2} N_{\text{at}}$$
$$= 2N_{\text{ph,4}} \left[\kappa^{2} \left(1 + \frac{N_{\text{at}}}{2N_{\text{ph,4}}} \right) \right]$$
(21)

where κ^2 is defined in Eq. (17). We must add to this the variance due to the shot noise of the light when no atoms are present and choosing for simplicity $N_{\rm ph,3}=N_{\rm ph,4}$ (implying that Ω_3 and Ω_4 are chosen such that $\tilde{\kappa}_4=\tilde{\kappa}_3$) the shot noise becomes $N_{\rm ph,3}+N_{\rm ph,4}=2N_{\rm ph,4}$, yielding an output variance

$$(\Delta \hat{\theta})^2 = 2N_{\text{ph},4} \left[1 + \kappa^2 \left(1 + \frac{N_{\text{at}}}{2N_{\text{ph},4}} \right) \right].$$
 (22)

Apart from a different numerical factor we find the same result as in Eq. (11) for the two-probe interferometer. A quantum limited measurement of the phase angle θ will project the atoms into a SSS with reduced variance of \hat{F}_z and as in the two-probe case of Sec. III there is an additional contribution to the variance which scales as $N_{\rm at}/N_{\rm ph}$. The effects of photon scattering enter in the same way as in Sec. III. Thus this four-frequency approach has the potential for good spin squeezing performance. The most challenging technical requirement is the need for quantum limited phase measurements at a frequency $\Omega_4 = \omega_{4+} - \omega_{4-}$ which must be at least a few times larger than the excited state radiative linewidth in order to keep the photon scattering rate sufficiently low.

V. CONCLUSION

We have analyzed the use of multiple probe frequencies for generation of spin squeezed atomic ensembles. Robust preparation of atomic spin squeezing requires suppression of technical noise and inhomogeneous light shifts, together with the freedom to choose the optical detuning in order to optimize the photon scattering rate for a given atomic sample size. QND interactions with a single probe frequency do not generally allow all of these requirements to be simultaneously met. We have shown here, using the Cs D1 line as a specific example. that the use of multiple frequencies with symmetrically chosen detunings can satisfy all of the above conditions simultaneously. Two possible configurations were presented. The first uses a Mach-Zehnder interferometer as in recent non-destructive measurements of the Cs clock transition[9, 11]. The second configuration uses only frequency domain instead of spatial interference which has the advantage of not requiring a mechanically stable interferometer.

We have also pointed out that with multi-colour probing on cycling transitions the spin squeezing variance scales as 1/d as opposed to the $1/\sqrt{d}$ scaling obtained with single colour probing. This type of multi-colour probing has been used in a recent demonstration of squeezing on the Cs clock transition[20].

Acknowledgments

The authors thank Anders S. Sørensen for helpful discussions on the representation of decoherence. This research was supported by the EU grants COMPAS and QAP. M. S. is grateful to the members of QUANTOP for hospitality during the preparation of this paper and acknowledges support from NSF and ARO-IARPA.

J. Sherson, B. Julsgaard, and E. S. Polzik, Advances in Atomic Molecular and Optical Physics 54, 81 (2006).

^[2] G. Santarelli, P. Laurent, P. Lemonde, A. Clairon, A. G. Mann, S. Chang, A. N. Luiten, and C. Salomon, Phys.

Rev. Lett. 82, 4619 (1999).

^[3] M. Kitagawa and M. Ueda, Phys. Rev. A 47, 5138 (1993).

^[4] D. J. Wineland, J. J. Bollinger, W. M. Itano, F. L. Moore, and D. J. Heinzen, Phys. Rev. A 46, R6797 (1992).

- [5] A. Kuzmich, L. Mandel, and N. P. Bigelow, Phys. Rev. Lett. 85, 1594 (2000).
- [6] B. Julsgaard, A. Kozhekin, and E. S. Polzik, Nature 413, 400 (2001).
- [7] D. V. Kupriyanov, O. S. Mishina, I. M. Sokolov, B. Juls-gaard, and E. S. Polzik, Phys. Rev. A 71, 032348 (2005).
- [8] S. Chaudhury, G. A. Smith, K. Schulz, and P. S. Jessen, Phys. Rev. Lett. 96, 043001 (2006).
- [9] P. J. Windpassinger, D. Oblak, P. G. Petrov, M. Kubasik, M. Saffman, C. L. G. Alzar, J. Appel, J. H. Müller, N. Kjærgaard, and E. S. Polzik, Phys. Rev. Lett. 100, 103601 (2008).
- [10] A. Kuzmich and T. A. B. Kennedy, Phys. Rev. Lett. 92, 030407 (2004).
- [11] P. J. Windpassinger, D. Oblak, U. B. Hoff, J. Appel, N. Kjærgaard, and E. S. Polzik, New Journ. Phys. 10, 053032 (2008).
- [12] A. Kuzmich, N. P. Bigelow, and L. Mandel, Europhys. Lett. 42, 481 (1998).

- [13] G. C. Bjorklund, Opt. Lett. 5, 15 (1980).
- [14] I. Bouchoule and K. Mølmer, Phys. Rev. A 66, 043811 (2002).
- [15] D. Oblak, P. G. Petrov, C. L. G. Alzar, W. Tittel, A. K. Vershovski, J. K. Mikkelsen, J. L. Sørensen, and E. S. Polzik, Phys. Rev. A 71, 043807 (2005).
- [16] M. Fleischhauer and T. Richter, Phys. Rev. A 51, 2430 (1995).
- [17] K. Hammerer, K. Mølmer, E. S. Polzik, and J. I. Cirac, Phys. Rev. A 70, 044304 (2004).
- [18] L. B. Madsen and K. Mølmer, Phys. Rev. A 70, 052324 (2004).
- [19] S. R. de Echaniz, M. W. Mitchell, M. Kubasik, M. Koschorreck, H. Crepaz, J. Eschner, and E. S. Polzik, J. Opt. B: Quantum Semiclass. Opt. 7, S548 (2005).
- [20] J. Appel, P. J. Windpassinger, D. Oblak, U. B. Hoff, N. Kjærgaard, and E. S. Polzik, arXiv:0810.3545 (2008).