On the Dalitz plot analysis of the $B \to K \eta \gamma$ decays

S. Fajfer^{*a,b*}, T.N. Pham^{*c*} and N. Košnik^{*a*}

a) J. Stefan Institute, Jamova 39, P. O. Box 3000, 1001 Ljubljana, Slovenia

b) Department of Physics, University of Ljubljana, Jadranska 19, 1000 Ljubljana, Slovenia

c) Centre de Physique Theorique, CNRS Ecole Polytechnique, 91128 Palaiseau Cedex, France.

ABSTRACT

Recently B-factories have published new results on the $B \to K\eta\gamma$ decays being inspired by the theoretical suggestion to search for new physics in $B \to P_1P_2\gamma$ decays. Using heavy meson chiral perturbation theory we find mechanism which explains contribution in parts of the Dalitz plots where either K or η mesons are soft. The dominant contributions in these cases are coming from the nonresonant decay modes. We discuss also $B \to K\eta'\gamma$ Dalitz plot. Our results are in agreement with the experimental findings, making the presence of new physics rather unlikely.

I. INTRODUCTION

In the last decade B physics was one of the tools in the search for new physics. B-factories made extremely important contributions to these expectations with the numerous measurements. An interesting proposal has been made by the authors of Ref. [1] on the possible effects of new physics in $B \to P_1 P_2 \gamma$ decays. Namely, in these decays new physics might cause effects on the right-handed photons. As it is already known in the standard model (SM), photon emitted in $b \to s\gamma$ is dominantly left-handed [2, 3]. The photon polarization can be measured indirectly by means of time-dependent *CP* asymmetry of decays to *CP* eigenstate *f* plus a photon:

$$\frac{\Gamma(B(t) \to f\gamma) - \Gamma(B(t) \to f\gamma)}{\Gamma(\bar{B}(t) \to f\gamma) + \Gamma(B(t) \to f\gamma)}.$$
(1)

These asymmetries have been studied in radiative decays of both charged and neutral B decays to $K^*\gamma$ [3], $B \to PP\gamma$ [1, 4], and also $B \to PV\gamma$ [5], where P(V) is a light pseudoscalar (vector) meson.

In this work we focus on $B \to K\eta\gamma$ in kinematical region with the hard photon (its energy/momentum is of the order $\sim m_b$) and one soft pseudoscalar (its energy/momentum is of

the order ~ Λ_{QCD}). Such kinematical conditions call for using chiral symmetry for soft pseudoscalar and heavy quark effective theory (HQET) combined with the large energy effective theory (LEET) for heavy meson and energetic pseudoscalar. We predict differential decay widths in these regions. This channel has been already seen in Belle and BaBar experiments [6, 7, 8], with the branching fractions [8]

$$\mathcal{B}(B^0 \to K^0 \eta \gamma) \times 10^6 = 7.1^{+2.1}_{-2.0} \pm 0.4,$$
(2a)

$$\mathcal{B}(B^+ \to K^+ \eta \gamma) \times 10^6 = 7.7 \pm 1.0 \pm 0.4 \tag{2b}$$

Quoted errors are statistical and systematic, respectively. However, CP asymmetries are still consistent with zero although experimental resolution is about an order of magnitude above the SM expectation. In the case of $B \to K\pi\gamma$ decay the authors of Ref. [4] discussed the resonant $K\pi$ final state via the K^* resonance as well as the interference effects. Looking into PDG [9] one finds only two strange resonances with spin 2 and 3 which decay into $K\eta$ state. These contributions are small, as for the $K_2^*(1430)$, the product $Br(B \to K_2^*(1430)\gamma) \times Br(K_2^*(1430) \to K\eta) \sim 10^{-6}$ is one order of magnitude below branching fractions (2). Similar contribution from $K_3^*(1780)$ is 10^{-8} . Therefore one cannot expect any important contribution coming from the resonant states. This has been confirmed by Belle collaboration in Ref. [6]. Following this features in our approach we do not include any resonant contributions.

II. FRAMEWORK

The $b \to s\gamma$ is induced by the $\Delta B = 1$ effective Hamiltonian [10]

$$\mathcal{H} = -\frac{G_F}{\sqrt{2}} V_{ts}^* V_{tb} \left[\sum_{i=1}^6 C_i \mathcal{O}_i + C_{7\gamma} \mathcal{O}_{7\gamma} + C_{8G} \mathcal{O}_{8G} \right] + \text{h.c.}$$
(3)

The most important contribution in the SM is due to electroweak penguin operator which couples tensor current between b and s quarks to the electromagnetic tensor

$$\mathcal{O}_{7\gamma} = \frac{e}{8\pi^2} \left[m_b \bar{s} \sigma_{\mu\nu} (1+\gamma_5) b + m_s \bar{s} \sigma_{\mu\nu} (1-\gamma_5) b \right] F^{\mu\nu}.$$
 (4)

Final state photons it produces are dominantly left-handed, with right-handed ones being suppressed by m_s/m_b . Keeping only $\mathcal{O}_{7\gamma}$, this suppression is evident also in the asymmetry (1), however, \mathcal{O}_2 can induce $b \to s\gamma g$ with equal rates for γ_L and γ_R , and lift the suppression to ~ 10% [2]. For our purpose of calculating decay width we shall neglect the m_s part of (4), keeping only left(right)-handed photons from $b(\bar{b})$ quark. In decay of beauty meson to three light particles, there are at least two energetic final state particles with momentum $\mathcal{O}(m_b)$. We shall study kinematical region of soft η and energetic K, or the other way around, while the photon will always be hard, as shown on (Fig. 1), where E_{η} and $K\eta$ invariant mass are used as kinematical variables.

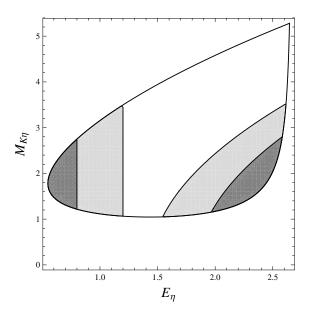


Figure 1: $B \to K \eta \gamma$ phase space regions where soft pseudoscalars have energy below 1.2 GeV (1.0 GeV) in the light-gray (gray) region. Left corner corresponds to soft η and right one to soft K.

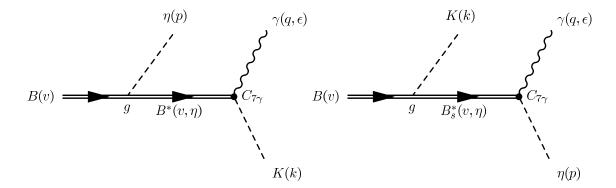


Figure 2: On the left, the leading contribution in the region of soft η . On the right, K is soft. They correspond to the left and right region in Fig. 1, respectively.

Feynman graphs in the leading order in $\frac{p_{\text{soft}}}{\Lambda_{\chi}}$, $\frac{\Lambda_{QCD}}{m_b}$ are shown in Fig. 2, where heavy meson emits a soft pseudoscalar and is excited to a vector state that decays due to $\mathcal{O}_{7\gamma}$ to energetic photon and meson. We stress that those two diagrams are for two different final states, i.e. with different momenta, and their sum has no physical meaning. Each corresponds to precisely defined kinematical region where light meson, attached to heavy line, has low momentum. For strong emission of the soft pseudoscalar off the heavy-meson line, we utilize the low-energy chiral lagrangian combined with the heavy-quark symmetry (see [11] and references therein)

$$\mathcal{L}_{\text{strong}} = ig \text{Tr} \left[H_a(v) \mathcal{A}^{\mu}_{ab} \gamma_{\mu} \gamma_5 \bar{H}_b(v) \right].$$
(5)

The low-energy pion coupling to heavy pseudoscalar and vector has been calculated on the lattice with unquenched quarks [12] and its value is $g = 0.5 \pm 0.1$, in agreement with the value extracted in [13]. Contribution of the effective weak vertex $\mathcal{O}_{7\gamma}$ in the left graph of Fig. 2 is

$$\left\langle K(k)\gamma(q,\epsilon) \left| \frac{e}{8\pi^2} m_b \bar{s}(0)\sigma^{\mu\nu} F_{\mu\nu}(0)(1+\gamma_5)b(0) \right| B^*(p,\eta) \right\rangle$$

$$= \left\langle \gamma(q,\epsilon) \left| 2\partial_\mu A_\nu \right| 0 \right\rangle \times \left\langle K(k) \left| \frac{e}{8\pi^2} m_b \bar{s}\sigma^{\mu\nu}(1+\gamma_5)b \right| B^*(p,\eta) \right\rangle$$

$$= \frac{iem_b}{4\pi^2} q_\mu \epsilon_\nu^* \left\langle K(k) \left| \bar{s}\sigma^{\mu\nu}(1+\gamma_5)b \right| B^*(p,\eta) \right\rangle.$$
(6)

For soft K (right graph of Fig. 2), the above manipulations are performed on flavor rotated states $(B_s^*, \eta) \leftrightarrow (B^*, K)$. Virtuality of intermediate B^* is zero up to $1/m_b$ corrections, so use of the heavy-quark spin-symmetry is justified up to hard spectator effects [14]. In this picture, we assume heavy-quark interacts with light degrees of freedom solely through soft gluon exchanges and thus we use only upper-components field h_v for the *b*-quark. This is similar to approaches in [14, 15]. In the following, we are going to relate the $B^* \to K$ tensor form-factors to the vector ones of $B \to K$. Standard form factors are

$$\langle K(k) | \bar{s}q_{\mu}\sigma^{\mu\nu} | B^{*}(p_{B},\eta) \rangle = 2T_{1}^{BK}(q^{2})\epsilon^{\nu\mu\rho\sigma}p_{B,\mu}k_{\rho}\eta_{\sigma},$$

$$(7a)$$

$$\langle K(k) \, | \, \bar{s}q_{\mu}\sigma^{\mu\nu}\gamma_{5}b \, | \, B^{*}(p_{B},\eta) \rangle = iT_{2}^{BK}(q^{2}) \left[(M^{2} - m_{K}^{2})\eta - \eta \cdot q(p_{B} + k) \right]^{\nu} + iT_{3}^{BK}(q^{2})(\eta \cdot q) \left[q - \frac{q^{2}}{M^{2} - m_{K}^{2}}(p_{B} + k) \right]^{\nu},$$
(7b)
$$\langle K(k) \, | \, \bar{s}\gamma^{\nu}b \, | \, B(p_{B}) \rangle = f_{+}^{BK}(q^{2}) \left[p_{B} + k - \frac{M^{2} - m_{K}^{2}}{q^{2}}q \right]^{\nu} + f_{0}^{BK}(q^{2}) \frac{M^{2} - m_{K}^{2}}{q^{2}}q^{\nu},$$
(7c)

where
$$M$$
 and m_K are the B and K meson masses, respectively, and $q = p_B - k$. Now we can use
underlying heavy quark and large energy symmetries to constrain the number of independent form
factors. Following [14], we express the matrix element between B and energetic K as Dirac-trace
of their wave functions

$$\left\langle K(En_{-}) \left| \bar{s}_{n} \Gamma h_{v} \right| B^{(*)}(Mv) \right\rangle = \operatorname{Tr} \left[A(E) \overline{\mathcal{M}}_{K} \Gamma \mathcal{M}_{B} \right].$$
 (8)

 $E = \frac{M^2 + m_K^2 - q^2}{2M}$ is energy of the K and n_- is four vector almost parallel to K momentum

$$k = En_{-} + k', \qquad n_{-}^2 = 0.$$
 (9)

Residual momentum k' is of the order Λ_{QCD}/E . s_n is the effective large-energy field of the s quark

$$s_n(x) = e^{iEn_- \cdot x} \frac{\not{n}_- \not{n}_+}{4} s(x),$$
(10)

and $n_{+} = 2v - n_{-}$. Long distance physics is parameterized by function A(E), which does not depend on Γ , since Hamiltonians of HQET and LEET commute with quark spin operators. The most general parameterization of A(E) is then in terms of the four energy-dependent functions [14]:

$$A(E) = a_1(E) + a_2(E)\psi + a_3(E)\psi_- + a_4(E)\psi_-\psi.$$
(11)

For wavefunctions of mesons, we use

$$\overline{\mathcal{M}}_{K} = -\gamma_{5} \frac{\not{n}_{-} \not{n}_{+}}{4}, \qquad \mathcal{M}_{B} = \frac{1 + \not{v}}{2} \begin{cases} \not{n} & ; B = B^{*}(Mv, \eta) \\ (-\gamma_{5}) & ; B = B(Mv) \end{cases}$$
(12)

Evaluating the traces on the right-hand side of (8), one can connect form factors with functions $a_1(E), \ldots, a_4(E)$ and find at $q^2 = 0$ the symmetry relation

$$T_1^{BK}(0) = T_2^{BK}(0) = T_3^{BK}(0) = f_+^{BK}(0).$$
 (13)

Consequently, matrix element of $\mathcal{O}_{7\gamma}$ for $B^* \to K$ transition

$$\langle K(k) \,|\, \bar{s}q_{\mu}\sigma^{\mu\nu}(1+\gamma_5)h_v \,|\, B^*(v,\eta)\rangle = f_+^{BK}(0) \left[2M\epsilon^{\nu\mu\rho\sigma}v_{\mu}k_{\rho}\eta_{\sigma} + iM^2\eta^{\nu} - i\eta \cdot q(Mv+k)^{\nu}\right] \tag{14}$$

is proportional to $f_{+}^{BK}(0)$, the value of which has been determined with the light-cone sum rules approach [16] for the BK matrix element

$$f_{+}^{B \to K}(0) = 0.33 \pm 0.04.$$
⁽¹⁵⁾

The left diagram in Fig. 2, valid in the soft η region is then

$$\mathcal{A}_{\eta \text{ soft}} = -iG_F V_{ts}^* V_{tb} C_7(m_b) \frac{em_b}{8\pi^2} f_+^{BK}(0) \frac{g}{f} \left(\frac{\cos\theta}{\sqrt{6}} - \frac{\sin\theta}{\sqrt{3}}\right) \\ \times \frac{(p_\sigma - v \cdot p \, v_\sigma)}{v \cdot p} \left[2M \epsilon^{\nu\lambda\rho\sigma} v_\lambda k_\rho + iM^2 g^{\sigma\nu} - i(Mv - k)^\sigma (Mv + k)^\nu \right] \epsilon_\nu^*, \tag{16}$$

where $\theta = -15.4^{\circ}$ is the $\eta_8 - \eta_1$ mixing angle [17]. Wilson coefficient $C_{7\gamma}$ on energy scale of *b*-quark is $C_{7\gamma}(\mu = 5 \text{ GeV}) = -0.30$ [10]. Electromagnetic gauge invariance is restored in the limit of small E_{η} . Right diagram of Fig. 2 (with soft *K*) has amplitude of similar form

$$\mathcal{A}_{K \text{ soft}} = iG_F V_{ts}^* V_{tb} C_7(m_b) \frac{em_b}{8\pi^2} f_+^{BK}(0) \frac{g}{f} \frac{\sqrt{2}\cos\theta + \sin\theta}{\sqrt{3}} \\ \times \frac{(k_\sigma - v \cdot k v_\sigma)}{v \cdot k} \left[2M \epsilon^{\nu\lambda\rho\sigma} v_\lambda p_\rho + iM^2 g^{\sigma\nu} - i(Mv - p)^\sigma (Mv + p)^\nu \right] \epsilon_\nu^*, \qquad (17)$$

In comparison to the soft η amplitude (16), the soft K amplitude (17) has interchanged momenta $p \leftrightarrow k$ and $\eta_8 - \eta_1$ mixing factors now originate from $B^* P \gamma$ vertex, where we rely on flavor SU(3)symmetry to estimate form factor $f_+^{B_s \eta}$.

To get amplitude for η' in the final state, one only has to modify $\eta_8 - \eta_1$ mixing coefficients in the amplitudes (16,17) and find for soft η'

$$\mathcal{A}_{\eta' \text{ soft}}^{\prime} = -iG_F V_{ts}^* V_{tb} C_7(m_b) \frac{em_b}{8\pi^2} f_+^{BK}(0) \frac{g}{f} \left(\frac{\sin\theta}{\sqrt{6}} + \frac{\cos\theta}{\sqrt{3}}\right) \\ \times \frac{(p_{\sigma} - v \cdot p \, v_{\sigma})}{v \cdot p} \left[2M \epsilon^{\nu\lambda\rho\sigma} v_{\lambda} k_{\rho} + iM^2 g^{\sigma\nu} - i(Mv - k)^{\sigma} (Mv + k)^{\nu} \right] \epsilon_{\nu}^*.$$
(18)

Momentum of η' is denoted by p. Amplitude for soft K and energetic η' is

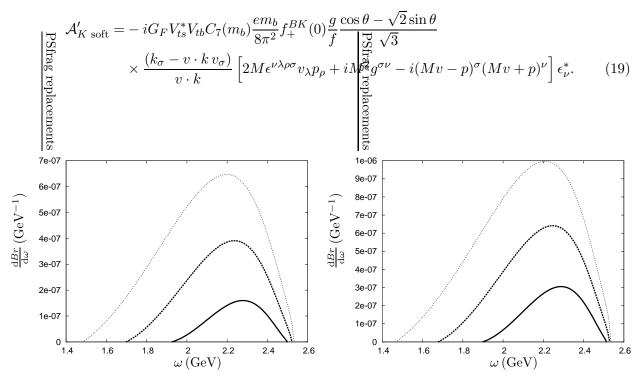


Figure 3: $B \to K\eta\gamma$ spectra. Left: Photon spectrum in the region of $E_{\eta} < 0.8$ GeV (solid thick line), $E_{\eta} < 1.0$ GeV (dashed thick), and $E_{\eta} < 1.2$ GeV (dotted). Right: same for soft K, $E_K < 0.8, 1.0, 1.2$ GeV.

III. SUMMARY OF RESULTS

We have investigated Dalitz plots of the $B \to \eta(\eta') K \gamma$ decays using the combined heavy meson, large energy, and chiral lagrangian theories. The use of this approach is fully justified due to the fact that in the areas of the Dalitz plots where either light meson is soft this approach can be used. Partial branching ratio for both regions in Fig. 1 with upper bound on soft meson energies

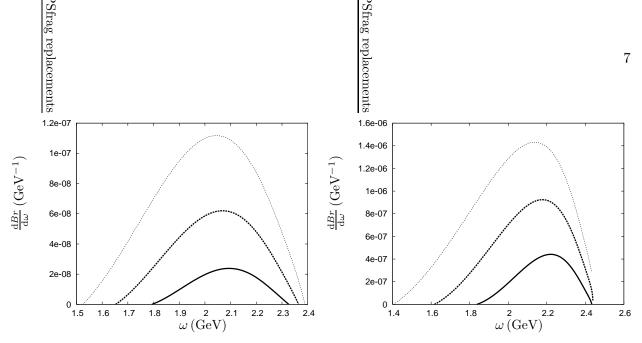


Figure 4: $B \to K \eta' \gamma$ spectra. Left: Photon spectrum in the region of $E_{\eta'} < 1.1 \text{ GeV}$ (solid thick line), $E_{\eta'} < 1.2 \text{ GeV}$ (dashed thick), and $E_{\eta'} < 1.3 \text{ GeV}$ (dotted). Right: same for soft $K, E_K < 0.8, 1.0, 1.2 \text{ GeV}$.

set to 1.2 GeV accounts for about 10% of the $B^0 \to K^0 \eta \gamma$ branching ratio (2a). With increasing statistics, these two corners of the phase space could be studied more thoroughly. On Figures 3, 4, we show photon spectra for regions with soft final state mesons. The model we proposed assumes only nonresonant production of the $K\eta(\eta')$ states. Since $\eta(\eta')$ are isosinglets we do not expect any significant final states effects and therefore strong phase necessary for the observation of the CP violation is not likely to be generated, thus reducing the possibility to observe new physics in this channel.

IV. ACKNOWLEDGEMENTS

This work is supported in part by the European Commission RTN network, Contract No. MRTN-CT-2006-035482 (FLAVIAnet). The work of S.F. and N.K. is supported in part by the Slovenian Research Agency.

- [1] D. Atwood, T. Gershon, M. Hazumi, and A. Soni, Phys. Rev. D71, 076003 (2005), hep-ph/0410036.
- [2] B. Grinstein, Y. Grossman, Z. Ligeti, and D. Pirjol, Phys. Rev. D71, 011504 (2005), hep-ph/0412019.
- [3] D. Atwood, M. Gronau, and A. Soni, Phys. Rev. Lett. 79, 185 (1997), hep-ph/9704272.
- [4] B. Grinstein and D. Pirjol, Phys. Rev. D73, 014013 (2006), hep-ph/0510104.
- [5] D. Atwood, T. Gershon, M. Hazumi, and A. Soni (2007), hep-ph/0701021.
- [6] S. Nishida et al. (Belle), Phys. Lett. B610, 23 (2005), hep-ex/0411065.
- [7] B. Aubert et al. (BABAR), Phys. Rev. **D74**, 031102 (2006), hep-ex/0603054.

- [8] B. Aubert et al. (BABAR) (2008), 0805.1317.
- [9] W. M. Yao et al. (Particle Data Group), J. Phys. **G33**, 1 (2006).
- [10] G. Buchalla, A. J. Buras, and M. E. Lautenbacher, Rev. Mod. Phys. 68, 1125 (1996), hep-ph/9512380.
- [11] R. Casalbuoni et al., Phys. Rept. 281, 145 (1997), hep-ph/9605342.
- [12] D. Becirevic et al., PoS LAT2005, 212 (2006), hep-lat/0510017.
- [13] S. Fajfer and J. F. Kamenik, Phys. Rev. **D74**, 074023 (2006), hep-ph/0606278.
- [14] M. Beneke and T. Feldmann, Nucl. Phys. B592, 3 (2001), hep-ph/0008255.
- [15] J. Charles, A. Le Yaouanc, L. Oliver, O. Pene, and J. C. Raynal, Phys. Rev. D60, 014001 (1999), hep-ph/9812358.
- [16] P. Ball and R. Zwicky, Phys. Rev. D71, 014015 (2005), hep-ph/0406232.
- [17] T. Feldmann, P. Kroll, and B. Stech, Phys. Rev. D58, 114006 (1998), hep-ph/9802409.