Universality and Anomalous Mean-Field Breakdown of Symmetry-Breaking Transitions in A Coupled Two-Component Condensate

Chaohong Lee*

Nonlinear Physics Centre and ARC Centre of Excellence for Quantum-Atom Optics, Research School of Physical Sciences and Engineering, Australian National University, Canberra ACT 0200, Australia

(Dated: June 21, 2024)

We study both mean-field and full quantum dynamics of symmetry-breaking transitions (SBTs) in a coupled two-component Bose-Einstein condensate. By controlling s-wave scattering lengths and coupling strength, it is possible to stimulate SBTs between normal and spontaneously polarized ground states. In static transitions, the probability maxima of full quantum ground states correspond to the mean-field ground states. In dynamical transitions, due to the vanishing of excitation gaps, the mean-field dynamics obeys universal Kibble-Zurek scalings. Both mean-field and full quantum defect modes appear as damped oscillations, but they appear at different critical points and undergo different oscillation regimes. The anomalous breakdown of mean-field dynamics induced by SBTs depends on the approaching direction.

PACS numbers: 03.75.Kk, 03.75.Mn, 64.60.Ht, 05.30.Jp

In a many-body quantum system, spontaneous symmetry breaking (SSB) occurs if its mean-field (MF) states do not possess symmetry of its original many-body Hamiltonian. Since atomic Bose-Einstein condensates (BECs) have long collision times, they are excellent candidates for testing intrinsic mechanisms of the SSB [1]. In particular, the simultaneous realization of superfluidity and magnetism (or spin polarization) in spinor BECs is associated with the SSB related to both external and internal degrees of freedom. For spin-1 BECs, the experimental observation of SSB [2] has triggered several theoretical studies [3, 4]. For spin- $\frac{1}{2}$ (two-component) BECs, the phase separation has been observed experimentally [5], and their spatial SSB [6] and spontaneous spin polarization [7] have been predicted theoretically.

It is well known that, in slow processes, the gapped excitations over zero-temperature ground states obey Landau-Zener mechanisms. However, gapless excitations appear in almost all systems with SSB. Because of the gapless excitations, the adiabatic limit breaks down [8] and the generated defect modes [3, 4, 9] follow Kibble-Zurek (KZ) mechanisms [10]. The current studies of dynamical mechanisms for SBTs focus on lattice systems [8, 9, 11, 12], spin-1 BECs [3, 4] and other manybody systems by employing either MF [4, 11] or full quantum (FQ) [3, 8, 9, 12] theories. However, (i) few works compare the MF and FQ dynamics to explore regimes of correspondence, and (ii) the dynamical mechanisms for SBTs in two-components BECs are still not clearly understood.

In this Letter, we analyze both MF and FQ dynamical mechanisms for SBTs in a coupled two-component BEC. For simplicity, we only consider the SSB related to internal degrees of freedom, i.e., two hyperfine spin states. In contrast to the analysis on low-dimensional systems [8], our analysis is independent of the spatial dimensions. In static transitions, the MF ground states correspond to the probability maxima of the FQ ground states. If the coupling strength increases from zero to a sufficiently large quantity, the MF ground states transfer from being spontaneously polarized (self-trapped) to non-polarized (normal). Correspondingly, the two lowest FQ eigenstates transfer from being quasi-degenerated to non-degenerated. In dynamical transitions, due to the disappearance of gaped Bogoliubov excitations, the MF dynamics obeys an universal KZ mechanism and the defect modes are induced by dynamical instability. Due to the non-identity of the FQ and MF critical points, the MF breakdown induced by SBTs depends on the approaching direction. The dynamical mechanism of SBTs connects with the quantum adiabaticity, which provides various applications in atomic and condensed matter physics, and particularly in adiabatic quantum computation [13].

We consider a gaseous BEC of bosonic atoms which populate two possible hyperfine levels coupled by external fields. Assuming that the coupling fields are spatial uniform and the atom-atom interactions do not change the internal states, the system obeys a second quantized Hamiltonian [14],

$$\begin{split} H(t) &= H_0 + H_{int} + H_c(t), \\ H_0 &= \sum_{j=\uparrow,\downarrow} \int \hat{\Psi}_j^+(\vec{r}) \left(-\frac{\hbar^2 \nabla^2}{2m} + V + \epsilon_j \right) \hat{\Psi}_j(\vec{r}) d^3 \vec{r}, \\ H_{int} &= \frac{1}{2} \sum_{j,k=\uparrow,\downarrow} U_{jk} \int \hat{\Psi}_j^+(\vec{r}) \hat{\Psi}_k(\vec{r}) \hat{\Psi}_k(\vec{r}) \hat{\Psi}_j(\vec{r}) d^3 \vec{r}, \\ H_c(t) &= -\frac{\hbar \Omega(t)}{2} \int \left(\hat{\Psi}_\uparrow^+(\vec{r}) \hat{\Psi}_\downarrow(\vec{r}) + \hat{\Psi}_\downarrow^+(\vec{r}) \hat{\Psi}_\uparrow(\vec{r}) \right) d^3 \vec{r}. \end{split}$$

Here, m is the single-atom mass, $V = \frac{1}{2}m\omega^2 r^2$ is the trapping potential, $\Omega(t) \ge 0$ is the coupling strength, ϵ_j are the hyperfine energies, $\hat{\Psi}_j(\vec{r})$ are the field operators,

and $U_{jk} = U_{kj} = 4\pi\hbar^2 a_{jk}/m$ are interaction strengths of atoms in states $|j\rangle$ and $|k\rangle$ parameterized by s-wave scattering lengths a_{jk} . To analyze dynamics only associated with internal degrees of freedom, we apply a single-mode approximation [14]: $\hat{\Psi}_j(\vec{r}) = \hat{b}_j \phi(\vec{r})$, that is, assume that all atoms occupy the same single-particle external state $\phi(\vec{r})$. Thus the Hamiltonian is simplified as follows:

$$H = -\frac{\hbar\Omega(t)}{2} (\hat{b}^{\dagger}_{\uparrow}\hat{b}_{\downarrow} + \hat{b}^{\dagger}_{\downarrow}\hat{b}_{\uparrow}) + G_{\uparrow\downarrow}\hat{b}^{\dagger}_{\uparrow}\hat{b}^{\dagger}_{\downarrow}\hat{b}_{\downarrow}\hat{b}_{\uparrow} + \sum_{j=\uparrow,\downarrow} \left(E_{0j}\hat{b}^{\dagger}_{j}\hat{b}_{j} + \frac{1}{2}G_{jj}\hat{b}^{\dagger}_{j}\hat{b}^{\dagger}_{j}\hat{b}_{j}\hat{b}_{j} \right), \quad (1)$$

where $E_{0j} = \int \phi^*(\vec{r}) \left(-\frac{\hbar^2 \nabla^2}{2m} + V(\vec{r}) + \epsilon_j \right) \phi(\vec{r}) d^3 \vec{r}$ and $G_{jk} = U_{jk} \int |\phi(\vec{r})|^4 d^3 \vec{r}$. This simplification can not be applied for systems of explicitly position-dependent polarization, however, it can successfully describe the system of uniform polarization. The above Hamiltonian is equivalent to a Bose-Josephson junction [15, 16, 17], which can be realized by a BEC in a double-well trap [18]. In contrast to the double-well systems, in which negative charging energies $E_C \propto a_s$ may cause spatial collapse, the two-component systems support negative $E_C \propto (a_{\uparrow\uparrow} + a_{\downarrow\downarrow} - 2a_{\uparrow\downarrow})$ with all positive a_{jk} .

In MF theory, by introducing variational trial states $|\Phi\rangle$ as coherent states [19], the expectations $\psi_j^* = \langle \Phi | \hat{b}_j^+ | \Phi \rangle$ and $\psi_j = \langle \Phi | \hat{b}_j | \Phi \rangle$ obey the classical Hamiltonian:

$$H_{MF} = -\frac{\hbar\Omega(t)}{2} (\psi_{\uparrow}^{*}\psi_{\downarrow} + \psi_{\downarrow}^{*}\psi_{\uparrow}) + G_{\uparrow\downarrow} |\psi_{\uparrow}|^{2} |\psi_{\downarrow}|^{2} + \sum_{j=\uparrow,\downarrow} \left(E_{0j} |\psi_{j}|^{2} + \frac{1}{2}G_{jj} |\psi_{j}|^{4} \right).$$
(2)

Rewriting $\psi_j = \sqrt{N_j} \exp(i\theta_j)$ in terms of the particle numbers N_j and phases θ_j , we denote $l = (N_{\uparrow} - N_{\downarrow})/2$, $L = (N_{\downarrow} + N_{\uparrow})/2$, $\Delta = E_{0\uparrow} - E_{0\downarrow} + L(G_{\uparrow\uparrow} - G_{\downarrow\downarrow})$ and $E_C = G_{\uparrow\uparrow} + G_{\downarrow\downarrow} - 2G_{\uparrow\downarrow}$. It has been predicted that spontaneous spin polarization, a type of SSB related to self-trapping and bi-stability [15, 20], can appear in systems of negative E_C [7]. For symmetric systems $(\Delta = 0)$ of negative E_C , the SBT occurs if $|\hbar\Omega/E_C|$ varies from $|\hbar\Omega/E_C| > L$ to $|\hbar\Omega/E_C| < L$. Correspondingly, the MF ground state changes from $(\psi_{\downarrow}, \psi_{\uparrow}) =$ $(\sqrt{L}, \sqrt{L}) \exp(i\theta_{\downarrow})$ to $(\sqrt{L-l_s}, \sqrt{L+l_s}) \exp(i\theta_{\downarrow})$, where $l_s = \pm \sqrt{L^2 - \hbar^2 \Omega^2/E_C^2}$. Below, we will focus on the SBTs in symmetric systems of $E_C < 0$.

First, let us analyze the MF-FQ correspondence for static SBTs. It is obvious that the FQ ground state appears as an SU(2) coherent state if $E_C = 0$, and the ground and first excited states become degenerate if $\Omega = 0$ and $E_C < 0$. For other arbitrary parameters, our numerical results show that the FQ ground states are always symmetric with respect to l = 0 and the probability distributions change from single-hump shapes to double-hump ones when $\hbar\Omega/E_C$ passes the critical point $\hbar\Omega/E_C = -L$. However, the first excited states are always anti-symmetric with respect to l = 0 and the probability distributions retain double-hump shapes.

The probability distributions and degeneracy properties of the low-energy FQ states are reminiscent of a single quantum particle confined within a potential that varies from a single-well configuration to a double-well one. By comparing the FQ and MF ground states, it is easy to find that the MF ground states correspond to the probability maxima of the FQ ones. Because the quasidegeneracy between the two lowest FQ states requires almost identical probability distributions for these two states, the MF bifurcation point is not identical to the degeneracy point for the two lowest FQ eigenstates. In Fig. 1, we demnstrate the MF-FQ correspondence for the static SBT in a symmetric system of total particle number $N = N_{\perp} + N_{\uparrow} = 100$ and negative E_C . The supercritical pitchfork bifurcation of the MF stationary states signals the static SBT. Similar bifurcations have also been found in rotating BECs [21]. Due to the appearance or disappearance of unstable or stable stationary states, the bifurcation could cause dynamical instability.

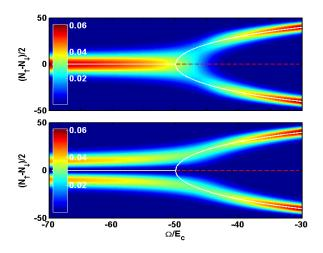


FIG. 1: The MF-FQ correspondence for static SBTs in a coupled two-component condensate of N = 100 and negative E_C . The FQ states are defined as $|\Psi\rangle = \sum_{l=-L}^{L} C(l)|l\rangle$ and the probability distributions $|C(l)|^2$ versus Ω/E_C for the ground (first-excited) states are shown in the above (bottom) panel. The solid and dashed lines are stable and unstable MF stationary states, respectively.

Next, let us consider the dynamical SBTs. In a dynamical process, there exist two characteristic time scales [4]. One time scale is the *reaction time*, $\tau_r(t) = \hbar/\Delta_g(t)$, which characterizes how fast the system follows eigenstates of its instantaneous Hamiltonian. Here, $\Delta_g(t)$ is the instantaneous excitation gap over the ground state. The other timescale is the *transition time*, $\tau_t(t) = \Delta_g(t)/|d\Delta_g(t)/dt|$, which tells us how fast the system is driven. If $\tau_r < \tau_t$, the system undergoes adiabatic evolution. Otherwise, if $\tau_r > \tau_t$, the evolution is non-adiabatic.

To obtain the excitation modes over MF ground states, we perform a Bogoliubov analysis. Apart from a trivial gapless mode, there exists a gapped mode:

$$\Delta_g = \begin{cases} \sqrt{\hbar\Omega(\hbar\Omega + E_C L)}, & \text{for } |\hbar\Omega/E_C| \ge L, \\ \sqrt{E_C^2 L^2 - \hbar^2 \Omega^2}, & \text{for } |\hbar\Omega/E_C| \le L. \end{cases}$$
(3)

Obviously, the gap Δ_g gradually vanishes when the system approaches the critical point $\Omega_c = -E_C L/\hbar$.

With no loss of generality, we consider $\Omega(t) = \Omega_0 + \beta t$, where β is time-independent. In the single-stable region, $|\hbar\Omega| > |E_C L|$, introducing $\hat{\Omega}(t) = \Omega(t) - \Omega_c$, we have $\tau_r = \frac{1}{\sqrt{\hat{\Omega}(\hat{\Omega} + \Omega_c)}}$ and $\tau_t = \frac{\hat{\Omega}(\hat{\Omega} + \Omega_c)}{|\beta|(2\hat{\Omega} + \Omega_c)}$. The adiabaticnonadiabatic transition occurs if $\tau_r = \tau_t$, that is, at the quenching time

$$\tau_q = \frac{1}{|\beta|} = \frac{2\hat{\Omega} + \Omega_c}{\left[2\hat{\Omega}(\hat{\Omega} + \Omega_c)\right]^{3/2}}.$$
(4)

Near Ω_c , the dynamics obeys an universal scaling:

$$\hat{\Omega} \approx \left(2\sqrt{2\Omega_c}\right)^{-2/3} \tau_q^{-2/3}.$$
(5)

In the bi-stable region, $|\hbar\Omega| < |E_C L|$, introducing $\hat{\Omega} = \Omega_c - \Omega(t)$, we have $\tau_r = \frac{1}{\sqrt{\hat{\Omega}(2\Omega_c - \hat{\Omega})}}$ and $\tau_t = \frac{\hat{\Omega}(2\Omega_c - \hat{\Omega})}{|\beta|(\Omega_c - \hat{\Omega})}$. Similarly, the adiabatic-nonadiabatic transition occurs at the quenching time

$$\tau_q = \frac{1}{|\beta|} = \frac{\Omega_c - \hat{\Omega}}{\left[\hat{\Omega}(2\Omega_c - \hat{\Omega})\right]^{3/2}},\tag{6}$$

and the dynamics near Ω_c obeys the same scaling (5). Apparently, the adiabatic condition $(\tau_t > \tau_r)$ breaks down when Ω approaches Ω_c and then revives after the system passes the critical point [see panel (a) of Fig. 2]. The scalings near Ω_c are similar to the KZ ones for defect formation [4, 10].

Due to the adiabatic condition becoming invalid near the critical point, the defect modes could be stimulated. In Fig. 2, we show the dynamics of SBTs in the MF system. In the numerical calculation, the initial state is chosen as a symmetry-broken ground state in the bistable region, and Ω is ramped up from below to above Ω_c . For different ramping rates, we calculate the longitudinal polarization and the fidelity to instantaneous ground states. The results show that the MF defect modes appear as damped oscillations with β -dependent amplitudes [see panels (b) and (c) of Fig. 2]. The defect generation via dynamical insatiability is similar to the vortex nucleation in rotating BECs [21]. Interestingly, the defect modes become significant after the revival of the adiabatic condition when the system has passed the critical point, but not after the breakdown of the adiabatic condition when the system approaches the critical point. This indicates that the system has no sufficient time to complete a whole intrinsic oscillation in the interval between breakdown and revival of the adiabatic condition. Because of this, the system tries to keep its present state when the adiabatic condition is invalid.

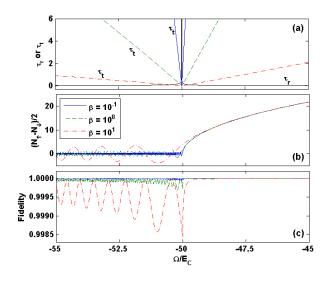


FIG. 2: The MF dynamics of SBTs in Hamiltonian (2). (a) The τ_t and τ_r , (b) the longitudinal polarization $(N_{\uparrow} - N_{\downarrow})/2$, and (c) the fidelity to instantaneous ground states versus Ω/E_C for different values of β . Parameters are chosen as $N = 100, G_{\downarrow\downarrow} = G_{\uparrow\uparrow} = 1.0, G_{\uparrow\downarrow} = 2.0$, and $E_{0\downarrow} = E_{0\uparrow}$. So that, $E_C = -2.0$ and $\Delta = 0$.

To explore the correspondence between MF and FQ dynamics of SBTs, we compare the dynamics of the Hamiltonians (1) and (2). In Fig. 3, we show the FQ dynamics corresponding to the MF behaviors shown in Fig. 2. In the FQ system, we find similar defect modes appearing as damped oscillations. However, their critical points and oscillation regimes are different from the MF ones. First, the FQ defect modes appear after the system passes the critical point between quasi-degeneracy and non-degeneracy, which is not identical to the MF critical point between bi-stability and single-stability [see panel (b) of Fig. 3]. Additionally, the FQ defect modes have β -independent amplitudes [see panel (c) of Fig. 3]. Furthermore, starting from a ground state in the singlestable region, the MF defect modes will always appear if the system passes its critical point. However, if $|\beta|$ is sufficiently small, there is no FQ defect mode in such a process. That is, the FQ system always remains in its instantaneous ground state. This means that, although the MF dynamics coincides with the FQ one very well before the system passes its first critical point, the breakdown of MF dynamics depends on the approaching direction. The MF breakdown occurs at its FQ critical point if the

systems goes from bi-stability to single-stability. In contrat, the MF breakdown occurs at its MF critical point if the system goes from single-stability to bi-stability. This anomalous MF breakdown differs from the conventional MF breakdown related to the nonlinear interaction strength and the total particle number.

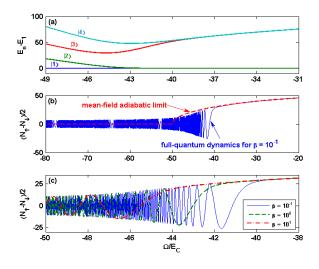


FIG. 3: The energy spectrum and FQ dynamics of SBTs shown in Fig. 2. (a) Energy spectrum of four lowest states of Hamiltonian (1), (b) and (c) quantum expectations of the longitudinal polarization $\langle N_{\uparrow} - N_{\downarrow} \rangle/2$.

To observe the dynamical SBTs experimentally, one should prepare a two-component BEC [5]. The negative $E_C \propto (a_{\uparrow\uparrow} + a_{\downarrow\downarrow} - 2a_{\uparrow\downarrow})$ with all positive s-wave scattering lengths can be obtained via Feshbach resonances. To avoid the phase separation induced by strong intercomponent repulsion, one has to trap the BEC within a sufficiently strong potential. The inter-component coupling can be realized by Raman and/or radio-frequency fields, and then the coupling strength is controlled by the field intensity. By ramping the field intensity up or down, one can push the system pass its critical points. To detect the longitudinal polarization, one should count the atom numbers in each component via state-dependent fluorescence or spatial imaging.

In conclusion, we have analyzed both MF and FQ dynamics of SBTs in a coupled two-component BEC of negative charging energy. We analytically obtain the universal KZ scalings for dynamics of SBTs. We numerically explore the correspondence between MF and FQ dynamics of SBTs. The MF dynamics is consistent with the FQ one before the system passes its first critical point and then the MF breakdown occurs. Because the FQ critical point is not identical to the MF one, the MF breakdown induced by SBTs depends on the approaching direction. In a transition from the normal region to the polarized one, the MF dynamics breaks down at the MF critical point. However, in a transition from the polarized region to the normal one, the MF dynamics breaks down at the FQ critical point. This anomalous MF breakdown broadens our conventional understanding for MF breakdown related to the nonlinear interaction strength and the total particle number.

The author acknowledges valuable discussions with Elena A. Ostrovskaya and Yuri S. Kivshar. This work is supported by the Australian Research Council (ARC).

- * Electronic addresses: chl124@rsphysse.anu.edu.au; chleecn@gmail.com
- [1] M. Ueda et al., AIP Conf. Proc. 869, 165 (2006).
- [2] L. E. Sadler *et al.*, Nature (London) **443**, 312 (2006).
- [3] H. Saito, Y. Kawaguchi, and M. Ueda, Phys. Rev. A 75, 013621 (2007); *ibid.* 76, 043613 (2007).
- [4] B. Damski and W. H. Zurek, Phys. Rev. Lett. 99, 130402 (2007); New J. Phys. 10, 045023 (2008).
- [5] J. Stenger et al., Nature (London) **396**, 345 (1998); D.
 S. Hall et al., Phys. Rev. Lett. **81**, 1539 (1998).
- [6] B. D. Esry and C. H. Greene, Phys. Rev. A 59, 1457 (1999).
- [7] C. Lee et al., Phys. Rev. A 69, 033611 (2004).
- [8] A. Polkovnikov and V. Gritsev, Nature Phys. 4, 477 (2008); arXiv:0706.0212; arXiv:0803.3967.
- [9] W. H. Zurek, U. Dorner, and P. Zoller, Phys. Rev. Lett.
 95, 105701 (2005); J. Dziarmaga, Phys. Rev. Lett. 95, 245701 (2005); R. W. Cherng and L. S. Levitov, Phys. Rev. A 73, 043614 (2006).
- T. W. B. Kibble, J. Phys. A: Math. Gen. 9, 1387 (1976);
 W. H. Zurek, Nature (London) 317, 505 (1985).
- [11] J. Dziarmaga et al., Phys. Rev. Lett. 88, 167001 (2002).
- R. Schützhold *et al.*, Phys. Rev. Lett. **97**, 200601 (2006);
 I. Klich, C. Lannert, and G. Refael, Phys. Rev. Lett. **99**, 205303 (2007);
 J. Dziarmaga, J. Meisner, and W. H. Zurek, arXiv:0805.1025.
- [13] E. Farhi et al., Science **292**, 472 (2001).
- [14] A. Sørensen, L. -M. Duan, J. I. Cirac, and P. Zoller, Nature (London) 409, 63 (2001); J. I. Cirac *et al.*, Phys. Rev. A 57, 1208 (1998).
- [15] S. Kohler and F. Sols, Phys. Rev. Lett. 89, 060403 (2002).
- [16] C. Lee, Phys. Rev. Lett. 97, 150402 (2006); C. Lee, L.
 -B. Fu, and Y. S. Kivshar, EPL 81, 60006 (2008).
- [17] R. Gati and M. K. Oberthaler, J. Phys. B: At. Mol. Opt. Phys. 40, R61 (2007); S. Giovanazzi, A. Smerzi, and S. Fantoni, Phys. Rev. Lett. 84, 4521 (2000); A. Vardi and J. R. Anglin, Phys. Rev. Lett. 86, 568 (2001); D. R. Dounas-Frazer, A. M. Hermundstad, and L. D. Carr, Phys. Rev. Lett. 99, 200402 (2007); C. Weiss and N. Teichmann, Phys. Rev. Lett. 100, 140408 (2008).
- [18] Y. Shin *et al.*, Phys. Rev. Lett. **92**, 050405 (2004); M.
 Albiez *et al.*, Phys. Rev. Lett. **95**, 010402 (2005); T.
 Schumm *et al.*, Nature Phys. **1**, 57 (2005).
- [19] P. Buonsante and V. Penna, J. Phys. A: Math. Theor. 41, 175301 (2008).
- [20] A. Smerzi et al., Phys. Rev. Lett. **79**, 4950 (1997); G. J.
 Milburn et al., Phys. Rev. A **55**, 4318 (1997).
- [21] S. Sinha and Y. Castin, Phys. Rev. Lett. 87, 190402 (2001).