Conditional Mass Functions and Merger Rates of Dark Matter Halos in the Ellipsoidal Collapse Model

Jun Zhang¹*, Chung-Pei Ma¹, Onsi Fakhouri¹

¹ 601 Campbell Hall, Department of Astronomy, University of California, Berkeley, CA 94720, USA

12 August 2021

ABSTRACT

Analytic models based on spherical and ellipsoidal gravitational collapse have been used to derive the mass functions of dark matter halos and their progenitors (the conditional mass function). The ellipsoidal model generally provides a better match to simulation results, but there has been no simple analytic expression in this model for the conditional mass function that is accurate for small time steps, a limit that is important for generating halo merger trees and computing halo merger rates. We remedy the situation by deriving accurate analytic formulae for the first-crossing distribution, the conditional mass function, and the halo merger rate in the ellipsoidal collapse model in the limit of small look-back times. We show that our formulae provide a closer match to the Millennium simulation results than those in the spherical collapse model and the ellipsoidal model of Sheth & Tormen (2002).

Key words:

galaxies: clusters: general - cosmology: theory - dark matter

INTRODUCTION

Press & Schechter (1974) presented an analytical expression for the unconditional mass function of dark matter halos at redshift z, n(M,z), based on the spherical collapse model. This function is closely related to the first-crossing distribution of random walks with a barrier in the excursion set framework (Bond et al. 1991). In this framework, the linear over-density computed at a given point in the Lagrangian space fluctuates as a Markovian process when smoothed on successively smaller scales, and a dark matter halo is identified at the point when the random walk of the linear over-density crosses a critical value, or a barrier $\mathcal{B}(M,z)$. In the spherical collapse model, this barrier depends only on time and is independent of mass: $\mathcal{B} = \delta_c/D(z)$, where $\delta_c = 1.68$ and D(z) is the standard linear growth factor.

Although analytically simple, the spherical collapse model has been found to over-predict the abundance of small halos and under-predict that of massive ones (e.g., Lacey & Cole 1994; Gelb & Bertschinger 1994; Tormen 1998; Sheth & Tormen 1999). The reason is mainly that halo collapses are generally triaxial rather than spherical (e.g., Doroshkevich 1970; Bardeen et al. 1986). Based on Bond & Myers (1996), Sheth et al. (2001) use the ellipsoidal collapse model and obtain fitting functions that provide a

closer match to the unconditional halo mass function in Nbody simulations. Unlike the spherical collapse model in which the condition for the virialization of a dark matter halo is solely determined by the linear over-density on the scale of the halo mass, the virialization condition in the ellipsoidal collapse model also depends on halo ellipticity and prolateness. By assuming that a dark matter halo becomes virialized when its third axis collapses, Sheth et al. (2001) find a new criterion for the virialization of dark matter halos, which involves all three parameters. They further simplify the virialization condition by fixing the ellipticity and the prolateness at their most likely values for a given overdensity, and obtain a fitting formula for the barrier $\mathcal{B}(M,z)$ that is mass-dependent, in contrast to the constant $\mathcal{B}(z)$ of the spherical collapse model. A mass-dependent barrier is commonly referred to as a moving barrier, and it is this mass-dependence that suppresses the abundance of small halos while increasing that of massive ones in the ellipsoidal collapse model. Physically, this is because a smaller halo typically has a larger ellipticity and therefore a longer collapsing time.

The relationship between the unconditional mass function and the first crossing distribution associated with barrier-crossing random walks has been extended to obtain the *conditional* mass function of halos (Bond et al. 1991; Lacey & Cole 1993). In this so-called extended Press-Schechter (EPS) model, the conditional mass function

^{*} E-mail:jzhang@astro.berkelev.edu

 $dN(M_1, z_1|M_0, z_0)/dM_1$ gives the average number of progenitor halos (of mass M_1 at redshift z_1) per unit mass associated with a descendant halo of mass M_0 at redshift z_0 ($z_1 > z_0$). Once determined, it can be used to generate merger trees of halos for many applications (e.g., galaxy formation, growth of the central black hole, reionization) using Monte Carlo simulations.

The conditional mass function has a simple analytic form in the constant barrier spherical collapse model (Lacey & Cole 1993). For a moving barrier (such as the ellipsoidal collapse model), however, exact analytic forms have been found only for the special case of a linear barrier (Sheth & Tormen 2002, ST02 hereafter); while the same authors have proposed a Taylor-series-like approximation for a general moving barrier. We find that none of these formulae work well for $z_1 - z_0 \ll 1$, which is important for generating accurate merger trees in most Monte Carlo methods (e.g., Lacey & Cole 1993; Kauffmann & White 1993; Somerville & Kolatt 1999; Sheth & Lemson 1999; Cole et al. 2000) and for relating halo merger rates to the conditional mass function (§ 2 below). Fakhouri & Ma (2007) compare the halo merger rates determined from the Millennium simulation (Springel et al. 2005) with the prediction of the spherical collapse EPS model, finding the latter to overpredict the major merger rates by up to a factor of ~ 2 and underpredict the minor merger rates by up to a factor of ~ 5 . Recently, various other fitting forms for the conditional mass function have been proposed that are calibrated to the results from particular N-body simulations, e.g., Cole et al. (2007); Parkinson et al. (2007); Neistein & Dekel (2007). An alternative way of deriving the conditional mass function that does not rely explicitly on fitting to simulations is to solve the integral equation proposed by Zhang & Hui (2006) (ZH06 hereafter). This method, which is based on the conservation of probability in the excursion set formalism, is accurate but computationally expensive.

In §2, we derive almost exact analytic forms for the first crossing distribution, the conditional mass function, and the halo merger rate in the ellipsoidal collapse model in the limit of small look-back times; a limit where earlier work breaks down. Our method is based on ZH06, but our results are expressed in simple analytic forms. We compare the predictions of this improved ellipsoidal collapse model with those from the spherical collapse model and the Millennium simulation in §3. We assume the cosmological parameters used in the Millennium simulation: $\Omega_m = 0.25$, $\Omega_b = 0.045$, h = 0.73, $\Omega_{\Lambda} = 0.75$, n = 1, $\sigma_8 = 0.9$.

2 IMPROVED ELLIPSOIDAL COLLAPSE MODEL FOR SMALL TIME STEPS

We use $dN(M_1, z_1|M_0, z_0)/dM_1$ to denote the conditional mass function of dark matter halos, defined in §1. We use $B_M(M_1, M_2, z)dM_1dM_2$ to denote the merger rate of halos, which is defined to be the number of mergers between halos of mass $(M_1, M_1 + dM_1)$ and $(M_2, M_2 + dM_2)$ per unit volume and unit redshift at redshift z. If halo mergers are assumed to be binary and mass conserving such that the consequence of each merger is the formation of a descendant halo of mass $M_0 = M_1 + M_2$, then we can relate

the merger rate to the (number-weighted) conditional mass function through a simple relation (see Fakhouri & Ma 2007 for a detailed discussion, or Sheth & Pitman 1997 for an earlier discussion):

$$B_{M}(M_{1}, M_{2}, z)dM_{1}dM_{2} = n(M_{1} + M_{2}, z)d(M_{1} + M_{2})$$

$$\times \frac{1}{\Delta z} \frac{d}{dM_{1}} N(M_{1}, z + \Delta z | M_{1} + M_{2}, z)dM_{1}$$
(1)

where n(M, z) is the (unconditional) halo mass function at redshift z, and Δz is assumed to be small.

To study how many progenitors at z_1 are associated with a descendant halo of mass M_0 at z_0 , we let the random walk of the linear over-density start from the scale of the descendant halo $S(M_0)$ with an over-density of $\mathcal{B}[S(M_0), z_0]$, where $S(M) = \sigma^2(M)$ is the variance of the linear density field smoothed with a window function containing mass M. A progenitor of mass M_1 is then identified once the random walk crosses $\mathcal{B}[S(M_1), z_1]$ on the scale of $S(M_1)$. The conditional mass function can then be written as

$$M_1 \frac{d}{dM_1} N(M_1, z_1 | M_0, z_0) dM_1 = M_0 f(\Delta S) d\Delta S$$
 (2)

where $\Delta S = S(M_1) - S(M_0)$, and $f(\Delta S)$ is the first-crossing distribution of random walks with a barrier of the form $b(\Delta S) = \mathcal{B}[S(M_1), z_1] - \mathcal{B}[S(M_0), z_0]$.

As mentioned in § 1, analytic solutions for $f(\Delta S)$ have only been found when the barrier is a constant or a linear function of ΔS . Here we propose an almost exact analytic solution for the first-crossing distribution in the limit of $z_1 - z_0 \ll 1$. We use the fact that the barrier $b(\Delta S)$ is a weakly nonlinear function of ΔS to approximate it by

$$b(\Delta S) = b_0 + b_1 \Delta S + b_2 (\Delta S)^2, \tag{3}$$

where $b_2(\Delta S)^2$ is assumed to be subdominant in comparison with the other two terms¹. The first-crossing distribution can then be written as $f(\Delta S, b_0, b_1, b_2)$. When $b_2 = 0$, $f(\Delta S, b_0, b_1, 0)$ has the analytic form (see ST02):

$$f(\Delta S, b_0, b_1, 0) = \frac{b_0}{\Delta S \sqrt{2\pi\Delta S}} \exp\left[-\frac{(b_0 + b_1 \Delta S)^2}{2\Delta S}\right]$$
(4)

For nonzero b_2 , we approximate $f(\Delta S, b_0, b_1, b_2)$ as

$$f(\Delta S, b_0, b_1, b_2) \approx f(\Delta S, b_0, b_1, 0) + b_2 \times \partial_{b_2} f(\Delta S, b_0, b_1, b_2)|_{b_2 = 0}$$
(5)

and derive the second term on the right side of eq. (5) next. For notational simplicity, we denote ΔS as s and $f(s,b_0,b_1,b_2)$ as f(s). The first-crossing f(s) in general satisfies the integral equation (see ZH06 for the derivation):

$$f(s) = g_1(s) + \int_0^s ds' f(s') g_2(s, s')$$
 (6)

where

$$g_1(s) = \left[\frac{b(s)}{s} - 2\frac{db}{ds}\right] P_0[b(s), s]$$
 (7)

$$g_2(s,s') = \left[2\frac{db}{ds} - \frac{b(s) - b(s')}{s - s'}\right] P_0 \left[b(s) - b(s'), s - s'\right]$$

¹ This is obviously not true when ΔS is very large. But we find that in practice, the relevant range of ΔS is rarely large enough to invalidate the assumption.

$$P_0(\delta, s) = \frac{1}{\sqrt{2\pi s}} \exp\left(-\frac{\delta^2}{2s}\right)$$

From eq. (6) and after some algebra, we find

$$\partial_{b_2} f(s)|_{b_2=0} = g(s) + \int_0^s ds' \partial_{b_2} f(s') g_2(s, s')|_{b_2=0},$$
 (8)

where

$$g(s) = -b_0^2 \times P_0(b_0 + b_1 s, s)$$

$$+ \int_0^s ds' f(s', b_0, b_1, 0) (b_1^2 s'^2 - s') P_0 \left[b_1(s - s'), s - s' \right]$$
(9)

$$g_2(s,s')|_{b_2=0} = b_1 \times P_0 \left[b_1(s-s'), s-s' \right].$$
 (10)

The two terms in g(s) come from $\partial_{b_2}g_1$ and $\partial_{b_2}g_2$ respectively, and a number of terms have been cancelled out using the relation $\int_0^s ds' f(s', b_0, b_1, 0) P_0[b_1(s - s'), s - s'] = P_0((b_0 + b_1 s, s))$ that follows from eq. (6) for $b_2 = 0$.

The complicated form of g(s) in eq. (9) makes it difficult to solve eq. (8). However, we are interested in the limit of small look-back times for the conditional mass function, which corresponds to a small barrier difference b(s). We can thus neglect the terms of $\mathcal{O}(b_0^2)$ and simplify g as²:

$$g(s) \approx \frac{b_0}{4} (b_1^2 s - 2) \exp\left(-\frac{b_1^2 s}{2}\right)$$
 (11)

We then solve for $\partial_{b_2} f(s)$ by combining eqs. (8), (10), and (11) and using the Laplace transform:

$$\partial_{b_2} f(s)|_{b_2=0} = -\frac{b_0}{4} \exp\left(-\frac{b_1^2 s}{2}\right) \left[1 + \frac{b_1 \sqrt{s}}{\Gamma(3/2)}\right].$$
 (12)

Substituting this expression back into eq. (5), we obtain the first-crossing distribution for a barrier of the form $b(\Delta S) = b_0 + b_1 \Delta S + b_2 (\Delta S)^2$:

$$f(\Delta S) = \frac{b_0}{\Delta S \sqrt{2\pi \Delta S}} \exp\left[-\frac{(b_0 + b_1 \Delta S)^2}{2\Delta S}\right]$$

$$- \frac{b_0 b_2}{4} \exp\left(-\frac{b_1^2 \Delta S}{2}\right) \left[1 + \frac{b_1 \sqrt{\Delta S}}{\Gamma(3/2)}\right] + \mathcal{O}(b_0^2).$$
(13)

This is our main result. We note that this equation reduces to the analytic expressions of eq. (4) in the spherical collapse model (i.e. a constant barrier with $b_1 = b_2 = 0$) and the ellipsoidal model with a linear barrier (i.e. $b_2 = 0$). The second term on the right hand side of eq. (13) is a new term arising from the quadratic part of $b(\Delta S)$. This term is absent in the Taylor series approximation proposed in eq. (7) of ST02. The latter is obtained by replacing the barrier \mathcal{B} and the variance S in their unconditional mass function in the ellipsoidal model with $\mathcal{B}(S(M_1), z_1) - \mathcal{B}(S(M_0), z_0)$ and $S(M_1) - S(M_0)$, respectively; that is, they assume that the unconditional and conditional mass functions have the same form. This assumption holds exactly in the spherical case but is not so for ellipsoidal collapse. As we illustrate in Fig. 1

below, their expression for the conditional mass function becomes inaccurate for small look-back times.

We can now use eq. (2) to convert our first-crossing distribution in eq. (13) into the conditional mass function. We first need to specify the coefficients b_0, b_1 , and b_2 for the barrier $b(\Delta S) = \mathcal{B}[S(M_1), z_1] - \mathcal{B}[S(M_0), z_0]$. To do so, we use the barrier shape from Sheth et al. (2001) and ST02 that has been shown to provide close fits for the *unconditional* mass function:

$$\mathcal{B}[S(M), z] = \sqrt{\gamma \omega(z)} \left[1 + \beta(\gamma \nu)^{-\alpha} \right]$$
 (14)

where $\alpha=0.615,\ \beta=0.485,\ \gamma=0.75,\ \nu=\omega^2(z)/S(M),\ \omega(z)=\delta_c/D(z),\ \delta_c=1.68,\ {\rm and}\ D(z)$ is the linear growth factor. When $z_1-z_0\ll 1$, it is straightforward to show that $b_0=\Delta\omega A_0,\ b_1=A_1/\sqrt{S(M_0)},\ {\rm and}\ b_2=-4A_2/[2\pi S^3(M_0)]^{1/2},\ {\rm where}\ A_0=0.866(1-0.133\nu_0^{-0.615}),\ A_1=0.308\nu_0^{-0.115},\ A_2=0.0373\nu_0^{-0.115},\ \nu_0=\omega^2(z_0)/S(M_0),\ {\rm and}\ \Delta\omega=\omega(z_1)-\omega(z_0).$ The resulting conditional mass function in our ellipsoidal collapse model for $z_1-z_0\ll 1$ is:

$$\frac{d}{dM_1}N(M_1, z_1|M_0, z_0) = \frac{d}{dM_1}N(M_1, z_1|M_0, z_0)\Big|_{\text{sph}}^{(15)}$$

$$\times A_0 \exp\left(-\frac{A_1^2 \tilde{S}}{2}\right) \left\{1 + A_2 \tilde{S}^{3/2} \left[1 + \frac{A_1 \tilde{S}^{1/2}}{\Gamma(3/2)}\right]\right\}$$

where $dN/dM_1|_{\rm sph}=(M_0/M_1)(dS_1/dM_1)(\Delta\omega/\Delta S\sqrt{2\pi\Delta S})$ is the standard spherical model result, A_0,A_1 , and A_2 are related to ν_0 defined above, and $\tilde{S}=\Delta S/S(M_0)$. We find that neglecting the A_2 term in eq.(15) (or b_2 in eq. (13)) leads to a systematic error of $\gtrsim 20\%$ for $M_1 \sim 0.01M_0$. It is also worth noting that since the barriers at different redshifts can intersect in the moving barrier model (see appendix A of ST02 for more details), A_0 in eq. (15) can be negative. This occurs very rarely, however, since $A_0 < 0$ only when $S(M_0) \gtrsim 30\omega^2(z_0)$, i.e. when the descendant mass is much smaller than the typical halo mass at z_0 .

We can now use eqs. (1) and (15) to write down an analytic expression for the halo merger rate. Following the notation of Fakhouri & Ma (2007), we express the merger rate in terms of the total descendant mass $M_0 = M_1 + M_2$ and the mass ratio of the two progenitors $\xi = M_2/M_1$ (assuming $\xi \leq 1$), and use $B(M_0, \xi, z)dM_0d\xi = B_M(M_1, M_2, z)dM_1dM_2$ to relate the two rates. By treating the average merger rate per descendant halo, $B(M_0, \xi, z)/n(M_0, z)$, as a single physical quantity, we find

$$\frac{B(M_0, \xi, z)}{n(M_0, z)} = \frac{B(M_0, \xi, z)}{n(M_0, z)} \bigg|_{\text{sph}}$$

$$\times A_0 \exp\left(-\frac{A_1^2 \tilde{S}_i}{2}\right) \left\{ 1 + A_2 \tilde{S}_i^{3/2} \left[1 + \frac{A_1 \tilde{S}_i^{1/2}}{\Gamma(3/2)} \right] \right\}$$
(16)

 $\tilde{S}_i = \Delta S_i / S(M_0), \, \Delta S_i = S(M_i) - S(M_0), \, \text{and the prediction}$ from the spherical collapse model is

$$\frac{B(M_0, \xi, z)}{n(M_0, z)} \bigg|_{\text{sph}} = \frac{d\omega}{dz} \frac{M_0^2}{(1 + \xi)^2 M_i} \frac{dS(M_i)}{dM_i} \frac{1}{\Delta S_i \sqrt{2\pi \Delta S_i}} (17)$$

where M_i can be either of the progenitors M_1 or M_2 . We recall that the conditional mass function and the merger rate in the EPS model is not symmetric with respect to the two progenitor masses. This remains an unsolved problem.

² Note that eq.(11) is derived by neglecting the first term on the right side of eq.(9) and approximating $f(s',b_0,b_1,0)$ (eq.(4)) as $b_0/\sqrt{2\pi s^3} \times \exp(-b_1^2 s/2)$. These approximations introduce errors of order b_0^2 to $g(s \gg b_0^2)$ and of order b_0 to $g(s \sim b_0^2)$. Similarly, the error on $\partial_{b_2} f(s)$ is of order b_0^2 when $s \gg b_0^2$, and of order b_0 when $s \sim b_0^2$. We find that this error is negligible when b_0 is small.



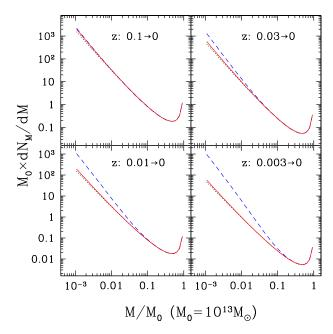


Figure 1. The conditional mass functions for the progenitor halos of a descendant halo of mass $M_0 = 10^{13} M_{\odot}$ at z=0. The four panels are for four look-back times: $\Delta z=0.1, 0.03, 0.01$, and 0.003. Eq. (15) of this paper (red solid) agrees closely with the exact solution from the method of ZH06 (black dotted), while the approximation based on eq. (7) of ST02 (blue dashed) overpredicts the number of progenitors for small look-back time $(\Delta z \lesssim 0.03)$.

Below we simply show the results for both choices. According to the notation of Fakhouri & Ma (2007), we call the merger rate "option A" when M_i is assigned to the smaller progenitor M_2 , and "option B" when $M_i = M_1$.

3 NUMERICAL RESULTS AND COMPARISON WITH THE MILLENNIUM SIMULATION

In Fig. 1, we illustrate the accuracy of eq. (15) by comparing it with the exact solution from ZH06 and the analytic approximation based on eq. (7) of ST02. The figure shows the conditional mass functions at four different look-back times ($\Delta z = 0.1, 0.03, 0.01, 0.003$) for a descendant halo of mass $10^{13} M_{\odot}$ at redshift zero. The approximation of ST02 is seen to overpredict the number of lower mass progenitors by up to a factor of 2 to 10 for $\Delta z \lesssim 0.03$, whereas eq. (15) of this paper is accurate when Δz is as small as 0.003.

For the halo merger rate, we compare the predictions of our ellipsoidal model with the Millennium simulation merger rate determined by Fakhouri & Ma (2007) using the "stitching" method. They find that the halo merger rate in the simulation converges well when the look-back time Δz approaches zero and can be described by a simple universal fitting formula:

$$\frac{B(M_0, \xi, z)}{n(M_0, z)} = A\left(\frac{M_0}{\tilde{M}}\right)^{\alpha_1} \xi^{\alpha_2} \exp\left[\left(\frac{\xi}{\tilde{\xi}}\right)^{\alpha_3}\right] \left[\frac{d\omega(z)}{dz}\right]^{\alpha_4} (18)$$

where $\tilde{M} = 1.2 \times 10^{12} M_{\odot}$, $\tilde{\xi} = 0.098$, A = 0.0289, $\alpha_1 =$

0.083, $\alpha_2 = -2.01$, $\alpha_3 = 0.409$, and $\alpha_4 = 0.371$. Their Fig. 15 illustrates the large discrepancy between eq. (18) and the prediction of the standard spherical EPS model.

Figs. 2 (for option A) and 3 (option B) show the ratio between the halo merger rate B/n of our ellipsoidal collapse model (eq. (16)) and that of the Millennium simulation (eq.(18)) for three descendant halo masses and four redshifts. The spherical collapse model (eq. (17)) is also shown for comparison. The minimum halo mass is chosen to be $2 \times 10^{10} M_{\odot}$ as set by the halo mass resolution in the Millennium simulation. Comparison of the two figures shows that the two choices of M_i give similar results for major mergers but yield very different predictions for $\xi \ll 1$, where option A (Fig. 2) agrees better with the Millennium than option B (Fig. 3). We note that the two options predict different power-law dependencies on ξ at $\xi \ll 1$: for $S(M) \propto M^{-\gamma}$, option A gives $B/n \propto \xi^{\gamma/2-2}$, but option B gives $B/n \propto \xi^{-1.5}$, which is independent of the density variance on the scale of the smaller progenitor mass. It is also interesting to note that option A is implicitly used in some Monte Carlo methods; for example, Cole et al. (2000) select the mass of the first progenitor from the lower half of the conditional mass function (i.e. $M_i < M_0/2$).

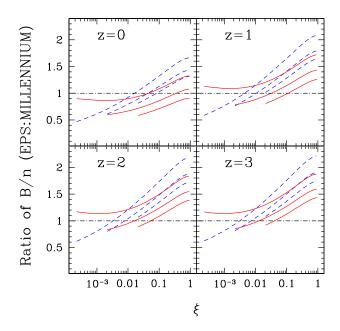
According to Fig. 2, the discrepancy between our ellipsoidal collapse model and the Millennium simulation is typically $20 \sim 30\%$, but can reach up to about 80% when $\xi \sim 1$. On the other hand, the relative difference between the spherical collapse model and Millennium is typically $40\% \sim 60\%$, and reaches up to 120% for the major mergers. Therefore in almost every case, the new ellipsoidal collapse model improves the agreement with the Millennium simulation.

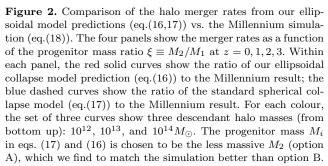
4 SUMMARY

We have derived new analytic formulae for the first-crossing distribution (eq.(13)), the conditional mass function (eq.(15)), and the merger rate of dark matter halos (eq.(16)) in the ellipsoidal collapse model in the limit of small lookback times. Our method is based on solving the first-crossing distribution of random walks with a moving barrier using the exact integral equation of ZH06. This method results in extra terms in eqs. (13), (15), and (16) that are absent in the spherical collapse model and different from those in the ellipsoidal model of ST02. Fig. 1 illustrates how these terms correct the discrepancies of ST02 in the conditional mass function for small look-back times $\Delta z \lesssim 0.03$.

Eq. (1) relates the conditional mass function at small Δz to the halo merger rate. The halo merger rate of our ellipsoidal collapse model generally agrees better with the Millennium result reported in Fakhouri & Ma (2007) than that of the spherical collapse model (red vs blue curves in Figs. 2 and 3). The discrepancy between our ellipsoidal collapse model and the Millennium simulation is typically $20\% \sim 30\%$, which is about a factor of two smaller than that of the spherical collapse model. A comparison between Figs. 2 and 3 shows a better agreement between model and simulation when the progenitor mass M_i in the analytic formulae is assigned to be the smaller progenitor (option A).

A number of factors not considered in this paper nor in earlier EPS work can contribute to the remaining 20-30% discrepancy between the model and simulation. These in-





clude the statistical importance of non-binary mergers, diffuse accretion and tidal stripping of halo mass (such that $M_0 \neq M_1 + M_2$), and the impact of a halo's environment on merger rates that can lead to non-Markovian processes in the excursion set model (e. q. ST02, Neistein & Dekel 2007).

Our conditional mass function in eq.(15) can be easily incorporated into Monte Carlo simulations to study halo merger histories over a large look-back time. This is done in a companion paper, in which we compare several existing Monte Carlo algorithms (e.g., Lacey & Cole 1993; Kauffmann & White 1993; Somerville & Kolatt 1999; Cole et al. 2000) that are all based on the spherical collapse model, and propose a more accurate method using eq.(15). Several groups have recently proposed accurately parameterized forms of the conditional mass function based on fits to the Millennium results and incorporated them into different Monte Carlo simulations (Cole et al. 2007; Parkinson et al. 2007; Neistein & Dekel 2007). As we will show in the companion paper (also see Moreno & Sheth 2007 for a different method), a similar level of accuracy can be achieved using eq.(15) of this paper and our Monte Carlo method without a priori knowledge of N-body simulations.

We thank James Bullock, Joanne Cohn, Lam Hui, Ravi Sheth, Martin White, and Simon White for useful discussions. This work is supported in part by NSF grant AST

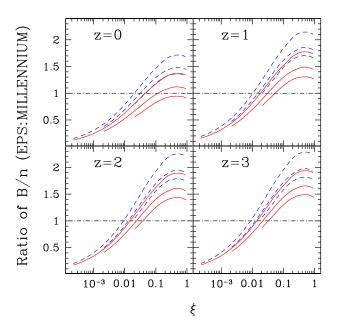


Figure 3. Same as Fig. 2, except that the progenitor mass M_i in both eq. (17) and (16) is chosen to be the more massive progenitor M_1 (option B), which is not our preferred option.

0407351. The Millennium Simulation databases used in this paper and the web application providing online access to them were constructed as part of the activities of the German Astrophysical Virtual Observatory.

REFERENCES

Bardeen J., Bond J., Kaiser N., Szalay A., 1986, ApJ, 304, 15

Bond J., Cole S., Efstathiou G., Kaiser N., 1991, ApJ, 379, $440\mathrm{B}$

Bond J. & Myers S., 1996, ApJS, 103, 1

Cole S., Helly J., Frenk C., Parkinson H., arXiv:0708.1376
 Cole S., Lacey C., Baugh C., Frenk C., 2000, MNRAS, 319, 168

Doroshkevich A., 1970, Astrofizika, 3, 175
Fakhouri O. & Ma C.-P., 2007, arXiv:0710.4567
Gelb J. & Bertschinger, 1994, ApJ, 436, 467
Kauffmann G. & White S., 1993, MNRAS, 261, 921
Lacey C. & Cole S., 1993, MNRAS, 262, 627
Lacey C. & Cole S., 1994, MNRAS, 271, 676
Moreno J. & Sheth R., 2007, astro-ph/0712.3800
Neistein E. & Dekel A., 2007, astro-ph/0708.1599
Parkinson H., Cole S., Helly J., arXiv:0708.1382

Press W. & Schechter P., 1974, ApJ, 187, 425

Sheth R. & Lemson G., 1999, MNRAS, $305,\,946$

Sheth R. & Pitman J., 1997, MNRAS, 289, 66

Sheth R. & Tormen G., 1999, MNRAS, 308, 119

Sheth R., Mo H., Tormen G., 2001, MNRAS, 323, 1

Sheth R. & Tormen G., 2002, MNRAS, 329, 61 [ST02]

Somerville R. & Kolatt T., 1999, MNRAS, 305, 1

Springel V. et al., 2005, Nature, 435, 629

Tormen G., 1998, MNRAS, 297, 648

6 Jun Zhang, Chung-Pei Ma and Onsi Fakhouri

Zhang J. & Hui L., 2006, ApJ, 641, 641 [ZH06]