# Possible CP-violation effects in core-collapse Supernovae

A. B. Balantekin\*

Department of Physics, University of Wisconsin

Madison, Wisconsin 53706 USA

J. Gava<sup>†</sup> and C. Volpe<sup>‡</sup>

Institut de Physique Nucléaire, F-91406 Orsay cedex, France
(Dated: January 26, 2023)

We study CP-violation effects when neutrinos are present in dense matter, such as outside the proto-neutron star formed in a core-collapse supernova. General arguments based on the Standard Model predict that there are no CP-violating effects at the tree level in core-collapse supernovae, justifying the assumption of ignoring the Dirac delta phase made in most of the literature. Physics beyond the Standard Model, especially flavor-changing interactions might induce CP-violating effects. We analyze this possibility.

PACS numbers:

Keywords: CP-violation in neutrino sector, r-process nucleosynthesis, core-collapse supernova

## I. INTRODUCTION

Recent results from solar, atmospheric and reactor experiments have significantly improved our knowledge of the neutrino mass differences and of two of the mixing angles. If the remaining mixing angle,  $\theta_{13}$ , is relatively large there is a possibility that violation of CP symmetry may be observable in the neutrino sector. Currently planned and future experiments will have improved sensitivities to the value of this angle (see e.g. [1, 2, 3]). Effects of CP-violation in accelerator neutrino oscillation experiments have been extensively investigated [4, 5, 6, 7, 8, 9]. The discovery of a non zero Dirac delta phase might help our understanding of the observed matter-antimatter asymmetry of the universe [10, 11, 12, 13]. Besides studies on terrestrial experiments with man-made sources, a few recent works have addressed CP-violation with neutrinos from astrophysical sources (see e.g. [14]). The purpose of the present paper is to explore possible CP-violation effects in dense matter, such as that encountered in core-collapse supernovae.

Core-collapse supernovae occur following the stages of nuclear burning during stellar evolution after an iron core is formed. The iron cores formed during the evolution of massive stars are supported by the electron degeneracy pressure and hence are unstable against a collapse during which most of the matter is neutronized. Once the density exceeds the nuclear density this collapse is halted. Rebounding pressure waves break out into a shock wave near the sonic point where the density reaches the nuclear density. Evolution of this shock wave and whether it produces an explosion is a point of current investigations. However, it is observed that the newly-formed hot proto-neutron star cools by neutrino emission. Essentially the entire gravitational binding energy of eight or more solar mass star is radiated away in neutrinos. Although the initial collapse is a very orderly (i.e. low entropy) process, during the cooling stage at later times a neutrino-driven wind heats the neutron-rich material to high entropies [15, 16, 17].

Neutrino interactions play a very important role in the evolution of core-collapse supernovae and in determining the element abundance [18]. Neutrino heating is a possible mechanism for reheating the stalled shock [19]. A good fraction of the heavier nuclei were formed in the rapid neutron capture (r-process) nucleosynthesis scenario [20]. Core-collapse supernovae are one of the possible sites for the r-process nucleosynthesis. A key quantity for determining the r-process yields is the neutron-to-seed nucleus ratio, determined by the neutron-to-proton ratio, which is controlled by the neutrino fluxes. In addition, recent work suggests that neutrino-neutrino interactions may play a potentially very significant role in supernovae [21, 22, 23, 24].

In this paper we study CP violation aspects in the core-collapse supernova environment. We first analyse analytically and in general terms, how the neutrino propagation equations and the evolution operator are modified in matter, in presence of a non-zero Dirac delta phase. We obtain a general formula which is valid for any matter density profile. Such findings are in agreement with what was found in Ref. [25]. In particular we demonstrate that, as in vacuum,

\*Electronic address: baha@physics.wisc.edu
†Electronic address: gava@ipno.in2p3.fr

<sup>‡</sup>Electronic address: volpe@ipno.in2p3.fr

the electron (anti)neutrino fluxes are independent of the phase  $\delta$ , if mu and tau neutrinos have the same fluxes at the neutrinosphere in the supernova. A remark on this aspect was made in [26]. We present then numerical calculations on possible CP violation effects on the mu and tau neutrino fluxes as well as on the electron (anti-)neutrino flux and the electron fraction. The latter can only appear if physics beyond the Standard Model, such as flavour changing interactions, induces differences on the mu and tau neutrino initial total luminosities and/or temperatures.

The plan of this paper is as follows. In Section II we present the general formalism to describe the neutrino evolution in presence of the  $\delta$  phase. The formulas concerning neutrino fluxes and the electron fraction in the supernova environment are recalled in Section III. Numerical results on these quantities are presented in Section IV. Conclusions are made in Section V.

## II. NEUTRINO MIXING IN THE PRESENCE OF CP-VIOLATING PHASES

The neutrino mixing matrix is  $U_{\alpha i}$  where  $\alpha$  denotes the flavor index and i denotes the mass index:

$$\Psi_{\alpha} = \sum_{i} U_{\alpha i} \Psi_{i}. \tag{1}$$

For three neutrinos we take

$$U_{\alpha i} = T_{23} T_{13} T_{12} = \begin{pmatrix} 1 & 0 & 0 \\ 0 & C_{23} & S_{23} \\ 0 & -S_{23} & C_{23} \end{pmatrix} \begin{pmatrix} C_{13} & 0 & S_{13} e^{-i\delta} \\ 0 & 1 & 0 \\ -S_{13} e^{i\delta} & 0 & C_{13} \end{pmatrix} \begin{pmatrix} C_{12} & S_{12} & 0 \\ -S_{12} & C_{12} & 0 \\ 0 & 0 & 1 \end{pmatrix}, \tag{2}$$

where  $C_{13}$ , etc. is the short-hand notation for  $\cos \theta_{13}$ , etc. and  $\delta$  is the CP-violating phase. The MSW equation is

$$i\frac{\partial}{\partial t}\begin{pmatrix} \Psi_e \\ \Psi_\mu \\ \Psi_\tau \end{pmatrix} = \begin{bmatrix} T_{23}T_{13}T_{12}\begin{pmatrix} E_1 & 0 & 0 \\ 0 & E_2 & 0 \\ 0 & 0 & E_3 \end{pmatrix} T_{12}^\dagger T_{13}^\dagger T_{23}^\dagger + \begin{pmatrix} V_c + V_n & 0 & 0 \\ 0 & V_n & 0 \\ 0 & 0 & V_n \end{pmatrix} \end{bmatrix} \begin{pmatrix} \Psi_e \\ \Psi_\mu \\ \Psi_\tau \end{pmatrix}, \tag{3}$$

where

$$V_c(x) = \sqrt{2}G_F N_e(x) \tag{4}$$

for the charged-current and

$$V_n(x) = -\frac{1}{\sqrt{2}}G_F N_n(x). \tag{5}$$

for the neutral current. Since  $V_n$  only contributes an overall phase to the neutrino evolution we ignore it. Following references [27] and [28] we introduce the combinations

$$\tilde{\Psi}_{\mu} = \cos \theta_{23} \Psi_{\mu} - \sin \theta_{23} \Psi_{\tau}, \tag{6}$$

$$\tilde{\Psi}_{\tau} = \sin \theta_{23} \Psi_{\mu} + \cos \theta_{23} \Psi_{\tau}, \tag{7}$$

which corresponds to multiplying the neutrino column vector in Eq. (3) with  $T_{23}^{\dagger}$  from the left. Eq. (3) then becomes

$$i\frac{\partial}{\partial t} \begin{pmatrix} \Psi_e \\ \tilde{\Psi}_{\mu} \\ \tilde{\Psi}_{\tau} \end{pmatrix} = \begin{bmatrix} T_{13}T_{12} \begin{pmatrix} E_1 & 0 & 0 \\ 0 & E_2 & 0 \\ 0 & 0 & E_3 \end{pmatrix} T_{12}^{\dagger} T_{13}^{\dagger} + \begin{pmatrix} V_c & 0 & 0 \\ 0 & 0 & 0 \\ 0 & 0 & 0 \end{pmatrix} \end{bmatrix} \begin{pmatrix} \Psi_e \\ \tilde{\Psi}_{\mu} \\ \tilde{\Psi}_{\tau} \end{pmatrix}. \tag{8}$$

Let us define

$$\tilde{H} = \begin{bmatrix} T_{13}T_{12} \begin{pmatrix} E_1 & 0 & 0 \\ 0 & E_2 & 0 \\ 0 & 0 & E_3 \end{pmatrix} T_{12}^{\dagger} T_{13}^{\dagger} + \begin{pmatrix} V_c & 0 & 0 \\ 0 & 0 & 0 \\ 0 & 0 & 0 \end{pmatrix} \end{bmatrix}. \tag{9}$$

The Hamiltonian  $\hat{H}$  depends on the CP-violating phase,  $\delta$ . It is lengthy but straightforward to show that

$$\tilde{H}(\delta) = S^{\dagger} \tilde{H}(\delta = 0)S,\tag{10}$$

where

$$S^{\dagger} = \begin{pmatrix} 1 & 0 & 0 \\ 0 & 1 & 0 \\ 0 & 0 & e^{i\delta} \end{pmatrix}. \tag{11}$$

We are interested in solving the evolution equation corresponding to Eq. (8):

$$i\hbar \frac{d\hat{U}}{dt} = \tilde{H}\hat{U}. \tag{12}$$

It is important to recall that we need to solve this equation with the initial condition

$$\hat{U}(t=0) = 1. \tag{13}$$

Defining

$$\mathcal{U}_0 = S\hat{U},\tag{14}$$

and using the relation in Eq. (10) we get

$$i\hbar \frac{d\mathcal{U}_0}{dt} = \tilde{H}(\delta = 0) \,\mathcal{U}_0,\tag{15}$$

i.e.,  $\mathcal{U}_0$  provides the evolution when the CP-violating phase is set to zero. Using Eq. (13) we see that the correct initial condition on  $\mathcal{U}_0$  is  $\mathcal{U}_0(t=0)=S$ . However, Eq. (15) is nothing but the neutrino evolution equation with CP-violating phase set equal to zero. If we call the solution of this equation with the standard initial condition  $\hat{U}_0(t=0)=1$  to be  $\hat{U}_0$ , we see that we should set  $\mathcal{U}_0=\hat{U}_0S$ , which yields

$$\hat{U}(\delta) = S^{\dagger} \hat{U}_0 S. \tag{16}$$

Eq. (16) illustrates how the effects of the CP-violating phase separate in describing the neutrino evolution. It is valid both in vacuum and in matter. This result is in agreement with [25]. It is easy to verify that this result does not depend on the choice of the parametrization for the neutrino mixing matrix. Furthermore it is also valid when the neutrino-neutrino interaction terms are included since those terms are independent of the CP-violating phase [22, 23].

Using Eq. (16) it is possible to relate survival probabilities for the two cases with  $\delta = 0$  and  $\delta \neq 0$ . We define the amplitude for the process  $\nu_x \to \nu_y$  to be  $A_{xy}$  when  $\delta \neq 0$  and to be  $B_{xy}$  when  $\delta = 0$  so that

$$P(\nu_x \to \nu_y, \delta \neq 0) = |A_{xy}|^2. \tag{17}$$

and

$$P(\nu_x \to \nu_y, \delta = 0) = |B_{xy}|^2. \tag{18}$$

Using Eq. (16) one can immediately see that the electron neutrino survival probability does not depend on the CP-violating phase. One can further write

$$c_{23}A_{\mu e} - s_{23}A_{\tau e} = c_{23}B_{\mu e} - s_{23}B_{\tau e}$$

$$s_{23}A_{\mu e} + c_{23}A_{\tau e} = e^{i\delta}[s_{23}B_{\mu e} + c_{23}B_{\tau e}]$$

By solving these equations one gets

$$A_{\mu e} = (c_{23}^2 + s_{23}^2 e^{i\delta}) B_{\mu e} + c_{23} s_{23} (e^{i\delta} - 1) B_{\tau e}, \tag{19}$$

and

$$A_{\tau e} = c_{23}s_{23}(e^{i\delta} - 1)B_{\mu e} + (s_{23}^2 + c_{23}^2 e^{i\delta})B_{\tau e}.$$
 (20)

Clearly the individual amplitudes in Eqs. (19) and (20) depend on the CP-violating phase. However, taking absolute value squares of Eqs. (19) and (20), after some algebra one obtains that

$$|A_{\mu e}|^2 + |A_{\tau e}|^2 = |B_{\mu e}|^2 + |B_{\tau e}|^2, \tag{21}$$

or equivalently

$$P(\nu_{\mu} \to \nu_{e}, \delta \neq 0) + P(\nu_{\tau} \to \nu_{e}, \delta \neq 0) = P(\nu_{\mu} \to \nu_{e}, \delta = 0) + P(\nu_{\tau} \to \nu_{e}, \delta = 0).$$
 (22)

Since  $P(\nu_e \to \nu_e)$  does not depend on  $\delta$ , Eq. (22) implies that if one starts with identical spectra with tau and mu neutrinos, one gets the same electron neutrino spectra no matter what the value of the CP-violating phase is (also see Eq.24). Note that a remark on this aspect was made in [26]. If physics beyond the Standard model does not operate during the infall and the shock-bounce stages of the supernova evolution mu and tau neutrino fluxes are virtually identical and CP-violating effects are not observable in core-collapse supernova. However, generic neutrino-flavor changing interactions, even if they do not arise from supersymmetric models, could give rise to significant net mu and tau lepton numbers [29]. In particular, if there are also flavor changing interactions involving charged leptons (e.g. a large scale conversion in the  $e^- \to \mu^-$  channel) one could end up with significantly different mu and tau neutrino fluxes. In such cases one could have effects from the CP-violating phase on the electron (anti)neutrino fluxes as well.

#### III. NEUTRINO FLUXES AND ELECTRON FRACTION IN SUPERNOVAE

In this work we will discuss possible CP violating effects on two particular observables in the core-collapse supernova environment: the neutrinos fluxes  $\phi_{\nu}$  and the electron fraction  $Y_e$ . Note that the impact of the neutrino magnetic moment on such observables was studied in [30]. According to supernova simulations, the neutrino fluxes at the neutrinosphere are quite well described by Fermi-Dirac distributions [31] or power-law spectra [32]. Neutrino masses and mixings modify this simple pattern by mixing the spectra during neutrino evolution. Since muon and tau neutrinos only undergo neutral current interactions, they decouple deeper in the star. Electron (anti-)neutrinos experience both charged and neutral current interactions, the anti-neutrino cross sections being weaker than for neutrinos and matter being neutron-rich. As a result a neutrino hierarchy of temperatures is expected,  $\langle E_{\nu_e} \rangle < \langle E_{\nu_\tau} \rangle$  with typical ranges of 10-13, 13-18 and 18-23 MeV respectively [32]. In order to show possible CP-violating effects on the  $\nu_i$  fluxes, we will use the ratio:

$$R_{\nu_i}(\delta) = \frac{\phi_{\nu_i}(\delta)}{\phi_{\nu_i}(\delta = 0^\circ)} \tag{23}$$

where the neutrino fluxes are given by

$$\phi_{\nu_i}(\delta) = L_{\nu_i} P(\nu_i \to \nu_i) + L_{\nu_i} P(\nu_j \to \nu_i) + L_{\nu_k} P(\nu_k \to \nu_i)$$
(24)

with the luminosities

$$L_{\nu_i}(r, E_{\nu}) = \frac{L_{\nu_i}^0}{4\pi r^2 (kT)^3 \langle E_{\nu} \rangle F_2(\eta)} \frac{E_{\nu}^2}{1 + \exp(E_{\nu}/T_{\nu} - \eta)}$$
(25)

where  $F_2(\eta)$  is the Fermi integral,  $L_0$  is the luminosity that we take as  $6 \times 10^{51}$ erg/s as an example and and r is the distance from the proto-neutron star. We consider the Fermi-Dirac distribution as typical example. The quantities  $P(\nu_i \to \nu_{i/j})$  correspond to the survival/appearance neutrino probability during the evolution in matter.

The dominant reactions that control the neutron-to-proton ratio outside the hot proto-neutron star is the capture reactions on free nucleons

$$\nu_e + n \rightleftharpoons p + e^-,$$
 (26)

and

$$\bar{\nu}_e + p \rightleftharpoons n + e^+.$$
 (27)

We designate the rates of the forward and backward reactions in Eq. (26) to be  $\lambda_{\nu_e}$  and  $\lambda_{e^-}$  and the rates of the forward and backward reactions in Eq. (27) to be  $\lambda_{\bar{\nu}_e}$  and  $\lambda_{e^+}$ . The electron fraction,  $Y_e$ , is the net number of electrons (number of electrons minus the number of positrons) per baryon:

$$Y_e = (n_{e^-} - n_{e^+})/n_B, (28)$$

where  $n_{e^-}$ ,  $n_{e^+}$ , and  $n_B$  are number densities of electrons, positrons, and baryons, respectively. If no heavy nuclei are present we can write the rate of change of  $Y_e$  as

$$\frac{dY_e}{dt} = \lambda_n - (\lambda_p + \lambda_n)Y_e + \frac{1}{2}(\lambda_p - \lambda_n)X_\alpha,\tag{29}$$

where we introduced the alpha fraction  $X_{\alpha}$ , the total proton loss rate  $\lambda_p = \lambda_{\bar{\nu}_e} + \lambda_{e^-}$  and the total neutron loss rate  $\lambda_n = \lambda_{\nu_e} + \lambda_{e^+}$ . From Eq. (29) one can write the equilibrium value of the electron fraction

$$Y_e = \frac{\lambda_n}{\lambda_p + \lambda_n} + \frac{1}{2} \frac{\lambda_p - \lambda_n}{\lambda_p + \lambda_n} X_{\alpha}. \tag{30}$$

As the alpha particle mass fraction increases more and more free nucleons get bound in alpha particles [33]. This phenomenon, called alpha effect, pushes the electron fraction towards towards the value 0.5 (cf. Eq. (30)). Since it reduces available free neutrons, alpha effect is a big impediment to r-process nucleosynthesis [34]. At high temperatures, alpha particles are absent and the second term in Eq.(30) can be omitted. Since electron and positron capture rates are very small, the electron fraction can be rewritten as

$$Y_e^{(0)} = \frac{1}{1 + \lambda_n / \lambda_n} \tag{31}$$

with the capture rates on x = p, n given by

$$\lambda_{n,p} = \int \sigma_{\nu_e n, \bar{\nu}_e p}(E_\nu) \phi(E_\nu) dE_\nu \tag{32}$$

and  $\sigma_{\nu_e n, \bar{\nu}_e p}$  being the reaction cross sections for the corresponding processes Eqs.(26-27).

#### IV. POSSIBLE CP VIOLATION EFFECTS: NUMERICAL RESULTS

We calculated the neutrino evolution outside the supernova core using Eqs.(2-5) and determined the neutrino fluxes Eqs.(23-25) and the electron fraction (31-32). The numerical results we present are obtained with a supernova dentity profile having a  $1/r^3$  behaviour (with the entropy per baryon, S=70 in units of Boltzmann constant), that fits the numerical simulations shown in [21]. The neutrino fluxes at the neutrinosphere are taken as Fermi-Dirac distributions with typical temperatures of  $T_{\nu_e}=3.17$  MeV,  $T_{\bar{\nu}_e}=4.75$  MeV and  $T_{\nu_x}=7.56$  MeV (with  $\nu_x=\nu_\mu,\nu_\tau,\bar{\nu}_\mu,\bar{\nu}_\tau$ ) (Figure 1) (the chemical potentials are assumed to be zero for simplicity). The oscillation parameters are fixed at the present best fit values [35], namely  $\Delta m_{12}^2=8\times 10^{-5} {\rm eV}^2$ ,  $\sin^2 2\theta_{12}=0.83$  and  $\Delta m_{23}^2=3\times 10^{-3} {\rm eV}^2$ ,  $\sin^2 2\theta_{23}=1$  for the solar and atmospheric differences of the mass squares and mixings, respectively. For the third still unknown neutrino mixing angle  $\theta_{13}$ , we take either the present upper limit  $\sin^2 2\theta_{13}=0.19$  at 90 % C.L. (L) or a very small value of  $\sin^2 2\theta_{13}=3\times 10^{-4}$  (S) that might be attained at the future (third generation) long-baseline experiments [9]. Note that the value of  $\theta_{13}$  determines the adiabaticity of the first MSW resonance at high density [36, 37], while  $\theta_{12}$  governs the second (adiabatic) one at low density. Since the sign of the atmospheric mixing is unknown, we consider both the normal (N) and inverted (I) hierarchy. In the former (latter) case (anti)neutrinos undergo the resonant conversion. We will denote results for the normal hierarchy and  $\sin^2 2\theta_{13}=0.19$  (N-H), inverted and  $\sin^2 2\theta_{13}=0.19$  (I-H), normal hierarchy and  $\sin^2 2\theta_{13}=3$ .  $10^{-4}$  (N-S), inverted and  $\sin^2 2\theta_{13}=3$ .  $10^{-4}$  (I-S).

Figures 2 and 3 show the  $\bar{\nu}_{\mu}$ ,  $\bar{\nu}_{\tau}$  and  $\nu_{\mu}$ ,  $\nu_{\tau}$  flux ratios Eq.(23) for  $\delta = 180^{\circ}$  over for  $\delta = 0^{\circ}$ . One can see that large effects, up to 60 % are present for low neutrino energies in the anti-neutrino case; while smaller effects, of the order of a few percent, appear in the neutrino case. The effect of a non-zero delta over the  $\nu_{\mu}$ ,  $\nu_{\tau}$  fluxes as a function of neutrino energy is shown in Figure 4 at a distance of 1000 km. We see that an increase as large as a factor of 8 (4) can be seen at low energies in the  $\nu_{\mu}$  ( $\nu_{\tau}$ ) spectra. A similar behaviour is found in the anti-neutrino case.

In most of supernova simulations, the  $\nu_{\mu}$  and  $\nu_{\tau}$  luminosities are approximately equal, because these particles interact via neutral current only, at the low energies possible at supernova<sup>1</sup>. Since the  $\nu_e$ ,  $\bar{\nu}_e$  appearance probabilities are independent of  $\delta$  and as long as the  $\nu_{\mu}$  and  $\nu_{\tau}$  luminosities are taken to be equal, using Eqs.(22) and (24) one can show that the  $\nu_e$  and  $\bar{\nu}_e$  fluxes are independent of the CP violating phase. This result has three important implications, two physical and the third practical. First, in the Standard Model at the tree level, even if future experiments establish that the Dirac CP violating phase  $\delta$  is non zero, there is no effect in core-collapse supernovae. This means that the shock wave and the r-process are not affected by CP breaking in the lepton sector. Second, it is clear that the supernova neutrino signal from (extra)galactic explosion and/or the relic supernova neutrinos from past explosions cannot be used to get information on CP violation in the lepton sector, since the  $\nu_e$ ,  $\bar{\nu}_e$  fluxes are  $\delta$  independent and the other flavours can be detected via neutral current only. In fact the latter signal turns out to be

<sup>&</sup>lt;sup>1</sup> Note however that, even at the level of the Standard Model, differences can arise from loop corrections [38].

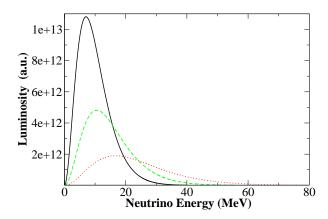


FIG. 1: Neutrino fluxes at the neutrinosphere: the curves show the Fermi-Dirac distributions used for electron neutrinos with  $T_{\nu_e}=3.2$  MeV (solid), electron anti-neutrinos  $T_{\bar{\nu}_e}=4.8$  MeV (dashed) and for the other flavours  $T_{\nu_x}=7.6$  MeV (with  $\nu_x=\nu_\mu,\nu_\tau,\bar{\nu}_\mu,\bar{\nu}_\tau$ ) (dotted line).

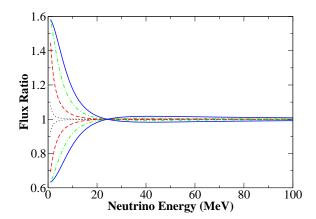


FIG. 2:  $\bar{\nu}_{\mu}$  (lower curves) and  $\bar{\nu}_{\tau}$  (upper curves) flux ratios for a CP violating phase  $\delta = 180^{\circ}$  over  $\delta = 0^{\circ}$  Eq.(23), as a function of neutrino energy. Results at different distances from the neutron-star surface are shown, namely 250 km (dotted), 500 km (dashed), 750 km (dot-dashed) and 1000 km (solid line). The curves correspond to the normal hierarchy and  $\sin^2 2\theta_{13} = 0.19$ .

 $\delta$  independent as well, as can be shown by adding the three fluxes Eq.(24). Third, most of the literature including the neutrino evolution in core-collapse supernovae ignore the Dirac phase, for simplicity. Our results justify this assumption since such calculations usually make the hypothesis that the  $\nu_{\mu}$  ( $\bar{\nu}_{\mu}$ ) and  $\nu_{\tau}$  ( $\bar{\nu}_{\tau}$ ) luminosities are equal.

On the other hand, the situation is different if physics beyond the Standard Model produces flavor changing interactions [29] which might populate the  $\nu_{\mu}, \nu_{\tau}$  fluxes differently and differentiate their temperatures at decoupling. In order to show the CP violating effects in this case, we take for example the  $\nu_{\mu}, \nu_{\tau}$  total luminosities Eq.(24) different by 10 %, e.g.  $L_{\nu_{\tau}}^{0} = 1.1$   $L_{\nu_{\mu}}^{0}$  or  $T_{\nu_{\tau}} = 8.06$  MeV while  $T_{\nu_{\mu}} = 7.06$  MeV. Figure 5 presents as an example the evolved  $\nu_{e}, \nu_{\mu}$  neutrino fluxes, at 1000 km from the neutron star surface, when  $T_{\nu_{\mu}} \neq T_{\nu_{\tau}}$ . The different curves show results for the two hierachies and the two values of  $\theta_{13}$ . Similarly to the case where  $T_{\nu_{\mu}} = T_{\nu_{\tau}}$ , while for the N-L case the first resonance is adiabatic and the electron neutrinos get a hotter spectrum, for all other cases the spectra keep very close to the Fermi-Dirac distributions (Figure 1). The situation is obviously reversed for the muon neutrino flux. Figures 6, 7 and 8 show the ratios of the  $\nu_{e}$  and  $\nu_{\mu}$  fluxes for a non-zero over a zero delta phase, as a function of neutrino energy, at different distances from the neutron star surface. One can see that effects up to a factor of 2-4 on the  $\nu_{e}$  and up to 10 % on  $\nu_{\mu}$  are present. A similar behaviour is found for the  $\bar{\nu}_{e}$  and  $\nu_{\tau}$  fluxes.

The behavior of the flux ratios shown in Figure 7 is easy to understand. From Eqs. (19) and (20) one can write

$$\phi_{\nu_e}(\delta) = \phi_{\nu_e}(\delta = 0) + \sin 2\theta_{23} \sin \frac{\delta}{2} (L_{\nu_\tau} - L_{\nu_\mu})$$
(33)

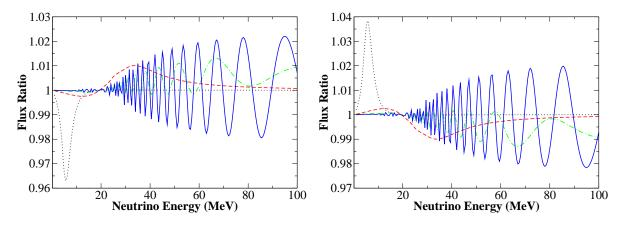


FIG. 3: Same as Fig.2 for  $\nu_{\mu}$  (left) and  $\nu_{\tau}$  (right) fluxes.

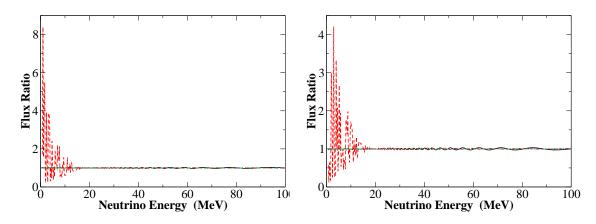


FIG. 4: Ratio of the  $\nu_{\mu}$  (left) and  $\nu_{\tau}$  (right) fluxes for  $\delta = 180^{\circ}$  over  $\delta = 0^{\circ}$  at a distance of 1000 km from the neutron-star surface. The curves correspond to N-L (solid), N-S (dashed), I-L (dot-dashed), I-S (dotted).

$$\times \left[ \sin 2\theta_{23} \sin \frac{\delta}{2} (|B_{\mu e}|^2 - |B_{\tau e}|^2) + \left[ \left( \cos 2\theta_{23} \sin \frac{\delta}{2} + i \sin 2\theta_{23} \cos \frac{\delta}{2} \right) (B_{\mu e} B_{\tau e}^*) + \text{h.c.} \right] \right]$$

Clearly the ratios calculated in these figures would be identity at the value of the energy where  $\nu_{\mu}$  and  $\nu_{\tau}$  spectra would cross (i.e.,  $L_{\nu_{\tau}} = L_{\nu_{\mu}}$ ). Away from this energy one expects an oscillatory behaviour due to the additional terms in Eq. (33) as the figure indicates. Note that even for  $\delta = 0$  the neutrino fluxes could also exhibit an oscillatory behaviour. Concerning Fig. 8, one can see that the effects due to  $\delta \neq 0$  and induced by taking different temperatures or luminosities are small, compared to the case with  $\delta \neq 0$  only (Figure 4).

Finally, we show results on the electron fraction  $Y_e$  (Fig. 9). Note that if  $\delta \neq 0$  there are no CP violation effects on  $Y_e$  since this quantity depends on the electron neutrino and anti-neutrino fluxes only Eqs.(31,32). Our results show that the effects due to  $\delta \neq 0$  are small (of the order of 0.1%) in all the studied cases with different muon and tau total luminosities and/or temperatures.

# V. CONCLUSIONS

In this work we have analysed possible CP violation effects in a dense environment such as the core-collapse supernova one. First, we have shown that the evolution operator can be factorized into two factors, one depending on the Dirac CP violating phase and the other being independent. We have then demonstrated that, if  $\nu_{\mu}$  and  $\nu_{\tau}$  have the same luminosities at the neutrinosphere, and since the electron (anti)neutrino probabilities are independent of  $\delta$ , as in vacuum, the electron (anti)neutrino fluxes turn out to be independent of delta. On the other hand, our numerical

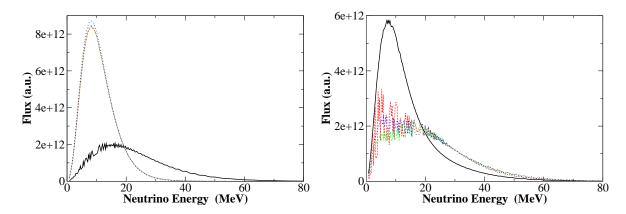


FIG. 5: Electron (left) and muon (right) neutrino fluxes Eq.(24) at 1000 km from the neutron star surface, N-L (solid), N-S (dashed), I-L (dot-dashed), I-S (dotted). In the N-L case, the first resonance is adiabatic and the Fermi-Dirac  $\nu_e$  distributions at the neutrinospere (Fig.1) are completely swapped with  $\nu_x$ . The situation is reversed for  $\nu_\mu$ . These results are obtained by fixing  $T_{\nu_\tau}$  larger than  $T_{\nu_\mu}$  by 1 MeV, as an example of the difference that could be induced by the presence of flavor-changing interactions in the neutrinosphere (see text).

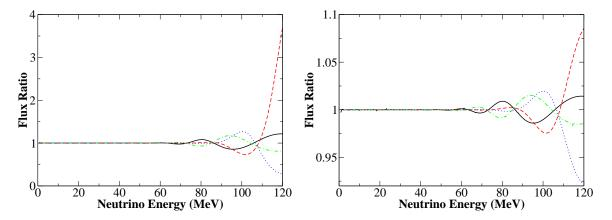


FIG. 6: Ratios of the  $\nu_e$  flux  $\delta=180^\circ$  over for  $\delta=0^\circ$  at 200 km from the neutron star surface, obtained by taking  $L_{\nu_{\tau}}^0=1.1~L_{\nu_{\mu}}^0$  (right) or  $T_{\nu_{\tau}}=8.06$  MeV and  $T_{\nu_{\mu}}=7.06$  MeV (left) (see text). The curves correspond to N-L (solid), N-S (dashed), I-L (dot-dashed), I-S (dotted).

calculations of the neutrino evolution in the supernova including CP violation have shown that there are large, by factors of 4 to 8, CP breaking effects in the muon and tau (anti)neutrino fluxes. However, since muon and tau neutrinos interact at the supernova energies and at the level of the Standard Model via neutral current only, there should be no net CP effect in such a context. We have then considered the possibility that lepton violating interactions might differentiate the muon and tau neutrino fluxes at decoupling. In this case CP effects up to factors of 2-4 can modify the electron neutrino fluxes, while smaller modifications are present in the other flavours.

Our work has three important implications. First, it will be very difficult to learn more about the crucial issue of the possible existence of CP violation in the lepton sector using supernova neutrinos. Second, if physics beyond the Standard Model alters the neutrino fluxes, CP violation might impact the shock wave propagation. Finally, the usual assumption of ignoring the CP violating phase in Supernova calculations made in the literature is justified, if the contribution of physics beyond the Standard Model is small.

# ACKNOWLEDGMENTS

The authors acknowledge the CNRS-Etats Unis 2006 and 2007 grants which have been used during the completion of this work. J.G. and C.V. acknowledge the support from the ANR-05-JCJC-0023 "Non standard neutrino properties

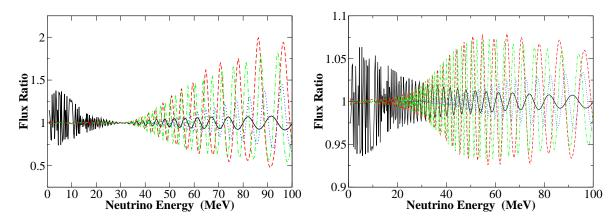


FIG. 7: Same as Fig.6 but at 1000 km.

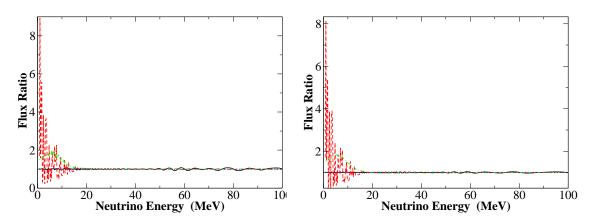


FIG. 8: Same as Fig.7 but for the  $\nu_{\mu}$  flux ratios.

and their impact in astrophysics and cosmology". This work was also supported in part by the U.S. National Science Foundation Grant No. PHY-0555231 and in part by the University of Wisconsin Research Committee with funds granted by the Wisconsin Alumni Research Foundation.

- [1] X. Guo et al. [Daya Bay Collaboration], arXiv:hep-ex/0701029.
- [2] F. Ardellier et al. [Double Chooz Collaboration], arXiv:hep-ex/0606025.
- [3] I. Kato [K2K and T2K Collaborations], Nucl. Phys. Proc. Suppl. 168, 199 (2007).
- K. Dick, M. Freund, M. Lindner and A. Romanino, Nucl. Phys. B 562 (1999) 29 [arXiv:hep-ph/9903308]; S. Antusch,
   J. Kersten, M. Lindner and M. Ratz, Nucl. Phys. B 674 (2003) 401 [arXiv:hep-ph/0305273]; P. Huber, M. Lindner and
   W. Winter, JHEP 0505 (2005) 020 [arXiv:hep-ph/0412199].
- [5] O. L. G. Peres and A. Y. Smirnov, Nucl. Phys. B 680 (2004) 479 [arXiv:hep-ph/0309312].
- [6] M. Ishitsuka, T. Kajita, H. Minakata and H. Nunokawa, Phys. Rev. D 72 (2005) 033003 [arXiv:hep-ph/0504026]; H. Minakata and H. Nunokawa, Phys. Lett. B 413 (1997) 369 [arXiv:hep-ph/9706281]; H. Minakata and H. Nunokawa, Phys. Rev. D 57 (1998) 4403 [arXiv:hep-ph/9705208]; H. Minakata, H. Nunokawa and S. J. Parke, Phys. Lett. B 537 (2002) 249 [arXiv:hep-ph/0204171]; H. Minakata, H. Nunokawa and S. J. Parke, 093012 [arXiv:hep-ph/0208163].
- [7] V. D. Barger, K. Whisnant and R. J. N. Phillips, Phys. Rev. Lett. 45 (1980) 2084.
- [8] G. Karagiorgi, A. Aguilar-Arevalo, J. M. Conrad, M. H. Shaevitz, K. Whisnant, M. Sorel and V. Barger, Phys. Rev. D 75 (2007) 013011 [arXiv:hep-ph/0609177].
- [9] C. Volpe, J. Phys. G **34**, R1 (2007) [arXiv:hep-ph/0605033].
- [10] S. Pascoli, S. T. Petcov and A. Riotto, Phys. Rev. D 75 (2007) 083511 [arXiv:hep-ph/0609125];
- [11] S. Pascoli, S. T. Petcov and A. Riotto, Nucl. Phys. B 774 (2007) 1 [arXiv:hep-ph/0611338].

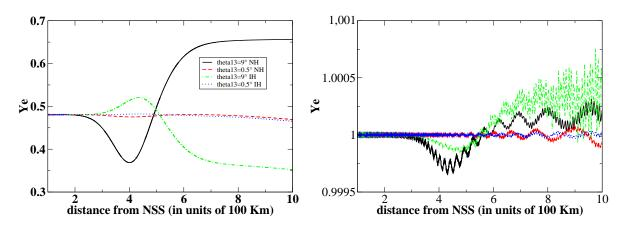


FIG. 9: Electron fraction for  $\delta = 0$  (left) and ratios of the electron fraction (right) for  $\delta = 180^{\circ}$  compared to  $\delta = 0^{\circ}$ , as a function of the distance from the neutron-star surface. The initial  $\nu_{\mu}, \nu_{\tau}$  fluxes have temperatures which differs by 1 MeV (see text). The results correspond to the normal hierarchy and  $\sin^2 2\theta_{13} = 0.19$ .

- [12] R. N. Mohapatra and H. B. Yu, Phys. Lett. B 644 (2007) 346 [arXiv:hep-ph/0610023].
- [13] V. Barger, D. A. Dicus, H. J. He and T. j. Li, Phys. Lett. B 583 (2004) 173 [arXiv:hep-ph/0310278].
- [14] W. Winter, Phys. Rev. D **74**, 033015 (2006) [arXiv:hep-ph/0604191].
- [15] S. E. Woosley and R. D. Hoffman, Astrophys. J. **395** (1992) 202.
- [16] S. E. Woosley, J. R. Wilson, G. J. Mathews, R. D. Hoffman and B. S. Meyer, Astrophys. J. 433 (1994) 229.
- [17] K. Takahashi, J. Witti and H. T. Janka, Astron. Astrophys. 286 (1994) 857.
- [18] A. B. Balantekin and G. M. Fuller, J. Phys. G 29 (2003) 2513 [arXiv:astro-ph/0309519].
- [19] H. A. Bethe and J. R. Wilson, Astrophys. J. 295, 14 (1985).
- [20] M. E. Burbidge, G. R. Burbidge, W. A. Fowler and F. Hoyle, Rev. Mod. Phys. 29 (1957) 547.
- [21] A. B. Balantekin and H. Yuksel, New J. Phys. 7 (2005) 51 [arXiv:astro-ph/0411159].
- H. Duan, G. M. Fuller, J. Carlson and Y. Z. Qian, Phys. Rev. Lett. 97 (2006) 241101 [arXiv:astro-ph/0608050]; H. Duan, G. M. Fuller, J. Carlson and Y. Z. Qian, Phys. Rev. D 74 (2006) 105014 [arXiv:astro-ph/0606616]; H. Duan, G. M. Fuller, J. Carlson and Y. Z. Qian, Phys. Rev. D 75 (2007) 125005 [arXiv:astro-ph/0703776]; H. Duan, G. M. Fuller, J. Carlson and Y. Q. Zhong, arXiv:0707.0290 [astro-ph].
- [23] A. B. Balantekin and Y. Pehlivan, J. Phys. G 34 (2007) 47 [arXiv:astro-ph/0607527].
- [24] S. Hannestad, G. G. Raffelt, G. Sigl and Y. Y. Wong, Phys. Rev. D 74 (2006) 105010 [arXiv:astro-ph/0608695];
   G. G. Raffelt and A. Y. Smirnov, arXiv:0705.1830 [hep-ph].
- [25] H. Yokomakura, K. Kimura and A. Takamura, Phys. Lett. B 544, 286 (2002) [arXiv:hep-ph/0207174].
- [26] T. Yoshida, T. Kajino, H. Yokomakura, K. Kimura, A. Takamura and D. H. Hartmann, Astrophys. J. 649, 319 (2006) [arXiv:astro-ph/0606042].
- [27] A. B. Balantekin and G. M. Fuller, Phys. Lett. B 471 (1999) 195 [arXiv:hep-ph/9908465].
- [28] A. B. Balantekin and H. Yuksel, J. Phys. G 29 (2003) 665 [arXiv:hep-ph/0301072].
- [29] P. S. Amanik, G. M. Fuller and B. Grinstein, Astropart. Phys. 24 (2005) 160 [arXiv:hep-ph/0407130]; P. S. Amanik and G. M. Fuller, Phys. Rev. D 75 (2007) 083008 [arXiv:astro-ph/0606607].
- [30] A. B. Balantekin, C. Volpe and J. Welzel, JCAP 09 (2007) 016, arXiv:0706.3023 [astro-ph].
- [31] G. G. Raffelt, Chicago, USA: Univ. Pr. (1996) 664 p
- [32] M. T. Keil, G. G. Raffelt and H. T. Janka, Astrophys. J. 590, 971 (2003) [arXiv:astro-ph/0208035].
- [33] G. M. Fuller and B. S. Meyer, Astrophys. J. 453 (1995) 792.
- [34] B. S. Meyer, G. C. McLaughlin and G. M. Fuller, Phys. Rev. C 58 (1998) 3696 [arXiv:astro-ph/9809242].
- [35] W. M. Yao et al. [Particle Data Group], J. Phys. G 33, 1 (2006).
- [36] A. S. Dighe and A. Y. Smirnov, Phys. Rev. D 62, 033007 (2000) [arXiv:hep-ph/9907423].
- [37] J. Engel, G. C. McLaughlin and C. Volpe, Phys. Rev. D 67, 013005 (2003) [arXiv:hep-ph/0209267].
- [38] F. J. Botella, C. S. Lim and W. J. Marciano, Phys. Rev. D 35, 896 (1987).