Extracting the CKM phase angle $\gamma (\equiv \phi_3)$ from isospin analysis in $B \to K\pi$ decays

C. S. Kim,^{*} Sechul Oh,[†] and Yeo Woong Yoon[‡]

Department of Physics, Yonsei University, Seoul 120-479, Korea

(Dated: February 14, 2019)

Abstract

We propose a new method to extract the CKM phase angle $\gamma (\equiv \phi_3)$ from the isospin analysis in $B \to K\pi$ decays only. Unlike previously proposed methods, we do not employ flavor SU(3) symmetry, so that this method is free from the hadronic uncertainty coming from the SU(3) breaking effect. Neither we adopt any Dalitz-plot analysis, which may involve multiple strong phases and large final state interactions. Since the mixing induced CP asymmetry $S_{K_S\pi^0}$ plays a crucial role in this method, more precise measurement on $S_{K_S\pi^0}$ in future experiments will be greatly helpful to extract γ accurately. Using current experimental data for $B \to K\pi$ including $S_{K_S\pi^0}$, we extract γ within 1σ : $\gamma = 71^{\circ+0^{\circ}}_{-13^{\circ}}$ or $\gamma = 109^{\circ+57^{\circ}}_{-0^{\circ}}$. Investigating validity of the Cabibbo-Kobayashi-Maskawa (CKM) unitary triangle has been one of the most challenging field for testing the standard model (SM). Great efforts in both experiment at B factories and theoretical side have been devoted to extract the length of each side and each phase angle of the triangle. In this letter, we focus on the CKM angle $\gamma (\equiv \phi_3)$, providing a new method to extract γ by using $B \to K\pi$ decays only.

It was first proposed by Gronau, London and Wyler (GLW) to extract γ from $B \to DK$ decays [1]. The idea is on the basis of the well-known two triangles method that is composed of the decay amplitude $A(B^+ \to D^0_+K^+)$ and its charge conjugate $A(B^- \to D^0_+K^-)$, respectively, with one common amplitude $A(B^+ \to \overline{D^0}K^+) = A(B^- \to D^0K^-)$ in a complex plane. This method has its own benefit of theoretical cleanness, however it suffers from some practical difficulty because the triangles are a bit squashed. Atwood, Dunietz and Soni (ADS) [2] improved the GLW method, and later the Dalitz analysis was introduced [3]. Then these three methods have been used as most favorable methods for extracting γ in experiment. The current fitting result from UTfit group combining with these three methods gives $\gamma = 83^\circ \pm 19^\circ$ [4].

Another promising approach for extracting γ is the combined analysis of $B \to K\pi$ and $B \to \pi\pi$ decays. As Gronau, Hernandez, London and Rosner (GHLR) proposed [5], similarly to $B \to DK$ decays, one can utilize *two triangles method* for the decay amplitudes of $B^{\pm} \to K^{\pm}\pi^{0}$, $B^{\pm} \to K^{0}\pi^{\pm}$ and $B^{\pm} \to \pi^{\pm}\pi^{0}$ with the help of flavor SU(3) symmetry. However, apart from the hadronic uncertainty coming from the SU(3) breaking effect, the triangle method of GHLR had been known to be spoiled considerably by electro-weak penguin amplitudes [6]. Therefore, many authors have elaborated on dealing with the electro-weak penguin and developed alternate ways to extract γ from $B \to K\pi$ decays [7, 8, 9].

We would like to propose a new method for extracting γ from $B \to K\pi$ decays. The well-known *isospin relations* in $K\pi$ decays are main ingredients in our method:

$$A(B^0 \to K^+\pi^-) - A(B^+ \to K^0\pi^+) = \sqrt{2}A(B^+ \to K^+\pi^0) - \sqrt{2}A(B^0 \to K^0\pi^0), \quad (1)$$

$$A(\bar{B}^0 \to K^- \pi^+) - A(B^- \to \bar{K}^0 \pi^-) = \sqrt{2}A(B^- \to K^- \pi^0) - \sqrt{2}A(\bar{B}^0 \to \bar{K}^0 \pi^0).$$
(2)

These isospin relations imply two isospin quadrangles in a complex plane. We will show how to extract γ from the two isospin quadrangles in detail later. For our aim, it is crucial to fix the two isospin quadrangles in a common complex plane using current experimental data. Since Belle, BABAR and CLEO collaborations have measured branching ratios (BRs) and direct CP asymmetries for each decay mode of $B \to K\pi$ accurately, the length of each side of the two quadrangles is determined with good precision. Note that in general four sides and one relative angle between two adjacent sides of a quadrangle uniquely determine the shape of the quadrangle besides possible discrete ambiguities, which will be explained in detail later. Thus, in order to fix the two quadrangles in a common complex plane, besides the length of each side of the quadrangles, one needs at least two more informations: each on an angle of the individual isospin quadrangle. The mixing induced CP asymmetry in $B \to K_S \pi^0$ (denoted by $S_{K_S \pi^0}$) plays an crucial role in our analysis, because it provides an information on the angle between two sides $A(B^0 \to K^0 \pi^0)$ and $A(\bar{B}^0 \to \bar{K}^0 \pi^0)$.

We will show that it is possible to extract γ to quite a good accuracy by using $B \to K\pi$ decays only. Moreover, since we do not impose any theoretical inputs on the $K^+\pi^0$ and $K^0\pi^0$ modes which are potentially sensitive to new physics effects, this method will work well, regardless of possible new physics effects unless they spoil the isospin relations. We do not employ flavor SU(3) symmetry in order to avoid hadronic uncertainties stemming from the SU(3) breaking effect.

First, we present the notation for experimental observables:

$$\mathcal{B}^{ij} \propto \tau_{B^{(+,0)}} \frac{|A^{ij}|^2 + |\bar{A^{ij}}|^2}{2}, \qquad (3)$$

$$\mathcal{A}_{CP}^{ij} \equiv -\frac{|A^{ij}|^2 - |A^{ij}|^2}{|A^{ij}|^2 + |\bar{A^{ij}}|^2},\tag{4}$$

where A^{ij} and \bar{A}^{ij} denote the decay amplitudes of $B \to K^i \pi^j$ and its charge conjugate mode, respectively. Notice that all $|A^{ij}|$'s can be extracted from four BRs and four direct

| decay mode | $\mathcal{B}(10^{-6})$ | \mathcal{A}_{CP} |
|------------|------------------------|--------------------|
| $K^0\pi^+$ | 23.1 ± 1.0 | 0.009 ± 0.025 |
| $K^+\pi^0$ | 12.9 ± 0.6 | 0.050 ± 0.025 |
| $K^+\pi^-$ | 19.4 ± 0.6 | -0.097 ± 0.012 |
| $K^0\pi^0$ | 9.9 ± 0.6 | -0.14 ± 0.11 |

TABLE I: Current average data of branching ratios and direct CP asymmetries for $B \to K\pi$ decays, updated by September 2007 from HFAG [15].

CP asymmetries as follows.

$$|A^{ij}| = \sqrt{\frac{\mathcal{B}^{ij}}{\tau_{B^{(+,0)}}} (1 - \mathcal{A}_{CP}^{ij})},\tag{5}$$

$$\bar{A^{ij}}| = \sqrt{\frac{\mathcal{B}^{ij}}{\tau_{B^{(+,0)}}} (1 + \mathcal{A}_{CP}^{ij})},\tag{6}$$

where the multiplication by the phase space factor is omitted. Current average data are shown in Table I. Indeed, the magnitudes of all the decay amplitudes can be obtained with (1-2)% error from the current experimental data.

For a moment, we digress to explain the so-called triangular analysis [7, 10] on determination of the CKM phase angle γ . Applying the quark diagram approach [5, 11] to the $K^0\pi^+$ decay, the decay amplitude is parameterized by

$$A(B^+ \to K^0 \pi^+) = \mathcal{P}_{tc} + (\mathcal{P}_{uc} + \mathcal{A})e^{i\gamma} \simeq \mathcal{P}_{tc}, \tag{7}$$

where the color-suppressed electro-weak (EW) penguin contributions have been absorbed into the penguin amplitudes \mathcal{P} . Since one can roughly estimate $|\mathcal{P}_{uc}/\mathcal{P}_{tc}| \sim |\mathcal{A}/\mathcal{P}_{tc}| \sim \mathcal{O}(\lambda^3)$ [12, 13], we neglect all the negligibly small CP violating terms in Eq. (7), which is consistent with the current direct CP asymmetry data of $B^+ \to K^0 \pi^+$ shown in Table I. Then, $A(B^+ \to K^0 \pi^+) = A(B^- \to \bar{K}^0 \pi^-) = \mathcal{P}_{tc}$ is satisfied. Similarly, the decay amplitudes of $B^0 \to K^+ \pi^-$ and its CP conjugate mode can be parameterized as

$$A(B^0 \to K^+ \pi^-) = -\mathcal{P}_{tc} - \mathcal{T} e^{i\gamma}, \qquad (8)$$

$$A(\bar{B}^0 \to K^- \pi^+) = -\mathcal{P}_{tc} - \mathcal{T} e^{-i\gamma}, \qquad (9)$$

where the small color-suppressed EW penguin contributions are neglected, as it has been usually done in Refs. [14]. Using Eqs. (8) and (9), one can draw two triangles in a complex plane with the common side $|\mathcal{P}_{tc}|$. Note that this can be done with a four-fold ambiguity as shown in Fig. 1 [10]. Since we obtain $|\mathcal{P}_{tc}|$, $|A(B^0 \to K^+\pi^-)|$ and $|A(\bar{B^0} \to K^-\pi^+)|$ from the current experimental data, once $|\mathcal{T}|$ is given, we can fix the two triangles with a four-fold ambiguity. Then the CKM angle γ can be extracted as illustrated in Fig. 1. The cases (A) and (D) of the figure correspond to the case that γ is in the range of 0° ~ 90°, and the cases (B) and (C) are the case that γ is in the range of 90° ~ 180°. Fleischer suggested to make use of flavor SU(3) symmetry in order to estimate $|\mathcal{T}|$ from the branching ratio of $B \to \pi^+\pi^0$ decay [7]. Also, an alternative way to estimate $|\mathcal{T}|$ was proposed by using the

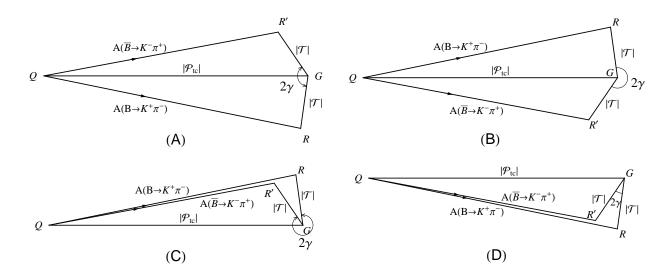


FIG. 1: A four-fold ambiguity arising in constructing two triangles from Eqs. (8) and (9).

factorization hypothesis [8]. However, it is obvious that both of them would not be used for a precise measurement of γ , due to the unpredictable theoretical uncertainties, related to the determination on the value of $|\mathcal{T}|$. Note that, even with such a theoretical deficiency, this triangular relations look quite useful and robust due to the very unlikely new physics contributions to \mathcal{T} and \mathcal{P}_{tc} .

In our new proposal, we do not bring $|\mathcal{T}|$ into play, and instead make use of the isospin relations (1) and (2) in order to fix the two triangles in Fig. 1 [13]. We get the lengths of four sides of two isospin-quadrangles from the current measurements of branching ratios and direct CP asymmetries through Eqs. (5) and (6). Since in general four sides and one relative angle between two adjacent sides of a quadrangle uniquely determine the shape of the quadrangle with a four-fold ambiguity, two more information (or constraints) on the angles of the two quadrangles are needed to fix them in a complex plane. This feature is illustrated in Fig. 2. Notice that two triangles $\triangle QGR$ and $\triangle QGR'$ in Fig. 1 are attached to two isospin quadrangles in Fig. 2. For an example, the case (A) of Fig. 1 is shown in Fig. 2.

We now define

$$\theta \equiv \arg\left(\frac{\bar{A}^{00}}{A^{00}}\right) = (\text{sign}) \,\angle SOS',$$
(10)

where the sign is "plus" for the case of $\overline{OS'}$ upper than \overline{OS} and "minus" for the opposite case. The crucial point is that θ can be obtained from the mixing induced CP asymmetry

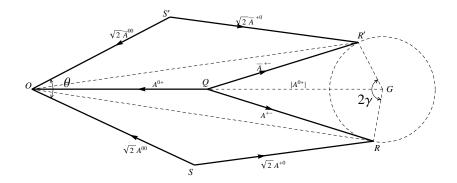


FIG. 2: Two isospin quadrangles of $B \to K\pi$ decays. Here two triangles $\triangle QGR$ and $\triangle QGR'$ in the case (A) of Fig. 1 are attached to these isospin quadrangles.

 $S_{K_S\pi^0}$ of $B^0 \to K_S\pi^0$ decay. It can be easily seen from the expression of $S_{K_S\pi^0}$:

$$S_{K_S\pi^0} = -\frac{2|A^{00}||\bar{A^{00}}|}{|A^{00}|^2 + |\bar{A^{00}}|^2} \operatorname{Im}(e^{i\theta}e^{-2i\beta}).$$
(11)

We use $2\beta = 42.7^{\circ} \pm 2.0^{\circ}$ [15] that is averaged over the mixing induced CP asymmetries of $b \rightarrow c\bar{c}s$ processes. Thanks to the recent BABAR measurement, the error of $S_{K_S\pi^0}$ is a bit reduced, resulting in $S_{K_S\pi^0} = 0.38 \pm 0.19$ [15]. Using this experimental result, we determine the value of θ from Eq. (11):

$$\theta = 20^{\circ} \pm 12^{\circ}$$
, or $-115^{\circ} \pm 12^{\circ}$. (12)

We now use the value of θ to fix the relative angle between two isospin-quadrangles, as shown in Fig. 2. Once θ is given, the two isospin quadrangles are fixed in the complex plane with a certain discrete ambiguity. Then, the CKM angle γ can be extracted from these two quadrangles. In other word, one can find the value of γ as a function of θ and extract γ from the θ value given in Eq. (12).

Next let us discuss the discrete ambiguity involved in extracting γ . We recall that a four-fold ambiguity is involved in constructing $\triangle QGR$ and $\triangle QGR'$ as shown in Fig. 1. For two triangles fixed as in the case (A) of Fig. 1, a two-fold ambiguity arises when one constructs each isospin quadrangle (attached to each triangle), depending on whether the position of the remaining apex S(S') is upper than or lower than $\overline{OR}(\overline{OR'})$. Thus, another four-fold ambiguity arises when the two isospin quadrangles are constructed for the two fixed triangles. In Fig. 3 this four-fold ambiguity is depicted as (A1), \cdots , (A4) for the case (A).

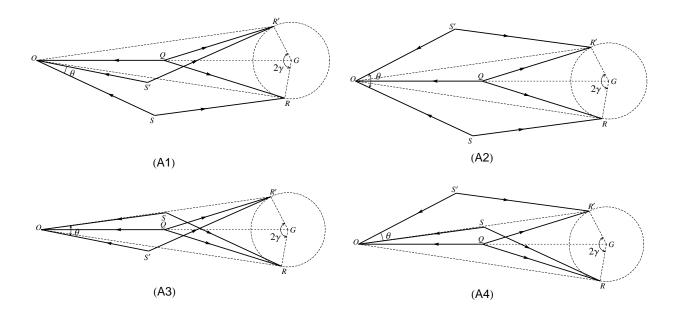


FIG. 3: A four-fold ambiguity arising in constructing two isospin quadrangles of $B \to K\pi$ decays, which corresponds to the case (A) of Fig. 1.

Therefore, there appears a sixteen-fold ambiguity in total, which is called (A1), (A2), \cdots , (D4). Accordingly, there are sixteen distinct γ 's as a function of θ .

The result is shown in Fig. 4 as a plot of γ versus θ for the sixteen distinct cases. From this figure, the allowed values of γ within 1 σ are as follows:

$$A1 : \gamma = 71^{\circ+0^{\circ}}_{-4^{\circ}},$$

$$A4 : \gamma = 71^{\circ+0^{\circ}}_{-13^{\circ}},$$

$$B2 \text{ and } C2 : \gamma = 109^{\circ+57^{\circ}}_{-0^{\circ}},$$

$$B3 : \gamma = 120^{\circ+2^{\circ}}_{-3^{\circ}}.$$
(13)

after taking into account the value of θ that we obtained in Eq. (12). Here we have discarded the region where $|\mathcal{T}/\mathcal{P}_{tc}| \geq 1$, since it is far beyond the theoretical estimation. Therefore, we conclude that

$$\gamma = 71^{\circ +0^{\circ}}_{-13^{\circ}}$$
 or $109^{\circ +57^{\circ}}_{-0^{\circ}}$

It should be emphasized that, as can be seen from Fig. 4, more accurate measurement of $S_{K_S\pi^0}$ will reduce the error of θ and subsequently lead to more precise prediction of γ .

One can find the maximum value of γ for the cases (A) and (D): $\gamma \leq 71^{\circ}$, and the minimum value of γ for the cases (B) and (C): $\gamma \geq 109^{\circ}$, from Fig. 4. These bounds on γ

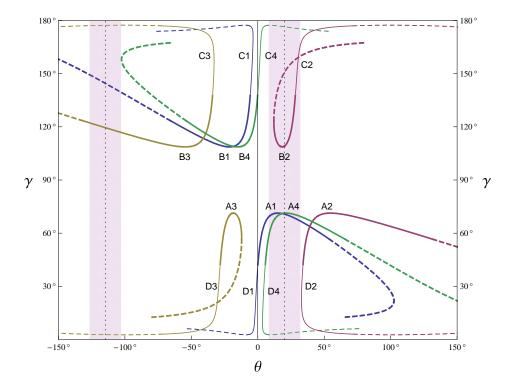


FIG. 4: Plot of γ versus θ for sixteen distinct cases. The extracted values of θ given in Eq. (12) is represented by the shaded region. The dashed lines imply the region where $|\mathcal{T}/\mathcal{P}_{tc}| \geq 1$.

are sharply consistent with the Fleischer-Mannel bound [8], $0^{\circ} < \gamma < \gamma_0 \quad \bigvee \quad 180^{\circ} - \gamma_0 < \gamma < 180^{\circ}$, where

$$R \equiv \frac{\mathcal{B}(B^0 \to K^+ \pi^-)}{\mathcal{B}(B^+ \to K^0 \pi^+)} \frac{\tau_{B^+}}{\tau_{B^0}} = 0.90 \pm 0.05 \tag{14}$$

is given and $\gamma_0 \equiv \arccos(\sqrt{1-R}) = 72^\circ$.

In conclusion, using the isospin analysis in $B \to K\pi$ decays, we have presented a new method for extracting the value of CKM phase γ . In this method, flavor SU(3) symmetry is not employed so that the hadronic uncertainty arising from the SU(3) breaking effect does not spoil the method. Neither we adopt any Dalitz-plot analysis, which may involve multiple strong phases and large final state interactions. Since no theoretical assumption, except the isospin relations, is imposed on $B^+ \to K^+\pi^0$ and $B^0 \to K^0\pi^0$ modes, this method will work well, regardless of possible new physics effects unless the isospin relations do not hold. Using the current data for $B \to K\pi$ including $S_{K_S\pi^0}$, we have found that $\gamma = 71^{\circ+0^{\circ}}_{-13^{\circ}}$ or $109^{\circ+57^{\circ}}_{-0^{\circ}}$ at 1σ level. The work of C.S.K. was supported in part by CHEP-SRC and in part by the KRF Grant funded by the Korean Government (MOEHRD) No. KRF-2005-070-C00030. The work of S.O. was supported by the Second Stage of Brain Korea 21 Project. The work of Y.W.Y. was supported by the KRF Grant funded by the Korean Government (MOEHRD) No. KRF-2005-070-C00030.

 * Electronic address: cskim@yonsei.ac.kr

[†] Electronic address: scoh@phya.yonsei.ac.kr

[‡] Electronic address: ywyoon@yonsei.ac.kr

- M. Gronau and D. London., Phys. Lett. B 253, 483 (1991); M. Gronau and D. Wyler, Phys. Lett. B 265, 172 (1991).
- [2] D. Atwood, I. Dunietz and A. Soni, Phys. Rev. Lett. 78 (1997) 3257 [arXiv:hep-ph/9612433].
- [3] D. Atwood, I. Dunietz and A. Soni, Phys. Rev. D 63, 036005 (2001) [arXiv:hep-ph/0008090];
 A. Giri, Y. Grossman, A. Soffer and J. Zupan, Phys. Rev. D 68, 054018 (2003) [arXiv:hep-ph/0303187].
- [4] Unitarity Triangle fit (UTfit), http://utfit.roma1.infn.it/; B. Aubert et al. [BABAR Collaboration], Phys. Rev. Lett. 93, 131804 (2004) [arXiv:hep-ex/0402024]; arXiv:hep-ex/0607065; arXiv:hep-ex/0607104; Phys. Rev. D 72, 071103 (2005) [arXiv:hep-ex/0507002]; arXiv:hep-ex/0703037; A. Poluektov et al. [Belle Collaboration], Phys. Rev. D 73, 112009 (2006) [arXiv:hep-ex/0604054].
- [5] M. Gronau, J. L. Rosner and D. London, Phys. Rev. Lett. 73, 21 (1994)
 [arXiv:hep-ph/9404282]; M. Gronau, O. F. Hernandez, D. London and J. L. Rosner,
 Phys. Rev. D 50, 4529 (1994) [arXiv:hep-ph/9404283]; Phys. Lett. B 333, 500 (1994)
 [arXiv:hep-ph/9404281].
- [6] N. G. Deshpande and X. G. He, Phys. Rev. Lett. 74, 26 (1995) [Erratum-ibid. 74, 4099 (1995)]
 [arXiv:hep-ph/9408404]; M. Gronau, O. F. Hernandez, D. London and J. L. Rosner, Phys.
 Rev. D 52, 6374 (1995) [arXiv:hep-ph/9504327].
- [7] R. Fleischer, Phys. Lett. B 365, 399 (1996) [arXiv:hep-ph/9509204].
- [8] R. Fleischer and T. Mannel, Phys. Rev. D 57, 2752 (1998) [arXiv:hep-ph/9704423].

- [9] R. Fleischer, Eur. Phys. J. C 6, 451 (1999) [arXiv:hep-ph/9802433]; M. Gronau and J. L. Rosner, Phys. Rev. D 57, 6843 (1998) [arXiv:hep-ph/9711246]; Phys. Rev. D 65, 013004 (2002) [Erratum-ibid. D 65, 079901 (2002)] [arXiv:hep-ph/0109238]; M. Neubert and J. L. Rosner, Phys. Rev. Lett. 81, 5076 (1998) [arXiv:hep-ph/9809311]; A. J. Buras and R. Fleischer, Eur. Phys. J. C 11, 93 (1999) [arXiv:hep-ph/9810260]; Eur. Phys. J. C 16, 97 (2000) [arXiv:hep-ph/0003323].
- [10] D. Boutigny et al., "The BABAR Physics Book", SLAC-R-5004 (1999).
- [11] M. Gronau, O. F. Hernandez, D. London and J. L. Rosner, Phys. Rev. D 52, 6374 (1995)
 [arXiv:hep-ph/9504327]; C. S. Kim, D. London and T. Yoshikawa, Phys. Rev. D 57, 4010
 (1998) [arXiv:hep-ph/9708356].
- [12] A. J. Buras and R. Fleischer, Phys. Lett. B 341, 379 (1995) [arXiv:hep-ph/9409244];
 M. Gronau, O. F. Hernandez, D. London and J. L. Rosner, Phys. Rev. D 52, 6374 (1995)
 [arXiv:hep-ph/9504327]; S. Baek, F. J. Botella, D. London and J. P. Silva, Phys. Rev. D 72, 114007 (2005) [arXiv:hep-ph/0509322].
- [13] C. S. Kim, S. Oh and Y. W. Yoon, arXiv:0707.2967 [hep-ph].
- [14] A. J. Buras and R. Fleischer, Phys. Lett. B 365, 390 (1996) [arXiv:hep-ph/9507303];
 A. J. Buras, R. Fleischer, S. Recksiegel and F. Schwab, Nucl. Phys. B 697, 133 (2004) [arXiv:hep-ph/0402112].
- [15] E. Barberio et al. [Heavy Flavor Averaging Group (HFAG)], arXiv:hep-ex/0603003.