



# Neutral mesons and disconnected diagrams in Twisted Mass QCD

#### Chris Michael\*\*

Theoretical Physics Division, Dept of Mathematical Sciences, University of Liverpool, Liverpool L69 3BX, UK E-mail: c.michael@liv.ac.uk

#### **Carsten Urbach**

Theoretical Physics Division, Dept of Mathematical Sciences, University of Liverpool, Liverpool L69 3BX, UK E-mail: c.urbach@liv.ac.uk



We evaluate properties of neutral mesons in  $N_f = 2$  dynamical simulations of TMQCD at maximal twist. The pion is explored - establishing the size of the isospin splitting (an order  $a^2$  effect). We investigate the  $\eta'$  (the  $N_f = 2$  flavour singlet pseudoscalar meson) and neutral  $\rho$  and scalar mesons. We show that disconnected diagrams can be evaluated very efficiently in TMQCD using variance reduction methods.

The XXV International Symposium on Lattice Field Theory July 30 - August 4 2007 Regensburg, Germany

\*Speaker. <sup>†</sup>On behalf of the ETM Collaboration

### 1. Introduction

Here we discuss TMQCD at maximal twist with  $N_f = 2$  degenerate sea quarks using configurations from ETMC [1-3]. In particular we focus on neutral mesons, which have some unusual properties in TMQCD. Thus we evaluate the disconnected contributions which are needed for a study of neutral mesons [4]. We present a new method which, for twisted mass, allows many disconnected contributions to be evaluated very efficiently.

We then present results for pions (exploring the charge splitting between  $\pi^0$  and  $\pi^+$ ). We also present results for flavour singlet pseudoscalar mesons (the  $\eta_2$  meson), for vector mesons (charge splitting and decays), and for flavour-singlet scalar mesons.

#### 2. Disconnected diagrams - variance reduction

TMQCD has a degenerate pair of u, d quarks with fermion matrix:  $M_{u,d} = M_W \pm i\mu\gamma_5$  where  $M_W$  is the Wilson-Dirac matrix. Hence  $1/M_u - 1/M_d = -2i\mu(1/M_d)\gamma_5(1/M_u)$ .

Consider the disconnected contribution  $\sum X(1/M_u - 1/M_d)$  where X is some  $\gamma$ -matrix and/or colour-matrix and the sum is over space. The conventional method involves solving  $\phi_r = (1/M_u)\xi_r$  with stochastic volume sources  $\xi_r$ , then  $\sum X/M_u = \sum \langle \xi^* X \phi \rangle_r$  where the average is over noise samples (labelled *r*). However, the case mentioned above can be evaluated efficiently using the 'one-end-trick' [5, 6]. Then the required disconnected loop is given by

$$\sum X(1/M_u - 1/M_d) = -2i\mu \sum \langle \phi^* X \gamma_5 \phi \rangle_r$$

This has signal/noise  $V/\sqrt{V^2} = 1$  which is much more favourable than the conventional method with signal/noise  $1/\sqrt{V}$  (here  $V = L^3T$ ).

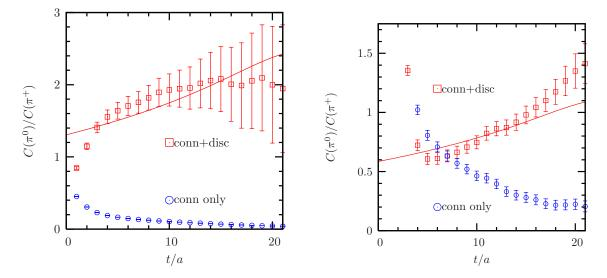
For example, at  $\beta = 3.9$ ,  $\mu = 0.004$ , L = 24, (where  $M(\pi) \approx 300$  MeV, a = 0.086 fm, La = 2.1 fm) taking X = i which is appropriate for the  $\eta_2$  correlator, we evaluate the momentum-zero loop at a time-slice. We find a standard deviation of  $\sigma = 18$  from inherent gauge-time variation whereas the stochastic noise is  $\sigma = 87$  from 24 samples of volume source (conventional method) but only  $\sigma = 7.5$  from above method (with 12 samples). So 12 inversions give the disconnected correlator from all *t* to all *t'* with no significant increase in errors from the stochastic evaluation.

For cases where this method cannot be used, eg.  $\pi^0$  with  $\bar{\psi}\gamma_5 \tau_3 \psi \rightarrow \bar{\chi}I\chi$  at maximal twist, we use hopping parameter variance reduction [7] instead.

## **3.** Pion order $(a^2)$ effects

For ETMC data with  $M(\pi^+) \approx 300$  MeV, a = 0.086 fm and La = 2.1 fm, we show the ratios of correlators in fig. 1. The disconnected pieces are seen to be relatively large - and reduce the charge splitting as found previously [4]. The  $\pi^0$  is lighter than the  $\pi^+$ , unlike a previous preliminary study of dynamical fermions [8]. From a  $4 \times 4$  fit to these correlations, we obtain  $\Delta ma = 0.027(7)$ . Since we expect  $r_0^2(m(\pi^0)^2 - m(\pi^+)^2) = c(a/r_0)^2$ , we compare this expression with results from several lattice data sets [2] in fig. 2.

We see that, as expected, the flavour splitting decreases as  $a^2$ . The sign and behaviour are consistent with Chiral PT and the nature of the phase transition [1] where  $m(\pi^0) = 0$ . We can use



**Figure 1:** Ratio of correlators between neutral and charged pions. The left plot is for local operators  $\bar{\chi}I\chi$  for  $\pi^0$  and  $\bar{\chi}\gamma_5\chi$  for  $\pi^+$  and the right plot for local operators  $\bar{\chi}\gamma_4\gamma_5\tau_3\chi$  for  $\pi^0$  and  $\bar{\chi}\gamma_4\chi$  for  $\pi^+$ . The curves give the ratio arising from the mass difference determined by the full fit.

this determination to estimate the consequences of smaller lattice spacing, for instance less than 20% pion splitting for  $m(\pi^+) = 200$  MeV provided  $r_0/a > 8.2$ .

#### 4. Flavour singlet PS meson: $\eta_2$

In QCD, the flavour singlet pseudoscalar meson acquires a mass through the anomaly, so is not a goldstone boson. It is important to check that this feature, which is linked to topological charge fluctuations, is reproduced in lattice evaluations. With  $N_f = 2$  degenerate quarks, the flavour singlet pseudoscalar meson (called  $\eta_2$ ) is related to the experimental  $\eta'(958)$  and is expected [9] to have a mass around 800 MeV. We fit the  $\eta_2$  correlators (2 × 2 matrix with local and non-local operator  $\bar{\psi}\gamma_5\psi \rightarrow \bar{\chi}\tau_3\chi$  at maximal twist) for *t*-range 3-10 with 2 states. We compare results from TMQCD [3] with older results (see ref. [10] for a review) in fig. 3. Note that the ETMC results are at substantially smaller quark masses. We see that the  $\eta_2$  mass is consistent with a constant behaviour in the chiral limit with  $m(\eta_2) \approx .88$  GeV ( $r_0m(\eta_2) = 2$ ).

We now discuss why the errors are so large for the  $\eta_2$ , despite the fact that we measure all *t* and *t'*, we use many gauge configurations and stochastic errors are small. The origin of the problem is that the signal for the disconnected part of the correlator comes from only a small part of the total data sample. For instance (at  $\mu = 0.004$  with 48 *t*-values for 888 gauge configurations) with |t' - t| = 10, 2.1% of the data contributes 26% of the signal. Thus the statistical impact of the data set is smaller than expected since parts of the data have big fluctuations (in a fermionic loop related to topological charge density). So even more configurations are needed to get reliable and small errors in the case of disconnected contributions.

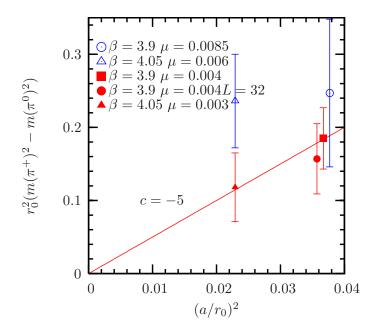


Figure 2: Pion charge splitting

#### 5. Vector mesons

We compare the local-local correlators (including disconnected parts for the neutral meson) for vector mesons in fig. 4. Note that the disconnected contribution is negligible for the vector coupling to neutral  $\rho$ -mesons. We find that the ratio is consistent with constant (ie no mass splitting) and the value of that constant can be related to renormalisation constants. For the vector coupling to neutral  $\rho$ -mesons this implies  $(Z_A/Z_V)^2 \approx 1.5$  at the finer lattice spacing, consistent with [12]. We find agreement with a ratio of 1.0 for the tensor couplings, as expected since there is only one tensor renormalisation which then cancels.

From fits to a 2 × 2 matrix of correlators (from the connected neutral contribution only here in *t*-range 8-18) we obtain  $\rho^0$  masses (in lattice units). We also report values for the  $\rho^+$  masses [3] (from fits to a 4 × 4 matrix of correlators). These values are consistent with no flavour splitting for vector mesons as expected [11].

β	3.9	3.9	3.9	4.05	4.05
$\mu$	0.004	0.004	0.0085	0.003	0.006
L	32	24	24	32	32
$am(\rho^0)$	.400(25)	.395(17)	.419(17)	.372(29)	.346(12)
$\mathit{am}(\rho^+)$	.416(12)	.404(22)	.428(8)	.337(20)	.337(12)

We now consider decay transitions from the vector meson to two pions following the methods used in ref. [13]. The transition  $\rho^0(0) \rightarrow \pi^+(1)\pi^-(-1)$ , where  $q(\pi) = \pm 2\pi/L$ , even for the lightest pion ( $M(\pi^+) \approx 300$  MeV, L = 24a, a = 0.086 fm) is not open (note, however, that decay for a  $\rho^0$  meson with non-zero momentum is open). For  $\rho^0(0)$ , there is an energy splitting of  $\Delta ma = 0.19$  assuming that the two pion state has twice the energy of a  $\pi^+$  with appropriate momentum.

We show the normalised result in fig. 5 where it is compared to a two-state model [13]. The

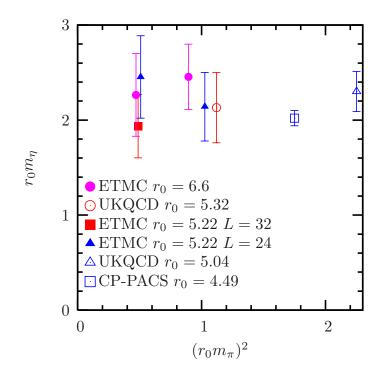
value of the transition amplitude x is consistent with the empirical  $\rho$  decay width. One can also estimate the effect of this mixing transition on the  $\rho$  mass using the two-state model. This gives a downward shift of *ma* of .02 (eg from .41 to .39 for the  $\rho$  mass). This shift, induced by the proximity of the lightest two pion level, is comparable to our statistical error in determining the  $\rho$  mass. This suggests that we do not yet see major modifications of our  $\rho$  meson masses from mixing with the decay channel.

#### 6. Flavour singlet scalar mesons

There is considerable confusion in allocating the experimental flavour-singlet scalar meson  $(f_0)$  spectrum to specific content: since scalar glueball,  $\bar{u}u + \bar{d}d$ ,  $\bar{s}s$ ,  $\pi\pi$  and/or *KK* in an S-wave, etc., can all contribute. Lattice QCD can help considerably here, but it will be difficult as we now illustrate.

We took a first look in TMQCD (here  $M(\pi^+) \approx 300$  MeV, a = 0.086 fm, La = 2.1 fm) and made a 2 state fit (*t*-range 6 to 23) to the 6 × 6 correlator matrix (*P*, *S*, *A*<sub>4</sub> both local and fuzzed at sink and source, including disconnected contributions). We find states ma = .103(5) ( $\pi^0$ ) and m'a = .227(28) ( $f_0$ , energy consistent with  $2m(\pi^0)$ ).

Thus in the scalar channel we find a clear signal - but at the mass of two pions. This is not unexpected - but emphasises the problems of studying scalar mesons with light quarks in dynamical lattice gauge theory, where the light two-body state will dominate the correlators.



**Figure 3:**  $\eta_2$  mass versus quark mass. Here we summarise results with light pions and a < 0.1 fm ( $r_0/a > 4.5$ ).

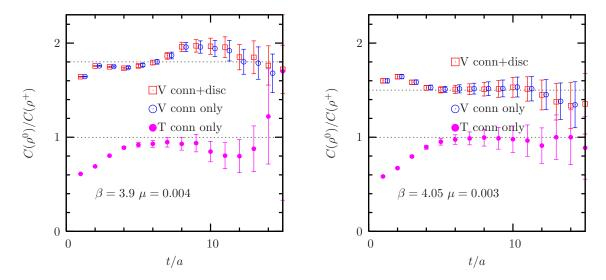


Figure 4: Ratios of correlator for neutral  $\rho$ -mesons to charged. The dotted lines guide the eye in the case that there is no mass splitting.

#### 7. Summary

TMQCD allows efficient evaluation of disconnected contributions using a powerful variance reduction method.

The  $\pi$  charge splitting goes to zero like  $a^2$  as expected, and the sign is consistent with the nature of the phase transition.

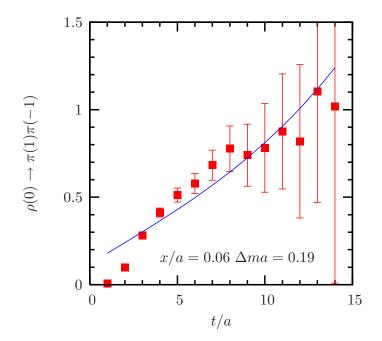
The flavour singlet pseudoscalar meson ( $\eta_2$ ) has been studied to lighter quarks than previously and is consistent with a mass of around 800 MeV in chiral limit.

For vector mesons we find negligible charge splitting and the decay (transition to  $\pi \pi$ ) is accessible to study.

Our study of the flavour singlet scalar meson ( $f_0$ ) with light dynamical quarks, finds the expected  $\pi \pi$  contribution which will obscure further study of heavier states.

#### References

- [1] **ETM** Collaboration, P. Boucaud *et. al.*, *Dynamical twisted mass fermions with light quarks*, hep-lat/0701012.
- [2] C. Urbach, PoS (LATTICE 2007) 22.
- [3] **ETM** Collaboration, P. Boucaud *et. al.*, *Dynamical twisted mass fermions with light quarks: simulation and analysis details*, in preparation.
- [4] XLF Collaboration, K. Jansen et. al., Flavour breaking effects of wilson twisted mass fermions, Phys. Lett. B624 (2005) 334–341 [hep-lat/0507032].
- [5] UKQCD Collaboration, M. Foster and C. Michael, Quark mass dependence of hadron masses from lattice qcd, Phys. Rev. D59 (1999) 074503 [hep-lat/9810021].
- [6] UKQCD Collaboration, C. McNeile and C. Michael, Decay width of light quark hybrid meson from the lattice, Phys. Rev. D73 (2006) 074506 [hep-lat/0603007].



**Figure 5:** Transition  $\rho^0 \to \pi^+\pi^-$  from the lattice (with  $M(\pi^+) \approx 300$  MeV, a = 0.086 fm, La = 2.1 fm ). The solid line is from a two state model ( $\rho$  at rest and two pions with momentum  $q = \pm 2\pi/L$ ) with energy gap  $\Delta ma = 2aE(\pi) - am(\rho) = 0.19$  and transition amplitude x/a.

- [7] UKQCD Collaboration, C. McNeile and C. Michael, *Mixing of scalar glueballs and flavour-singlet scalar mesons*, *Phys. Rev.* D63 (2001) 114503 [hep-lat/0010019].
- [8] F. Farchioni et. al., Twisted mass fermions: Neutral pion masses from disconnected contributions, PoS (LAT2005) 033, [hep-lat/0509036].
- UKQCD Collaboration, C. McNeile and C. Michael, *The eta and eta' mesons in qcd*, *Phys. Lett.* B491 (2000) 123–129 [hep-lat/0006020].
- [10] UKQCD Collaboration, C. R. Allton et. al., Improved wilson qcd simulations with light quark masses, Phys. Rev. D70 (2004) 014501 [hep-lat/0403007].
- [11] ETM Collaboration, R. Frezzotti and G.-C. Rossi, Order(a<sup>2</sup>) cutoff effects in wilson fermion simulations, PoS (LATTICE 2007) 277.
- [12] **ETM** Collaboration, P. Dimopoulos *et. al.*, *Renormalisation of Quark Bilinears*..., PoS (LATTICE 2007) 241.
- [13] UKQCD Collaboration, C. McNeile and C. Michael, Hadronic decay of a vector meson from the lattice, Phys. Lett. B556 (2003) 177–184 [hep-lat/0212020].