CERN-PH-TH/2007-099 IFT-UAM/CSIC-07-34 LMU-ASC 41/07 MIT-CTP 3846 MPP-2007-76 PUPT-2238

Dimers and Orientifolds

Sebastián Franco¹, Amihay Hanany², Daniel Krefl^{3,4}, Jaemo Park^{5,6},

Angel M. Uranga^{7,8} and David Vegh⁹

¹ Joseph Henry Laboratories, Princeton University
 Princeton NJ 08544, USA
 ² Perimeter Institute for Theoretical Physics
 31 Caroline Street North, Waterloo Ontario N2L 2Y5 Canada
 ³ Max-Planck-Institut für Physik
 Föhringer Ring 6, 80805 Munich, Germany
 ⁴ Arnold Sommerfeld Center for Theoretical Physics,
 Ludwig-Maximilians-Universität, Theresienstr. 37, 80333 Munich, Germany
 ⁵ Department of Physics, Postech, Pohang 790-784 Korea
 ⁶ Postech Center for Theoretical Physics (PCTP), Pohang 790-784, Korea
 ⁷ PH-TH Division, CERN
 CH-1211 Geneva, Switzerland
 ⁸ On leave from Instituto de Física Teórica, Facultad de Ciencias, Madrid, Spain
 ⁹ Center for Theoretical Physics, Massachusetts Institute of Technology,

77 Massachusetts Avenue, Cambridge MA 02139, USA

ABSTRACT: We introduce new techniques based on brane tilings to investigate D3branes probing orientifolds of toric Calabi-Yau singularities. With these new tools, one can write down many orientifold models and derive the resulting low-energy gauge theories living on the D-branes. Using the set of ideas in this paper one recovers essentially all orientifolded theories known so far. Furthermore, new orientifolds of non-orbifold toric singularities are obtained. The possible applications of the tools presented in this paper are diverse. One particular application is the construction of models which feature dynamical supersymmetry breaking as well as the computation of D-instanton induced superpotential terms.

Contents

1.	Intr	roduct	ion	2
2.	Son	ne bac	kground on dimers and on orientifolds	3
	2.1	Quive	r gauge theories and dimer diagrams	3
	2.2	Orien	tifolds	5
	2.3	Orien	tifolding dimers	6
3.	Ori	entifol	ds from dimers with fixed points	8
	3.1	Orien	tifold rules	8
		3.1.1	Example: Orientifolds of \mathbb{C}^3	10
		3.1.2	A comment on tadpoles/anomalies and extra flavors	11
	3.2	Geom	etric action	12
		3.2.1	On the orientifolds of \mathbb{C}^3	13
		3.2.2	Example: Orientifolds of the conifold	15
		3.2.3	Example: $\mathbb{C}^2/\mathbb{Z}_2 \times \mathbb{C}$	17
	3.3	The g	lobal sign rule and Higgsing	20
	3.4	The g	lobal constraint for the fixed point signs revisited	21
	3.5	Furth	er examples	22
		3.5.1	Orientifolds of $\mathbb{C}^3/\mathbb{Z}_3$	22
		3.5.2	Orientifolds of the Conifold/ \mathbb{Z}_N	23
		3.5.3	Orientifolds of SPP	24
		3.5.4	Orientifolds of $L^{1,5,2}$	25
4.	Ori	entifol	ds from dimers with fixed lines	26
	4.1	Gener	alities	26
	4.2	Few e	examples and the geometric action	27
		4.2.1	Line orientifolds of \mathbb{C}^3	27
		4.2.2	$\mathbb{C}^2/\mathbb{Z}_N \times \mathbb{C}$, even N	28
		4.2.3	$\mathbb{C}^2/\mathbb{Z}_N \times \mathbb{C}$, odd N	30
		4.2.4	The geometric action	30
	4.3	Furth	er examples	31
		4.3.1	General L^{aba} theories	31
		4.3.2	Orbifolds of the conifold	33

5.	The	mirror perspective	35
	5.1	Review of the mirror picture	35
	5.2	Orientifolds in the mirror system	40
	5.3	Classes of orientifold involutions	43
		5.3.1 Involutions mirror to orientifold dimers with fixed points	43
		5.3.2 Involutions mirror to orientifold dimers with fixed lines	44
	5.4	Tadpole cancellation	47
	5.5	Calibration	49
6.	App	lications	49
	6.1	Dynamical supersymmetry breaking	49
	6.2	D-brane instantons	53
7.	Con	clusions	54
А.	From	n quivers to dimers and shivers	55
в.	Mne	emonics: Orientifolded Harlequin diagrams	59
C.	L^{aba} theories 62		

1. Introduction

The study of D-branes at singularities and the gauge theories on them is interesting for a variety of reasons. On the one hand, branes at singularities give rise to interesting extensions of the original AdS/CFT correspondence to theories with a reduced amount of (super)symmetry [1, 2]. This front has witnessed remarkable progress in recent years: in the conformal case, with the precision matching of geometric properties of new infinite families of Sasaki-Einstein metrics and their gauge theory duals [3, 4, 5, 6, 7]; in the presence of fractional branes, with the dictionary between geometric properties of the singularity and strong infrared dynamics in the dual gauge theories [8, 9, 10, 11, 12].

On the other hand, they provide a natural setup for a bottom-up approach to string phenomenology, allowing for local constructions of Standard Model-like gauge theories [13, 14, 15]. Many features of the resulting models depend only on the local structure of the singularity and can be investigated without a detailed knowledge of the full compactification manifold.

Orientifolds are an interesting new twist in these constructions, with possibly novel features. To name a few, they can be used to produce interesting spectra (with new kinds of gauge factors and representations), they naturally lead to nonconformal theories (with orientifold charges arising as 1/N corrections), easily lead to supersymmetry breaking in the infrared (with or without runaway), and lead to models with interesting non-perturbative superpotential interactions (since orientifolding eliminates superfluous zero modes on certain D-brane instantons). Thus, the construction of orientifolds of D-branes at singularities is an interesting direction worth being pursued.

Unfortunately, the techniques to construct such orientifolds are very rudimentary. So far, only a very limited number of orientifolds of non-orbifold singularities has been constructed. Orientifolds of orbifold singularities are in principle amenable to direct construction using worldsheet techniques, although in practice only a few families of models have been constructed. For orientifolds of non-orbifold singularities, partial resolution of orientifolds of orbifolds can be used to derive a few new models, but the approach becomes non-practical for singularities beyond the simplest ones. A simple classification of orientifolds is also possible for the very restricted subset of singularities that are T-dual to simple Hanany-Witten (HW) setups [16].

The problem of finding the gauge theory on a set of branes probing an arbitrary toric CY singularity \mathcal{M} was fully solved with the introduction of dimer model methods [17, 18].¹ One of the main virtues of dimers is its computational simplicity, in sharp contrast with pre-existent alternatives such as partial resolution.

Given the striking success of dimer models in the study of branes at singularities, it is natural to ask how to expand their range of applicability. A natural problem is the classification of orientifolds of toric singularities. This paper extends the success of dimer models in the study of toric singularities to their orientifolds, providing a general method and explicit construction of them.

The organization of the paper is as follows. In §2, we review some basics of dimers, quivers and orientifolds. The main results are presented in §3 and §4, where we explain how to obtain orientifolds of arbitrary toric singularities corresponding to involutions with fixed points and fixed lines, respectively. The mirror perspective is discussed in §5. In §6 we present some applications of our framework and conclude in §7. We collect additional related material in appendices.

2. Some background on dimers and on orientifolds

2.1 Quiver gauge theories and dimer diagrams

In this section we give several aspects of quiver gauge theories that live on D3branes at toric Calabi-Yau singularities and their construction in terms of dimer diagrams (a.k.a. brane tilings). Brane tilings give the most efficient construction

¹For a recent review, see [19].

of such quiver gauge theories and in the math literature one can find them under the name of periodic bipartite tilings of the two dimensional plane. For the physical application of dimers to D-branes at singularities, see e.g. [17]-[30]. A review of the mathematical aspects of dimers can be found in [31, 32].

The gauge theory living on D3-branes probing a toric threefold singularity \mathcal{M} is determined by a set of unitary gauge factors (vector multiplets with a unitary gauge group), chiral multiplets in bi-fundamental representations, and a superpotential given by a sum of traces of products of such bi-fundamental fields. The gauge group and matter content of such gauge theories can be encoded in a quiver diagram, with nodes corresponding to gauge factors, and arrows to bi-fundamentals.² The superpotential terms are gauge invariant operators and hence correspond to closed oriented loops of arrows in the quiver, however not all such loops in the quiver are superpotential terms.

A powerful tool that encodes all the gauge theory information, including the gauge group, the matter content and the superpotential, is given by the so-called brane tiling or dimer diagrams [17, 18]. This is a tiling of \mathbb{T}^2 defined by a bipartite graph, namely one whose nodes can be colored black and white, with no edges connecting nodes of the same color. There is a dictionary between the tiling data and the gauge theory data that associates faces in the dimer diagram to gauge factors in the field theory, edges with bi-fundamental fields (fields in the adjoint in the case that the same face is at both sides of the edge), and nodes with superpotential terms. The bipartite character of the diagram is important in that it defines an orientation for edges (e.g. from black to white nodes), which determines the chirality of the bi-fundamental fields (for example, going clockwise around white nodes and counter-clockwise around black ones). The color of a node determines the sign of the corresponding superpotential term, by convention +(-) sign for a white (black) node.

The inverse procedure, of computing the dimer from the gauge theory data, was discussed in detail in [21] and is given a new light with a recipe which is provided in §A. Different techniques allow to systematically construct the dimer diagram (and hence recover the gauge theory) for any given toric singularity [20, 21, 27]. One can also directly obtain the geometry of the singularity from the information of the dimer diagram (i.e. of the gauge theory) [21, 22]. A novel way to achieve this is introduced in Appendix A.

Mesonic operators and paths in the dimer

A set of objects which are of interest below are the gauge invariant BPS mesonic operators. These objects, which are elements of the chiral ring are the simplest

²It is also possible to encode adjoint fields in quiver diagrams. They are represented by arrows starting and ending at the same node.

gauge invariant operators in the gauge theory. They are naturally defined in the dimer diagram and encode the interplay between the gauge theory and the singular geometry. There is a special subset of the mesonic operators which generate the chiral ring and they are used in the algebraic description of the manifold. In this paper they are sometimes called "fundamental mesons". See Figure 2 for a simple example of such fundamental mesons. As discussed since the early days of D-branes at singularities [33, 34], the geometry transverse to a D-brane can be regarded as the (mesonic) moduli space of the gauge theory living on its world-volume. The gauge invariant mesonic operators are then good complex coordinates on the Calabi-Yau singularity at which the D-branes are located. The full set of mesonic operators, recently studied in [35, 36, 37, 38], has a natural realization in the dimer diagram. They correspond to closed oriented paths in the dimer, with orientation determined by the orientation of the edges.

Since each mesonic operator corresponds to an algebraic function on the singular geometry, the complete set of gauge invariant mesonic operators provides the complete set of algebraic functions, which in the spirit of algebraic geometry is an equivalent description of the geometry itself. The use of mesonic operators as coordinates of the singular geometry are exploited in §3.2.

A last important comment concerns the global symmetries of the gauge theory. In general, gauge theories living on D3-branes at toric singularities have a generic $U(1)^3$ global symmetry, associated to the toric action on the geometry.³ This includes the $U(1)_R$ symmetry, and two global symmetries, which are sometimes called "flavor symmetries" in the literature. The charges of the different fields under $U(1)_R$ can be represented geometrically in the dimer diagram as the angles of the corresponding edges when the dimer diagram is drawn in the so-called isoradial embedding [21]. The two remaining global symmetries are associated to the non-trivial 1-cycles in the two-torus of the dimer diagram. A possible convention for these two global flavor charges can be as follows: given a gauge invariant mesonic operator, represent it in the universal cover of the dimer as an open path between one fundamental domain to another, assign lattice coordinates which specify the position of each fundamental domain to the ending fundamental domain as the two global flavor charges.

2.2 Orientifolds

In this paper we are interested in studying systems of D3-branes that probe a (toric) CY singularity \mathcal{M} in the presence of orientifold quotients. Namely, we consider the quotient of the system by the orientifold action

$$\omega\sigma(-1)^{F_L},\tag{2.1}$$

³In the absence of fractional branes this symmetry is not broken by quantum effects. In the presence of fractional branes, the symmetry is still present but may be broken by quantum effects. In addition, there are also baryonic U(1) symmetries which are not used in this paper.

where ω reverses the orientation of the worldsheet, while σ is an involution of \mathcal{M} i.e. a discrete isometric diffeomorphism, and F_L is the left-moving fermion number. The fixed-point loci of σ are orientifold planes. They are denoted by O^- -planes or O^+ -planes, according to their RR charge (in the convention that the corresponding D-branes carry positive charge). Usually we work in the covering space description (which is referred to as the parent theory).

In order that the orientifold quotient preserves a common supersymmetry with the D3-brane system (and the Calabi-Yau geometry), the involution must act on the globally defined holomorphic 3-form Ω as

$$\Omega \to -\Omega. \tag{2.2}$$

In later sections we show how to construct systematically large classes of orientifold models using a simple set of rules in the dimer diagram, which allow to easily read off the resulting field theories on the D3-brane world-volume. Before doing this, it is convenient to review the current state of the art in the literature:

For D-branes at orbifolds, the construction of orientifold theories can be carried out using CFT techniques. Most of the models studied are compact toroidal orientifolds, see e.g. [39, 40, 41, 42, 43, 44, 45]. The study of non-compact singularities has not been extensive, but a few large classes of such orientifold models are known [46], and related models using brane constructions can be found e.g. in [47, 48, 49, 50, 51].

For non-orbifold singularities, there is no systematic construction of orientifold quotients in the literature. The only available tool so far is to start with the orientifold of a larger orbifold singularity and perform partial resolutions that result in Higgsing the corresponding theory. This recipe, which generalizes [2] for orientifold singularities, is very involved in practice, and only a few simple cases have been worked out in [52].

For a class of toric singularities (known as L^{aba} theories in modern terminology [35, 20, 23]), it is possible to perform a T-duality [54, 55] to a Hanany-Witten (HW) setup [16] and introduce orientifold planes [56, 57, 58]. Using such tools, several classes of orientifolds of $\mathbb{C}^2/\mathbb{Z}_N \times \mathbb{C}$ were constructed in [59] and recovered using CFT tools. Also several orientifolds of the SPP theory and the conifold were constructed in [52] and confirmed using the partial resolution method mentioned above.

In this paper we show that dimer diagrams allow a systematic construction of orientifold quotients for arbitrary toric singularities.

2.3 Orientifolding dimers

Dimer diagrams encode both the geometry of toric singularities and the field theories arising on D3-branes probing the singularity. Hence, we may expect the dimers to be natural objects to both implement orientifold quotients of the system, and to read off the effect of the orientifold on the field theory.

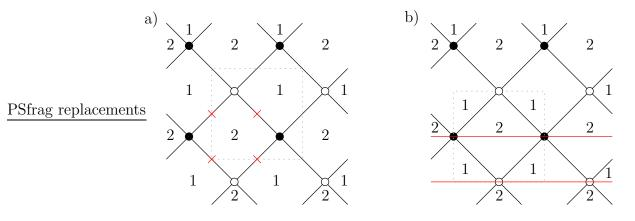


Figure 1: The two basic examples of possible reflections as applied to the dimer of the conifold: a) A point reflection. b) A line reflection. The dotted box marks the unit cell of the periodic tiling and defines the \mathbb{T}^2 of the dimer. The red crosses mark the fixed points under the point reflection in the \mathbb{T}^2 , while the red lines mark the fixed lines under the line reflection. Under point reflections white nodes are exchanged with black nodes, indicating arrow (orientation) reversal in the quiver.

Given a system of D-branes at singularities, the orientifold field theory is obtained from the parent theory by a certain \mathbb{Z}_2 identification of gauge groups, chiral multiplets and superpotential couplings (for detailed descriptions see §3). This implies that the orientifold operation should be manifest as a \mathbb{Z}_2 symmetry of the dimer diagram. The mapping of the faces give the gauge group identifications and the mappings of the edges give the chiral multiplet identifications while the mapping of the vertices give identifications of the superpotential monomials.⁴

We may consider several kinds of such involutions, with different sets of fixed points. A given theory may admit several (or none) of such symmetries, corresponding to different possible orientifolds of the system. We consider two main classes:

- A possible involution corresponds to an inversion of the two T² coordinates of the dimer diagram, as shown in Figure 1a for the conifold dimer diagram. This is a reflection with respect to a point. It has several features:
 - 1. This involution commutes with the $U(1)^3$ Cartan subgroup of the mesonic flavor symmetry of the theory: It preserves the angles in the dimer and it preserves distances between different fundamental domains.
 - 2. This involution exists for \mathbb{T}^2 of arbitrary complex structure, hence we may expect it to exist for large classes of dimer diagrams.

⁴Although sometimes equivalent, this procedure should not be confused with the naïve quotient of a \mathbb{Z}_2 symmetric quiver. As explained in §3 and §4, various constraints follow from the dimer construction. Direct orientifolding of the quiver usually leads to theories without interpretation as quotients by a geometric action and a Chan-Paton action.

This kind of orientifold projection is discussed in detail in §3.

- A second possible involution corresponds to an inversion of one of the \mathbb{T}^2 directions. This is a reflection with respect to a fixed line. An example is shown in Figure 1b. The two features listed above for point reflection are now different:
 - 1. This involution does not commute with global symmetries and differs from the action in the case of point reflections. The parent theory has two mesonic flavor U(1) symmetries. This involution breaks the two mesonic U(1)'s into a U(1) subgroup which is some linear combination of the two.
 - 2. Such a \mathbb{Z}_2 symmetry exists only for specific \mathbb{T}^2 complex structures, hence we may expect it to exist for a more restricted class of dimers (a necessary requirement is that the dimer, described in the isoradial embedding in [21], defines a \mathbb{T}^2 with a complex structure that is compatible with the \mathbb{Z}_2 action).

This kind of orientifolds are a special case of involutions which keep a linear combination of global U(1) symmetries intact and is presented in §4.

3. Orientifolds from dimers with fixed points

3.1 Orientifold rules

In this section we consider systems of D3-branes at singularities in the presence of orientifold actions which commute with the $U(1)^3$ subgroup of the mesonic flavor symmetry. As described above, they should be manifest as \mathbb{Z}_2 symmetries of the dimer diagram corresponding to reflections of the two \mathbb{T}^2 coordinates.⁵ A description in terms of the mirror geometry is provided in §5.

There are four points in the dimer diagram which are fixed under such \mathbb{Z}_2 actions, and which correspond to objects (gauge factors or chiral multiplets) of the field theory which are mapped to themselves under the orientifold action. Using the interpretation of the dimer diagram as a brane tiling [18, 20], namely as a physical configuration of D5-branes suspended on open discs with boundaries given by the faces of a web of NS-branes, such fixed points correspond to orientifold planes in the configuration. This interpretation introduces a possible sign, which can be assigned to each orientifold plane, which determines the specific orientifold projection on the vector multiplets or chiral multiplets as they are mapped to themselves. We refer

⁵An additional requirement is that these reflections of the dimer diagram must map black to white nodes and viceversa. Since the color of nodes determines the orientation of arrows (bi-fundamentals), such reflections produce the orientation revearsal expected from an orientifold. Further, this implies that about half of the superpotential terms would appear in the orientifolded theory.

to them as positive or negative orientifold planes, denoted as O^+ , O^- . As is argued later, there is a global constraint (related to supersymmetry) which restricts the number of orientifold planes of same sign to be either even or odd, depending on the dimer diagram under consideration. This constraint is similar to a global constraint on signs of orientifold planes as in [60, 61]

Let us set notation by denoting a face with an index a and its image face under the orientifold action by a' (a = a' for faces on top of an orientifold plane). The orientifold field theory is read out from the parent field theory and the orientifold action according to the following rules:

- Each face $a \neq a'$ gives a gauge factor $U(N_a)$ (with the face a' being its image)
- Each face a = a' on top of an O^+ or O^- plane gives a gauge factor $SO(N_a)$ or $Sp(N_a/2)$, respectively (clearly one needs even N_a in the latter case).
- A bi-fundamental chiral multiplet $(\Box_a, \overline{\Box}_b)$ of the parent theory, for $b \neq a'$, gives a bi-fundamental $(\Box_a, \overline{\Box}_b)$ of the orientifold theory (with its image $(\Box_{b'}, \overline{\Box}_{a'})$).
- A bi-fundamental chiral multiplet $(\Box_a, \overline{\Box}_{b'})$ of the parent theory gives a bifundamental (\Box_a, \Box_b) of the orientifold theory. Similarly a bi-fundamental $(\Box_{a'}, \overline{\Box}_b)$ gives a $(\overline{\Box}_a, \overline{\Box}_b)$.
- An edge with a = a' leading to bi-fundamentals (□ a, □ a') on top of an O⁺ or O⁻ plane, is projected down to a representation □ a or □ a, respectively. Similarly bi-fundamentals (□ a', □ a) lead to the conjugate representations, □ a or □ , respectively.
- In some cases additional (anti)fundamental fields are added in order to cancel chiral anomalies. An example of such a case is given in §3.2.2.
- The superpotential of the orientifold theory is obtained from the parent superpotential by projecting out half of the terms and replacing in the surviving terms the parent fields by their images under the orientifold projection.

The two rules providing the orientifold projection on elements mapped to themselves under the orientifold action are not independent. They are related to each other by removing/adding an edge on top of an orientifold plane, see §3.3. This operation is well known and corresponds to Higgsing/unHiggsing in the parent theory [18].

3.1.1 Example: Orientifolds of \mathbb{C}^3

Explicit examples of orientifold field theories obtained using this procedure are described in coming sections, but it may be convenient to illustrate the concepts with a simple example. Let us consider the set of all possible point reflection orientifolds for the system of D3-branes on \mathbb{C}^3 . The dimer diagram is shown in Figure 2. There is one orientifold plane on top of the face (denoted *a* in the figure), while the other three (b, c, d in the figure) are on top of edges. The different cases are as follows:

1. Consider the configuration where the signs of the orientifold planes are chosen to be (a, b, c, d) = (+ - - -). Using our rules above, the gauge group projects down to SO(N) while each of the three chiral multiplets projects down to the antisymmetric (adjoint) representation. There are two superpotential terms which are inherited from the parent theory and give rise to a commutator term. The resulting theory corresponds to the $\mathcal{N} = 4$ supersymmetric orientifold theory with gauge group SO(N) obtained from D3-branes in flat space sitting on top of an O3⁻ plane. Denote the three antisymmetric fields by $A_{1,2,3}$, then the projected superpotential is given by

$$W = A_1 A_2 A_3. (3.1)$$

- 2. Similarly, the configuration with (a, b, c, d) = (-+++) reproduces the orientifold with $\mathcal{N} = 4$ supersymmetry and a gauge group Sp(N/2), obtained by placing N/2 D3-branes on top of an O3⁺ plane. The superpotential is as in Equation (3.1) with the antisymmetrics replaced by symmetric representations.
- 3. The choices (a, b, c, d) = (+ + +), (+ + +), (+ + + -) lead to an SO(N) gauge theory, one chiral multiplet in the antisymmetric (adjoint) representation, and two chiral multiplets in the symmetric representation. Denote the adjoint representation by Φ and the two fields in the symmetric representation by $S_{1,2}$. Then the superpotential is

$$W = S_1 \Phi S_2. \tag{3.2}$$

This reproduces the $\mathcal{N} = 2$ supersymmetric orientifold field theory living on N D3-branes in \mathbb{C}^3 that sit on an $O7^+$ plane.

4. Similarly the choices (a, b, c, d) = (- + --), (- - +-), (- - -+) lead to the $\mathcal{N} = 2$ supersymmetric Sp(N/2) field theory that lives on a stack of N D3-branes sitting on top of an $O7^-$ plane.

In cases 3 and 4 the direction transverse to the O7-plane is related to the location of the adjoint chiral multiplet (- sign for case 3 and + sign for case 4). The relation

between the geometric action of the orientifold and the sign choices in the dimer is discussed in §3.2.

The 4 cases above refer to 8 out of 16 possible orientifold sign assignments. Other sign choices, with an even number of orientifold planes of the same sign, do not lead to consistent supersymmetric orientifolds of D3-branes on \mathbb{C}^3 . Hence we encounter for the first time a global constraint that seems to constrain the set of possible consistent orientifolds. In further examples it turns out that this is a general feature of orientifold dimers. For a given dimer diagram, consistent supersymmetric orientifolds are obtained for sign choices that have a fixed parity for the number of orientifold planes with the same sign. Henceforth, we refer to the even/odd character of the number of orientifold planes of the same sign as the 'sign parity' of the configuration. We are now ready to state the Sign Rule. The sign parity is determined by the number of the superpotential terms N_W in the parent theory (i.e. the number of nodes in the unit cell of the parent dimer diagram) according to:

Sign rule : The sign parity of a given orientifold is equal to $N_W/2 \mod 2$. That is, the number of orientifold planes with the same sign is even(odd) for $N_W/2$ even(odd).

This statement is supported in §3.4, after studying the orientifold action on mesonic operators and using observations made there. N_W is even for every toric singularity. From the dimer point of view, this is a result of the bipartiteness of the dimer graph. An alternative way to determine the correct sign parity that reproduces all the consistent orientifolds of a given dimer diagram uses the Higgsing/unHiggsing procedure, see §3.3.

3.1.2 A comment on tadpoles/anomalies and extra flavors

Using the above rules one can construct large classes of orientifold field theories, as we describe in examples below. An important point is that the resulting field theories are in general chiral (even in cases where the parent theory is non-chiral, see the following examples) and have potential gauge anomalies. As usual (see [62] for the orbifold case), they are canceled as a consequence of cancellation of RR tadpoles (with mixed U(1) anomalies involving a Green-Schwarz mechanism [46]). The tadpole conditions can be analyzed by following the procedures in [63, 64]. This is discussed in some detail in the mirror geometry perspective in §5. For the rest of this section and the next we ignore this issue and assume that a suitable choice of ranks for the gauge groups, and a possible addition of extra ingredients like non-compact D7-branes leading to fundamental flavors, are sufficient to render the systems consistent. It is straightforward to determine the choice that leads to a consistent theory with a simple gauge theory analysis. In some cases, more than one of these alternatives are possible. Let us give a more explicit description of the introduction of extra D7-branes and fundamental flavors. D7-branes wrapped on holomorphic 4-cycles passing through the singularity can be added in the parent theory as described in the appendix of [65]. The D7-branes are naturally associated to the bi-fundamental edges in the dimer. Namely, for each bi-fundamental X_{ij} it is possible to introduce a D7-brane, whose D3-D7 open string sectors lead to flavors \tilde{Q}_i , Q_j in the representations $\overline{\Box}_i$, \Box_j , respectively, with a cubic superpotential coupling $\tilde{Q}_i X_{ij} Q_j$. In the orientifold theory, cancellation of tadpoles/anomalies may require the introduction of D7-branes associated to bi-fundamentals mapped to themselves under the orientifold action. In such situation, the gauge factors i, j are identified, the flavors \tilde{Q} are identified with the flavors Q, and the bi-fundamental X_{ij} projects down to a two-index tensor representation X. The superpotential is XQQ. It is important to point out that the addition of D7-branes may break some of the global symmetries of the parent theory preserved by the orientifold quotient.

3.2 Geometric action

In the previous subsection we provided tools to construct different orientifold quotients of a given system of D3-branes at singularities. These correspond to quotients $\omega \sigma (-1)^{F_L}$ with different geometric actions σ on the CY manifold. In this subsection we describe how to relate σ to the corresponding orientifold quotient which is given by the choice of signs in the dimer diagram.

Our strategy is to propose a set of rules for computing σ by looking at a series of examples of increasing complexity. As a corollary, we derive the sign rule in §3.4. The discussion shows a clear correlation between the sign rule and the condition on having supersymmetry.

In order to compute the action of the orientifold on the parent geometry, we describe the geometry as the moduli space of vacua for the parent theory. It is enough to consider the orientifold action on the set of mesonic generators of the moduli space. The action on other mesonic operators is then inferred by the way they are represented in a product form. For a systematic discussion of mesonic operators and dimer diagrams, see [35, 36, 37, 38]. Mesonic operators are transparent to the action on Chan-Paton (gauge) indices, since all fundamental indices are contracted with anti-fundamental indices. This implies that sign choices which differ by an overall flip of the Chan-Paton projection should correspond to the same orientifold action. As mentioned in §2.3 the orientifold quotient preserves the mesonic flavor symmetries. As a result this orientifold action usually corresponds at most to picking up a ± 1 sign. This is interpreted as the transformation of the corresponding coordinate in the geometry under the orientifold action.

We begin our discussion with the simplest example: The orientifolds of \mathbb{C}^3 .

3.2.1 On the orientifolds of \mathbb{C}^3

The gauge theory for \mathbb{C}^3 has $\mathcal{N} = 4$ supersymmetry. The mesonic operators, which correspond to the coordinates of the geometry are the adjoint fields⁶ PSfrag replacements

$$x = \Phi_1, \ y = \Phi_2, \ z = \Phi_3.$$
 (3.3)

The fundamental dimer cell and the fixed points under the involution are shown in Figure 2.

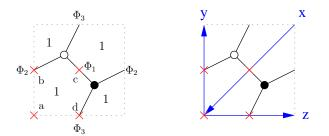


Figure 2: Left: The dimer of \mathbb{C}^3 and the four fixed points under the point reflection. Right: The three fundamental mesons (edges crossed by the blue lines) assocciated to coordinates of \mathbb{C}^3 .

As described in §3.1.1, the gauge group and three adjoints are mapped to themselves. The possible orientifold sign choices and the resulting spectra are summarized in the first three columns of Table 1, where signs for the four orientifold planes are ordered in a clockwise fashion (abcd). Henceforth this ordering convention will be used throughout the paper. The action on the mesons is given in the fourth column of Table 1. The fifth column denotes the number of supersymmetry of the theory at each row.

Sign choice	Gauge group	Matter	$\sigma(x,y,z)$	\mathcal{N}
(-+++)	Sp	3 🞞	(-x,-y,-z)	4
(+)	SO	3	(-x, -y, -z)	4
(-+)	Sp	$1 \square + 2$	(+x, -y, +z)	2
(+-++)	SO	$2 \Box + 1 \Box$	(+x, -y, +z)	2

Table 1: Some possible orientifolds of the \mathbb{C}^3 theory. Additional (but obviously isomorphic) examples are obtained by permuting the signs of the b, c, d orientifolds and the geometric actions on x, y, z, giving one of the gauge theories in this table.

As expected the mesons are mapped to themselves under the \mathbb{Z}_2 action but with possible signs. We propose the following rule to determine the sign of a meson under the orientifold action:

 $^{^{6}}$ We consider only single-trace operators, and the trace is implicit in the discussions.

<u>**Rule 1**</u>: A meson passing through two orientifold planes, picks up a sign equal to the product of the signs of these orientifold planes: It is even (odd) if the two orientifold planes have equal (opposite) sign.

This rule produces the geometric actions shown in the fourth column of Table 1. This agrees with the geometric actions of O3-planes (the $\mathcal{N} = 4$ theories) and the geometric actions of O7-planes ($\mathcal{N} = 2$ theories), which lead to the orientifold field theories with spectra given in the second and third column.

The holomorphic 3-form which is preferred by the D3-branes is given by

$$\Omega = dx \wedge dy \wedge dz. \tag{3.4}$$

Indeed the condition for unbroken supersymmetry in equation (2.2) is consistent with the geometric actions in Table 1. Furthermore, configurations with an even number of orientifold planes of equal sign would lead to geometric actions where two coordinates flip sign, hence leaving Ω invariant. Such orientifolds (which have either O9-planes or O5-planes) do not preserve any common supersymmetry with the D3-branes. Hence, as indicated above, we see a close relation between the sign rule and supersymmetry.

In fact Ω transforms as the meson xyz or the meson xzy, both are odd under the \mathbb{Z}_2 action. These mesons are special, since they are terms in the superpotential. Such mesons always exist in more general theories. It is a general fact that in order to have a supersymmetric orientifold, mesons in the superpotential must be odd under the orientifold action. Formally, this follows from the fact that W is a complex quantity which is determined by Ω in some string theory constructions.⁷ Furthermore, mesons in the superpotential can be written as the product of all the GLSM fields in the toric description [25]. This product transforms under the orientifold in the same way as the holomorphic 3-form, as one can check directly in many examples. This is because Ω can be expressed in the GLSM description as the contraction of the holomorphic n-form $\Omega_n = dp_1 \wedge \cdots \wedge dp_n$ with the (n-3) Killing vectors i_{K_a} generating the $(\mathbb{C}^*)^{n-3}$ holomorphic quotient symmetries

$$\Omega = i_{K_1} \cdots i_{K_{n-3}} \Omega_n. \tag{3.5}$$

We can promote these observations to a new rule:

<u>Rule 2</u> : A mesonic operator appearing as a superpotential term (surrounding a node in the parent dimer diagram) is odd under the orientifold action.

⁷ In the mirror viewpoint the coefficients of the superpotential are given by the integral of $e^{(J+iB)}$ over a disk worldsheet instanton. Mirror symmetry exchanges $e^{(J+iB)}$ and Ω and hence the connection between terms in W and the holomorphic form Ω .

More generally, a mesonic operator defined by a homologically trivial loop in the dimer diagram picks up a sign given by $(-1)^k$, where k is the number of nodes it encloses. Since the total number of nodes in the dimer is even, this sign is independent of the choice of the enclosed region.

PSfrag_replacements 3.2.2 Example: Orientifolds of the conifold

As the next example, let us consider the conifold singularity. The corresponding dimer diagram is illustrated in Figure 3.

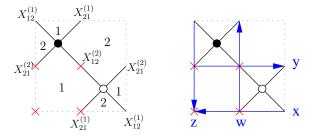


Figure 3: Left: The fundamental cell of Figure 1 for the conifold with fixed-points of the orientifold action. Right: The mesonic operators.

As for the \mathbb{C}^3 example, the number of superpotential terms is 2 and therefore, using the sign rule, for this configuration the total number of orientifold planes with equal sign is odd. Using the Higgs mechanism one can show that the sign rule for both these theories should be the same. This is discussed in §3.3. Some possible orientifolds are shown in Table 2. Other sign choices lead to isomorphic models related by a relabeling of fields and mesons and are not shown in the table.

Charges	Gauge group	Matter	$\sigma(x, y, z, w)$
(+-++)	U	$+$ \square $+2$ \square $+8$ \square	(+x, -y, -z, +w)
(-+)	U	$\Box + \Box + 2 \overline{\Box} + 8 \overline{\Box}$	(+x,-y,-z,+w)

Table 2: Two examples of orientifolds of the conifold theory. Other sign choices lead to isomorphic models related by permutations of x, y, z, w. We have added eight chiral multiplets in the fundamental or respectively anti-fundamental representation to make the theory anomaly free.

In both cases, a set of 8 (anti)fundamentals are added to cancel the chiral anomaly associated with the $\Box + \overline{\Box}$ ($\overline{\Box} + \Box$) combination. In a string theory construction with D3 branes on the conifold this follows from uncanceled contributions of the orientifold planes to tadpoles of RR fields localized at the singularity. They are cancelled by the introduction of additional D7-branes, which contribute additional fields from the D3-D7 sector. We come back to this point in the mirror perspective in §5.4.

We can write down the superpotential following the discussion in §3.1.2. Let us denote the different fields by $A, S, \overline{S}_1, \overline{S}_2, Q_i, i = 1...8$. Then the superpotential of the first model takes the form

$$W = S\bar{S}_1 A\bar{S}_2 - \bar{S}_1 Q_i Q_i. \tag{3.6}$$

where we have chosen to introduce the flavors by using the D7-brane naturally associated to S_1 (there exist other consistent choices). A similar superpotential exists for the second model.

In order to obtain the geometric action, let us consider the basic mesonic operators in the parent theory, given by

$$x = X_{12}^{(1)} X_{21}^{(1)}, \ y = X_{12}^{(2)} X_{21}^{(2)}, \ z = X_{12}^{(1)} X_{21}^{(2)}, \ w = X_{12}^{(2)} X_{21}^{(1)},$$
(3.7)

which in this case are in one-to-one correspondence with zigzag paths of the dimer and fulfill the usual relation xy = wz.

Using rule 1 we can infer the geometric actions on x, y, z, w, as shown in the last column of Table 2. The holomorphic 3-form can be locally written as

$$\Omega = \frac{dx \wedge dy \wedge dz}{z}.$$
(3.8)

Hence it is odd under the orientifold action, as expected from a supersymmetric orientifold quotient. One can show that this directly follows from the sign rule (global constraint on sign parity).

Orientifolds of the conifold can be studied using the T-dual HW setup, which involves D4-branes suspended between one NS and one NS'-brane. It is possible to orientifold this configuration by introducing O6-planes: one is on top of the NSbrane (leading to an $\mathcal{N} = 2$ subsector), namely two chiral multiplets in conjugate two-index representations (\square or \square depending on the O6-plane charge); the second is on top of the NS'-brane, which cuts it in two halves with opposite signs (leading to fields in $\square + \square$ or $\square + \square$). The latter configuration has been dubbed a 'fork' [47] due to its shape as a musical fork and was used in [52]. Cancellation of world-volume tadpoles on the NS' requires the introductions of eight half-D6 branes [53], which lead to additional flavors. Notice that any orientifold quotient of this configuration necessarily contains one (and only one) fork. The geometric action of the orientifold quotient in these models were determined in [52], using the partial resolution method.

Our construction in this section reproduces the orientifold field theories obtained from the HW dual and which contain a fork configuration. The appearance of just one fork follows from the global constraint on sign parity. The geometric action on mesons as in Table 2, obtained from the orientifold, is in agreement with the geometric action in the dual HW setup [52].

3.2.3 Example: $\mathbb{C}^2/\mathbb{Z}_2 \times \mathbb{C}$

Let us consider orientifolds of the $\mathbb{C}^2/\mathbb{Z}_2 \times \mathbb{C}$ orbifold. The dimer diagram with the orientifold planes and the basic mesons are shown in Figure 4. They satisfy the relation $xy = w^2$, with z free. There is also a meson u corresponding to a closed loop around a node, which is not explicitly shown since it is not basic. It can be expressed in terms of the others as u = zw.

This example illustrates an additional situation that we might encounter. Our frag replacement above allow to read the orientifold action on mesons that pass over orientifold planes and hence are mapped to themselves, such as x, y and z, or the meson

corresponding to a superpotential term u. In this example, there is a new type of meson w that is not mapped to itself but rather to another path that is labeled w''.

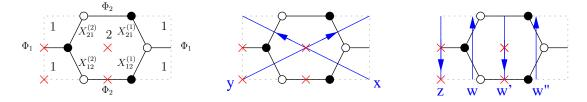


Figure 4: Left: $\mathbb{C}^2/\mathbb{Z}_2 \times \mathbb{C}$ dimer with fixed-points. Center and right: The mesonic operators. We show two equivalent representations w and w'' of the same meson, and an intermediate path w'.

The path w can be transformed into its image w'' using some number of F-term relations (in this case one). At some intermediate stage(s), labeled w' in this example, the path can go over two orientifold planes. This pair of orientifold planes can be in any of the combinations contemplated by rule 1. The total sign picked by w is the product of signs dictated by rule 1 for each pair of nodes that are transversed at intermediate steps, times one minus sign for each F-term equation used coming from rule 2. Another way of interpreting this procedure is that we can deform both w and w'' into w' by moving them to the right and left, respectively. Both paths become identical and the sign can be determined using rule 1. The combined displacements of w and w'' to an intermediate path can be viewed as the total displacement from w to w'', which involves one F-term equation. This reasoning applies to any other theory. We can summarize our conclusions as:

<u>**Rule 3**</u>: Consider a mesonic operator corresponding to a path which is not invariant under the orientifold action, but mapped to another path representing the same mesonic operator. The two paths define a strip⁸ enclosing 2k nodes, and orientifold planes, of charges $q_i = \pm 1$. Then, the sign picked up by the operator is $\prod_i q_i (-1)^k$.

 $^{^{8}}$ In fact, they define two stripes. Either of them can be used. In the next section we discuss how this freedom can be used to constrain sign parity.

Note that rule 3 is not an additional independent rule, but a combination of rules 1 and 2 in a practical form to deal with mesons that are not mapped to themselves.

The sign rule on orientifold charges implies in this case that there is an even number of orientifold planes with equal charge. Different orientifold models of this system are shown in Table 3. Other choices amount to overall sign flips, corresponding to overall flips of the Chan-Paton actions.

Charges	Gauge group	2-index tensors	$\sigma(x,y,w,z)$
(-+-+)	$Sp \times Sp$	$\square_1 + \square_2$	(+x,+y,+w,-z)
(-++-)	$Sp \times SO$	$\square_1 + \square_2$	(-x, -y, +w, -z)
()	$Sp \times Sp$	$\square_1 + \square_2$	(+x,+y,-w,+z)
(++)	$Sp \times SO$	$\square_1 + \square_2$	(-x, -y, -w, +z)

Table 3: Some possible orientifolds of the $\mathbb{C}^2/\mathbb{Z}_2 \times \mathbb{C}$ theory. Other choices amount to overall sign flips. The indices 1 and 2 refer to the adjoint fields of the parent theory. Only the two-index tensor representations in the matter sector are listed. There are 2 additional bi-fundamental fields.

It is straightforward to check that sign(u) = sign(z)sign(w) = -1 in all cases, in agreement with rule 2.

To write down the superpotential e.g. for the first model let us introduce the notation $S_1, S_2, X^{(1,2)}$ for the two symmetric fields and the two bi-fundamental fields, and note that the four terms in the parent theory are mapped to two in the orientifolded theory. We get

$$W = S_1 X^{(1)} X^{(2)} - S_2 X^{(2)} X^{(1)}.$$
(3.9)

Similar superpotentials can be written for the other three models. D3-branes at $\mathbb{C}^2/\mathbb{Z}_2 \times \mathbb{C}$ can be T-dualized to a Type IIA configuration with D4-branes suspended between two NS-branes. The introduction of orientifold planes in these configurations was described in [58], and the geometric actions in the Type IIB geometry have been constructed in [66, 59] using CFT techniques. Hence we can compare our results with these constructions.

In fact the four models in Table 3 correspond to orientifolds in these references, where in Type IIA language the different projections follow from the relative orientation of the O-planes and the two NS-branes. The four models correspond to: two O6-planes with positive charge, two O6-planes with opposite charges, two O6'-planes with opposite charges and two O6'-planes with positive charge, respectively. Also, the geometric actions in Table 3, obtained using our rules for orientifold action on mesons, agree with the ones previously derived using other methods [66, 59]. Note that in configurations with O6'-planes, the vector multiplet and the adjoint chiral multiplet for each group have opposite projections. This is nicely reproduced by the dimer, and is ultimately implied by the global constraint on orientifold signs.

Other orientifolds of $\mathbb{C}^2/\mathbb{Z}_2 \times \mathbb{C}$

We can consider other possible orientifolds of $\mathbb{C}^2/\mathbb{Z}_2 \times \mathbb{C}$ which are obtained by a <u>PSfrag replacements</u> embedding of the dimer diagram into the \mathbb{T}^2 . Figure 5 shows the dimer diagram with the orientifold planes and the basic mesons. Recall that we also have the meson u corresponding to a closed path around a node.



Figure 5: Left: $\mathbb{C}^2/\mathbb{Z}_2 \times \mathbb{C}$ dimer with fixed-points for a different orientifold action. Right: The mesonic operators.

Our rules above allow to read the orientifold action on mesons. We use rule 3 for z. Table 4 shows the spectrum and geometric action for some choices of signs.

Charges	Gauge group	2-index tensors	$\sigma(x,y,w,z)$
(++++)	U	$1 \operatorname{Adj.} + 2 \square + 2 \square$	(+x,+y,+w,-z)
(++)	U	$1 \operatorname{Adj.} + \Box + \Box + \Box + \Box$	(-x, -y, +w, -z)
(+-+-)	U	$1 \operatorname{Adj.} + \Box + \Box + \Box + \Box$	(+x,+y,-w,+z)
(++)	U	$1 \operatorname{Adj.} + 2 \left(\Box + \Box \Box \right) + 16 \Box$	(-x, -y, -w, +z)

Table 4: Some possible orientifolds of the $\mathbb{C}^2/\mathbb{Z}_2 \times \mathbb{C}$ theory.

Once again, we can immediately verify that sign(u) = sign(z)sign(w) = -1 in all cases. Other choices amount to overall flip of the signs, and thus produce the same geometric actions. As in the conifold example, we have added fundamental fields when necessary to cancel the chiral anomaly. This corresponds to the addition of non-compact D7-branes.

Once again, these models can be T-dualized to Hanany-Witten Type IIA setups. In this case, the NS-branes are on top of O6-planes. These theories have been studied from that perspective in [66, 59, 52] and correspond to having two O6-planes with positive charge, two O6-planes with opposite charges, two forks and two oppositely oriented forks, respectively.

The superpotential for the first model can be written as follows: Denote the fields in the adjoint and two-index tensors and conjugates as Φ , $S_{1,2}$, $\bar{S}_{1,2}$. Then we have

$$W = \Phi S_1 \bar{S}_1 - \Phi S_2 \bar{S}_2, \tag{3.10}$$

with similar terms for the other model that has no fork. The superpotential for models with extra fundamental flavors can be calculated as described in §3.1.2, giving contributions of the form

$$W = \bar{S}_1 Q_i Q_i + \bar{S}_2 Q_i' Q_i', \tag{3.11}$$

where we have chosen to introduce the flavors by using 8 D7-branes associated to \bar{S}_1 and 8 to \bar{S}_2 . Other consistent choices are possible, whose superpotentials are obtained similarly.

3.3 The global sign rule and Higgsing

It is illustrative to consider how the above construction of orientifold theories interplays with the Higgs mechanism. We argue below that using the Higgs mechanism one can fix the global constraint on the number of orientifold planes of equal sign in arbitrary dimer diagrams. Another simpler derivation for the prescription is described in §3.4.

Higgsing in the parent theory corresponds to removal of edges associated with the fields acquiring vevs in the dimer diagram [18]. In the presence of orientifold quotients, removal of an edge should be accompanied by the removal of its orientifold image, since both correspond to a single field in the orientifold theory. There are two important points to consider in this procedure:

- If the removed edge sits on top of an orientifold plane, the orientifold plane preserves its sign, and ends up on top of a face of the dimer, see Figure 6a. This is consistent with the orientifold rules in §3.1 since a U(N) gauge factor breaks down to an SO(N) by Higgsing with a chiral multiplet in the □ representation, and to Sp(N/2) with a field in the □ representation.
- After the edge removal, one may get bi-valent nodes involving an edge on top of an orientifold plane as shown in Figure 6b. Bi-valent nodes represent quadratic terms (i.e. mass terms) in the superpotential. Given the Z₂ symmetry of the parent theory, the bi-valent nodes come in pairs. Integrating out the massive fields corresponds to collapsing the bi-valent nodes [18] but the orientifold plane flips sign. This is consistent with the field theory result, since the edges not on top of the orientifold plane correspond to □ + □ , and only one of these combinations becomes massive with the two-index tensor on top of the orientifold plane.

An example of the first point appears in Higgsing the orientifolds of the conifold to orientifolds of \mathbb{C}^3 . An example of the second point appears in Higgsing the orientifolds of $\mathbb{C}^3/(\mathbb{Z}_2 \times \mathbb{Z}_2)$ to orientifolds of the SPP theory.⁹

 $^{^{9}}$ For the field theory discussion we refer to [52].

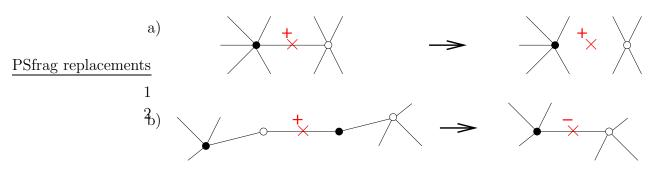


Figure 6: a) Behavior of orientifold plane (red cross) upon removal of edges. b) Behavior of orientifold plane upon integrating out matter.

The above rules allow to fix the global constraint on the number of orientifold planes of equal sign in arbitrary dimer diagrams by Higgsing them down to a known dimer diagram. Some examples are discussed in following sections.

3.4 The global constraint for the fixed point signs revisited

In all the models considered in the previous sections, we are able to determine which parity of the fixed point signs leads to supersymmetric orientifolds. This is consistent with (un)Higgsing to known theories. It is in principle possible, although generally much more involved, to use one of these approaches for a generic toric singularity.

The transformation rules of mesonic operators under the orientifold action, derived in the previous section, offer a simpler method for fixing the signs. For an arbitrary dimer, the parity of orientifold plane signs can be determined by requiring consistency among the sign assignments that follow from the three rules.

With a reasoning similar to the one used to arrive at rule 3, we can derive a compact principle fixing the sign parity. Take any mesonic operator and move it once around the torus until it comes back to itself. It picks up a sign given by

$$(-1)^{SP}(-1)^{\#F} = (-1)^{SP}(-1)^{N_W/2},$$
(3.12)

where SP denotes the overall sign parity and F the number of F-term relations required to move the path once around the torus. In detail, when moving around the torus, the path representing the meson passes over all the orientifold planes and pick their signs. This gives rise to the $(-1)^{SP}$ factor in (3.12). The $(-1)^{\#F}$ factor comes from the F-term relations required to move the path around the torus and return to its original position. All the N_W superpotential terms are used in this process. Since every field in the quiver is present in exactly two superpotential terms, we take care of all of them by using the F-term equations for $N_W/2$ fields. Since the meson should not pick up a sign in this process, (3.12) has to be equal to one. Hence, we conclude that the sign parity is equal to the parity of $N_W/2$. This is precisely the sign rule announced in §3.1.

3.5 Further examples

3.5.1 Orientifolds of $\mathbb{C}^3/\mathbb{Z}_3$

Let us consider $\mathbb{C}^3/\mathbb{Z}_3$ which can be also seen as the orbifold point of $\mathcal{O}_{\mathbb{P}^2}(-3)$, i.e. the complex cone over dP_0 . The dimer and the fixed-points under the point-reflection involution as well as the mesonic operators corresponding to the coordinates of the geometry are depicted in Figure 7. Under the involution one gauge group stays fixed

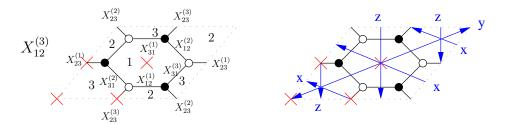


Figure 7: Left: The dimer of the orbifold $\mathbb{C}^3/\mathbb{Z}_3$ with fixed-points. Right: The mesonic operators.

while two are identified. Three bi-fundamentals are mapped to themselves while the remaining ones are identified. The holomorphic 3-form survives from the parent \mathbb{C}^3 theory. The mesonic operators show identical behavior as in \mathbb{C}^3 , i.e. they have only one common fixed-point. Hence, the same considerations apply, i.e. only an odd sign parity leads to an $\mathcal{N} = 1$ supersymmetric theory. Some possible sign choices and the resulting theories are listed in Table 5. The orientifolds of the first and second

Charges	Gauge group	Matter
(++-+)	$Sp \times U$	$3 \square_2 + 3 (\square, \square)$
(+-)	$SO \times U$	$3 \square_2 + 3 (\square, \square)$
(+)	$Sp \times U$	$1 \square_2 + 2 \square_2 + 3 (\square, \square)$
(-+++)	$SO \times U$	$2 \square _2 + 1 \square _2 + 3 (\square, \square)$

Table 5: Some possible $\mathcal{N} = 1$ orientifolds of $\mathbb{C}^3/\mathbb{Z}_3$.

model of Table 5 are closely related to the orientifold projection introduced in [41], see e.g. [67, 68, 13, 69] for its construction using D3-branes.

All the spectra shown in Table 5 are anomalous unless the ranks of the gauge groups are restricted or additional (anti)fundamental matter is added. It is instructive to discuss this example in more detail, since similar considerations apply to the rest of the models in the paper. Contrary to what happens for the models we have discussed so far, there is more than one way to render them consistent. For example, for the first model in Table 5 with gauge group $Sp(n_1) \times U(n_2)$, the most general anomaly-free spectrum reads

$$3 \Box_2 + 3 (\Box, \Box) + 3 (4 - n_1 + n_2) \Box, \qquad (3.13)$$

where a negative number of \Box is understood as a positive number of \Box . All these choices translate to branes wrapping compact or non-compact cycles. It would be interesting to reproduce this constraint along the lines of [63].

3.5.2 Orientifolds of the Conifold/ \mathbb{Z}_N

In this section we consider orientifolds of certain orbifolds of the conifold, introduced in [54], and corresponding to L^{aaa} geometries with a = N. The tools should be familiar by now, so our discussion is sketchy.

Let us start with the \mathbb{Z}_2 orbifold of the conifold obtained by the following geometric action:

$$x \to x, \ y \to y, \ z \to -z, \ w \to -w.$$
 (3.14)

This orbifold has been discussed in detail in [93]. The holomorphic 3-form Ω of the conifold is invariant under this orbifold action as can be inferred from (3.8). The dimer and the mesonic operators are drawn in Figure 8. The basic structure of

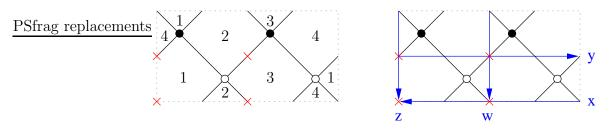


Figure 8: Left: Dimer of the conifold/ \mathbb{Z}_2 . Right: The mesonic operators.

mesonic operators and their relation with the orientifold points is similar to that of the conifold. The sign parity of the model is positive, though. Hence the number of negative orientifold planes is even.

The structure of the possible orientifold models is as follows. The resulting gauge group is $U(N_1) \times U(N_2)$ and there are two antisymmetric and two symmetric representations (two among the four are conjugated). The chiral combinations require additional flavors, as in fork configurations. This can be obtained upon introduction of extra non-compact branes in the system. The models can be described using a Tdual HW setup with two NS and two NS'-branes. The non-chiral models correspond to HW models with e.g. the NS-branes on top of O6-planes (of different possible signs) and the NS'-branes mapped to each other by the orientifold action. The chiral models correspond to HW models with the NS'-branes on top of O6-planes. These O6 planes are split in halves, and lead to a chiral matter content as in a fork configuration. The NS-branes are mapped to each other. It is easy to generalize this to any \mathbb{Z}_N orbifold of the conifold. The dimers for odd as well as for even N are given in Figure 9. Some basic possible orientifolded

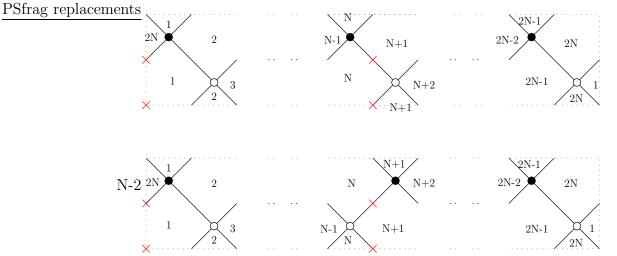


Figure 9: Top: Dimer of the conifold/ \mathbb{Z}_N for odd N. Bottom: For even N.

theories are given in Table 6. For all these models we have N factors of gauge group $U(N_i)$ with i = 1...N and bi-fundamentals $\sum_{i=1}^{N-1} (\Box_i, \overline{\Box}_{i+1}) + (\overline{\Box}_i, \Box_{i+1})$. The remaining matters are specified in Table 6. The different geometric actions are straightforwardly obtained from our rules.

Charges	G. g.	Matter
	$\prod_{i=1}^{N} U(N_i)$	$\square_1 + \square_1 + \square_N + \square_N + 8 \square_N$
(+)	$\prod_{i=1}^{N} U(N_i)$	$\Box \Box_1 + \overline{\Box}_1 + \Box_N + \overline{\Box}_N + 8 \overline{\Box}_1$
(++++)	$\prod_{i=1}^{N} U(N_i)$	$\Box \Box_1 + \Box \Box_1 + \Box \Box_N + \Box \Box_N$
(+-+-)	$\prod_{i=1}^{N} U(N_i)$	$\Box \Box_1 + \Box_1 + \Box \Box_N + \Box_N + 8 \Box_1 + 8 \Box_N$

Table 6: Basic $\mathcal{N} = 1$ orientifolds of the conifold/ \mathbb{Z}_N . The first two rows correspond to orbifolds with odd N, while the last two rows correspond to orbifolds with even N.

3.5.3 Orientifolds of SPP

As another example, consider the real cone over the first member of the L^{aba} family, $L^{1,2,1}$. This is also known as the complex cone over the suspended pinch point, for short SPP. The dimer and the mesonic operators corresponding to the coordinates of the geometry are shown in Figure 10.

Using the rules one can easily extract the spectra and action on coordinates for various sign choices as listed in Table 7. In addition to the fields listed, all the models contain a $(\Box_1, \overline{\Box}_2) + (\Box_1, \Box_2)$ pair. The last two models also require the addition of antifundamentals to cancel gauge anomalies.

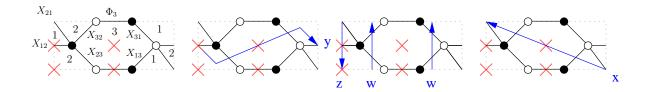


Figure 10: Dimer of SPP and the mesonic operators.

Charges	Gauge group	Matter	$\sigma(x,y,z,w)$
(++++)	$SO \times U$	$\square_1 + \square_2 + \square_2$	(+x,+y,+z,-w)
()	$Sp \times U$	$\square_1 + \square_2 + \square_2$	(+x,+y,+z,-w)
(++)	$SO \times U$	$\square_1 + \square_2 + \square_2$	(-x, -y, +z, -w)
(++)	$Sp \times U$	$\square_1 + \square_2 + \square_2$	(-x, -y, +z, -w)
(+-+-)	$SO \times U$	$\begin{array}{c} 1 + \square 2 + \boxed{1} 2 + 8 \boxed{1} 2 \end{array}$	(+x, -y, -z, +w)
(-+-+)	$Sp \times U$	$\square_1 + \square_2 + \boxed{\square}_2 + 8 \boxed{\square}_2$	(+x,-y,-z,+w)

Table 7: Some possible orientifolds of the SPP.

Hence, we easily recover the orientifolds derived via field-theory techniques in [52].

It is straightforward to use our rules to systematically construct orientifolds of general L^{aba} theories. Some technical details of these theories can be found in Appendix C. Since the basic ingredients have already been discussed, we refrain from a detailed classification and instead proceed to the construction of new examples.

3.5.4 Orientifolds of $L^{1,5,2}$

Finally, in order to illustrate the power of our methods, we close this section with an example that was not amenable to the techniques previously available in the literature. Figure 11 shows the dimer diagram for $L^{1,5,2}$ [20].

PSfrag replacements

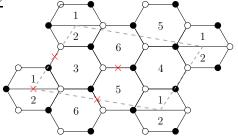


Figure 11: Dimer diagram for $L^{1,5,2}$.

The parent theory has 10 superpotential terms. Hence, the sign rule determines that the sign parity must be odd. The resulting gauge group is $U(n_1) \times U(n_3) \times U(n_5)$, with matter content

 $(\Box_1, \overline{\Box}_3) + (\overline{\Box}_1, \overline{\Box}_3) + (\Box_1, \overline{\Box}_5) + 2(\Box_3, \Box_5) + (\overline{\Box}_3, \Box_5) + \bar{R}_1 + S_3 + \bar{T}_5 + \bar{V}_5.$ (3.15)

 \bar{R}_1 , S_3 , \bar{T}_5 and \bar{V}_5 are two-index tensor representations determined by the signs of the orientifold planes.

Charges	2-index tensors
(+++-)	$\square_1 + \square_3 + \square_5 + \square_5$
(++-+)	$\boxed{\Box}_1 + \boxed{\Box}_3 + \boxed{\Box}_5 + \boxed{B}_5$
(+-++)	$\boxed{\Box}_1 + \boxed{\Box}_3 + 2 \boxed{\Box}_5$
(-+++)	$\square_1 + \square_3 + 2 \square_5$

Table 8: Two-index representations for some possible orientifolds of the $L^{1,5,2}$ theory. Other choices amount to overall sign flips.

As in previous examples, gauge anomalies are canceled by constraining the ranks of gauge groups and adding (anti)fundamental fields.

4. Orientifolds from dimers with fixed lines

After discussing in detail the large class of involutions preserving the mesonic $U(1)^2$ flavor symmetries, in this section we consider a different type of involution preserving a linear combination of them. As pointed in §2.3, they are described in the dimer diagram as symmetries which leave fixed lines.

4.1 Generalities

Orientifolds with fixed lines are obtained for dimer diagrams which are invariant under a line reflection.¹⁰ Symmetries with fixed lines exist for dimer diagrams with unit cell of two possible kinds, as shown in Figure 12. As in Figure 12a, the unit cell can be a 'rectangle', in which case it has two independent orientifold lines. Or as in Figure 12b it can be a 'rhombus', in which case there is a single orientifold line.¹¹ Using the interpretation of the dimer diagram as a brane tiling of NS-branes with suspended D5-branes [18, 20], such orientifold lines are physical orientifold planes.

 $^{^{10}\}mathrm{An}$ additional constraint is that the symmetry should map black to black nodes and white to white nodes.

¹¹In the orientifold literature it is well known that tori with line symmetries exist only for two possible complex structures (rectangular and rhombus). This issue has been discussed in detail e.g. in [70, 71]. It corresponds to the fact that in Type I the orientifold flips the B-field so only two choices are left: B = 0 and B = 1/2 (dual to rectangular and rhombus unit cell, respectively)

Hence, for the case in Figure 12a we can consider independent sign choices (charges) for the two orientifold lines. The structure of the unit cell depends only on the dimer diagram under consideration.



Figure 12: The two possible unit cell geometries for orientifolds with fixed lines: rectangle and rhombus.

For each choice of orientifold signs, the rules to read out the spectrum are similar to the case of fixed points, see §3.1. Our description here is thus more sketchy.

- Faces mapped to themselves by the orientifold action have their gauge factors projected down to SO or Sp for positive or negative orientifold line charge, respectively. Faces paired up by the orientifold action are identified, and give rise to a single unitary gauge factor.
- Edges mapped to themselves correspond to chiral multiplets in the two-index symmetric or antisymmetric tensor representations for positive or negative orientifold line charge, respectively. Edges paired up by the orientifold action are identified, and give rise to a single bi-fundamental field.
- Nodes mapped to themselves give rise to interaction terms in the superpotential.

4.2 Few examples and the geometric action

In this section we consider several examples of orientifold with fixed lines. We also describe the geometric action on mesons, which can be obtained using rules similar to those of fixed point orientifolds.

4.2.1 Line orientifolds of \mathbb{C}^3

As a little warmup, let us come back to \mathbb{C}^3 . But this time, let us consider the line-reflection symmetry as depicted in Figure 13.

Clearly, The orientifold line passes through the face and depending on the sign of the single O-plane, we obtain a SO/Sp gauge theory. One of the fields is mapped to itself and projects down to the adjoint of the SO/Sp gauge group, which is denoted

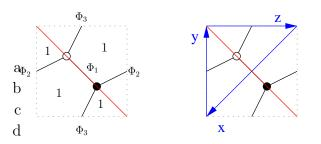


Figure 13: Left: The dimer of \mathbb{C}^3 with line reflection. Right: The three fundamental mesons.

by Φ . The other two fields are exchanged and lead to one two-index symmetric and one antisymmetric representation, denoted by S, A respectively.

The superpotential can be obtained from the parent theory by simply replacing the original fields by the components surviving the projection:

$$W = \Phi A S - \Phi S A. \tag{4.1}$$

The superpotential in coming examples can be found similarly.

Concerning the geometric action, we anticipate that the line reflection exchanges the mesons y and z and keeps the meson x fixed:

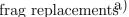
$$y \leftrightarrow z, \ x \to x.$$
 (4.2)

This agrees with the fact that the model corresponds to the introduction of an O7plane in a system of D3-branes in flat space. The sign transformation of the mesons will be more systematically discussed in §4.2.4.

4.2.2 $\mathbb{C}^2/\mathbb{Z}_N \times \mathbb{C}$, even N

Let us consider the example of $\mathbb{C}^2/\mathbb{Z}_N \times \mathbb{C}$, distinguishing the even and odd N cases. The geometry has a T-dual realization as a HW setup with N parallel NS5-branes. Since these models are orbifolds, we can also construct the orientifolds we are to discuss using CFT techniques. Both descriptions can be found in [72, 73]. Thus, the models provide a good starting point to derive the rules for the construction of the orientifolds in terms of dimer diagrams with fixed lines.

Consider the even N case, for example $\mathbb{C}^2/\mathbb{Z}_4 \times \mathbb{C}$ shown in Figure 14a. The unit cell has a geometry such that the two orientifold lines are independent, so their signs can be chosen independently. This leads to the four possible orientifold models whose gauge group and two-index tensor structure is given in Table 9. Here and in the following examples we take as convention that we label the fixed lines from bottom to top, i.e. (+-) means that the lower fixed line has positive charge while the upper line has negative charge. Note that all models presented in Table 9 possess



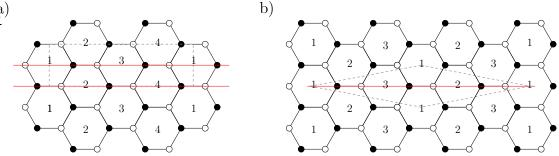


Figure 14: Prototypical examples of orientifolds of the dimer of $\mathbb{C}^2/\mathbb{Z}_n \times \mathbb{C}$ with orientifold fixed lines. Figure a) illustrates the even n = 4 case, while the odd n = 3 case is illustrated in Figure b). They correspond to rectangular and rhombus unit cells, respectively.

in addition four bi-fundamentals:

$$(\Box_1, \Box_2) + (\Box_2, \Box_3) + (\Box_3, \Box_4) + (\Box_4, \Box_1).$$
 (4.3)

Denoting the two-index tensors T_i , and the bi-fundamentals $X_{i,i+1}$, the superpotential for the different models has the structure

$$W = T_i X_{i,i+1} X_{i,i+1} - T_{i+1} X_{i,i+1} X_{i,i+1}.$$
(4.4)

Charges	Gauge group	2-index tensors
(+-)	$Sp \times SO \times Sp \times SO$	$\square_1 + \square_2 + \square_3 + \square_4$
(-+)	$SO \times Sp \times SO \times Sp$	$1 + \square_2 + 1_3 + \square_4$
(++)	$SO \times SO \times SO \times SO$	$\square_1 + \square_2 + \square_3 + \square_4$
()	$Sp \times Sp \times Sp \times Sp$	$\begin{array}{c} \hline \\ 1 \end{array} + \begin{array}{c} \hline \\ 2 \end{array} + \begin{array}{c} \hline \\ 3 \end{array} + \begin{array}{c} \hline \\ 4 \end{array}$

Table 9: The fixed line orientifolds of $\mathbb{C}^2/\mathbb{Z}_4 \times \mathbb{C}$.

For instance, the model presented in the first row of Table 9 has $\mathcal{N} = 2$ supersymmetry and reproduces the HW T-dual with an O4-plane. Notice the interesting feature that the alternating structure of projections on the gauge factors and twoindex tensors, which in the HW is reproduced by an alternating charge of the O4 [74], here comes about simply from the fact that different faces feel different orientifold planes (and similarly for edges).

Clearly, a similar model with completely opposite projections is obtained by considering the lower orientifold line to be negative and the upper to be positive, as given in the second row of Table 9.

Let us use the parameterization $xy = w^N$ for $\mathbb{C}^2/\mathbb{Z}_N$, and a coordinate z for the additional \mathbb{C} . Regarding the coordinates as mesons, we have an exchange of x and

y. The meson z crosses two orientifolds of opposite signs, suggesting it is odd, the same holds for w.

Let us consider the case of both orientifold lines with positive sign. The corresponding models can be found in the third and fourth row of Table 9.

The theory has $\mathcal{N} = 1$ supersymmetry and reproduces the HW T-dual with an O8-plane, described in [73]. One can also infer that the geometric action exchanges the mesons x and y while the meson z crosses two orientifolds of same sign, suggesting it is even, similar for w.

4.2.3 $\mathbb{C}^2/\mathbb{Z}_N \times \mathbb{C}$, odd N

Let us consider the odd N case, for instance the case $\mathbb{C}^2/\mathbb{Z}_3 \times \mathbb{C}$ shown in Figure 14b. The unit cell has a geometry such that there is only one orientifold line. Notice that this automatically forbids the analogs of the $\mathcal{N} = 2$ orientifolds described above for the even N case. This is in complete agreement with the impossibility to introduce O4-planes in HW configurations with an odd number of NS-branes.

The two possible models are given in Table 10, where we show the gauge group and two-index tensor structure. There we use the notation (++), (--) for positive and negative orientifold lines (to keep the analogy with the previous case).

Charges	Gauge group	2-index tensors
(++)	$SO \times SO \times SO$	$\Box _{1}+\Box _{2}+\Box _{3}$
()	$Sp \times Sp \times Sp$	$\begin{array}{c} \hline \\ 1 \\ 1 \\ 1 \\ 1 \\ 1 \\ 1 \\ 1 \\ 1 \\ 1 \\$

Table 10: The fixed line orientifolds of $\mathbb{C}^2/\mathbb{Z}_3 \times \mathbb{C}$.

In addition, both models possess three bi-fundamentals

$$(\square_1, \square_2) + (\square_2, \square_3) + (\square_3, \square_1).$$

$$(4.5)$$

The structure of the superpotential is as in (4.4)

The models correspond to $\mathcal{N} = 1$ theories, in agreement with the T-dual HW setup with O8-planes described in [73]. Notice that in these HW models the O8-plane does not have any alternating structure, so they really exist for odd N as well.

4.2.4 The geometric action

As for fixed point orientifolds, the simplest way to specify the geometric action of the orientifold quotient is by providing rules for the action on the gauge invariant mesonic operators. These can be easily obtained from simple examples (for which the geometric action is known via other techniques) and extended to general validity. We simply state them as follows <u>**Rule 1**</u>: A meson mapped to itself under the orientifold action picks a sign $(-1)^k$ where k is the intersection number (counted with orientation) with negative orientifold lines.

<u>**Rule 2**</u>: Two mesons mapped to each other under the orientifold action are related without any relative sign.

A simple consequence of these rules is that mesons corresponding to superpotential terms associated to nodes on top of orientifold lines are even under the orientifold action. This does not contradict the fact that the complete superpotential is odd (cf. footnote 7), since in general different terms in the superpotential are swapped under the orientifold action.¹²

For instance, consider \mathbb{C}^3 with the orientifold action $y \leftrightarrow z, x \to x$ as discussed in §4.2.1. The operators $t_1 = tr(\Phi_1 \Phi_2 \Phi_3)$ and $t_2 = tr(\Phi_2 \Phi_1 \Phi_3)$ are exchanged, so the meson (modulo F-terms) $t \equiv t_1 \equiv t_2$ is even. Still, the complete superpotential $W = t_1 - t_2$ is odd.

It is straightforward to apply the above rules to obtain the geometric action for the orientifolds constructed in the previous subsections. Let us use the parameterization, familiar from previous sections, $xy = w^N$ for $\mathbb{C}^2/\mathbb{Z}_N$, and a coordinate z for the additional \mathbb{C} . Regarding the coordinates as mesons, we have an exchange of x and y. The meson z is mapped to itself and crosses two orientifold lines. Finally, the same holds for w. From the above rules we obtain the action

$$x \leftrightarrow y, \ z \to \varepsilon z, \ w \to \varepsilon w.$$
 (4.6)

With $\varepsilon = -1$ for the models with one positive and one negative orientifold line (and $\varepsilon = +1$ for the other examples). This precisely agrees with the geometric actions proposed in [72] for the T-dual of the HW with O4-planes, and in [73] for the T-dual of the HW with O8-plane. Notice that in all cases, the meson associated to the superpotential terms (which can be regarded as xw) is even.

We hope that this examples suffice to illustrate the rules to construct orientifolds of dimers with fixed lines. In the next section we apply these rules to construct further families of examples.

4.3 Further examples

4.3.1 General L^{aba} theories

It is straightforward to construct orientifolds with fixed lines for the entire L^{aba} family. In this section we illustrate it with a few examples.

¹²The explanation in the mirror picture is as follows: These involutions switch the orientation of paths bounding the faces in the dimer. Hence, the corresponding 1-cycles in the mirror Riemannian surface do so. Thus, the superpotential terms are mapped to themselves, but an additional sign flip comes in due to the orientation change (for illustration compare Figures 23 and 26).

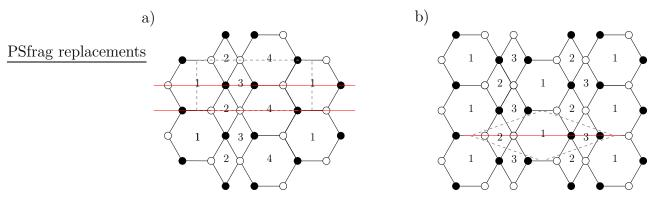


Figure 15: Orientifold of the dimer of two L^{aba} theories, corresponding to rectangular and rhombus unit cells, respectively. Left: L^{131} , Right: L^{121} .

Consider for instance the dimer shown in Figure 15a, corresponding to the L^{131} geometry. There are two independent orientifold lines, whose signs can be chosen independently. The gauge group and spectrum for the different choices are easily obtained using our rules.

This geometry is T-dual to a HW setup with 3 NS-branes and 1 NS'-brane. The orientifold models we have described have not been discussed in the literature, but it is possible to use this T-dual picture to double-check our results. Indeed it is easy to show (and we skip its discussion) that models with opposite signs for the orientifold lines correspond to HW setups with an O4-plane, while choices with equal signs correspond to HW setups with an O8-plane. There is full agreement between the gauge group and matter spectra obtained using both constructions.

Consider now the model in Figure 15b, corresponding to the $L^{1,2,1}$ geometry, namely the SPP theory. There is only one independent orientifold line, so there is only one sign to choose. Again, these are new models, which have not been previously discussed in the literature. Since the SPP geometry is T-dual to a HW setup with 2 NS-branes and 1 NS'-brane, one can use the T-dual picture to verify our results. Indeed the models obtained agree with the introduction of an O8-plane in the Tdual HW setup. Note also that the impossibility to introduce an O4-plane in the HW setup (due to the odd number of NS5-branes), agrees nicely with the geometry of the unit cell, which does not allow for other orientifold models.

The generalization to the general L^{aba} theory is clear. In particular, one can exploit the T-duality with a HW setup with a NS'-branes and b NS-branes along the circle direction to check results. The construction of the dimer goes as follows. One goes along the circle of the HW picture, and for each interval between two parallel branes one introduces a column of hexagons in the dimer, and for each interval between two rotated branes one introduces a column of rhombi. The complete picture is consistent, and admits the fixed line orientifolds we have discussed. For a + b even,

the corresponding dimer has a unit cell leading to two independent orientifold lines. The four possible choices of sign reproduce the different orientifolds, which are T-dual of models with O4-planes and O8-planes. For a + b odd, there is only one orientifold line. The two possible choices of sign reproduce the different orientifolds, which are T-dual to HW models with an O8-plane.

4.3.2 Orbifolds of the conifold

As a further set of examples, we would like to consider certain orbifolds of the conifold, introduced in [54] (also known as generalized conifolds [75]). They are also known as L^{aaa} theories, hence some of their orientifolds fall in the above description. However given some additional symmetries of the dimer in this case, there are some new orientifold examples. To be more specific, in Figure 16 we show the possible orientifolds of the dimer diagram for the particular case of the \mathbb{Z}_2 orbifold of the conifold, which is illustrative enough for our purposes. PSfrag replacements

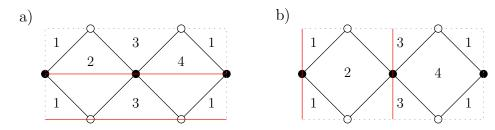


Figure 16: Orientifolds with fixed lines for the dimer diagram of the \mathbb{Z}_2 orbifold of the conifold.

Let us consider the configuration in Figure 16a. Its discussion fits in the general framework of the L^{aba} theories mentioned above, so we simply sketch their description. The unit cell is such that there are two independent orientifold lines. The different choices lead, using our construction, to orientifold models in nice agreement with possible orientifold in the T-dual HW setups with two NS-branes and two NS'-branes. Specifically, dimer diagrams with orientifold lines of different sign give models which are T-dual to the introduction of an O4-plane in the HW dual. Also, dimer diagrams with orientifolds lines of the same sign yield models T-dual to HW setups with an O8-plane.

The gauge theory has a structure $G_1 \times H_2 \times G_3 \times H_4$, with G, H being orthogonal or symplectic depending on the sign of the orientifold line passing though the corresponding face. The matter content is given by chiral bi-fundamentals $X_{i,i+1}$ in the (\Box_i, \Box_{i+1}) , and the superpotential is

$$W = X_{12}^2 X_{23}^2 - X_{23}^2 X_{34}^2 + X_{34}^2 X_{41}^2 - X_{41}^2 X_{12}^2.$$
(4.7)

Describing the geometry as $xy = z^n w^n$, with the basic mesons defined as in Figure 8, the geometric actions correspond to

$$x \leftrightarrow y, \ z \to \varepsilon z, \ w \to \varepsilon w,$$
 (4.8)

with here and later on ε is given by the product of orientifold line signs (negative for opposite signs, positive for equal sign).

Consider now the configuration in Figure 16b. Again there are two independent orientifold lines, whose signs can be chosen independently. The structure of the orientifold theory on \mathbb{Z}_N orbifold of the conifold is as follows. The gauge group reads

$$G_1 \times U(n_2) \times \ldots \times U(n_N) \times G_{N+1},$$

$$(4.9)$$

with G_i given by SO/Sp for $O^{+/-}$ respectively.

For the N = 2 case in the figure, we have $G_1 \times U(n_2) \times G_3$, and the matter content is given by

$$(\Box_1, \Box_2) + (\Box_1, \Box_2) + (\Box_2, \Box_3) + (\Box_2, \Box_3),$$
 (4.10)

with superpotential

$$W = X_{12}^2 X_{21}^2 - X_{12} X_{23} X_{32} X_{21} + X_{23}^2 X_{32}^2.$$
(4.11)

Using our techniques, the geometric action of the orientifold can be obtained as

$$z \leftrightarrow w, \ x \to \varepsilon x, \ y \to \varepsilon y.$$
 (4.12)

The above orientifold corresponds under T-duality to a HW model with O6planes away from the NS- and NS'-branes, and mapping them to each other (thus the orientifold planes are at 45 degrees with the NS-branes in the 48 and 59 directions). This orientifold has been briefly considered in [52].

Notice that for the particular case of the conifold the two orientifolds described above (with horizontal or vertical fixed lines) are isomorphic (up to a relabeling of coordinates). This is related to the enhanced global symmetries of the conifold, which lead to a very symmetric dimer diagram.

Thus we have two possible HW T-dual interpretations for the orientifold of xy = zw by the orientifold $\omega\sigma(-1)^{F_L}$, with σ acting as

$$x \leftrightarrow y, \ z \to \varepsilon z, \ w \to \varepsilon w.$$
 (4.13)

This is in fact correct, as one can see as follows: One can regard the conifold as a \mathbb{C}^* , parameterized by x, y, fibered over z, w and degenerating at z = 0 an w = 0. T-dualizing along the circle in this \mathbb{C}^* (namely the orbit of $x \to e^{i\theta}x, y \to e^{-i\theta}y$) gives one NS along z and one NS' along w. In this T-dual picture the orientifold action reproduces an O4-plane for $\varepsilon = -1$ and an O8-plane for $\varepsilon = +1$. On the other hand, one can regard the same equation as describing a \mathbb{C}^* fiber parameterized by z, wfibered over x, y. T-dualizing along the circle in this fibration, one gets one NS along x and one NS' along y. In this T-dual, the orientifold action introduces and O6plane at 45 degrees with the NS- and NS'-branes. Hence the two HW configurations are correct T-dual descriptions of the orientifold model. It is amusing that the dimer representation is clever enough to realize this and make manifest that the two orientifolds are actually the same!

5. The mirror perspective

The physical realization of the dimer diagram has been shown to be quite manifest upon use of mirror symmetry [22]. The different gauge factors arise from D6-branes wrapped on 3-cycles in the mirror geometry, with the bi-fundamental multiplets arising from their intersection and the superpotential couplings arising from open string disk worldsheet instantons. The dimer diagram is moreover recovered from the mirror geometry by a certain projection on a two-torus.

We may therefore expect that there is a natural interpretation of the orientifold action in the mirror geometry, and that some aspects of the previous discussion receive a new light from this viewpoint. In this section we provide a description of orientifolding in the mirror geometries, and its interplay with our previous dimer diagram description. Although we do not achieve a systematic understanding of all aspects of orientifolding, we recover many interesting results.

5.1 Review of the mirror picture

The mirror configuration

Under local mirror symmetry, a system of D3-branes located at the singular point of a non-compact toric Calabi-Yau 3-fold \mathcal{M} are mapped to a set of D6-branes wrapping supersymmetric 3-cycles in the mirror Calabi-Yau $\widetilde{\mathcal{M}}$ [76, 77]. The mirror manifold $\widetilde{\mathcal{M}}$ can be seen as a double fibration over the complex plane [78, 79]:

$$z = uv,$$

$$z = P(x_1, x_2),$$

where $x_1, x_2 \in \mathbb{C}^{\times}$, $u, v, z \in \mathbb{C}$ and $P(x_1, x_2)$ is the Newton polynomial of the toric diagram of the singularity. Note that one can read off P directly from the corresponding toric diagram [82, 76]. More specifically, for a singularity whose toric diagram is given by a set of points $\{(n_i, m_i)\}$, we have

$$P(x_1, x_2) = \sum_i x_1^{n_i} x_2^{m_i}.$$
(5.1)

For instance, for the conifold we have $P = 1 + x_1 + x_2 + x_1x_2$. Note that the $SL(2, \mathbb{Z})$ freedom in choosing the basis of the toric lattice corresponds to a redefinition of coordinates in the mirror geometry.

The first fiber defines a \mathbb{C}^* fibration, degenerating at the origin of the base z = 0, where the \mathbb{S}^1 in \mathbb{C}^* , denoted \mathbb{S}^1_c , shrinks to zero. The second fiber describes a punctured Riemannian surface, which is denoted as Σ . Its genus g equals the number of internal points of the toric diagram. The fiber over z = 0, denoted Σ_0 , is important for our purposes. It corresponds to a smooth Riemann surface which can be thought of as a thickening of the web diagram dual to the toric diagram [80, 81, 82]. At certain critical points z_i^* on the base, certain 1-cycles $[c_i]$ of Σ pinch off. In detail, the critical points z_i^* can be obtained by solving

$$\partial_{x_1} P = 0, \ \partial_{x_2} P = 0, \tag{5.2}$$

for x_1, x_2 and substituting back into the fiber defining Σ .

The geometry has a non-trivial compact 3-homology. We can define a set of 3-cycles $[C_i]$ by taking the segment $[0, z_i^*]$ on the base and fibering the two-torus $\mathbb{S}_c^1 \times [c_i]$ over it. Since \mathbb{S}_c^1 shrinks to zero at z = 0 and $[c_i]$ shrinks to zero at z_i^* , this defines a 3-cycle with the topology of \mathbb{S}^3 . The mirror image of the D3-branes at the singularity correspond to D6-branes wrapped on these 3-cycles. Namely, the fractional D3-brane giving rise to the i^{th} gauge factor is mapped to a D6-brane wrapped on the 3-cycle $[C_i]$. The bi-fundamental chiral multiplets $(\Box_i, \overline{\Box}_j)$ arise from open strings stretching between the i^{th} and j^{th} D6-branes, at their intersections. That is, there are $I_{ij} = [C_i] \cdot [C_j]$ bi-fundamentals $(\Box_i, \overline{\Box}_j)$ in the gauge theory. Notice from the above description that the 3-spheres intersect only on the fibers above z = 0. Hence, the geometry of the D6-brane cycles and their intersections is encoded in Σ_0 .

The close relation between Σ_0 and the gauge theory works in the reverse way, and in fact it is easy to recover Σ_0 and the geometry of the D6-branes in terms of the dimer diagram. Given a dimer diagram, one can define zigzag paths (these, along with the related rhombi paths, were introduced in the mathematical literature on dimers in [31, 32], and applied to the quiver gauge theory context in [21]), as paths composed of edges, and which turn maximally to the right at e.g. black nodes and maximally to the left at white nodes. They can be conveniently shown as oriented lines that cross once at each edge and turn at each vertex, as shown in Figure 17. We denote the colorful diagram corresponding to the set of such zigzag-lines as the Harlequin diagram.¹³ Notice that at each edge two zigzag paths must have opposite orientations. For dimer models describing toric gauge theories, these zigzag paths

¹³Any graph has an associated Harlequin diagram consisting of its zigzag paths. In short, we will introduce a tiling of the Σ_0 that we denote shiver diagram. Both the dimer and shiver diagrams have associated Harlequins. We are confident that the reader can distinguish between the two constructions based on the context.

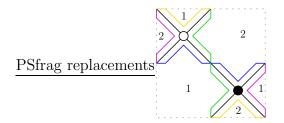


Figure 17: Dimer of the conifold with the corresponding four zigzag paths (for simplicity we omitted the orientation of the zigzag paths).

never self-intersect and form closed loops wrapping (p,q) cycles on the \mathbb{T}^2 . This is shown for the conifold in Figure 17.

As shown in [22], the dimer diagram can be associated to a tiling of the Riemann surface Σ_0 in the mirror geometry, which we denote the 'shiver diagram'. Specifically, each zigzag path of the dimer encloses a face of the shiver, and the (p, q) charge of <u>PSfragtFeplasserates</u> leg in the web diagram is the (p, q) homology charge of the zigzag path in the dimer \mathbb{T}^2 . The tiling of Σ_0 for the conifold is shown in Figure 18a, while the

corresponding web diagram is shown in Figure 18b. The dimer diagram moreover

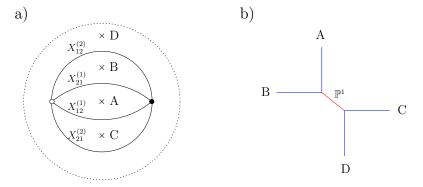


Figure 18: a) Shiver of the conifold b) The corresponding web diagram which provides a skeleton of Σ_0 with asymptotic legs corresponding to the punctures.

encodes the 1-cycles in the mirror Riemannian surface, associated to the different gauge factors in the gauge theory. Consider a gauge factor associated to a face in the dimer diagram. One can consider the ordered sequence of zigzag path pieces that appear on the interior side of the edges enclosing this face. By following these pieces in the tiling of Σ_0 one obtains a non-trivial 1-cycle in Σ_0 which corresponds precisely to that used to define the 3-cycle wrapped by the mirror D6-branes carrying that gauge factor. Using this map, it is possible to verify all dimer diagram rules (edges are bi-fundamentals, nodes are superpotential terms) mentioned at the beginning. An amusing feature is that these non-trivial 1-cycles in Σ_0 are given by zigzag paths of the tiling of Σ_0 . The non-trivial 1-cycles in the mirror Riemann surface for the case of the conifold are shown in Figure 19.

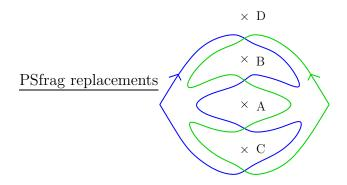


Figure 19: Harlequin diagram of the conifold shiver. The two zigzag paths of the conifold shiver corresponding to the 1-cycles in Σ_0 the D6-branes are wrapped which give rise to the two gauge groups.

A direct construction of the shiver diagram from the knowledge of the toric gauge theory and its superpotential is explained in detail in §A.

The amoeba and alga maps

There exists certain projections of the Σ fibration which turn out to be useful in relating the mirror configuration to the dimer diagram [22]. Consider the amoeba projection, given by the map $\Sigma \to \mathbb{R}^2$:

$$(x_1, x_2) \in \Sigma \to (s = \log(|x_1|), t = \log(|x_2|)) \in \mathbb{R}^2,$$
 (5.3)

It has been widely studied in mathematics, and it has the useful property that the punctures of Σ map to "tentacles" perpendicular to the convex polyhedron associated to the toric variety of \mathcal{M} [83]. Namely, it provides a smooth version of the web diagram for the toric singularity. For example, the amoeba of the conifold and a \mathbb{Z}_2 orbifold thereof are illustrated in Figure 20.

Let us consider a different projection. Namely, the projection of Σ onto the phases of $x_1 = |x_1|e^{i\Phi}$ and $x_2 = |x_2|e^{i\Theta}$. This projection was dubbed alga map in [22], and provides a natural map $\Sigma \to \mathbb{T}^2$:

$$(x_1, x_2) \in \Sigma \to (\Phi, \Theta) \in \mathbb{T}^2, \tag{5.4}$$

Moreover, at least for certain cases, it is possible to identify this \mathbb{T}^2 with the dimer \mathbb{T}^2 and recover the dimer diagram from the image of the alga [22]. As is discussed in §5.3, this map turns out to be useful for translating the orientifold action from the dimer to an involution on Σ .

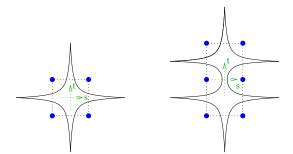


Figure 20: Left: Amoebae of the conifold. Right: Amoebae of conifold/ \mathbb{Z}_2 .

Tadpole cancellation

An important consistency condition of systems of D-branes at singularities is cancellation of RR tadpoles of compact support. This condition is manifest in the mirror geometry, as cancellation of compact homology charge of the wrapped 3-cycles, see [76, 69]. Given that the set of 3-cycles $[C_i]$ in the mirror geometry provides a basis of the compact 3-homology, an equivalent definition is as follows: the total homology class of the system must have zero intersection number with any of the basic 3-cycles $[C_i]$. As usual, this implies cancellation of gauge anomalies for the four-dimensional field theory.

The simplest solution to these constraint is to consider an equal number of Dbranes corresponding to each gauge factor (the conformal case of D3-branes at a singularity). In the mirror geometry, it is possible to see that the set of 3-cycles $[C_i]$ can recombine into a single 3-cycle with the topology of \mathbb{T}^3 . This is the mirror of the statement that in this situation the different fractional branes can form a bound state corresponding to a dynamical D3-brane able to move off the singular point.

In the presence of orientifold planes, the orientifold plane has a contribution to RR charge, proportional to the compact 3-homology class of the 3-cycle it wraps. This implies that the set of D6-branes required to cancel RR tadpoles is different from those in unorientifolded system (and in particular that no recombination into a \mathbb{T}^3 cycle is possible). An example is discussed in §5.4.

Supersymmetry and calibrations

In order that the D6-branes and O6-planes in the mirror geometry preserve a common supersymmetry, they need to wrap special Lagrangian submanifolds. This is made more explicit in §5.5, where a (local) calibration condition is given for the embedding of the D6-branes and O6-planes to fulfill.

A subtlety for genus 0

We would like to conclude this section with a clarification regarding the genus 0 case. As already mentioned in [22], for Σ of genus 0 it may happen that the mirror fibration has fewer critical points than needed to explain the number of gauge factors. For instance for the mirror of \mathbb{C}^3 there are no critical points, and for the conifold there is only a single critical point.

Looking at these examples in detail one however finds no paradox. For instance, the mirror of the D3-branes in \mathbb{C}^3 is given by a D6-brane wrapped on a smooth \mathbb{T}^3 in the mirror geometry (given by fibering \mathbb{S}^1_c times a 1-cycle in Σ over a 1-cycle in the base encircling the origin).

Similarly, a single critical point for the conifold is not necessarily a problem. The Σ fibration in this case is given by¹⁴

$$1 + x_1 + x_2 - x_1 x_2 - z = 0, (5.5)$$

Clearly, there is only a single critical point at z = 2, above which the fiber is

$$(1 - x_1)(1 - x_2) = 0. (5.6)$$

This describes two complex planes given by $x_1 = 1$, x_2 arbitrary and $x_2 = 1$, x_1 arbitrary. Under the amoeba projection (5.3) they reproduce the web diagram of the conifold (cf. Figure 20), with the interior shrunk to a point. This implies that the two 1-cycles associated to the two gauge factors shrink at this point, and can be used to construct two 3-spheres. This fits with the picture in [76].

We conclude this review section by noting that one can nicely visualize many of the properties of the mirror geometry by drawing the mirror surface Σ_0 with the 1-cycles wrapped by the D6-branes as illustrated in Figure 21a.

5.2 Orientifolds in the mirror system

In this section we would like to consider the introduction of orientifold quotients in the mirror configurations. As described above the mirror configuration is given by a set of D6-branes wrapped on special lagrangian 3-cycles in the mirror Calabi-Yau geometry. The natural orientifolding operation in this system is the introduction of O6-planes on the 3-cycles fixed under an antiholomorphic action, that is modding out by $\omega \tilde{\sigma}(-1)^{F_L}$, where ω is worldsheet parity and $\tilde{\sigma}$ is an antiholomorphic action on the mirror geometry (hence acting as $\Omega \to \overline{\Omega}$ on the holomorphic 3-form).¹⁵ Notice that this implies that the orientifold preserves a common supersymmetry

¹⁴To avoid confusion, note that we switched on a non-trivial B-field. As is clear, without B-field the mirror interpretation breaks down at the conifold point.

¹⁵Systems of D6-branes in the presence of O6-planes have been extensively studied in compact setups in the intersecting brane model literature, see e.g. [84, 85, 86, 87] for reviews.

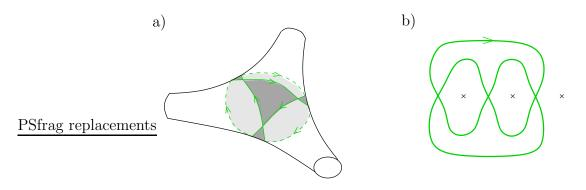


Figure 21: a) The \mathbb{C}^3 shiver Harlequin on the Riemann sphere with three punctures. The darkly shaded faces mark the world-sheet disk instantons. b) Heuristic picture of the \mathbb{C}^3 shiver Harlequin diagram. There is one self-intersecting cycle, with three intersection points giving the three adjoint fields of $\mathcal{N} = 4$ SYM.

with the D6-brane system. Different choices of the orientifold geometry corresponds to different orientifolds of the D-brane systems (as is studied in Type IIB using the dimer diagram). Since on the mirror side one has to deal with the (in general complicated) geometry of Σ , a systematic classification of possible orientifolds is beyond the scope of this work. Our aim is rather to present how different ingredients of the orientifold arise in the mirror picture.

It is illustrative to describe at this stage some general features of the orientifold mirror geometries. The antiholomorphic action on the geometry (5.1) can be defined by specifying antiholomorphic actions on the base and fibers. Namely, the O6planes in the geometry span a real dimension on the base, and on each of the fibers. Clearly, given that essentially all the information of the gauge theory is encoded on the Riemann surface Σ_0 over z = 0, much of the information of the orientifold is encoded in the antiholomorphic action on Σ_0 . In Figure 22 we show a prototypical example of such involution, for the case of the mirror of the SPP singularity.

The anti-holomorphic action on Σ_0 can more practically be visualized on the shiver diagram of the system. This allows a direct interpretation of the action of the orientifold on the gauge theory data. The action in Figure 22 is shown on the shiver of the SPP in Figure 23.

Note that the fixed set contains a set of non-compact branches escaping to infinity along punctures. In principle these orientifold branches correspond to disconnected O6-planes in the geometry, and hence can have different RR charges and thus imply different orientifold projections. We expect that the freedom in choosing these charges (along with other discrete choices on how the involutions act on the rest of the mirror geometry) reproduce the different orientifolds of a given system. However we have not achieved such a complete understanding, and here simply restrict to well-understood aspects of the mirror orientifold.

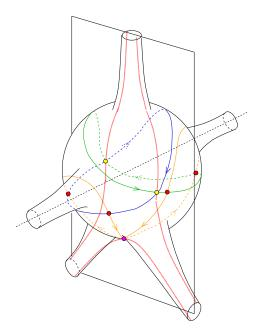


Figure 22: Orientifold action on the mirror Riemann surface Σ_0 of the SPP singularity. The red lines are the non-compact 1-cycles wrapped by the O6-planes, while the other colored lines are the 1-cycles wrapped by the D6-branes.

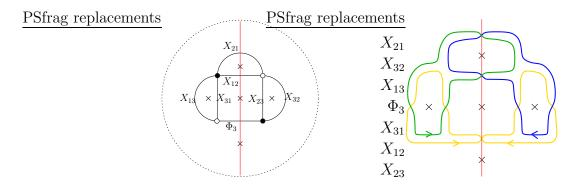


Figure 23: Left: Antiholomorphic involution acting on the shiver of SPP. Right: Action on the corresponding Harlequin diagram.

In either of these pictures it is easy to read out the effect of the orientifold on the gauge theory. For instance, the gold D6-branes are mapped to themselves, while the green and blue are mapped to each other.¹⁶ This implies that the gauge group of the orientifold field theory is

$$G_1 \times U(N_2), \tag{5.7}$$

with G_1 corresponding to SO/Sp depending on the sign of the orientifold branch

 $^{^{16}}$ Of course this statement is valid for an appropriate action of the orientifold on the z-base, which is easy to construct and whose details we skip for the moment.

crossing the gold D6-brane. Concerning the matter content, the orientifold action on the intersections implies that it is given by

$$(\Box, \overline{\Box}) + (1, R) + (1, \overline{S}) + (T, 1),$$
 (5.8)

where R, S, T are two-index tensor representations determined by the RR charge of the O6-plane branches passing through the corresponding intersection (and possibly the relative geometry of the D6-branes and O6-plane in the complete geometry).

These pictures of the mirror construction provide a good understanding of the orientifold action on the gauge theory ingredients. However, we have not found a proper general explanation of detailed projections of the gauge groups to orthogonal and symplectic factors, and of the chiral multiplets mapped to themselves to two-index symmetric and antisymmetric representations. Leaving this more detailed understanding for future work, we proceed with the description of several classes of involutions and their effect on the gauge theory.

5.3 Classes of orientifold involutions

It is possible to use the alga projection to find the involutions of the mirror geometries that correspond to the orientifold of the dimer diagrams studied in §2.3. The main idea to achieve this is to start from the action on the coordinates (Φ, Θ) of the dimer \mathbb{T}^2 , and infer an action on the variables x_1 and x_2 of the curve Σ_0 . By demanding invariance of Σ under the action, one can infer an extension to the whole double fibration given in (5.1), i.e. infer an action on u, v and z.¹⁷

5.3.1 Involutions mirror to orientifold dimers with fixed points

Let us start with the orientifolds that act as a point reflection on the dimer diagram. Using the alga map (5.4) it follows that point reflection in the dimer diagram corresponds to complex conjugation of x_1 and x_2 .

This can be extended to an antiholomorphic involution of the Σ fibration by specifying the additional action $z \to \overline{z}$. Note that this maps the fiber over z to the fiber over \overline{z} . Note also that this in general exchanges the degeneration points z_i^* of the fibration.

In most examples (see later for examples), supersymmetry of the O6-plane with respect to the D6-branes fixes that the latter should span the \mathbb{S}^1_c circle in the \mathbb{C}^* fibration. This implies that the anti-holomorphic action on the \mathbb{C}^* fibration is

$$(u,v) \to (\overline{v},\overline{u}). \tag{5.9}$$

Note that the phase in this action is fixed by requiring that the \mathbb{S}_c^1 is mapped pointwise to itself (so that the orientifold planes really exist).

 $^{^{17}\}mathrm{It}$ is implicitly understood that we are at special points in moduli space such that the involution exists.

Given the above action on the geometry, one can obtain the action on the 3spheres the D6-branes are wrapped on, namely $C_i \to C_{\overline{i}}$, where \overline{i} denotes the complex conjugate of the critical point. This allows to obtain the effect of the orientifold on the gauge theory, as illustrated in the following concrete example:

Consider the orientifolds of $\mathbb{C}^3/\mathbb{Z}_3$, studied in §3.5.1 from the viewpoint of the dimer diagram. The mirror of the geometry and the system of D-branes has been discussed in detail in [78, 88, 76]. The mirror geometry is given by

$$z = uv,$$

$$z = P(x_1, x_2) = x_1 + x_2 + x_1^2 x_2^2,$$
(5.10)

The degenerations of the Σ fibration can be obtained by solving (5.2). They are located at

$$z_k^* = r \, e^{2\pi i \, k/3},\tag{5.11}$$

with r a constant not relevant to the discussion below.

The structure of the Σ fibration is drawn in Figure 24. It allows to immediately read off the structure of the orientifold field theory. We see that \mathbb{S}_1^3 is mapped to itself while \mathbb{S}_2^3 and \mathbb{S}_3^3 are exchanged under the involution, yielding the gauge group

$$G_1 \times U(n_2), \tag{5.12}$$

with G_1 an orthogonal or symplectic factor. Concerning the matter content, one can directly read out the intersections mapped to themselves or exchanged by the orientifold action and obtain the spectrum

$$3[(\Box_1, \overline{\Box}_2) + (1, R_2)], \tag{5.13}$$

where R_2 is a two-index tensor. This agrees with the structure obtained in §3.5.1.

For later discussion it is convenient to focus on a concrete choice. Consider the three orientifold branches to have negative RR charge. This corresponds to the representation R_2 corresponding to the two-index antisymmetric representation, and should correspond to G_1 being an orthogonal $SO(n_1)$ factor. Other choices should reproduce the different orientifolds classified in §3.5.1.

Clearly many other examples can be worked out similarly. We leave them as exercises for the interested reader.

5.3.2 Involutions mirror to orientifold dimers with fixed lines

Here we would like to consider other kinds of involutions, that correspond to orientifolds of the dimer with fixed lines, which exist for particular geometries. For concreteness, we consider two examples. Namely, the non-trivial orientifolds of \mathbb{C}^3

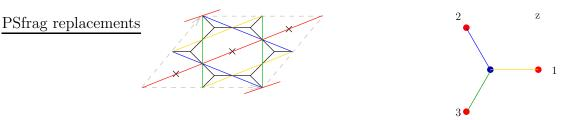


Figure 24: The mirror Σ fibration for the dP_0 theory. On the left we show the elliptic fiber Σ_0 , with the shiver and with punctures shown as crosses. On the right the red dots correspond to the critical points of the elliptic fibration, while the blue dot correspond to the critical point of the circular fibration over the base z. The blue, green and gold lines correspond to the cycles wrapped by the D6-branes, while the red line corresponds to the orientifold plane (which splits into three branches).

and of the conifold as discussed in 4.2.1 and 4.3.2. Generalization to other examples should be clear.

Let us start with the mirror geometry of \mathbb{C}^3 , where the Σ fibration is given by

$$z = 1 + x_1 + x_2. \tag{5.14}$$

Via the alga map, we can translate the action on the dimer \mathbb{T}^2 to an involution on Σ :

$$x_1 \to \overline{x}_2, \ x_2 \to \overline{x}_1.$$
 (5.15)

Hence, the base and the circular fibration transform as in $\S5.3.1$.

It is easy to deduce that the corresponding fixed-point set corresponds to a 1cycle that runs from a puncture back to the same puncture, as illustrated in Figure 25a. We infer that we obtain a SO/Sp gauge group with a single adjoint, one

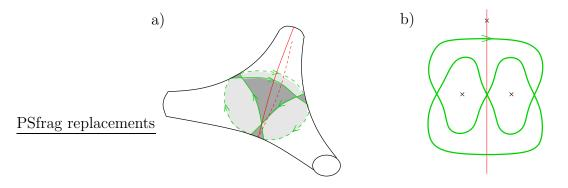


Figure 25: a) Σ_0 of \mathbb{C}^3 with the fixed-line involution (red line). b) Action on the Harlequin diagram.

symmetric and one anti-symmetric tensor, as expected from §4.2.1.

As another example, let us consider the mirror of the conifold. The action with fixed lines in the dimer diagram of the conifold corresponds to a reflection of one circular coordinate leaving the other invariant. Recalling that the alga map interprets these circles as phases of coordinates in the mirror geometry, we infer the following action on the variables x_1 and x_2 :

$$\widetilde{\sigma}(x_1) = \overline{x}_1, \ \widetilde{\sigma}(x_2) = \frac{1}{\overline{x}_2}.$$
(5.16)

This can indeed be extended to a symmetry of the Σ fibration by requiring that the coordinate z on the base transforms as

$$z \to \frac{\overline{z}}{\overline{x_2}}.\tag{5.17}$$

Notice that this is indeed an involution, given the specific transformation of x_2 in (5.16). Similarly, it can be extended to an involution of the \mathbb{C}^* fibration (with the circle on its fixed point set) by introducing the action

$$u \to \overline{v} \quad ; \quad v \to \frac{\overline{u}}{\overline{x_2}}.$$
 (5.18)

The fixed point set is given by two components $x_1 \in \mathbb{R}$, $x_2 = +1$, $z \in \mathbb{R}$, $u = \overline{v}$ and $x_1 \in \mathbb{R}$, $x_2 = -1$, $iz \in \mathbb{R}$, $u = -\overline{v}$. This suggests that the fixed set in the Riemann surface Σ_0 passes through two punctures. Indeed, the effect of this involution on Σ_0 can be captured by using the amoeba map (5.3). In detail, the action on the amoeba image, namely the web diagram, is given by

$$\widetilde{\sigma}(s,t) = (s,-t). \tag{5.19}$$

It corresponds to a \mathbb{Z}_2 reflection keeping two punctures $(t = 0, s \to \pm \infty)$ fixed, while mapping the other two $(s = 0, t \to \pm \infty)$ to each other.

The O6-plane has two branches, which can in principle have either sign.

In Figure 26 we see the action on the conifold shiver diagram. One can immediately obtain the effect of the orientifold on the gauge theory. Each of the 1-cycles associated to the D6-branes are mapped to themselves under the orientifold action, hence the gauge group is

$$G_1 \times G_2, \tag{5.20}$$

with G_i and orthogonal or symplectic gauge factor, determined by the sign of the orientifold branch crossing the corresponding 1-cycle. Concerning the matter content, no intersection is invariant under the orientifold action, rather any intersection is mapped to an image. Hence, the matter content is

$$2(\square_1, \square_2). \tag{5.21}$$

The resulting theories are in precise agreement with the construction in terms of dimer diagrams in $\S4.3.2$.

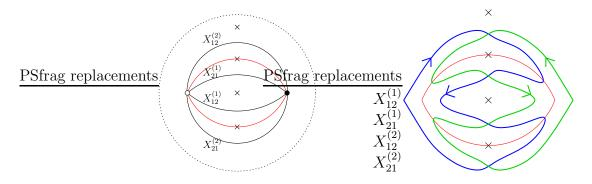


Figure 26: Left: The action of the involution on the shiver of the conifold. Right: Action on the corresponding Harlequin diagram.

5.4 Tadpole cancellation

An advantage of the mirror description of these systems is that it makes it manifest the RR charges carried by the D6-branes and O6-planes in terms of the 3-homology classes of the 3-cycles they wrap. In this language, cancellation of RR tadpoles corresponds to the condition that the compactly supported homology classes of the different objects add up to zero. Since this point has already been discussed in the literature (see e.g. [76, 69]), we simply sketch the general idea and provide a simple example.

Consider first the situation in the absence of orientifold planes. We have stacks of N_a D6-branes wrapped on 3-cycles $[\Pi_a]$. The total homology charge of the system should cancel in compact homology. This is equivalent to demanding the vanishing of its intersection with the elements $[C_b]$ of a basis of compact homology:

$$\sum_{a} N_a[\Pi_a] \cdot [C_b] = 0 \quad \forall b.$$
(5.22)

For branes at singularities, the 3-cycles wrapped by the branes are themselves elements of the basis. The conditions $\sum_i N_a[C_a] \cdot [C_b] = 0$ are then equivalent to the conditions of cancellation of non-abelian gauge anomalies on the D6-brane wrapped on $[C_b]$. We thus recover the equivalence between cancellation of compact RR tadpoles and cancellation of gauge anomalies.

As a simple illustrative example, consider the dP_0 theory, whose mirror geometry is described in §5.3.1. The gauge theory on the D6-brane system is $\prod_i U(N_i)$ with matter 3 $\sum_i (\Box_i, \overline{\Box}_{i+1})$. The condition of cancellation of anomalies requires $N_1 = N_2 = N_3$. This is in agreement with the fact that the total homology class $N([C_1] + [C_2] + [C_3])$ has zero intersection number with any of the basis 3-cycles $[C_a]$ (and hence is zero in compact homology).

A similar result holds in the presence of orientifold planes, as has been described in the intersecting brane literature. Focusing to the case of D6-branes wrapping basis cycles, we consider a set of N_a D6-branes on 3-cycles $[C_a]$ and their orientifold images on $[C_{a'}]$. The O6[±]-planes wrap 3-cycles with total compact homology class ±4[$\Pi_{O6^{\pm}}$], where the factor of 4 comes from the O6-plane charge. Cancellation of compact homology charge requires

$$[\Pi_{\text{tot}}] = \sum_{a} N_{a} [C_{a}] + \sum_{a'} N_{a'} [C_{a'}] + 4 ([\Pi_{O6^{+}}] - [\Pi_{O6^{-}}]) = 0.$$
 (5.23)

Equivalently, one may require $[\Pi_{tot}] \cdot [C_a] = 0$ for all basis 3-cycles:

$$\sum_{b} N_{b}[C_{b}] \cdot [C_{a}] + \sum_{b'} N_{b'}[C_{b'}] \cdot [C_{a}] + 4 \ ([\Pi_{O6^{+}}] - [\Pi_{O6^{-}}]) \cdot [C_{a}] = 0.$$
(5.24)

These conditions are equivalent to the cancellation of anomalies on the D6-brane wrapped on $[C_a]$. This is easily shown by noticing that the field content on such brane is as follows:

- $[C_a] \cdot [C_b]$ chiral multiplets in the $(\Box_a, \overline{\Box}_b)$,
- $[C_a] \cdot [C_{b'}]$ in the (\square_a, \square_b) ,
- $[C_a] \cdot [C_{O6^{\pm}}]$ fields in the \square_a , respectively \square_a representation from aa' intersections on top of orientifold planes,
- $\frac{1}{2}[C_a] \cdot ([C_{a'}] [C_{O6^+}] [C_{O6^-}])$ fields in the $\square_a + \square_a$ from aa' intersections away from orientifold planes.

Hence we conclude that cancellation of RR tadpoles is equivalent to cancellation of gauge anomalies on D6-branes on all possible basis 3-cycles. It is important that in configuration where some multiplicity N_a is zero, one still needs to impose $[\Pi_{tot}] \cdot [C_a] = 0$. In this sense, one needs to require cancellation of anomalies, even for gauge factors absent in the specific model at hand. In fact this condition is not satisfied by some models in the literature.

Cancellation of RR tadpoles in coming examples are carried out by checking cancellation of anomalies on the D6-branes. To illustrate with an example, let us again consider the orientifold of the dP_0 theory in §5.3.1. The geometry of the D6-branes and O6-planes is shown in Figure 24. As discussed, in the case where all orientifold plane branches carry negative charge it leads to a gauge theory with gauge group $SO(n_1) \times U(n_2)$ and chiral multiplets $3(\Box_1, \Box_2) + 3(1, \Box_2)$. Here n_1 correspond to the number of D6-branes in the 3-cycle $[C_1]$, and n_2 is the number of D6-branes on $[C_2]$ and $[C_3]$ (which must be equal due to the orientifold symmetry). Cancellation of tadpoles corresponds to cancellation of $SU(n_2)$ anomalies (since $SO(n_1)$ is automatically anomaly free), and leads to the condition $n_1 + 4 = n_2$.

Other examples can be discussed similarly. Notice that in general it may not be possible to satisfy the RR tadpoles with compact D6-branes. In such situations, it may be possible to satisfy them by introducing non-compact D6-branes. These are mirror to D7-branes in the Type IIB picture.

5.5 Calibration

In the introduction of O6-planes in the system, we have implicitly used a constraint that we would like to make explicit at this point. In order that the various D6branes and O6-planes preserve a common supersymmetry, they need to wrap special lagrangian 3-cycles, i.e. the phase of Ω must be constant on the volume of the wrapped 3-cycle. This calibration condition for the geometries at hand can be made explicit as follows (cf. [69]). Let us introduce a local coordinate w on Σ_0 near an intersection locus of D6-branes and an O6-plane. Then the holomorphic 3-form is locally given by

$$\Omega = dz \wedge dw \wedge \frac{du}{u}.$$
(5.25)

Parameterizing the 3-spheres $[C_i]$ as

$$z = |z_i^*| e^{i\theta_i}, \ u = \sqrt{|z_i^*|} e^{i\nu}, \ v = \sqrt{|z_i^*|} e^{-i\nu} e^{i\theta_i}, \ w = |w| e^{i\phi}, \tag{5.26}$$

we obtain that Ω restricted to the D6-brane volume is given by

$$\Omega|_{D6} = ie^{i(\theta+\phi)}d|z| \wedge d|w| \wedge d\nu.$$
(5.27)

We thus conclude that the 3-cycles are special lagrangian for

$$\theta = -\phi. \tag{5.28}$$

In other words, the angle in the base must be aligned with the angle in Σ_0 .

The non-compact O6-planes (as well as possible) non-compact D6-branes can be parameterized similarly. Namely, considering they wrap the \mathbb{S}_c^1 circle in the \mathbb{C}^* fibration, their angles in the elliptic fibration should obey (5.28). This kind of constraint has been implicitly used in §5.3.2 to require that the O6-plane spans the \mathbb{S}_c^1 in the \mathbb{C}^* fiber. Namely, the angle between the O6-plane and the D6-branes in Σ_0 can be argued to be $\pi/2$, while the angle on the z-plane is $-\pi/2$; hence it is calibrated only if it wraps \mathbb{S}_c^1 .

6. Applications

In this section we discuss several possible physical applications of models of the kind studied in this paper. They correspond to diverse systems where the presence of orientifold planes is crucial in the physics.

6.1 Dynamical supersymmetry breaking

One of the most interesting applications of systems of D-branes at singularities is to study the dynamics of gauge theories on fractional branes. This can lead to the strong dynamics phenomena of confinement [8, 9] or to supersymmetry breaking [10, 11, 12] with runaway to infinity [11, 89, 90]. Upon the addition of flavor D7-branes, this can also lead to metastable vacua [65, 91].¹⁸

One also expects rich strong dynamical phenomena on systems of D-branes at orientifold singularities. A full classification and study is beyond the scope of the present paper, but we would like to mention the existence of configurations of Dbranes leading to dynamical supersymmetry breaking in the vacuum.

The model we like to present is based on the $\mathbb{C}^3/\mathbb{Z}_6'$ geometry, where the \mathbb{Z}_6' is generated by

$$z_i \to e^{2i\pi v_i} z_i,\tag{6.1}$$

with v = (1, 2, -3)/6. The orientifolded dimer diagram is shown in Figure 27, where we also show some of the basic mesons, which are related to the \mathbb{C}^3 coordinates by

PSfrag replacements

Ω 2 3 0

$$x = z_1^6, \ y = z_2^3, \ z = z_3^2.$$
 (6.2)

Figure 27: Dimer diagram for an orientifold of the $\mathbb{C}^3/\mathbb{Z}_6'$ theory.

As extensively discussed in $\S3$, one can obtain different models by choosing different signs for the orientifold points. Each choice of sign setup corresponds to a different orientifold action. Consider the choice of orientifold signs (a, b, c, d) = (+ + - -). Using our rules, the gauge theory for general ranks can be obtained as

$$SO(n_{0}) \times U(n_{1}) \times U(n_{2}) \times Sp(n_{3})$$

$$(\Box_{0}, \Box_{1}) + (\Box_{1}, \Box_{2}) + (\Box_{2}, \Box_{3}) +$$

$$+ (\Box_{0}, \Box_{2}) + (\Box_{1}, \Box_{3}) + \Box_{2} + \Box_{1} +$$

$$+ [(\Box_{0}, \Box_{3}) + (\Box_{1}, \Box_{2}) + (\Box_{1}, \Box_{2})] .$$
(6.3)

As described in §5.4, the requirement of cancellation of non-abelian gauge anomalies is equivalent to the requirement of cancellation of compact RR tadpoles. The

¹⁸For other realizations of metastable vacua using D-branes at singularities see [92, 93].

condition reads

$$-n_0 + n_2 + n_3 - n_1 - 4 = 0. (6.4)$$

This condition can be solved by e.g. $n_1 = n_3 = 0$, $n_0 = N$, $n_2 = N + 4$. The gauge theory becomes $SO(N) \times U(N+4)$ with matter $(\Box, \overline{\Box}) + (1, \Box)$. The U(1) gauge factor is anomalous and becomes massive by coupling to a suitable RR field, hence disappears from the massless spectrum. For the particular case of $\mathcal{N} = 1$, one indeed obtains a fully consistent configuration, leading to a SU(5) theory with chiral multiplets in the $10 + \overline{5}$ and no superpotential. This theory has been argued to show dynamical supersymmetry breaking [94].

The above model corresponds to the geometric action

$$x \to -x, \ y \to -y, \ z \to -z.$$
 (6.5)

Equivalently, the orientifold group is $(1 + \theta + \ldots + \theta^5)(1 + \Omega\alpha(-1)^{F_L})$, where α acts as

$$(z_1, z_2, z_3) \to (e^{2i\pi/12}, e^{4i\pi/12}, e^{-6i\pi/12}).$$
 (6.6)

In fact, it is possible (but lengthy) to directly construct this orientifold model using CFT techniques.

It is easy to use our tools to construct other examples realizing the same gauge theory, thus leading to dynamical supersymmetry breaking vacua. As a further example to illustrate our tools, consider Model I of pseudo del Pezzo 4 (PdP_4) [95, 28], whose dimer is shown in Figure 28.¹⁹ PSfrag replacements

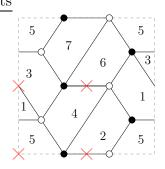


Figure 28: Dimer diagram for an orientifold of the PdP_4 theory.

The structure of the gauge theory is

$$G_5 \times U(n_1) \times U(n_2) \times U(n_4)$$

(\Box 5, \box 1) + (\Box 5, \Box 4) + (\Box 5, \Box 2) + T_1+
+(\box 1, \Box 4) + (\Box 1, \Box 2) + (\Box 2, \Box 4) + \box R_2 + S_4 . (6.7)

 $^{{}^{19}}PdP_4$ is a non-generic, toric blow-up of dP_3 . It was first introduced in [95], where the corresponding gauge theory was also investigated.

The signs of the orientifold points determine the orientifold projections on the gauge factor G_5 and the two-index tensor representations T_1 , R_2 and S_4 , respectively. The dimer diagram contains 8 superpotential couplings, hence the sign parity is even.

For the choice of signs (+-+-), we have $G_5 = SO(n_5)$, $T_1 = \Box_1$, $\overline{R}_2 = \Box_2$ and $S_4 = \Box_4$. The tadpole/anomaly cancellation conditions for the theory are simply

$$n_5 - n_1 - n_2 + n_4 + 4 = 0, (6.8)$$

which we can satisfy by taking $n_2 = n_4 = 0$, $n_5 = N$, $n_1 = N + 4$. The resulting theory is $SO(N) \times U(N + 4)$ with matter $(\Box, \overline{\Box}) + (1, \Box)$. Thus for $\mathcal{N} = 1$ it reproduces the dynamical supersymmetry breaking theory of interest.

Note that there have been several proposals of orientifold models in the literature which claim to realize the above SU(5) gauge theory [96, 97]. Although insightful in suggesting orientifold models to reproduce dynamical supersymmetry breaking, the proposals show technical problems in the specific models presented, as one can show using our new tools.

The model in [96] is based on an orientifold of $\mathbb{C}^3/(\mathbb{Z}_3 \times \mathbb{Z}_3)$ corresponding to a dimer with fixed lines. The orientifold projection on gauge factors and two-index tensors in the reference is not compatible with the existence of a single orientifold fixed line for this model.²⁰

The orientifold model proposed in [97] is based on $\mathbb{C}^3/\mathbb{Z}'_6$ with an orientifold action $(z_1, z_2, z_3) \to (z_1, z_2, -z_3)$. This corresponds to the action

$$x \to x, \ y \to y, \ z \to z,$$
 (6.9)

and can be described with the dimer diagram with fixed points given above. The corresponding sign setup leading to this geometric action is (+ + ++) or (- - --). Thus, the resulting spectra do not agree with the theory of interest since there is no model with orthogonal gauge factor and matter in two-index antisymmetric tensor representations.

Since these models are based on orbifolds, we have also double-checked our results by direct computations using CFT techniques.

It is remarkable that our new tools facilitate the construction of orientifolds in a simple and systematic way. We expect them to be extremely useful in the study of infrared dynamics of systems of D-branes at orientifold singularities.

It is almost suggestive that one can find whole families of orientifold models yielding dynamical supersymmetry breaking. We leave a detailed investigation and classification of these models for future work.

²⁰Note that other models in this reference, for instance the 3-2 model realized on dP_5 are non-toric and we cannot use our tools to check their consistency.

6.2 D-brane instantons

In Type II compactification, many important non-perturbative effects arise from Euclidean D-brane instantons. In configurations with 4d spacetime filling D-branes leading to a gauge sector, such D-brane instanton can induce superpotentials corresponding to non-trivial field theory operators. This can correspond to a field theory instanton effect (when the structure of the Euclidean D-brane instanton in the Calabi-Yau geometry is the same as that of one of the 4d spacetime filling branes), see [98, 99, 100, 101] for recent discussions, or to a D-brane instanton without such field theory interpretation (stringy D-brane instantons), see [102, 103, 99, 104, 105, 106] for recent discussions. Focusing in the latter case, the D-brane instanton typically has fermion zero modes α_a , β_b transforming in the \Box_a , \Box_b under the 4d gauge factors a, b. If there is a coupling $\alpha_a \mathcal{O}_{ab}\beta_b$ where \mathcal{O}_{ab} is a 4d chiral operator in the (\Box_a , $\overline{\Box}_b$), integration over the fermion zero modes leads to insertions of \mathcal{O} in the superpotential [107].

As discussed in general in [106] and in particular cases in [108, 101, 105], stringy D-brane instantons in perturbative Type II compactifications without fluxes generically have four uncharged fermion zero modes, and cannot generate superpotential couplings. In the presence of orientifold planes, the orientifold projection on instantons with O(1) world-volume gauge group removes two fermion zero modes, thus allowing the possibility of non-perturbative superpotentials.

This observations make orientifolds of D-branes at singularities a natural setup to study this non-perturbative effects. In fact, some concrete examples have already appeared in [93, 105]. It is clear that the techniques developed in this paper provide many additional examples of D-brane instantons in this kind of systems. Namely, one can consider D-brane instantons with the internal structure corresponding to one of the faces of the dimer diagram (and on top of an O^- -plane to have O(1)symmetry).²¹ This instanton is stringy if there are no 4d spacefilling branes for the corresponding face. Edges between the instanton face and faces of 4d spacefilling branes correspond to instanton fermion zero modes, and nodes correspond to their interactions. Thus one easily obtains the structure of the induced superpotentials.

In Figure 29 we show several examples of stringy D-brane instantons (shown as shaded faces) generating non-perturbative superpotentials. Figure 29a shows a Dbrane instanton in the orientifold of $\mathbb{C}^3/(\mathbb{Z}_2 \times \mathbb{Z}_2)$ studied in [105]. The magenta faces correspond to 4d spacefilling D-branes, while the green face corresponds to a D-brane instanton. Notice the fermion zero modes of the latter α_{31} , β_{23} (and their orientifold images) arising from edges between magenta and green faces, and their cubic coupling $\alpha \Phi_{12}\beta$ to the 4d chiral multiplet Φ_{12} . Figure 29b shows a D-brane instanton in the orientifold of the L^{aba} geometry considered in [93]. Notice the fermion zero modes

²¹Note the sign flip in the orientifold action on the gauge group of D-brane instantons as compared with 4d spacefilling D-branes.

PSfrag replacements

 $\alpha_{54}, \beta_{45}, \text{ and the coupling } \alpha X_{43} X_{34} \beta.$

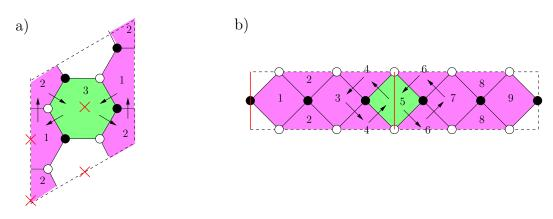


Figure 29: D-brane instantons in systems of D-branes at orientifolded singular geometries. Figure a) shows an instanton (filling the green face) in an orientifold of $\mathbb{C}^3/(\mathbb{Z}_2 \times \mathbb{Z}_2)$. Figure b) shows an instanton in an orientifold of a generalized conifold.

It is straightforward to use our techniques to obtain many other examples of stringy D-brane instantons generating superpotentials in systems of D-branes at singularities with orientifold actions. We leave a more detailed discussion for future work.

7. Conclusions

We have introduced dimer model techniques that allow an easy determination of the gauge theory on D-branes over orientifolds of general toric singularities. As in the unorientifolded case, dimers provide the most comprehensive available classification of such theories.

The rules have been presented as a heuristic extrapolation of some simple families of examples. However, it is important to emphasize that they are automatically consistent with partial resolution (and its inverse process of un-Higgssing) and therefore extend by induction to arbitrary toric singularities. This constitutes a proof of the rules we have presented.

Under the new light, the pre-existing examples based on worldsheet computations for orbifolds and theories with T-dual Hanany-Witten setups become trivial.

We explained how to extract the geometric action of the orientifold using mesonic operators. We also explored in detail the orientifolds from the point of view of the mirror geometry.

To give a flavor of some possible applications of our ideas, we chose dynamical supersymmetry breaking and D-brane instantons. We are confident that our tools will permit a systematic investigation of large families of models and fuel considerable progress in model building. We also expect other exciting directions to profit from our work. To name one, it is natural to expect that they will help extending recent progress in the combinatorics of quiver gauge theories (counting of chiral BPS gauge invariant operators) to orientifold theories.

Acknowledgments

We thank R. Argurio, M. Bertolini, M. Buican, I. Garcia-Etxebaria, S. Kachru, J. Mc-Greevy and M. Wijnholt for useful discussions. S.F. is supported by the DOE under contract DE-FG02-91ER-40671. D.K. likes to thank D. Lüst for support and CERN-TH for hospitality during part of the project. A.U. thanks Ecole Polytechnique and SISSA for hospitality during part of this project. The work of J. P. is supported by the Science Research Center Program of KOSEF through the Center for Quantum Spacetime (CQUeST) of Sogang University with the grant number R11-2005-021. J. P. appreciates the hospitality of CERN-TH and of theoretical particle physics group of University of Pennsylvania during his stay. The work by A.U. has been supported by CICYT (project FPA-2003-02877), Comunidad de Madrid (project HEPACOS), the EU networks MRTN-CT-2004-503369, MRTN-CT-2004-005104, and partially by the European Union Excellence Grant MEXT-CT-2003-509661. D.V. is supported by the U.S. Department of Energy under cooperative research agreement #DE-FC02-94ER40818.

A. From quivers to dimers and shivers

The authors of [22] constructed the dimer and shiver of a given toric quiver gauge theory via a 2- or respectively 3-step procedure. Firstly, they glued the superpotential terms appropriately together to obtain the periodic quiver, then they graph dualized the periodic quiver to obtain the dimer and finally performed an untwisting procedure to arrive at the shiver. In the following, we give a more practical algorithm to obtain the dimer as well as the shiver, which in principal follows the same steps but without the need to draw the intermediate graphs. Especially, the given algorithms are more suitable for a computer implementation. The main ingredient we use are D(imer)and respectively S(hiver)-chains. These are chains of bi-fundamental fields which correspond to fundamental cells of the dimer or respectively of the shiver.²²

S-chains

A S-chain is constructed in the following way: Take an arbitrary bi-fundamental field contained in a monomial of the superpotential as the first field in the S-chain. The

 $^{^{22}}$ In fact, the fields need not necessarily be bi-fundamentals. For example, adjoint fields may occur in the superpotential as well. However, one can interpret such fields as bi-fundamentals of the same group and hence are sometimes referred to as bi-fundamentals.

next field is the field right of it in the same monomial. If the field is the last one in the monomial, take the first field of the monomial as the next field. Then jump to the unique other monomial containing this field.²³ Take the right field of it as the next one in the S-chain and again jump to the unique monomial containing also this field. Iterate until the chain closes.²⁴

Actually, a S-chain is nothing else than a zigzag path of the corresponding dimer.

In order to see this, let us translate the S-chain defining algorithm into the language of the periodic quiver: Each monomial of the superpotential corresponds to a set of nodes of the quiver connected by a closed path of arrows of one orientation (clockwise or anti-clockwise). Hence, each monomial term can be seen as a closed cell with an orientation given by the orientation of the arrows. Cells which are formed by a closed loop of clockwise arrows we assign a positive sign and call them positive cells, while cells which are formed by anti-clockwise arrows we assign a negative sign and denote them as negative cells. The periodic quiver is constructed by gluing these cells together along the edges, i.e. bi-fundamental fields, they have in common. Since each bi-fundamental field occurs in a toric quiver exactly twice, once in a monomial with plus, and once in one with minus sign, the gluing gives a totally periodic graph, there positive and negative cells alternate (the graph dual is the dimer). The fact that our algorithm only visits two fields of a monomial, one while entering the monomial, and one to exit to the next monomial, corresponds in the periodic quiver to entering a cell and leaving it in the next step.²⁵ Leaving a positive cell corresponds to make a step right while leaving a negative cell corresponds to make a step left. Since always cells of different sign are glued together, our algorithm actually follows a zigzag path in the periodic quiver which under graph dualization goes over to a zigzag path in the dimer.

Recalling the untwisting procedure of [22], we conclude that in order to obtain the shiver we simply need to glue the S-chains at there common fields appropriately together.

Further, since an S-chain encircles a puncture in the shiver, it can also be identified as the difference of two perfect matchings of the corresponding dimer (cf. [21, 27]).

As an illustrative example of this algorithm, consider the conifold. The super-

²³Since the quiver is assumed to be toric, each bi-fundamental can only occur twice and the jump to the next monomial is uniquely determined.

²⁴Since a S-chain encloses a puncture in the mirror Riemannian surface, the number of S-chains equals the number of punctures and further it can not intersect itself up to multiple windings.

²⁵Actually, the meaning of entering and leaving a cell is a bit confusing since an edge always belongs to two different cells. In fact, we mean by leaving a cell that the next edge followed is in a different cell, while by entering we understand that the edge followed before belonged to another cell.

potential is given by

$$W = X_{12}^{(1)} X_{21}^{(1)} X_{12}^{(2)} X_{21}^{(2)} - X_{12}^{(1)} X_{21}^{(2)} X_{12}^{(2)} X_{21}^{(1)}.$$
 (A.1)

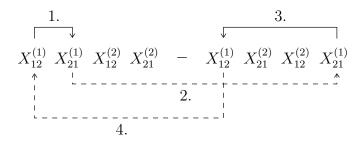


Figure 30: Illustration of the algorithm giving the S-chains for the conifold.

Using the S-chain algorithm, as depicted in Figure 30, we obtain the following S-chains:

$$A: X_{12}^{(1)} - X_{21}^{(1)}, B: X_{21}^{(1)} - X_{12}^{(2)}, C: X_{12}^{(2)} - X_{21}^{(2)}, D: X_{21}^{(2)} - X_{12}^{(1)}.$$
(A.2)

Gluing them together yields the shiver illustrated in Figure 18.

As another example, consider the Suspended Pinch Point (SPP) with superpotential given by [54]

$$W = -X_{21}X_{12}X_{23}X_{32} + X_{23}\Phi_3X_{32} - X_{13}\Phi_3X_{31} + X_{13}X_{31}X_{12}X_{21},$$
(A.3)

where Φ_3 is an adjoint field.

We derive the following S-chains:

$$A: X_{21} - X_{12},$$

$$B: X_{23} - X_{32},$$

$$C: X_{13} - X_{31},$$

$$D: X_{12} - X_{23} - \Phi_3 - X_{31},$$

$$E: X_{32} - X_{21} - X_{13} - \Phi_3.$$

(A.4)

Gluing yields the shiver given in Figure 23.

D-chains

A D-chain is defined as follows: Take an arbitrary bi-fundamental field in a monomial of the superpotential as the first field in the D-chain. The next field is the field right of it in the same monomial. If the field is the last one in the monomial, take the first field of the monomial as the next field. Then jump to the unique other monomial containing this field. Take the field left of it as the next field. If the field is the first one in the monomial, take the last field of the monomial as the next field. Jump to the other monomial containing this field and iterate until the chain closes.²⁶

A D-chain encloses a face of the dimer.

Again, this can be most easily seen in the language of the periodic quiver. In contrast to the S-chain algorithm, we change the orientation we follow once we enter a new cell, since the algorithm alternates between taking the left or right one as the next field. Hence, we simply collect the edges conneted to a single vertex in a clockwise or anti-clockwise fashion. Thus, under graph dualization the D-chain goes over to a fundamental cell of the dimer. Obviously, the number of D-chains equal the number of gauge groups.

The untwisting procedure then shows that the D-chain corresponds to a zigzag path in the shiver.

Note that the orientation of the zigzag paths is neither fixed in the dimer nor in the shiver. Both algorithms work fine as well if one exchanges left and right. This is as expected, since the orientation of zigzag paths in a bipartite graph is pure convention.

There is one potentially source of failure in both algorithms one must be aware of. Namely, it is crucial that the fields in the monomials of the superpotential are in correct order. This is clear since the fields are in general matrices which can not be permuted freely. Note that this is something not always being taken care of in the superpotentials which can be found in the literature.

As an example for this algorithm, the D-chain algorithm applied to the superpotential of the conifold is depicted in Figure 31. We obtain the following D-chains:

$$1: X_{21}^{(1)} - X_{12}^{(2)} - X_{21}^{(2)} - X_{12}^{(1)},
2: X_{12}^{(1)} - X_{21}^{(1)} - X_{12}^{(2)} - X_{21}^{(2)}.$$
(A.5)

Gluing them together yields the well known dimer illustrated in Figure 1.

As another example, let us apply the D-chain algorithm to the SPP:

We obtain the following D-chains:

$$1: X_{21} - X_{12} - X_{31} - X_{13},$$

$$2: X_{12} - X_{23} - X_{32} - X_{21},$$

$$3: X_{23} - X_{32} - \Phi_3 - X_{31} - X_{13} - \Phi_3.$$

(A.6)

 $^{^{26}}$ Care must be taken, since the D-chain may also possess self-intersections.

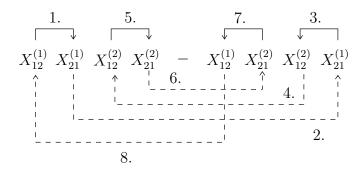


Figure 31: Illustration of the algorithm defining the D-chains applied to the conifold.

Note that one of the D-chains possesses a self-intersection, implying that the respective face in the dimer is glued to itself. The corresponding dimer is given in Figure 10.

B. Mnemonics: Orientifolded Harlequin diagrams

The purpose of this Appendix is to introduce yet another practical point of view for orientifold quotients, namely orientifolded versions of the Harlequin diagrams of the dimer. We focus on orientifolds with fixed points. The resulting Harlequin diagrams live on a 2-sphere with punctures.

Let us consider the \mathbb{Z}_2 symmetry which acts on the dimer torus with four fixed points. Modding-out by this action gives a sphere with four singular points. The zigzag paths of the original dimer map to lines on this sphere. There are two possible types of zigzags in the dimer graph:

- Closed zigzags which avoid the singular points. They map to closed lines on the sphere with nontrivial homotopy between the four punctures.
- Open zigzags that pass through singular points. They occur when the orientifold is lying on top of a bi-fundamental edge in the dimer diagram. In the vicinity of the orientifold point a local complex z coordinate can be chosen for which the \mathbb{Z}_2 action is $z \mapsto -z$. Modding-out this action eliminates half of the zigzag that passes through the origin. As a result such zigzags become open lines stretched between two singular points on the sphere.

Let us apply these ideas to some concrete models. First, consider the simple example of \mathbb{C}^3 . Figure 32 shows the three steps from the tiling to the sphere Harlequin diagram. \mathbb{C}^3 has three zigzags, represented in blue, green and yellow lines. All of

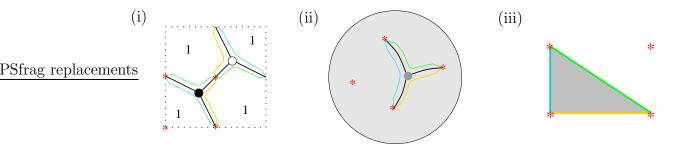


Figure 32: (i) \mathbb{C}^3 tiling with zigzags. (ii) Orientifold tiling of the sphere. (iii) \mathbb{C}^3 orientifold Harlequin diagram. The three open zigzags create a single loop.

them cross orientifold points, therefore they become open zigzags. Modding-out the involution gives (ii), with the three zigzags ending on three singular loci. The tiling here is drawn with a grey vertex to indicate that black and white nodes were mapped to one another. One can consider this graph as a "tiling" of the sphere by one face which contains the fourth orientifold point. The Harlequin diagram can be drawn on a plane, which gives (iii). The grey triangle corresponds to the superpotential term in the orientifolded theory. The three lines are the open zigzags. The (infinite) white face corresponds to the gauge group. In this case, the group is SO/Sp depending on the charge of the fixed point in it.

In general, the orientifolded Harlequin diagram will contain open and closed zigzags. Since zigzags come in pairs for every fixed point, we are left with a set of closed loops after combining them. Whenever an open zigzag crosses a singular point it changes color (this is for instance the case in Figure 32, where the loop touches three orientifold points). After drawing the zigzag lines, we can shade every other face. The shaded faces correspond to superpotential terms. The remaining white faces are the gauge groups. Whenever there is a fixed point in the middle of a white face, the corresponding gauge group is SO/Sp, depending on the charge. Bifundamentals arise from intersections of lines. (Anti)symmetric fields are present whenever two zigzags touch at a singular point. Henceforth we follow the convention that the infinite face is white. One can always draw the diagram in this way. The sign parity of the configuration is simple equal to the number of shaded faces modulo two (this is in agreement with the sign rule of §3.1.1, which states that the sign parity is equal to the parity of half the number of superpotential terms in the parent theory). Anomaly cancellation can be ensured by adding extra chiral multiplets if necessary.

We conclude by listing the orientifolded Harlequin diagrams for the examples in §3.2.3.

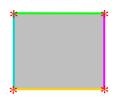


Figure 33: The conifold. The (infinite) white face contains no orientifold, and thus it corresponds to a U(N) gauge group. The intersections of the four open zigzags give four (anti)symmetric fields as listed in Table 2.

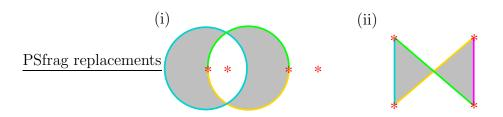


Figure 34: (i)-(ii) Two different orientifolds of $\mathbb{C}^2/\mathbb{Z}_2 \times \mathbb{C}$. They correspond to Figure 5 and Figure 6, respectively.

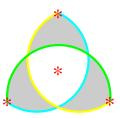


Figure 35: $\mathbb{C}^3/\mathbb{Z}_3$. There are two white faces and one of them contains an orientifold. Thus, the gauge group is $SO/Sp \times U$. The matter content can also be read off from the diagram: three bi-fundamentals from the intersections and three (anti)symmetric fields from the orientifolds as in Table 5.




Figure 36: Left: The Suspended Pinch Point theory. We simply add one more loop to the \mathbb{C}^3 diagram. Right: The $L^{1,5,2}$ Harlequin diagram. There is a single loop which intersects itself six times and crosses the four orientifold points.

C. L^{aba} theories

In this Appendix, we consider the generically singular L^{aba} spaces.²⁷ These are in the L^{abc} family for which explicit metrics are known [109, 110]. Probing a real cone over L^{aba} spaces with D3-branes gives interesting gauge theories [35, 20, 23]. The T-dual theory is an *elliptic model*, i.e. Type IIA $\mathcal{N} = 1$ Hanany-Witten setup [16] which contains a NS5-branes with world-volume along 012345 and b NS5'-branes along 012389. D4-branes (along 01236) are suspended between the five-branes. There are $2 \times (a + b)$ bi-fundamental fields. There are also adjoints whenever two adjacent fivebranes are parallel. We have referred to these Type IIA constructions extensively. In this appendix we explain how they can be translated into harlequin and shiver diagrams, which can then be orientifolded following the rules we have presented in the paper.

Figure 37 shows two simple examples.

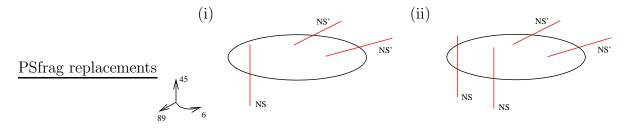


Figure 37: (i) $L^{1,2,1}$ = the Suspended Pinch Point. (ii) $L^{2,2,2} = \text{conifold}/\mathbb{Z}_2$.

Since we have been discussing orientifolds from the dimer point of view, the question immediately arises: can this Type IIA picture be easily translated to the language of brane tilings? The answer is yes. In order to show this, we work with Harlequin diagrams (of the dimer). The simple rules for constructing the diagrams are the following:

- Start with an empty box for the fundamental cell of the tiling torus. In the following, we heuristically identify the horizontal circular direction with x^6 of the elliptic models.
- Draw a horizontal line. We choose the convention that it is directed to the left.
- Draw vertical lines for the NS5-branes. The direction should be upward for NS and downward for NS' branes.
- Draw another horizontal line going to the right. It should go around the nontrivial vertical torus cycle whenever two adjacent five-branes are parallel.

 $^{^{27}}a$ and b are positive integers with $a \leq b$.

To illustrate our ideas, this is demonstrated for the SPP in Figure 38. The resulting tiling can be seen in Figure 39.

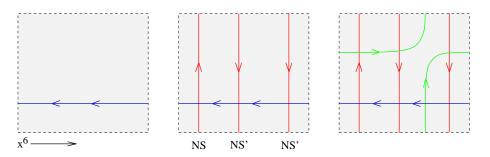


Figure 38: Constructing the Harlequin diagram (of the dimer) of SPP. (i) First step: a horizontal blue line. (ii) Second step: adding NS and NS' branes. (iii) Last step: another "horizontal" green line which wraps the vertical cycle between two identical NS'-branes.

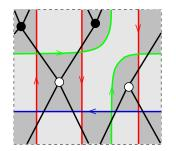


Figure 39: The Harlequin diagram and the tiling of SPP.

Elliptic models can be orientifolded by including O6-planes. The \mathbb{Z}_2 symmetry acts on the x^6 direction and reduces it to an interval with two orientifold planes at the ends. Several orientifolds from this class were constructed in [56, 57, 58, 59]. There are two fixed points on the x^6 circle, which determine the horizontal coordinates of the fixed points in the dimer diagram. As an example, we take the orientifold of SPP in Figure 40. This has been discussed in detail in [59] (see Figure 3 there). The four fixed points in the tiling are presented in Figure 40. We immediately see that a and b are related to the O6-plane passing through the NS-brane in Figure 40. Similarly, c and d correspond to the O6 between the two NS'-branes.

Intuitively, the fork configuration corresponds to the case when we set opposite charges for those orientifolds in the tiling which then become the same O6 in the Type IIA picture after T-duality (i. e. they are at the same horizontal position).

Finally, we briefly describe an alternative perspective on these theories, given shivers in the mirror. The toric diagram contains no internal points, and thus the

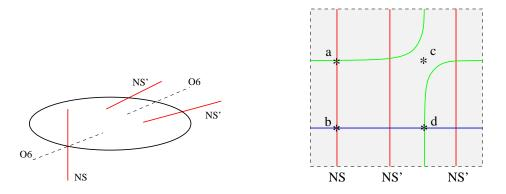


Figure 40: Left: Orientifolding SPP. Right: Four fixed points in the Harlequin diagram.

Riemman surface Σ_0 of the mirror is a sphere. The azimuthal angle of this sphere can be identified with x^6 .

The shiver is an even sided polygon with double lines. It looks like a ring with "bubbles" (see Figure 41). There is one bubble for each NS and NS' brane. The parity of the position of the bubble on the polygon distinguishes between the two fivebranes. The conifold shiver (Figure 18) consists of two bubbles. On the other hand, the SPP shiver (Figure 23) has three bubbles and an empty place. Seiberg duality moves the bubbles around while keeping the number of each type fixed. This nicely matches the Type IIA picture where the NS5-branes are moving.

Orientifolding the shiver is relatively straightforward: the orientifold line cuts the ring into two identical pieces. This can only be achieved if the bubbles are arranged via Seiberg duality in a symmetric fashion. We leave the details to the interested reader.

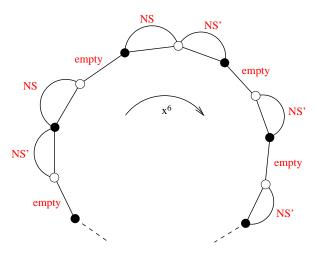


Figure 41: Shiver for a generic L^{aba} . The diagram contains a + b "bubbles".

References

- I. R. Klebanov and E. Witten, "Superconformal field theory on threebranes at a Calabi-Yau singularity," Nucl. Phys. B 536 (1998) 199 [arXiv:hep-th/9807080].
- [2] D. R. Morrison and M. R. Plesser, "Non-spherical horizons. I," Adv. Theor. Math. Phys. 3, 1 (1999) [arXiv:hep-th/9810201].
- [3] J. P. Gauntlett, D. Martelli, J. Sparks and D. Waldram, "Sasaki-Einstein metrics on S(2) x S(3)," Adv. Theor. Math. Phys. 8, 711 (2004) [arXiv:hep-th/0403002].
- [4] J. P. Gauntlett, D. Martelli, J. F. Sparks and D. Waldram, "A new infinite class of Sasaki-Einstein manifolds," Adv. Theor. Math. Phys. 8, 987 (2006)
 [arXiv:hep-th/0403038].
- [5] J. P. Gauntlett, D. Martelli, J. Sparks and D. Waldram, "Supersymmetric AdS backgrounds in string and M-theory," arXiv:hep-th/0411194.
- [6] D. Martelli and J. Sparks, "Toric geometry, Sasaki-Einstein manifolds and a new infinite class of AdS/CFT duals," Commun. Math. Phys. 262, 51 (2006) [arXiv:hep-th/0411238].
- [7] S. Benvenuti, S. Franco, A. Hanany, D. Martelli and J. Sparks, "An infinite family of superconformal quiver gauge theories with Sasaki-Einstein duals," JHEP 0506, 064 (2005) [arXiv:hep-th/0411264].
- [8] I. R. Klebanov and M. J. Strassler, "Supergravity and a confining gauge theory: Duality cascades and χ SB-resolution of naked singularities," JHEP **0008**, 052 (2000) [arXiv:hep-th/0007191].
- [9] S. Franco, A. Hanany and A. M. Uranga, "Multi-flux warped throats and cascading gauge theories," JHEP 0509, 028 (2005) [arXiv:hep-th/0502113].
- [10] D. Berenstein, C. P. Herzog, P. Ouyang and S. Pinansky, "Supersymmetry breaking from a Calabi-Yau singularity," JHEP 0509, 084 (2005) [arXiv:hep-th/0505029].
- [11] S. Franco, A. Hanany, F. Saad and A. M. Uranga, "Fractional branes and dynamical supersymmetry breaking," JHEP 0601, 011 (2006) [arXiv:hep-th/0505040].
- [12] M. Bertolini, F. Bigazzi and A. L. Cotrone, "Supersymmetry breaking at the end of a cascade of Seiberg dualities," Phys. Rev. D 72, 061902 (2005) [arXiv:hep-th/0505055].
- [13] G. Aldazabal, L. E. Ibanez, F. Quevedo and A. M. Uranga, "D-branes at singularities: A bottom-up approach to the string embedding of the standard model," JHEP 0008, 002 (2000) [arXiv:hep-th/0005067].
- [14] D. Berenstein, V. Jejjala and R. G. Leigh, "The standard model on a D-brane," Phys. Rev. Lett. 88, 071602 (2002) [arXiv:hep-ph/0105042].

- [15] H. Verlinde and M. Wijnholt, "Building the standard model on a D3-brane," JHEP 0701, 106 (2007) [arXiv:hep-th/0508089].
- [16] A. Hanany and E. Witten, "Type IIB superstrings, BPS monopoles, and three-dimensional gauge dynamics," Nucl. Phys. B 492, 152 (1997) [arXiv:hep-th/9611230].
- [17] A. Hanany and K. D. Kennaway, "Dimer models and toric diagrams," arXiv:hep-th/0503149.
- [18] S. Franco, A. Hanany, K. D. Kennaway, D. Vegh and B. Wecht, "Brane dimers and quiver gauge theories," JHEP 0601 (2006) 096 [arXiv:hep-th/0504110].
- [19] K. D. Kennaway, "Brane Tilings," arXiv:0706.1660 [hep-th].
- [20] S. Franco, A. Hanany, D. Martelli, J. Sparks, D. Vegh and B. Wecht, "Gauge theories from toric geometry and brane tilings," JHEP 0601, 128 (2006) [arXiv:hep-th/0505211].
- [21] A. Hanany and D. Vegh, "Quivers, tilings, branes and rhombi," arXiv:hep-th/0511063.
- [22] B. Feng, Y. H. He, K. D. Kennaway and C. Vafa, "Dimer models from mirror symmetry and quivering amoebae," arXiv:hep-th/0511287.
- [23] A. Butti, D. Forcella and A. Zaffaroni, "The dual superconformal theory for L(p,q,r) manifolds," JHEP 0509, 018 (2005) [arXiv:hep-th/0505220].
- [24] A. Butti and A. Zaffaroni, "R-charges from toric diagrams and the equivalence of a-maximization and Z-minimization," JHEP 0511, 019 (2005) [arXiv:hep-th/0506232].
- [25] S. Franco and D. Vegh, "Moduli spaces of gauge theories from dimer models: Proof of the correspondence," JHEP 0611, 054 (2006) [arXiv:hep-th/0601063].
- [26] A. Hanany, C. P. Herzog and D. Vegh, "Brane tilings and exceptional collections," JHEP 0607, 001 (2006) [arXiv:hep-th/0602041].
- [27] I. Garcia-Etxebarria, F. Saad and A. M. Uranga, "Quiver gauge theories at resolved and deformed singularities using dimers," JHEP 0606 (2006) 055 [arXiv:hep-th/0603108].
- [28] A. Butti, "Deformations of toric singularities and fractional branes," JHEP 0610, 080 (2006) [arXiv:hep-th/0603253].
- [29] A. Butti, D. Forcella and A. Zaffaroni, "Deformations of conformal theories and non-toric quiver gauge theories," JHEP 0702, 081 (2007) [arXiv:hep-th/0607147].

- [30] Y. Imamura, H. Isono, K. Kimura and M. Yamazaki, "Exactly marginal deformations of quiver gauge theories as seen from brane tilings," [arXiv:hep-th/0702049].
- [31] R. Kenyon, "An introduction to the dimer model," arXiv:math/0310326 [math.CO]
- [32] R. Kenyon, A. Okounkov and S. Sheffield, "Dimers and Amoebae," [arXiv:math-ph/0311005].
- [33] M. R. Douglas and G. W. Moore, "D-branes, Quivers, and ALE Instantons," [arXiv:hep-th/9603167].
- [34] M. R. Douglas, B. R. Greene and D. R. Morrison, "Orbifold resolution by D-branes," Nucl. Phys. B 506, 84 (1997) [arXiv:hep-th/9704151].
- [35] S. Benvenuti and M. Kruczenski, "From Sasaki-Einstein spaces to quivers via BPS geodesics: L(p,q|r)," JHEP 0604, 033 (2006) [arXiv:hep-th/0505206].
- [36] S. Benvenuti and M. Kruczenski, "Semiclassical strings in Sasaki-Einstein manifolds and long operators in $\mathcal{N} = 1$ gauge theories," JHEP **0610**, 051 (2006) [arXiv:hep-th/0505046].
- [37] S. Benvenuti, B. Feng, A. Hanany and Y. H. He, "Counting BPS operators in gauge theories: Quivers, syzygies and plethystics," [arXiv:hep-th/0608050].
- [38] B. Feng, A. Hanany and Y. H. He, "Counting gauge invariants: The plethystic program," JHEP 0703, 090 (2007) [arXiv:hep-th/0701063].
- [39] G. Pradisi and A. Sagnotti, "Open String Orbifolds," Phys. Lett. B 216, 59 (1989).
- [40] G. Pradisi and A. Sagnotti, "Orbifolds and Open Strings,"
- [41] C. Angelantonj, M. Bianchi, G. Pradisi, A. Sagnotti and Y. S. Stanev, "Chiral asymmetry in four-dimensional open- string vacua," Phys. Lett. B 385, 96 (1996) [arXiv:hep-th/9606169].
- [42] E. G. Gimon and J. Polchinski, "Consistency Conditions for Orientifolds and D-Manifolds," Phys. Rev. D 54, 1667 (1996) [arXiv:hep-th/9601038].
- [43] A. Dabholkar and J. Park, "An Orientifold of Type IIB Theory on K3," Nucl. Phys. B 472, 207 (1996) [arXiv:hep-th/9602030].
- [44] E. G. Gimon and C. V. Johnson, "K3 Orientifolds," Nucl. Phys. B 477, 715 (1996) [arXiv:hep-th/9604129].
- [45] G. Aldazabal, A. Font, L. E. Ibanez and G. Violero, "D = 4, N = 1, Type IIB orientifolds," Nucl. Phys. B 536, 29 (1998) [arXiv:hep-th/9804026].
- [46] L. E. Ibanez, R. Rabadan and A. M. Uranga, "Anomalous U(1)'s in Type I and Type IIB D = 4, $\mathcal{N} = 1$ string vacua," Nucl. Phys. B **542**, 112 (1999) [arXiv:hep-th/9808139].

- [47] I. Brunner, A. Hanany, A. Karch and D. Lust, "Brane dynamics and chiral non-chiral transitions," Nucl. Phys. B 528, 197 (1998) [arXiv:hep-th/9801017].
- [48] J. Erlich, A. Hanany and A. Naqvi, "Marginal deformations from branes," JHEP 9903, 008 (1999) [arXiv:hep-th/9902118].
- [49] A. Hanany and A. Zaffaroni, "Issues on orientifolds: On the brane construction of gauge theories with SO(2n) global symmetry," JHEP **9907**, 009 (1999) [arXiv:hep-th/9903242].
- [50] B. Feng, A. Hanany and Y. H. He, "The Z(k) x D(k') brane box model," JHEP 9909, 011 (1999) [arXiv:hep-th/9906031].
- [51] B. Feng, A. Hanany and Y. H. He, "Z-D brane box models and non-chiral dihedral quivers," arXiv:hep-th/9909125.
- [52] J. Park, R. Rabadan and A. M. Uranga, "Orientifolding the conifold," Nucl. Phys. B 570 (2000) 38 [arXiv:hep-th/9907086].
- [53] A. Hanany and A. Zaffaroni, "Chiral symmetry from type IIA branes," Nucl. Phys. B 509 (1998) 145 [arXiv:hep-th/9706047].
- [54] A. M. Uranga, "Brane configurations for branes at conifolds," JHEP 9901, 022 (1999) [arXiv:hep-th/9811004].
- [55] K. Dasgupta and S. Mukhi, "Brane constructions, conifolds and M-theory," Nucl. Phys. B 551, 204 (1999) [arXiv:hep-th/9811139].
- [56] K. Landsteiner, E. Lopez and D. A. Lowe, "N = 2 supersymmetric gauge theories, branes and orientifolds," Nucl. Phys. B 507, 197 (1997) [arXiv:hep-th/9705199].
- [57] K. Landsteiner and E. Lopez, "New curves from branes," Nucl. Phys. B 516, 273 (1998) [arXiv:hep-th/9708118].
- [58] A. M. Uranga, "Towards mass deformed N = 4 SO(n) and Sp(k) theories from brane configurations," Nucl. Phys. B 526, 241 (1998) [arXiv:hep-th/9803054].
- [59] J. Park, R. Rabadan and A. M. Uranga, "N = 1 Type IIA brane configurations, chirality and T-duality," Nucl. Phys. B 570, 3 (2000) [arXiv:hep-th/9907074].
- [60] A. Keurentjes, "Classifying orientifolds by flat n-gerbes," JHEP 0107, 010 (2001) [arXiv:hep-th/0106267].
- [61] A. Hanany, B. Julia, A. Keurentjes, "Non Simply Laced Scalar Manifolds," unpublished
- [62] R. G. Leigh and M. Rozali, "Brane boxes, anomalies, bending and tadpoles," Phys. Rev. D 59, 026004 (1999) [arXiv:hep-th/9807082].

- [63] Y. Imamura, "Anomaly cancellations in brane tilings," JHEP 0606, 011 (2006), arXiv:hep-th/0605097.
- [64] Y. Imamura, "Global symmetries and 't Hooft anomalies in brane tilings," JHEP 0612, 041 (2006) [arXiv:hep-th/0609163].
- [65] S. Franco and A. M. Uranga, "Dynamical SUSY breaking at meta-stable minima from D-branes at obstructed geometries," JHEP 0606 (2006) 031 [arXiv:hep-th/0604136].
- [66] J. Park and A. M. Uranga, "A note on superconformal N = 2 theories and orientifolds," Nucl. Phys. B 542, 139 (1999) [arXiv:hep-th/9808161].
- [67] J. D. Lykken, E. Poppitz and S. P. Trivedi, "Chiral gauge theories from D-branes," Phys. Lett. B 416, 286 (1998) [arXiv:hep-th/9708134].
- [68] J. D. Lykken, E. Poppitz and S. P. Trivedi, "M(ore) on chiral gauge theories from D-branes," Nucl. Phys. B 520, 51 (1998) [arXiv:hep-th/9712193].
- [69] A. M. Uranga, "Local models for intersecting brane worlds," JHEP 0212 (2002) 058 [arXiv:hep-th/0208014].
- [70] C. Angelantonj and R. Blumenhagen, "Discrete deformations in type I vacua," Phys. Lett. B 473, 86 (2000) [arXiv:hep-th/9911190].
- [71] R. Blumenhagen, B. Kors and D. Lust, "Type I strings with F- and B-flux," JHEP 0102, 030 (2001) [arXiv:hep-th/0012156].
- [72] A. M. Uranga, "A new orientifold of C**2/Z(N) and six-dimensional RG fixed points," Nucl. Phys. B 577, 73 (2000) [arXiv:hep-th/9910155].
- [73] B. Feng, Y. H. He, A. Karch and A. M. Uranga, "Orientifold dual for stuck NS5 branes," JHEP 0106, 065 (2001) [arXiv:hep-th/0103177].
- [74] N. J. Evans, C. V. Johnson and A. D. Shapere, "Orientifolds, branes, and duality of 4D gauge theories," Nucl. Phys. B 505, 251 (1997) [arXiv:hep-th/9703210].
- [75] M. Aganagic, A. Karch, D. Lust and A. Miemiec, "Mirror symmetries for brane configurations and branes at singularities," Nucl. Phys. B 569, 277 (2000) [arXiv:hep-th/9903093].
- [76] A. Hanany and A. Iqbal, "Quiver theories from D6-branes via mirror symmetry," JHEP 0204, 009 (2002) [arXiv:hep-th/0108137].
- [77] B. Feng, A. Hanany, Y. H. He and A. Iqbal, "Quiver theories, soliton spectra and Picard-Lefschetz transformations," JHEP 0302 (2003) 056 [arXiv:hep-th/0206152].
- [78] K. Hori, A. Iqbal and C. Vafa, "D-branes and mirror symmetry," arXiv:hep-th/0005247.

- [79] K. Hori and C. Vafa, "Mirror symmetry," arXiv:hep-th/0002222.
- [80] O. Aharony and A. Hanany, "Branes, superpotentials and superconformal fixed points," Nucl. Phys. B 504, 239 (1997) [arXiv:hep-th/9704170].
- [81] O. Aharony, A. Hanany and B. Kol, "Webs of (p,q) 5-branes, five dimensional field theories and grid diagrams," JHEP 9801, 002 (1998) [arXiv:hep-th/9710116].
- [82] N. C. Leung and C. Vafa, "Branes and toric geometry," Adv. Theor. Math. Phys. 2, 91 (1998) [arXiv:hep-th/9711013].
- [83] G. Mikhalkin, "Amoebas of algebraic varieties," arXiv:math.AG/0108225
- [84] A. M. Uranga, "Chiral four-dimensional string compactifications with intersecting D-branes," Class. Quant. Grav. 20, S373 (2003) [arXiv:hep-th/0301032].
- [85] R. Blumenhagen, M. Cvetic, P. Langacker and G. Shiu, "Toward realistic intersecting D-brane models," Ann. Rev. Nucl. Part. Sci. 55, 71 (2005) [arXiv:hep-th/0502005].
- [86] R. Blumenhagen, B. Kors, D. Lust and S. Stieberger, "Four-dimensional String Compactifications with D-Branes, Orientifolds and Fluxes," arXiv:hep-th/0610327.
- [87] F. Marchesano, "Progress in D-brane model building," arXiv:hep-th/0702094.
- [88] F. Cachazo, B. Fiol, K. A. Intriligator, S. Katz and C. Vafa, "A geometric unification of dualities," Nucl. Phys. B 628 (2002) 3 [arXiv:hep-th/0110028].
- [89] K. Intriligator and N. Seiberg, "The runaway quiver," JHEP 0602, 031 (2006) [arXiv:hep-th/0512347].
- [90] A. Birini and D. Forcella, "Comments on the non-conformal gauge theories dual to Y^{p,q} manifolds," JHEP 0606, 050 (2006) [arXiv:hep-th/0603245].
- [91] I. Garcia-Etxebarria, F. Saad and A. M. Uranga, "Supersymmetry breaking metastable vacua in runaway quiver gauge theories," arXiv:0704.0166 [hep-th].
- [92] R. Argurio, M. Bertolini, S. Franco and S. Kachru, "Gauge/gravity duality and meta-stable dynamical supersymmetry breaking," JHEP 0701 (2007) 083 [arXiv:hep-th/0610212].
- [93] R. Argurio, M. Bertolini, S. Franco and S. Kachru, "Metastable vacua and D-branes at the conifold," arXiv:hep-th/0703236.
- [94] I. Affleck, M. Dine and N. Seiberg, "Dynamical Supersymmetry Breaking In Supersymmetric QCD," Nucl. Phys. B 241, 493 (1984).
- [95] B. Feng, S. Franco, A. Hanany and Y. H. He, "Unhiggsing the del Pezzo," JHEP 0308, 058 (2003) [arXiv:hep-th/0209228].

- [96] M. Wijnholt, "Geometry of particle physics," arXiv:hep-th/0703047.
- [97] Y. E. Antebi and T. Volansky, "Dynamical supersymmetry breaking from simple quivers," arXiv:hep-th/0703112.
- [98] M. Haack, D. Krefl, D. Lust, A. Van Proeyen and M. Zagermann, "Gaugino condensates and D-terms from D7-branes," JHEP 0701 (2007) 078 [arXiv:hep-th/0609211].
- [99] B. Florea, S. Kachru, J. McGreevy and N. Saulina, "Stringy instantons and quiver gauge theories," arXiv:hep-th/0610003.
- [100] N. Akerblom, R. Blumenhagen, D. Lust, E. Plauschinn and M. Schmidt-Sommerfeld, "Non-perturbative SQCD Superpotentials from String Instantons," JHEP 0704 (2007) 076 [arXiv:hep-th/0612132].
- [101] M. Bianchi, F. Fucito and J. F. Morales, "D-brane Instantons on the T^6/Z_3 orientifold," arXiv:0704.0784 [hep-th].
- [102] R. Blumenhagen, M. Cvetic and T. Weigand, "Spacetime instanton corrections in 4D string vacua - the seesaw mechanism for D-brane models," Nucl. Phys. B 771 (2007) 113 [arXiv:hep-th/0609191].
- [103] L. E. Ibanez and A. M. Uranga, "Neutrino Majorana masses from string theory instanton effects," JHEP 0703 (2007) 052 [arXiv:hep-th/0609213].
- [104] M. Cvetic, R. Richter and T. Weigand, "Computation of D-brane instanton induced superpotential couplings: Majorana masses from string theory," arXiv:hep-th/0703028.
- [105] R. Argurio, M. Bertolini, G. Ferretti, A. Lerda and C. Petersson, "Stringy Instantons at Orbifold Singularities," arXiv:0704.0262 [hep-th].
- [106] L. E. Ibanez, A. N. Schellekens and A. M. Uranga, "Instanton Induced Neutrino Majorana Masses in CFT Orientifolds with MSSM-like spectra," arXiv:0704.1079 [hep-th].
- [107] O. J. Ganor, "A note on zeroes of superpotentials in F-theory," Nucl. Phys. B 499 (1997) 55 [arXiv:hep-th/9612077].
- [108] M. Bianchi and E. Kiritsis, "Non-perturbative and Flux superpotentials for Type I strings on the Z_3 orbifold," arXiv:hep-th/0702015.
- [109] M. Cvetic, H. Lu, D. N. Page and C. N. Pope, New Einstein-Sasaki spaces in five and higher dimensions, arXiv:hep-th/0504225.
- [110] D. Martelli and J. Sparks, Toric Sasaki-Einstein metrics on S2 X S3, Phys. Lett. B 621, 208 (2005) [arXiv:hep-th/0505027]