Coupling between magnetic ordering and structural instabilities in perovskite biferroics: A first-principles study

Nirat Ray and Umesh V. Waghmare

Theoretical Sciences Unit

Jawaharlal Nehru Centre for Advanced Scientific Research Jakkur PO, Bangalore 560 064, India

(Dated: November 13, 2018)

We use first-principles density functional theory-based calculations to investigate structural instabilities in the high symmetry cubic perovskite structure of rare-earth (R = La, Y, Lu) and Bi-based biferroic chromites, focusing on Γ and R point phonons of states with para-, ferro-, and antiferromagnetic ordering. We find that (a) the structure with G-type antiferromagnetic ordering is most stable, (b) the most dominant structural instabilities in these oxides are the ones associated with rotations of oxygen octahedra, and (c) structural instabilities involving changes in Cr-O-Cr bond angle depend sensitively on the changes in magnetic ordering. The dependence of structural instabilities on magnetic ordering can be understood in terms of how super-exchange interactions depend on the Cr-O-Cr bond angles and Cr-O bond lengths. We demonstrate how adequate buckling of Cr-O-Cr chains can favour ferromagnetism. Born effective charges (BEC) calculated using the Berry phase expression are found to be anomalously large for the A-cations, indicating their chemical relevance to ferroelectric distortions.

I. INTRODUCTION

A ferroic is a material which exhibits spontaneous and switchable ordering of electric polarization or magnetization or elastic strain. Materials exhibiting more than one of such orderings termed 'multiferroics'- have recently become the focus of much research¹. Most of the biferroics investigated in recent years are ABO_3 oxides with perovskite structure. The d^0 -ness or the zero occupancy of tranistion metal B cation is known chemically to favor ferroelectricity². Hence, the availability of transition metal *d*-electrons in the perovskite oxides necessary for magnetism, reduces the tendency for off-centering ferroelectric distortions² making multiferroics relatively rare. How the ordering of d-electronic spins of the B cation influence ferroelectric or other competing structural instabilities has not vet been explored and understood. The coupling between magnetic ordering and structural instabilities is expected to involve interesting physics and is of direct relevance to technological applications³ such as multiple state memory elements and novel memory media.

There are at least three families of high temperature biferroic materials. Bi- based perovskite oxides, like $BiMnO_3^4$, $BiCrO_3^5$, and $BiFeO_3^{6,7}$ are known to be promising biferroics. Ferroelectricity in these materials arises from the stereochemical activity of the 6s lone pair electrons of Bi. Hexagonal rare earth manganates $LnMnO_3$ and $InMnO_3$ are biferroics which exhibit improper or geometric ferroelectricity^{8,9,10,11}. Rare earth chromites $LnCrO_3^{12,13}$ (with Ln = Ho, Er, Tm, Yb, Lu or Y) have been recently shown to be biferroic; YCrO₃ has been shown¹² to exhibit canted antiferromagnetic behavior below 140 K and a ferroelectric transition around 473 K. Similarly, LuCrO₃ becomes a canted antiferromagnet below 115 K, and is ferroelectric below 488 K¹³. The absence of any ferroelctricity in LaCrO₃, has been attributed to the large size of the ${\rm La^{3+}}$ ion, in comparison with ${\rm Y^{3+}}$.

However, small values of polarization reported for these materials (about $2\mu C/cm^2$ for $YCrO_3^{12}$ and $6\mu C/cm^2$ of BiFeO₃⁷) inspite of large A-cation offcentering distortions remain a puzzle. More recently¹⁴, a new concept of 'local non-centrosymmetry' in YCrO₃ has been proposed to account for the small value of polarization observed. Perovskite oxides are known to have many competing structural instabilities¹⁵ and this competition is further enriched by the magnetic instabilities. The coupling and competition between various magnetic and structural ordering can be partly responsible for weak ferroelectricity or the possibility of local non-centrosymmetry. Our goal here is to investigate this issue through determination of various structural instabilities for different magnetic orderings, with a focus on rare earth chromites.

We present results of detailed electronic structure and frozen phonon (at the Γ and R points) calculations for a set of five materials (LuCrO₃, YCrO₃, LaCrO₃, BiCrO₃ and $YFeO_3$) in the cubic phase with three different magnetic orderings (para-, ferro- and antiferromagnetic). In Section II, we briefly describe the methods used in calculations here. In section III, we report results for structural energetics, the electronic density of states (DOS) and the Born Effective charges (BEC) for the cubic phase of these materials with different magnetic orderings. In Section IV, we report results for structural instabilities in chromites and compare them with those in a related compound $YFeO_3$. Since the many-electron correlations are important in magnetic oxides, we estimate their effects on the structural instabilities through use of the Hubbard parameter U¹⁶. Using our results for structural instabilities, we show how certain nonpolar structural instabilities can cooperatively stabilize ferromagnetism. Our work reveals how the structural instabilities of these biferroic oxides depend on the size of A-cation (with the same B-cation), and a change in B-cation. We interpret the results using arguments based on superexchange¹⁷, and the well-known Goodenough-Kanamori rules¹⁸. Finally, we summarize in Section V.

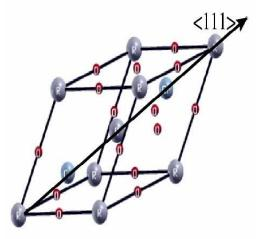


FIG. 1: Perovskite structure: Cell doubled along the $\langle 111 \rangle$ direction, to represent G-type antiferroamgnetic ordering.

II. METHODOLOGY

Our calculations are based on first-principles pseudopotential based Density Functional Theory within a generalized gradient approximation $(GGA)^{19}$ as implemented in the PWSCF package²⁰. The interaction between ions and electrons is approximated with ultrasoft pseudopotentials²¹ treating explicitly 11 electrons $[(n-1)s^2 (n-1)p^6 (n-1)d^1 \text{ and } ns^2]$ in the valence shell of Lu(n=6), La(n=6) and Y(n=5). We consider 6 valence electrons for Oxygen $[2s^22p^4]$ and 14 electrons for Cr $[3s^23p^63d^54s^1]$. We used a plane wave basis with kinetic energy cut off of 25 Ryd (150 Ryd) to represent wave functions (density). For cubic structures, we sample the Brillouin zone using a $5 \times 5 \times 5$ Monkhorst Pack Mesh²². and a denser mesh $(6 \times 6 \times 6)$ and higher energy cut-off (30 Ryd) for energy differences. Phonon frequencies calculated with these larger parameters do not differ much from those calculated with a lower cut-off. We perform spin polarised calculations by initializing different spins on neighbouring magnetic ions; For paramagnetic ordering we initialise a zero spin on Cr ions. To represent antiferromagnetic ordering, the unit cell is doubled along the $\langle 111 \rangle$ direction (see Fig1). To investigate structural instabilities in the prototype cubic structure, we determine its dynamical matrix using frozen phonon calculations. We use a finite difference form of the first derivative to compute an element of the force constant matrix:

$$K_{i\alpha j\beta} = -\frac{\partial F_{i\alpha}}{\partial u_{j\beta}}$$

TABLE I: Lattice constants of various oxides in the cubic perovskite structure with experimental unit cell volumes.

| | | | Stress(GPa | a) |
|--------------------------|------------|--------|-------------|--------|
| | a (A) | PM | $_{\rm FM}$ | AFM |
| $LuCrO_3$ | 3.77 | -4.712 | 3.302 | 1.429 |
| $YCrO_3$ | 3.79 | -3.875 | 3.883 | 2.240 |
| $LaCrO_3$ | 3.88 | -7.043 | -0.083 | -1.564 |
| $YFeO_3$ | 3.83^{a} | -15.8 | -5.9 | 2.5 |
| BiCrO_3 | 3.85^{b} | -15.4 | -9.7 | -11.2 |

 a Ref.²⁵.

 ${}^{b}\mathrm{Ref.}^{4}.$

=

$$= -\frac{F_{i\alpha}(u_{j\beta} = \Delta) - F_{i\alpha}(u_{j\beta} = -\Delta)}{2\Delta} \quad (1)$$

where $F_{i\alpha}$ is the Hellman-Feynman force acting on the i^{th} atom in α direction, and, $u_{j\beta}$ the displacement of the j^{th} atom in β direction with respect to the equilibrium structure. We used $\Delta=0.04$ Å, about 1% of the lattice constant. The dynamical matrix is then calculated from the force constant matrix,

$$D_{i\alpha j\beta} = \frac{K_{i\alpha j\beta}}{\sqrt{m_i m_j}},\tag{2}$$

whose eigenvalues correspond to the square of the phonon frequencies (ω^2) .

In periodic systems, the dynamical charge tensor or Born effective charge tensor can be defined²³ as the coefficient of proportionality between the macroscopic polarization created in direction β and a rigid displacement of the sublattice of atoms j in direction α ,

$$Z*_{j,\alpha\beta} = \Omega_o \frac{\partial P_\beta^{el}}{\partial u_{j,\alpha}},\tag{3}$$

 Ω_o being the unit cell volume. The polarization is determined using the berry phase formalism²⁴ as implemented in the PWSCF package.

III. PROPERTIES OF THE CUBIC PEROVSKITE STRUCTURE

We have determined electronic structure of RCrO₃ compounds (R=Y, Lu, La) in the high symmetry cubic structure with different magnetic orderings. This is accomplished through calculations with different initial guesses for atomic spin polarization and optimizing with respect to spin density. All our calculations are for the experimental unit cell volumes, as ferroelectricity is known to be sensitive to lattice constants or pressure (see lattice constants listed in Table I). In many magnetic compounds, a change of magnetic ordering causes a stress which induces a structural distortion²⁶. This concept of 'magnetic stress' was introduced to describe structural phase transitions that are induced by magnetic ordering, and applied to materials with degenerate (usual e_q)

orbitals²⁷. In these materials as well, a change in magnetic ordering (with fixed lattice parameters) produces a change in stress (see Table I). For LuCrO₃ and YCrO₃, the introduction of spin polarization produces a change from compressive stress in the paramagnetic phase to a tensile stress, with stress being minimum in the antiferromagnetic structure (the lowest energy ordering). In LaCrO₃, the stress remains compressive with all three magnetic orderings.

A. Electronic structure of $YCrO_3$, $LuCrO_3$ and $LaCrO_3$

1. Cubic Paramagnetic(PM) Structure

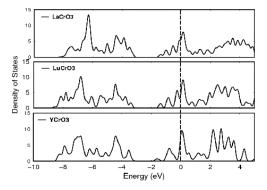


FIG. 2: Density of States for cubic PM YCrO₃, LuCrO₃ and LaCrO₃. The fermi level (indicated by a dashed line) has been set to zero in all the three cases.

First, we present results for the highest symmetry cubic structure with no spin polarization. Although this state is experimentally inaccessible, it provides a useful reference for understanding the spin-polarized structures discussed later in the paper. The plotted energy range is from -10 to 4 eV, and the lower lying semicore states have been omitted for clarity. In the PM cubic YCrO₃, $LuCrO_3$ and $LaCrO_3$, (see Fig 2) there is high density of electronic states at the Fermi level, driving the system towards a Stoner instability²⁸. This suggests that this phase should be unstable with respect to spin polarization and/or structural distortions. The contribution of various orbitals to the DOS can be understood better by examining the orbital projected density of states (see Fig 3) which show that, the contribution between -8 to -3 eV is mainly from Oxygen 2p orbitals. Cr d-orbitals contribute predominantly to the peaks at the Fermi level. In contrast, the contribution from the Lu d-orbitals is substantial only 2eV above the Fermi level.

2. Cubic Ferromagnetic(FM) Structure

Ferromagnetic cubic structure is simulated by initializing spins on both Cr ions in the same direction. In

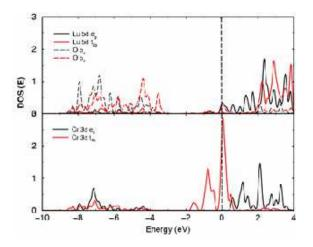


FIG. 3: Orbital resolved density of states for cubic PM LuCrO₃. The high density of states at the Fermi level hints that it is an unstable phase.

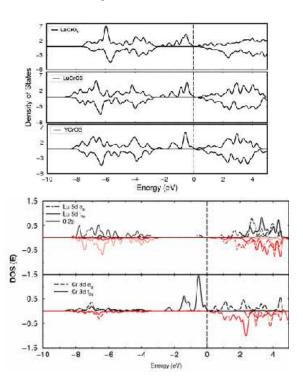


FIG. 4: Total and orbital resolved Density of states for cubic ferromagnetic YCrO₃, LuCrO₃ and LaCrO₃ with the Fermi level set to zero in all the three cases.

all chromites studied here, the ferromagnetic structures have a magnetic moment of 3 μ_B in accordance with the Hund's rule value expected for a d³ configuration. The majority spins are represented by the solid line on the positive Y axis, and the minority spins on the negative Y axis. The introduction of spin polarization reduces the energy by approximately 2 eV per unit cell. The source of stabilization is clear from the density of states (see Fig 4) which reveals opening of a gap at the Fermi level. The states corresponding to non-magnetic atoms are unchanged in comparison with PM ordering. The down-spin Cr 3d states are split off from the O 2p states creating a wide gap for the minority states. The up-spin Cr 3d states hybridize with the O 2p states and there is a very small gap for the majority carriers. The density of electronic states at the Fermi level is still finite having a small contribution from the Cr d-orbitals. This hints that either the ferromagnetic phase may not be the most stable, and that either an antiferromagnetic (AFM) spin arrangement could lower the energy of the system, or that the cubic structure is unstable and a structural distortion will lower the energy of the system. Since Cr³⁺ is a d^3 ion, it is Jahn-Teller inactive, and the structural distortions (if any) probably involve the A-cation (at the corners), or the oxygen anions.

3. Antiferromagnetic Structure

We simulated antiferromagnetic structure by initializing antiparallel spins on the two Cr ions in the supercell. It is well known that, the superexchange between e_g orbitals of adjacent ions connected through oxygen with a 180° metal-oxygen-metal bond angle, is much stronger than the interaction between the corresponding t_{2g} orbitals, since the former is mediated by stronger dp σ bonds as compared to the weaker dp π bonds in the latter^{17,18}. So, we expect a superexchange interaction in which there is a weak coupling between the t_{2g} orbitals of the adjacent Cr atoms giving rise to an antiferromagnetic interaction. Further, this coupling will be stronger in the cubic structure as the bond angle between Cr-O-Cr is 180°, as compared to a distorted structure. From su-

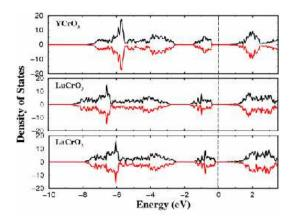


FIG. 5: Density of states for antiferromagnetic $YCrO_3$, $LuCrO_3$ and $LaCrO_3$.

perexchange arguments applied to d^3 configurations, the structure with G-type antiferromagnetic ordering having rhombohedral symmetry should be most stable. We consider collinear spins assuming that the canting of the spins would be small. We find that the AFM structure is lower in energy by about 0.4 eV than the FM phase. We note that this gain in energy by FM ordering with respect to PM ordering is much more (around 2eV) than the gain in energy in going from the FM to the AFM structure (see Table III). LuCrO₃, like YCrO₃, is also found to be insulating with the introduction of a gap at the Fermi level (see Fig. 5). Both spin channels have identical density of states consistent with an AFM spin arrangement.

From the orbital projected density of states for AFM arrangement, we find that the t_{2g} orbitals of Cr are fully occupied (and constitute the HOMO), whereas the e_g orbitals are unoccupied. Although the LUMO consists of Cr d-orbitals (about 2eV above the Fermi level), the Lu d states also appear within the same energy range (see Fig. 6).

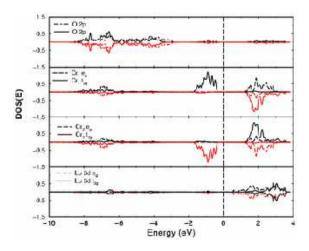


FIG. 6: Orbital resolved density of states for antiferromagnetic $LuCrO_3$.

B. Born Effective Charge (BEC)

The effective charge tensors have been calculated from polarization differences between the perfect and distorted structures in the AFM phase. The anomalous values of Z^* so obtained indicate that a large force is felt by a given ion due to small macroscopic electric field, thus favoring a tendency for off-centering and toward a polarized ground state. The effective charge of the A-cation (see Table II) is about the same for the three cases. For LaCrO₃, we find a larger BEC on Cr and one of the oxygen atom moving along the bond. This is possibly because of larger Cr-O bond length (arising from larger size of La cation, see Table III) and correspondingly greater contribution from the long-range charge transfer. We expect from this, that the superexchange interaction in LaCrO₃ should be stronger as well.

TABLE II: The XX component of Born effective charge tensor for AFM LaCrO₃, LuCrO₃ and YCrO₃. Nominal charges are indicated in brackets.

| | $Z^*{}_A$ | $Z^*{}_B$ | Z^*O_x | $Z^*O_{y,z}$ |
|-----------|-----------|-----------|-----------|--------------|
| $LuCrO_3$ | 4.42(3) | 3.43(3) | -2.56(-2) | -2.62(-2)) |
| $YCrO_3$ | 4.45(3) | 3.44(3) | -2.62(-2) | -2.66(-2)) |
| $LaCrO_3$ | 4.5(3) | 3.76(3) | -3.82(-2) | -2.22(-2)) |

TABLE III: Relative Energies of different Magnetic phases, Cr-O bond lengths, and Neel's temperatures for cubic LuCrO₃, YCrO₃ and LaCrO₃ (Energy of the PM phase has been set to zero).

| | \mathbf{PM} | \mathbf{FM} | G-AFM | Cr-O Bond length | T_N |
|-----------------|---------------|---------------------|----------------|------------------|-----------------------|
| $LuCrO_3$ | 0.0 | $1.89 \mathrm{eV}$ | 2.3 eV | 1.88(Å) | $115 \mathrm{~K}^{a}$ |
| $YCrO_3$ | 0.0 | $2.02~{\rm eV}$ | 2.4 eV | 1.90(A) | $140~{\rm K}^a$ |
| ${\rm LaCrO_3}$ | 0.0 | $2.04~{\rm eV}$ | $2.5~{\rm eV}$ | 1.94(Å) | $282~{\rm K}^b$ |

^aNeel's temperature taken from Ref. 12,13.

 b Ref. 4.

IV. STRUCTURAL INSTABILITIES

A. Coupling with Magnetic Ordering

In order to represent G-type antiferromagnetic ordering which has been shown to be most favourable energetically, we use a unit cell doubled along the $\langle 111 \rangle$ direction. We determine structural instabilities in this structure with different magnetic orderings. A single unit cell has 10 atoms which results in 30 phonon branches: 3 accoustic (which have zero frequency at k=(0,0,0)) and 27 optical, some of which are triply degenerate. We are interested mainly in optical modes with imaginary phonon frequencies corresponding to instabilities in the structure. Doubling the unit cell along the $\langle 111 \rangle$ direction, gives us access to zone boundary phonon modes (R-point) which form the dominant structural instabilities in this structure, along with the zone-center modes.

In the paramagnetic phase, both YCrO₃ and LuCrO₃ exhibit a zone center instability at 116.5 and 144.8 cm⁻¹ respectively, which is a polar mode (with Γ_{15} symmetry) involving mainly the off centering of A-cation. This instability, however, is absent in LaCrO₃. We find two instabilities in the FM phase: Γ_{15} and Γ_{25} modes. The non-polar Γ_{25} mode involves oxygen displacements only, and is strongly unstable in the FM phase. The Γ_{15} mode involves the A-cation (rare earth ion) moving in a direction opposite to that of the oxygen cage and Cr atom resulting in a ferroelectric polar structural distortion. Note that the Cr atom moves in the same direction as the oxygen ion, in contrast to the behavior of Ti ion in BaTiO₃¹⁵ and PbTiO₃²⁹, but similar to the behavior of Mn in BiMnO₃¹¹ and Cr in BiCrO₃⁴.

With AFM spin arrangement, for LuCrO₃, we find three triply degenerate instabilities, at 339.5 cm^{-1} , 145

 cm^{-1} and the weakest at around 60 cm^{-1} . For YCrO₃, the corresponding instabilities are at $309 \ cm^{-1}$, $140 \ cm^{-1}$ and 80 cm^{-1} respectively. The strongest instability (at around 300 cm^{-1} for the two materials) has R₂₅ symmetry and corresponds to rotation of the corner connected oxygen octahedra. The next instability is the ferroelectric Γ_{15} mode (around 140 cm^{-1}). The weakest instability (60 cm^{-1} for LuCrO₃ and 80 cm^{-1} for YCrO₃) has R_{15} symmetry and involves displacement of the Acations (Lu and Y for our case) and small oxygen displacements; these are antiparallel in neighbouring unit cells. In $LaCrO_3$, we find only two triply degenerate instabilities. The first instability at around 220 cm^{-1} corresponding to the oxygen rotations (the R_{25} mode) and the second close to 18 cm^{-1} having Γ_{15} symmetry (see Fig 7).

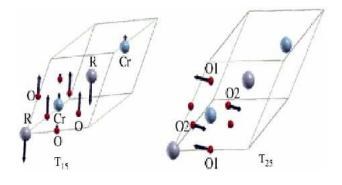


FIG. 7: Eigenvectors of the unstable Γ point phonon modes: Γ_{15} and Γ_{25} modes

For the rare earth chromites studied in this paper, unstable R-point modes in the AFM phase do not change significantly with magnetic ordering. Γ point instabilities in contrast depend strongly on magnetic ordering. Only the high frequency phonons are affected in going from para- to antiferromagnetic phase and all Γ_{15} and R_{15} modes are softer in the FM phase.

The Γ_{25} mode which brings about a significant change in the Cr-O-Cr as well as O-Cr-O bond angle shows a spectacular change with magnetic ordering. This mode, highly unstable in the ferromagnetic phase (at around 200 cm⁻¹) becomes stable at around 50 cm⁻¹ with para- and antiferromagnetic orderings. This behavior, although not as pronounced, is also seen for this mode in LaCrO₃. The R₂₅ instability, also involving a change in the Cr-O-Cr bond angle, is not affected by the change in magnetic ordering possibly because the O-Cr-O bond angle still remains unchanged.

Another significant change is observed for the R'_{25} mode, which involves a movement of the two B-cations (Cr in our case) in opposite directions. After introduction of spin-polarization, the R_{25} ' mode (close to 250 cm⁻¹ for PM phase) becomes more stable at around 400 cm⁻¹ for the FM and AFM phases.

We compare our results with the Bi-based biferroic chromite, BiCrO₃ and find a similar behavior of the Γ_{25} mode here as well. We thus attribute this behavior to the B cation (Cr ion for the chromites) and expect it to be their general behavior. To interpret the general trend in phonon frequencies (see Fig. 8), the following rules apply:

1. The modes which involve a change in the Cr-O-Cr bond angle (as well as O-Cr-O bond angle) are more stable in the AFM phases and are relatively less, or unstable, in the FM phase. This behaviour is seen in the Γ_{25} and Γ_{15} modes for LuCrO₃.

2. Secondly, the modes which involve a change in the Cr-O bond length tend to harden with the introduction of spin polarization, as observed for the R'_{25} and R'_{12} modes.

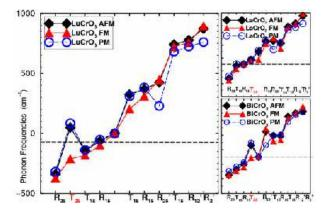


FIG. 8: Changes in phonon frequencies of cubic LuCrO₃ with different magnetic orderings. Insets show similar curves for LaCrO₃ and BiCrO₃.

In order to study the effect of change in B-cation (see Fig 9), we compare instabilities in YFeO₃ with YCrO₃. We find that a change in magnetic ordering has an opposite effect on the unstable modes involving a change in Fe-O-Fe bond angle. A spectacular change is the R'₂ mode, an oxygen breathing mode, which softens in the FM phase as compared to the PM and AFM phases. The Γ_{25} mode also shows a different behaviour, showing a stabilization with FM ordering. These differences are due to the filled e_g orbitals in Fe³⁺, which are unoccupied in Cr³⁺, leading to a much stronger superexchange interaction mediated by the e_g orbitals, and have a different geometry dependence.

B. Stabilization of Ferromagnetic Ordering

The spectacular change in the frequency of the Γ_{25} mode with FM ordering, prompts us to discuss whether ferromagnetism can be stabilized in these chromites by varying the Cr-O-Cr bond angle. Since the Γ_{25} mode is unstable only in the FM phase, we want to study the effect of freezing in a distortion of this mode. We have calculated the total energy as a function of Γ_{25} displacements in the $\langle 111 \rangle$ and $\langle 100 \rangle$ directions, for the FM and AFM phases (see Fig 10). For LuCrO₃, we observe a

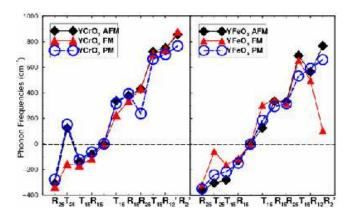


FIG. 9: Changes in phonon frequencies with changes in B-cation: $YCrO_3$ and $YFeO_3$.

crossover, at a displacement of 0.407 Å, beyond which the FM phase is energetically favoured. The Cr-O-Cr bond angle, at the crossover point is found to be 153°, which is significantly different from, the value suggested by Goodenough and Kanamori for ferromagnetic superexchange interaction (130°) in 1951. On examining the Density of states beyond the crossover point (see Fig. 11), we find more significant hybridization between Cr and oxygens for the FM phase. Secondly, the FM phase so stabilized is found to be insulating.

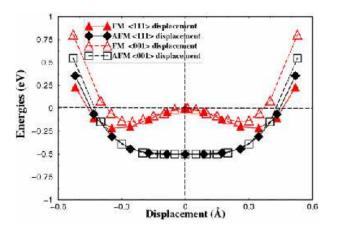


FIG. 10: Energy vs displacement corresponding to the Γ_{25} mode for FM and AFM orderings in LuCrO₃. FM becomes more stable than the AFM state for rhombohedral distortions greater than 0.407 Å.

C. Effect of Correlations

As mentioned earlier in the paper, the LDA+U method has been successfully applied to describe the electronic structure of sytems containing localized d and f electrons where LDA sometimes leads to incorrect results¹⁶, and recently it has been applied to obtain structural parameters that are in better agreement with experimental

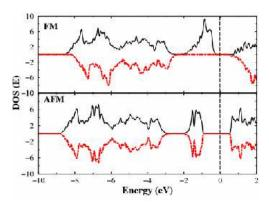


FIG. 11: Density of states for FM and AFM phases at Γ_{25} displacement of 0.407 Å (see Fig. 10, where the FM state is more stable).

results than LDA or GGA.^{7,30}. In this work, we use a value of U = 3.0 eV, adapted from work on full structural optimization of BiCrO₃⁷. With the introduction of correlations through U parameter, we find that the modes in FM phase do not change significantly. Our results for YCrO₃ (see Fig 12) bear that only Γ_{25} , R² and R²₁₂ modes are noticeably affected. Correlations lead to softening of the R²₂ and R²₁₂ modes by 50 cm⁻¹, and tend to harden the Γ_{25} mode in the PM phase. In an AFM spin arrangement, these R-point modes are hardened by approximately 20 cm⁻¹ and the Γ_{25} instability is softened.

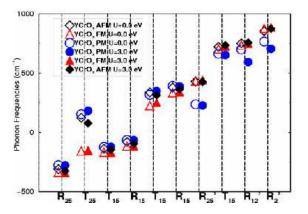


FIG. 12: Effect of correlations on the phonon modes of YCrO₃ with different magnetic orderings. For each mode, data on the left of the vertical dashed line represents estimates with GGA and the data on the right represents estimates with GGA+U (U=3.0 eV).

V. SUMMARY

In conclusion, we have determined structural instabilities of LaCrO₃, LuCrO₃, YCrO₃ and BiCrO₃ in their cubic perovskite structures with different magnetic orderings. Our finding that the G-type antiferromagnetic ordering is most stable can be explained with superexchange arguments. Ferroelectric structural instabilities in the cubic structures involve A-cation (Lu or Y) displacements, as indicated by the eigenvectors of the ferroelectric Γ_{15} modes and an anomalous BEC of the Acation. We find that certain phonon frequencies depend sensitively on magnetic ordering: the modes involving a change in bond-angle are stable (harder) with the antiferro- and paramagnetic ordering than in the FM state; on the other hand, the modes involving a change in Cr-O bond length are softer in the paramagnetic phase and comparable in the FM and AFM states. The Γ_{25} oxygen mode brings about a significant change in the Cr-O-Cr bond angle and is highly unstable in the FM phase, and corresponding structural distortion leads to stabilization of ferromagnetic ordering in these chromites. Among the competing structural instabilities the antiferrodistortive instability $(R_{25} \text{ mode})$ is the strongest. Electron correlations are found to have little effect on the unstable phonon modes, but result in a slight change in a few of the stable phonon modes in the PM phase. We note that the effects of magnetic ordering on structural instabilities are quite different (in fact, opposite sometimes) in $YFeO_3$ with respect to chromites, and a more detailed study is required to understand such couplings in ferrites. Origin of small polarization and/or local non-centrosymmetry¹⁴ is probably from the relatively weak ferroelectric instabilities and their competition with various structural magnetic instabilities, and our work should be useful in formulating a phenomenological analysis of the same.

VI. ACKNOWLEDGMENTS

Nirat Ray thanks JNCASR for Summer Research fellowship Programme and Joydeep Bhattacharjee for discussions. UVW is thankful to Professor C N R Rao for stimulating discussions and encouragement for this work and acknowledges use of central computing facility and financial support from the Centre for Computational Materials Science at JNCASR.

- ¹ N. A. Spaldin, Phys. World, April 2004; T. Kimura et al Nature **426**, 55 (2003); N. A. Spaldin and M. Fiebig, Science **309**, 391 (2005).
- ² N.A. Hill, J. Phys. Chem. B **104**, 6684-6709 (2000).
- ³ Wood, V. E.; Austin, A. E. Magnetoelectric Interaction

Phenomena in Crystals; Freeman, A. J., Schmid, H., Eds.; Gordon and Breach: Langhorne, PA, 1975.

- ⁴ N.A. Hill and K.M. Rabe, Phys. Rev. B **59**, 8759 (1999); A. Moreira dos Santos et al, Phys. Rev. B **66**, 064425 (2002).
- ⁵ N.A. Hill, Pio Bättig and Claude Daul, J. Phy Chem B

106, 3383-3388 (2002).

- ⁶ J. Wang et al., Science **299**, (5613), 1719 (2003).
- ⁷ J. B. Neaton et al, Phys. Rev. B **71**, 014113 (2005).
- ⁸ B. B. VanAken, Thomas T.M. Palstra1, A. Filippetti and N. A. Spaldin, Nat. Mat. **3**, 164 (2004).
- ⁹ C. R. Serrao *et al.*, J. Appl. Phys. **100**, 076104 (2006).
- ¹⁰ C. J. Fennie and K. M. Rabe, Phys. Rev. B **72**, 100103(R) (2005).
- ¹¹ M. Feibig, J. Magn. Magn. Mater. **290-291**, 883 (2005).
- ¹² C. R. Serrao *et al.*, Phys Rev B **72**, 220101 (2005).
- ¹³ J. R. Sahu *et al.*, J. Mater. Chem. **17**, 42-44 (2007).
- ¹⁴ K. Ramesha *et al.*, J. Phys. Cond. Matter **19**, 102202 doi:10.1088/0953-8984/19/10/102202
- ¹⁵ Ph Ghosez, E. Cockayne, U.V. Waghmare and K.M. Rabe, Phys. Rev. B **60**, 836 (1999).
- ¹⁶ V. I. Anisimov, F. Aryasetiawan and A. I. Lichtenstein, J. Phys. Cond. Matter 9, 767 (1997).
- ¹⁷ P. W. Anderson, Phys. Rev. **79**, 350 356 (1950).
- ¹⁸ J. B. Goodenough, Phys. Rev. **100** 564 (1955).
- ¹⁹ Y. Wang and J. P. Perdew, Phys. Rev. B **44**, 13298 (1991).
- ²⁰ S. Baroni, A. Dal Corso, S. de Gironcoli, and P. Giannozzi, 2001,

http://www.pwscf.org.

- ²¹ D. Vanderbilt, Phys. Rev. B **41**, 7892 (1990).
- ²² H.J. Monkhorst and J.D. Pack, Phys. Rev. B 13, 5188 (1976); 16, 1748 (1977).
- ²³ Ph. Ghosez, J. P. Michenaud, and X. Gonze, Phys. Rev. B 58, 6224 (1998).
- ²⁴ R. Resta, Berry Phase in Electronic Wave functions, available at:
- http://ale2ts.ts.infm.it:6163/~resta/publ/notes_trois.ps.gz.
- ²⁵ M. Eibschitz, Acta. Cryst. **19**, 337 (1965).
- ²⁶ Alessio Filippetti and Nicola A. Hill, Phys. Rev. Lett. 85, 5166 5169 (2000).
- ²⁷ P. Gopal, N. A. Spaldin and U. V. Waghmare, Phys. Rev. B **70**, 205104 (2004).
- ²⁸ E.C. Stoner, Proc. R. Soc. **165**, 372 (1938).
- ²⁹ R. E. Cohen, Nature **358**, 136138 (1992).
- ³⁰ O. Bengone, M. Alouani, J. Hugel, and P. Blöchl, Comput. Mater. Sci. 24, 192 (2002).
- ³¹ A. Kokalji, XCrySDen a new program for displaying crystalline structures and electron densities, J. Mol. Graphics Modelling **17**, 176 (1999).