Adaptive wavelet based estimator of the memory parameter for

stationary Gaussian processes

Jean-Marc Bardet^a, Hatem Bibi^a, Abdellatif Jouini^b

bardet@univ-paris1.fr, hatem.bibi@malix.univ-paris1.fr, Abdellatif.jouini@fst.mu.tn,

^a Samos-Matisse-CES, Université Paris 1, CNRS UMR 8174, 90 rue de Tolbiac, 75013 Paris, FRANCE.

^b Département de Mathématiques, Faculté des Sciences de Tunis, 1060 Tunis, TUNISIE.

Abstract

This work is intended as a contribution to a wavelet-based adaptive estimator of the memory parameter in the classical semi-parametric framework for Gaussian stationary processes. In particular we introduce and develop the choice of a data-driven optimal bandwidth. Moreover, we establish a central limit theorem for the estimator of the memory parameter with the minimax rate of convergence (up to a logarithm factor). The quality of the estimators are attested by simulations.

1 Introduction

Let $X = (X_t)_{t \in \mathbb{Z}}$ be a second-order zero-mean stationary process and its covariogram be defined

$$r(t) = \mathbb{E}(X_0 \cdot X_t), \text{ for } t \in \mathbb{Z}.$$

Assume the spectral density f of X, with

$$f(\lambda) = \frac{1}{2\pi} \cdot \sum_{k \in \mathbb{Z}} r(k) \cdot e^{-ik},$$

exists and represents a continuous function on $[-\pi, 0)[\cup]0, \pi]$. Consequently, the spectral density of X should satisfy the asymptotic property,

$$f(\lambda) \sim C \cdot \frac{1}{\lambda^D}$$
 when $\lambda \to 0$,

with D < 1 called the "memory parameter" and C > 0. If $D \in (0,1)$, the process X is a so-called long-memory process, if not X is called a short memory process (see Doukhan *et al.*, 2003, for more details).

This paper deals with two semi-parametric frameworks which are:

• Assumption A1: X is a zero mean stationary Gaussian process with spectral density satisfying

$$f(\lambda) = |\lambda|^{-D} \cdot f^*(\lambda)$$
 for all $\lambda \in [-\pi, 0)[\cup]0, \pi]$,

with $f^*(0) > 0$ and $f^* \in \mathcal{H}(D', C_{D'})$ where $0 < D', 0 < C_{D'}$ and

$$\mathcal{H}(D', C_{D'}) = \Big\{ g : [-\pi, \pi] \to \mathbb{R}^+ \text{ such that } |g(\lambda) - g(0)| \le C_{D'} \cdot |\lambda|^{D'} \text{ for all } \lambda \in [-\pi, \pi] \Big\}.$$

• Assumption A1': X is a zero-mean stationary Gaussian process with spectral density satisfying

$$f(\lambda) = |\lambda|^{-D} \cdot f^*(\lambda)$$
 for all $\lambda \in [-\pi, 0)[\cup]0, \pi]$,

with $f^*(0) > 0$ and $f^* \in \mathcal{H}'(D', C_{D'})$ where $0 < D', C_{D'} > 0$ and

$$\mathcal{H}'(D',C_{D'}) = \Big\{g: [-\pi,\pi] \to \mathbb{R}^+ \text{ such that } g(\lambda) = g(0) + C_{D'} \, |\lambda|^{D'} + o\big(|\lambda|^{D'}\big) \text{ when } \lambda \to 0\Big\}.$$

Remark 1 A great number of earlier works concerning the estimation of the long range parameter in a semiparametric framework (see for instance Giraitis et al., 1997, 2000) are based on Assumption A1 or equivalent
assumption on f. Another expression (see Robinson, 1995, Moulines and Soulier, 2003 or Moulines et al.,
2007) is $f(\lambda) = |1 - e^{i\lambda}|^{-2d} \cdot f^*(\lambda)$ with f^* a function such that $|f^*(\lambda) - f^*(0)| \le f^*(0) \cdot \lambda^{\beta}$ and $0 < \beta$). It is
obvious that for $\beta \le 2$ such an assumption corresponds to Assumption A1 with $D' = \beta$. Moreover, following
arguments developed in Giraitis et al., 1997, 2000, if $f^* \in \mathcal{H}(D', C_{D'})$ with D' > 2 is such that f^* is $s \in \mathbb{N}^*$ times differentiable around $\lambda = 0$ with $f^{*(s)}$ satisfying a Lipschitzian condition of degree $0 < \ell < 1$ around
0, then $D' \le s + \ell$. So for our purpose, D' is a more pertinent parameter than $s + \ell$ (which is often used in
no-parametric literature). Finally, the Assumption A1' is a necessary condition to study the following adaptive
estimator of D.

We have $\mathcal{H}'(D', C_{D'}) \subset \mathcal{H}(D', C_{D'})$. Fractional Gaussian noises (with D' = 2) and FARIMA[p,d,q] processes (with also D' = 2) represent the first and well known examples of processes satisfying Assumption A1' (and therefore Assumption A1).

Remark 2 In Andrews and Sun (2004), an adaptive procedure covers a more general class of functions than $\mathcal{H}(D', C_{D'})$, i.e. $\mathcal{H}_{AS}(D', C_{D'})$ defined by:

$$\mathcal{H}_{AS}(D', C_{D'}) = \left\{ \begin{array}{c} g : [-\pi, \pi] \to \mathbb{R}^+ \text{ such that, as } \lambda \to 0 \\ g(\lambda) = g(0) + \sum_{i=0}^k C_i' \lambda^{2i} + C_{D'} |\lambda|^{D'} + o(|\lambda|^{D'}) \text{ with } 2k < D' \le 2k + 2 \end{array} \right\}.$$

Unfortunately, the adaptive wavelet based estimator defined below, as local or global log-periodogram estimators, is unable to be adapted to such a class (and therefore, when D' > 2, its convergence rate will be the same than if the spectral density is included in $\mathcal{H}_{AS}(2, C_2)$, at the contrary to Andrew and Sun estimator).

This work is to provide a wavelet-based semi-parametric estimation of the parameter D. This method has been introduced by Flandrin (1989) and numerically developed by Abry et al. (1998, 2001) and Veitch et al. (2003). Asymptotic results are reported in Bardet et al. (2000) and more recently in Moulines et al. (2007). Taking into account these papers, two points of our work can be highlighted: first, a central limit theorem based on conditions which are weaker than those in Bardet et al. (2000). Secondly, we define an auto-driven estimator \tilde{D}_n of D (its definition being different than in Veitch et al., 2003). This results in a central limit theorem followed by \tilde{D}_n and this estimator is proved rate optimal up to a logarithm factor (see below). Below we shall develop this point.

Define the usual Sobolev space $\tilde{W}(\beta, L)$ for $\beta > 0$ and L > 0,

$$\tilde{W}(\beta, L) = \left\{ g(\lambda) = \sum_{\ell \in \mathbb{Z}} g_{\ell} e^{2\pi i \ell \lambda} \in \mathbb{L}^2([0, 1]) / \sum_{\ell \in \mathbb{Z}} (1 + |\ell|)^{\beta} |g_{\ell}| < \infty \text{ and } \sum_{\ell \in \mathbb{Z}} |g_{\ell}|^2 \le L \right\}.$$

Let ψ be a "mother" wavelet satisfying the following assumption:

Assumption $W(\infty)$: ψ : $\mathbb{R} \mapsto \mathbb{R}$ with [0,1]-support and such that

1. ψ is included in the Sobolev class $\tilde{W}(\infty, L)$ with L > 0;

2.
$$\int_0^1 \psi(t) dt = 0$$
 and $\psi(0) = \psi(1) = 0$.

A consequence of the first point of this Assumption is: for all p > 0, $\sup_{\lambda \in \mathbb{R}} |\widehat{\psi}(\lambda)| (1 + |\lambda|)^p < \infty$, where $\widehat{\psi}(u) = \int_0^1 \psi(t) \, e^{-iut} dt$ is the Fourier transform of ψ . A useful consequence of the second point is $\widehat{\psi}(u) \sim C u$ for $u \to 0$ with $|C| < \infty$ a real number not depending on u.

The function ψ is a smooth compactly supported function (the interval [0,1] is meant for better readability, but the following results can be extended to another interval) with its m first vanishing moments. If $D' \leq 2$ and 0 < D < 1 in Assumptions A1, Assumption $W(\infty)$ can be replaced by a weaker assumption:

Assumption $W(5/2): \psi: \mathbb{R} \mapsto \mathbb{R}$ with [0,1]-support and such that

1. ψ is included in the Sobolev class $\tilde{W}(5/2, L)$ with L > 0;

2.
$$\int_0^1 \psi(t) dt = 0$$
 and $\psi(0) = \psi(1) = 0$.

Remark 3 The choice of a wavelet satisfying Assumption $W(\infty)$ is quite restricted because of the required smoothness of ψ . For instance, the function $\psi(t) = (t^2 - t + a) \exp(-1/t(1 - t))$ and $a \simeq 0.23087577$ satisfies Assumption $W(\infty)$. The class of "wavelet" checking Assumption W(5/2) is larger. For instance, ψ can be a dilated Daubechies "mother" wavelet of order d with $d \geq 6$ to ensure the smoothness of the function ψ . It is also possible to apply the following theory to "essentially" compactly supported "mother" wavelet like the Lemarié-Meyer wavelet. Note that it is not necessary to choose ψ being a "mother" wavelet associated to a multi-resolution analysis of $\mathbb{L}^2(\mathbb{R})$ as in the recent paper of Moulines et al. (2007). The whole theory can be developed without this assumption, in which case the choice of ψ is larger.

If $Y = (Y_t)_{t \in \mathbb{R}}$ is a continuous-time process for $(a, b) \in \mathbb{R}_+^* \times \mathbb{R}$, the "classical" wavelet coefficient d(a, b) of the process Y for the scale a and the shift b is

$$d(a,b) = \frac{1}{\sqrt{a}} \int_{\mathbb{R}} \psi(\frac{t}{a} - b) Y_t dt.$$
 (1)

However, this formula (1) of a wavelet coefficient cannot be computed from a time series. The support of ψ being [0,1], let us take the following approximation of formula (1) and define the wavelet coefficients of $X = (X_t)_{t \in \mathbb{Z}}$ by

$$e(a,b) = \frac{1}{\sqrt{a}} \sum_{k=1}^{a} \psi(\frac{k}{a}) X_{k+ab}, \qquad (2)$$

for $(a, b) \in \mathbb{N}_+^* \times \mathbb{Z}$. Note that this approximation is the same as the wavelet coefficient computed from Mallat algorithm for an orthogonal discrete wavelet basis (for instance with Daubechies mother wavelet).

Remark 4 Here a continuous wavelet transform is considered. The discrete wavelet transform where $a = 2^j$, in other words numerically very interesting (using Mallat cascade algorithm) is just a particular case. The main point in studing a continuous transform is to offer a larger number of "scales" for computing the data-driven optimal bandwidth (see below).

Under Assumption A1, for all $b \in \mathbb{Z}$, the asymptotic behavior of the variance of e(a, b) is a power law in scale a (when $a \to \infty$). Indeed, for all $a \in \mathbb{N}^*$, $(e(a, b))_{b \in \mathbb{Z}}$ is a Gaussian stationary process and (see Section more details in 2):

$$\mathbb{E}(e^2(a,0)) \sim K_{(\psi,D)} \cdot a^D \quad \text{when } a \to \infty,$$
(3)

with a constant $K_{(\psi,D)}$ such that,

$$K_{(\psi,\alpha)} = \int_{-\infty}^{\infty} |\widehat{\psi}(u)|^2 \cdot |u|^{-\alpha} du > 0 \quad \text{for all } \alpha < 1,$$
(4)

where $\widehat{\psi}$ is the Fourier transform of ψ (the existence of $K_{(\psi,\alpha)}$ is established in Section 5). Note that (3) is also checked without the Gaussian hypothesis in Assumption A1 (the existence of the second moment order of X is sufficient).

The principle of the wavelet-based estimation of D is linked to this power law a^D . Indeed, let (X_1, \ldots, X_N) be a sampled path of X and define $\widehat{T}_N(a)$ a sample variance of e(a,.) obtained from an appropriate choice of shifts b, i.e.

$$\widehat{T}_N(a) = \frac{1}{[N/a]} \sum_{k=1}^{[N/a]} e^2(a, k-1).$$
(5)

Then, when $a = a_N \to \infty$ satisfies $\lim_{N \to \infty} a_N \cdot N^{-1/(2D'+1)} = \infty$, a central limit theorem for $\log(\widehat{T}_N(a_N))$ can be proved. More precisely we get

$$\log(\widehat{T}_N(a_N)) = D\log(a_N) + \log(f^*(0)K_{(\psi,D)}) + \sqrt{\frac{a_N}{N}} \cdot \varepsilon_N,$$

with $\varepsilon_N \xrightarrow[N \to \infty]{\mathcal{L}} \mathcal{N}(0, \sigma_{(\psi, D)}^2)$ and $\sigma_{(\psi, D)}^2 > 0$. As a consequence, using different scales $(r_1 a_N, \dots, r_\ell a_N)$) where $(r_1, \dots, r_\ell) \in (\mathbb{N}^*)^\ell$ with a_N a "large enough" scale, a linear regression of $(\log(\widehat{T}_N(r_i a_N))_i)$ by $(\log(r_i a_N))_i$ provides an estimator $\widehat{D}(a_N)$ which satisfies at the same time a central limit theorem with a convergence rate $\sqrt{\frac{N}{a_N}}$.

But the main problem is: how to select a large enough scale a_N considering that the smaller a_N , the faster the convergence rate of $\widehat{D}(a_N)$. An optimal solution would be to chose a_N larger but closer to $N^{1/(2D'+1)}$, but the parameter D' is supposed to be unknown. In Veitch *et al.* (2003), an automatic selection procedure is proposed using a chi-squared goodness of fit statistic. This procedure is applied successfully on a large number of numerical examples without any theoretical proofs however. Our present method is close to the latter. Roughly speaking, the "optimal" choice of scale (a_N) is based on the "best" linear regression among all the possible linear regressions of ℓ consecutive points $(a, \log(\widehat{T}_N(a)))$, where ℓ is a fixed integer number. Formally speaking, a contrast is minimized and the chosen scale \widetilde{a}_N satisfies:

$$\frac{\log(\tilde{a}_N)}{\log N} \xrightarrow[N \to \infty]{\mathcal{P}} \frac{1}{2D'+1}.$$

Thus, the adaptive estimator \tilde{D}_N of D for this scale \tilde{a}_N is such that :

$$\sqrt{\frac{N}{\tilde{a}_N}}(\tilde{D}_N - D) \xrightarrow[N \to \infty]{\mathcal{L}} \mathcal{N}(0, \sigma_D^2),$$

with $\sigma_D^2 > 0$. Consequently, the minimax rate of convergence $N^{D'/(1+2D')}$, up to a logarithm factor, for the estimation of the long memory parameter D in this semi-parametric setting (see Giraitis *et al.*, 1997) is given by \tilde{D}_N .

Such a rate of convergence can also be obtained by other adaptive estimators (for more details see below). However, \tilde{D}_N has several "theoretic" advantages: firstly, it can be applied to all D < -1 and D' > 0 (which are very general conditions covering long and short memory, in fact larger conditions than those usually required for adaptive log-periodogram or local Whittle estimators) with a nearly optimal convergence rate. Secondly, \tilde{D}_N satisfies a central limit theorem and sharp confidence intervals for D can be computed (in such a case, the asymptotic σ_D^2 is replaced by $\sigma_{\tilde{D}_N}^2$, for more details see below). Finally, under additive assumptions on ψ (ψ is supposed to have its first m vanishing moments), \tilde{D}_N can also be applied to a process with a polynomial trend of degree $\leq m-1$.

We then give a several simulations in order to appreciate empirical properties of the adaptive estimator \tilde{D}_N . First, using a benchmark composed of 5 different "test" processes satisfying Assumption A1' (see below), the central limit theorem satisfied by \tilde{D}_N is empirically checked. The empirical choice of the parameter ℓ is also studied. Moreover, the robustness of \tilde{D}_N is successfully tested. Finally, the adaptive wavelet-based estimator is compared with several existing adaptive estimators of the memory parameter from generated paths of the 5 different "test" processes (Giraitis-Robinson-Samarov adaptive local log-periodogram, Moulines-Soulier adaptive global log-periodogram, Robinson local Whittle, Abry-Taqqu-Veitch data-driven wavelet based, Bhansali-Giraitis-Kokoszka FAR estimators). The simulations results of \tilde{D}_N are convincing. The convergence rate of \tilde{D}_N is often ranges among the best of the 5 test processes (however the Robinson local Whittle estimator \hat{D}_R provides more uniformly accurate estimations of D). Three other numerical advantages are offered by the adaptive wavelet-based estimator (and not by \hat{D}_R). Firstly, it is a very low consuming time estimator. Secondly it is a very robust estimator: it is not sensitive to possible polynomial trends and seems to be consistent in non-Gaussian cases. Finally, the graph of the log-log regression of sample variance of wavelet coefficients is meaningful and may lead us to model data with more general processes like locally fractional Gaussian noise (see Bardet and Bertrand, 2007).

The central limit theorem for sample variance of wavelet coefficient is subject of section 2. Section 3 is concerned with the automatic selection of the scale as well as the asymptotic behavior of \tilde{D}_N . Finally simulations are

2 A central limit theorem for the sample variance of wavelet coefficients

The following asymptotic behavior of the variance of wavelet coefficients is the basis of all further developments.

The first point that explains all that follows is the

Property 1 Under Assumption A1 and Assumption $W(\infty)$, for $a \in \mathbb{N}^*$, $(e(a,b))_{b \in \mathbb{Z}}$ is a zero mean Gaussian stationary process and it exists M > 0 not depending on a such that, for all $a \in \mathbb{N}^*$,

$$\left| \mathbb{E}(e^2(a,0)) - f^*(0) K_{(\psi,D)} \cdot a^D \right| \le M \cdot a^{D-D'}.$$
 (6)

Please see Section 5 for the proofs. The paper of Moulines et al. (2007) gives similar results for multi-resolution wavelet analysis. The special case of long memory process can also be studied with weaker Assumption W(5/2),

Property 2 Under Assumption W(5/2) and Assumption A1 with 0 < D < 1 and $0 < D' \le 2$, for $a \in \mathbb{N}^*$, $(e(a,b))_{b\in\mathbb{Z}}$ is a zero mean Gaussian stationary process and (6) holds.

Two corollaries can be added to both those properties. First, under Assumption A1' a more precise result can be established.

Corollary 1 Under:

- Assumption A1' and Assumption $W(\infty)$;
- or Assumption A1' with 0 < D < 1, $0 < D' \le 2$ and Assumption W(5/2);

then $(e(a,b))_{b\in\mathbb{Z}}$ is a zero mean Gaussian stationary process and

$$\mathbb{E}(e^{2}(a,0)) = f^{*}(0) \left(K_{(\psi,D)} \cdot a^{D} + C_{D'} K_{(\psi,D-D')} \cdot a^{D-D'} \right) + o(a^{D-D'}) \quad when \quad a \to \infty.$$
 (7)

This corollary is key point for the estimation of an appropriated sequence of scale $a=(a_N)$. Indeed, when $f^* \in \mathcal{H}'(D', C_{D'})$, then $f^* \in \mathcal{H}(D'', C_{D''})$ for all D'' satisfying $0 < D'' \le D'$. Therefore, Assumption A1' is required for obtaining the optimal choice of a_N , *i.e.* $a_N \simeq N^{1/(2D'+1)}$ (see below for more details). The following corollary generalizes the above Properties 1 and 2.

Corollary 2 Properties 1 and 2 are also checked when the Gaussian hypothesis of X is replaced by $\mathbb{E}X_k^2 < \infty$ for all $k \in \mathbb{Z}$.

Remark 5 In this paper, the Gaussian hypothesis has been taken into account merely to insure the convergence of the sample variance (5) of wavelet coefficients following a central limit theorem (see below). Such a convergence can also be obtained for more general processes using a different proof of the central limit theorem, for instance for linear processes (see a forthcoming work).

As mentioned in the introduction, this property allows an estimation of D from a log-log regression, as soon as a consistant estimator of $\mathbb{E}(e^2(a,0))$ is provided from a sample (X_1,\ldots,X_N) of the time series X. Define then the normalized wavelet coefficient such that

$$\tilde{e}(a,b) = \frac{e(a,b)}{\left(f^*(0)K_{(\psi,D)} \cdot a^D\right)^{1/2}} \quad \text{for } a \in \mathbb{N}^* \text{ and } b \in \mathbb{Z}.$$
 (8)

From property 1, it is obvious that under Assumptions A1 it exists M' > 0 satisfying for all $a \in \mathbb{N}^*$,

$$\left| \mathbb{E}(\tilde{e}^2(a,0)) - 1 \right| \le M' \cdot \frac{1}{a^{D'}}.$$

To use this formula to estimate D by a log-log regression, an estimator of the variance of e(a,0) should be considered (let us remember that a sample (X_1, \ldots, X_N) of is supposed to be known, but parameters $(D, D', C_{D'})$ are unknown). Consider the sample variance and the normalized sample variance of the wavelet coefficient, for $1 \le a < N$,

$$\widehat{T}_N(a) = \frac{1}{\left[\frac{N}{a}\right]} \sum_{k=1}^{\left[\frac{N}{a}\right]} e^2(a, k - 1) \quad \text{and} \quad \widetilde{T}_N(a) = \frac{1}{\left[\frac{N}{a}\right]} \sum_{k=1}^{\left[\frac{N}{a}\right]} \widetilde{e}^2(a, k - 1). \tag{9}$$

The following proposition specifies a central limit theorem satisfied by $\log \tilde{T}_N(a)$, which provides the first step for obtaining the asymptotic properties of the estimator by log-log regression. More generally, the following multidimensional central limit theorem for a vector $(\log \tilde{T}_N(a_i))_i$ can be established.

Proposition 1 Define $\ell \in \mathbb{N} \setminus \{0,1\}$ and $(r_1, \dots, r_\ell) \in (\mathbb{N}^*)^\ell$. Let $(a_n)_{n \in \mathbb{N}}$ be such that $N/a_N \xrightarrow[N \to \infty]{} \infty$ and $a_N \cdot N^{-1/(1+2D')} \xrightarrow[N \to \infty]{} \infty$. Under Assumption A1 and Assumption $W(\infty)$,

$$\sqrt{\frac{N}{a_N}} \Big(\log \tilde{T}_N(r_i a_N) \Big) \underset{1 \le i \le \ell}{\longrightarrow} \mathcal{N}_\ell \Big(0 \, ; \, \Gamma(r_1, \cdots, r_\ell, \psi, D) \Big), \tag{10}$$

with $\Gamma(r_1, \dots, r_\ell, \psi, D) = (\gamma_{ij})_{1 \leq i,j \leq \ell}$ the covariance matrix such that

$$\gamma_{ij} = \frac{8(r_i r_j)^{2-D}}{K_{(\psi,D)}^2 d_{ij}} \sum_{m=-\infty}^{\infty} \left(\int_0^{\infty} \frac{\widehat{\psi}(u r_i) \overline{\widehat{\psi}}(u r_j)}{u^D} \cos(u \, d_{ij} m) \, du \right)^2. \tag{11}$$

The same result under weaker assumptions on ψ can be also established when X is a long memory process.

Proposition 2 Define $\ell \in \mathbb{N} \setminus \{0,1\}$ and $(r_1, \dots, r_\ell) \in (\mathbb{N}^*)^\ell$. Let $(a_n)_{n \in \mathbb{N}}$ be such that $N/a_N \longrightarrow \infty$ and $a_N \cdot N^{-1/(1+2D')} \longrightarrow \infty$. Under Assumption W(5/2) and Assumption A1 with $D \in (0,1)$ and $D' \in (0,2)$, the CLT (10) holds.

These results can be easily generalized for processes with polynomial trends if ψ is considered having its first m vanishing moments. i.e,

Corollary 3 Given the same hypothesis as in Proposition 1 or 2 and if ψ is such that $m \in \mathbb{N} \setminus \{0,1\}$ is satisfying, $\int t^p \psi(t) dt = 0$ for all $p \in \{0,1,\ldots,m-1\}$ the CLT (10) also holds for any process $X' = (X'_t)_{t \in \mathbb{Z}}$ such that for all $t \in Z$, $\mathbb{E}X'_t = P_m(t)$ with $P_m(t) = a_0 + a_1t + \cdots + a_{m-1}t^{m-1}$ is a polynomial function and $(a_i)_{0 \le i \le m-1}$ are real numbers.

3 Adaptive estimator of memory parameter using data driven optimal scales

The CLT (10) implies the following CLT for the vector $(\log \widehat{T}_N(r_i a_N))_i$,

$$\sqrt{\frac{N}{a_N}} \Big(\log \widehat{T}_N(r_i a_N) - D \log(r_i a_N) - \log(f^*(0) K_{(\psi,D)}) \Big) \underset{1 \le i \le \ell}{\longrightarrow} \underbrace{D}_{N \to \infty} \mathcal{N}_{\ell} \Big(0 \, ; \, \Gamma(r_1, \dots, r_{\ell}, \psi, D) \Big).$$

and therefore,

$$\left(\log \widehat{T}_N(r_i a_N)\right)_{1 \le i \le \ell} = A_N \cdot \begin{pmatrix} D \\ K \end{pmatrix} + \frac{1}{\sqrt{N/a_N}} \left(\varepsilon_i\right)_{1 \le i \le \ell},$$

with
$$A_N = \begin{pmatrix} \log(r_1 a_N) & 1 \\ \vdots & \vdots \\ \log(r_\ell a_N) & 1 \end{pmatrix}$$
, $K = -\log(f^*(0) \cdot K_{(\psi,D)})$ and $(\varepsilon_i)_{1 \leq i \leq \ell} \xrightarrow[N \to \infty]{D} \mathcal{N}_{\ell}(0; \Gamma(r_1, \dots, r_\ell, \psi, D)).$

Therefore, a log-log regression of $(\widehat{T}_N(r_ia_N))_{1 \leq i \leq \ell}$ on scales $(r_ia_N)_{1 \leq i \leq \ell}$ provides an estimator $(\widehat{K}(a_N))$

of
$$\begin{pmatrix} D \\ K \end{pmatrix}$$
 such that

$$\begin{pmatrix} \widehat{D}(a_N) \\ \widehat{K}(a_N) \end{pmatrix} = (A'_N \cdot A_N)^{-1} \cdot A'_N \cdot Y_{a_N}^{(r_1, \dots, r_\ell)} \quad \text{with} \quad Y_{a_N}^{(r_1, \dots, r_\ell)} = (\log \widehat{T}_N(r_i a_N))_{1 \le i \le \ell}, \tag{12}$$

which satisfies the following CLT,

Proposition 3 Under the Assumptions of the Proposition 1,

$$\sqrt{\frac{N}{a_N}} \left(\begin{pmatrix} \widehat{D}(a_N) \\ \widehat{K}(a_N) \end{pmatrix} - \begin{pmatrix} D \\ K \end{pmatrix} \right) \xrightarrow[N \to \infty]{D} \mathcal{N}_2(0; (A' \cdot A)^{-1} \cdot A' \cdot \Gamma(r_1, \dots, r_\ell, \psi, D) \cdot A \cdot (A' \cdot A)^{-1}), \tag{13}$$

with
$$A = \begin{pmatrix} \log(r_1) & 1 \\ \vdots & \vdots \\ \log(r_\ell) & 1 \end{pmatrix}$$
 and $\Gamma(r_1, \dots, r_\ell, \psi, D)$ given by (11).

Moreover, under Assumption A1' and if $D \in (-1,1)$, $\widehat{D}(a_N)$ is a semi-parametric estimator of D and its asymptotic mean square error can be minimized with an appropriate scales sequence (a_N) reaching the well-known minimax rate of convergence for memory parameter D in this semi-parametric setting (see for instance Giraitis $et\ al.$, 1997 and 2000). Indeed,

Proposition 4 Let X satisfy Assumption A1' with $D \in (-1,1)$ and ψ the assumption $W(\infty)$. Let (a_N) be a sequence such that $a_N = [N^{1/(1+2D')}]$. Then, the estimator $\widehat{D}(a_N)$ is rate optimal in the minimax sense, i.e.

$$\limsup_{N\to\infty} \sup_{D\in(-1,1)} \sup_{f^*\in\mathcal{H}(D',C_{D'})} N^{\frac{2D'}{1+2D'}} \cdot \mathbb{E}[\widehat{D}(a_N) - D)^2] < +\infty.$$

Remark 6 As far as we know, there are no theoretic results of optimality in case of $D \leq -1$, but according to the usual following non-parametric theory, such minimax results can also be obtained. Moreover, in case of long-memory processes (if $D \in (0,1)$), under Assumption A1' for X and Assumption W(5/2) for ψ , the estimator $\widehat{D}(a_N)$ is also rate optimal in the minimax sense.

In the previous Propositions 1 and 3, the rate of convergence of scale a_N obeys to the following condition,

$$\frac{N}{a_N} \underset{N \to \infty}{\longrightarrow} \infty \text{ and } \frac{a_N}{N^{1/(1+2D')}} \underset{N \to \infty}{\longrightarrow} \infty \text{ with } D' \in (0, \infty).$$

Now, for better readability, take $a_N = N^{\alpha}$. Then, the above condition goes as follow:

$$a_N = N^{\alpha}$$
 with $\alpha^* < \alpha < 1$ and $\alpha^* = \frac{1}{1 + 2D'}$. (14)

Thus an optimal choice (leading to a faster convergence rate of the estimator) is obtained for $\alpha = \alpha^* + \varepsilon$ with $\varepsilon \to 0+$. But α^* depends on D' which is unknown. To solve this problem, Veitch *et al.* (2003) suggest a chi-square-based test (constructed from a distance between the regression line and the different points $(\log \widehat{T}_N(r_i a_N), \log(r_i a_N))$. It seems to be an efficient and interesting numerical way to estimate D, but without theoretical proofs (contrary to global or local log-periodogram procedures which are proved to reach the minimax convergence rate, see for instance Moulines and Soulier, 2003).

We suggest a new procedure for the data-driven selection of optimal scales, *i.e.* optimal α . Let us consider an important parameter, the number of considered scales $\ell \in \mathbb{N} \setminus \{0, 1, 2\}$ and set $(r_1, \dots, r_\ell) = (1, \dots, \ell)$. For $\alpha \in (0, 1)$, define also

• the vector $Y_N(\alpha) = (\log \widehat{T}_N(i \cdot N^{\alpha}))_{1 \le i \le \ell}$;

• the matrix
$$A_N(\alpha) = \begin{pmatrix} \log(N^{\alpha}) & 1 \\ \vdots & \vdots \\ \log(\ell \cdot N^{\alpha}) & 1 \end{pmatrix}$$
;

• the contrast,
$$Q_N(\alpha, D, K) = \left(Y_N(\alpha) - A_N(\alpha) \cdot \binom{D}{K}\right)' \cdot \left(Y_N(\alpha) - A_N(\alpha) \cdot \binom{D}{K}\right).$$

 $Q_N(\alpha, D, K)$ corresponds to a squared distance between the ℓ points $\left(\log(i \cdot N^{\alpha}), \log T_N(i \cdot N^{\alpha})\right)_i$ and a line. The point is to minimize this contrast for these three parameters. It is obvious that for a fixed $\alpha \in (0, 1)$ Q is minimized from the previous least square regression and therefore,

$$Q_N(\widehat{\alpha}_N, \widehat{D}(a_N), \widehat{K}(a_N)) = \min_{\alpha \in (0,1), D < 1, K \in \mathbb{R}} Q_N(\alpha, D, K).$$

with $(\widehat{D}(a_N), \widehat{K}(a_N))$ obtained as in relation (12). However, since $\widehat{\alpha}_N$ has to be obtained from numerical computations, the interval (0,1) can be discretized as follows,

$$\widehat{\alpha}_N \in \mathcal{A}_N = \left\{ \frac{2}{\log N}, \frac{3}{\log N}, \dots, \frac{\log[N/\ell]}{\log N} \right\}.$$

Hence, if $\alpha \in \mathcal{A}_N$, it exists $k \in \{2, 3, ..., \log[N/\ell]\}$ such that $k = \alpha \cdot \log N$.

Remark 7 This choice of discretization is implied by the following proof of the consistency of $\widehat{\alpha}_N$. If the interval (0,1) is stepped in N^{β} points, with $\beta > 0$, the used proof cannot attest this consistency. Finally, it is the same framework as the usual discrete wavelet transform (see for instance Veitch et al., 2003) but less restricted since $\log N$ may be replaced in the previous expression of A_N by any negligible function of N compared to functions N^{β} with $\beta > 0$ (for instance, $(\log N)^d$ or $d \log N$ can be used).

Consequently, take

$$\widehat{Q}_N(\alpha) = Q_N(\alpha, \widehat{D}(a_N), \widehat{K}(a_N));$$

then, minimize Q_N for variables (α, D, K) is equivalent to minimize \widehat{Q}_N for variable $\alpha \in \mathcal{A}_N$, that is

$$\widehat{Q}_N(\widehat{\alpha}_N) = \min_{\alpha \in \mathcal{A}_N} \widehat{Q}_N(\alpha).$$

From this central limit theorem derives

Proposition 5 Let X satisfy Assumption A1' and ψ Assumption $W(\infty)$ (or Assumption W(5/2) if 0 < D < 1 and $0 < D' \le 2$). Then,

$$\widehat{\alpha}_N = \frac{\log \widehat{\alpha}_N}{\log N} \xrightarrow[N \to \infty]{\mathcal{P}} \alpha^* = \frac{1}{1 + 2D'}.$$

This proves also the consistency of an estimator $\widehat{D'}_N$ of the parameter D',

Corollary 4 Taking the hypothesis of Proposition 5, we have

$$\widehat{D'}_N = \frac{1 - \widehat{\alpha}_N}{2\widehat{\alpha}_N} \xrightarrow[N \to \infty]{\mathcal{P}} D'.$$

The estimator $\hat{\alpha}_N$ defines the selected scale \hat{a}_N such that $\hat{a}_N = N^{\hat{\alpha}_N}$. From a straightforward application of the proof of Proposition 5 (see the details in the proof of Theorem 1), the asymptotic behavior of \hat{a}_N can be specified, that is,

$$\Pr\left(\frac{N^{\alpha^*}}{(\log N)^{\lambda}} \le N^{\widehat{\alpha}_N} \le N^{\alpha^*} \cdot (\log N)^{\mu}\right) \xrightarrow[N \to \infty]{\mathcal{P}} 1, \tag{15}$$

for all positive real numbers λ and μ such that $\lambda > \frac{2}{(\ell-2)D'}$ and $\mu > \frac{12}{\ell-2}$. Consequently, the selected scale is asymptotically equal to N^{α^*} up to a logarithm factor.

Finally, Proposition 5 can be used to define an adaptive estimator of D. First, define the straightforward estimator

$$\widehat{\widehat{D}}_N = \widehat{D}(\widehat{a}_N),$$

which should minimize the mean square error using \widehat{a}_N . However, the estimator \widehat{D}_N does not attest a CLT since $\Pr(\widehat{\alpha}_N \leq \alpha^*) > 0$ and therefore it can not be asserted that $\mathbb{E}(\sqrt{N/\widehat{a}_N}(\widehat{D}_N - D)) = 0$. To establish a CLT satisfied by an adaptive estimator \widehat{D}_N of D, an adaptive scale sequence $(\widetilde{a}_N) = (N^{\widetilde{\alpha}_N})$ has to be defined to ensure $\Pr(\widetilde{\alpha}_N \leq \alpha^*) \longrightarrow 0$. The following theorem provides the asymptotic behavior of such an estimator, $N \to \infty$

Theorem 1 Let X satisfy Assumption A1' and ψ Assumption $W(\infty)$ (or Assumption W(5/2) if 0 < D < 1 and $0 < D' \le 2$). Define,

$$\tilde{\alpha}_N = \widehat{\alpha}_N + \frac{3}{(\ell-2)\widehat{D'}_N} \cdot \frac{\log\log N}{\log N}, \quad \tilde{a}_N = N^{\tilde{\alpha}_N} = N^{\tilde{\alpha}_N} \cdot \left(\log N\right)^{\frac{3}{(\ell-2)\widehat{D'}_N}} \quad and \quad \tilde{D}_N = \widehat{D}(\tilde{a}_N).$$

Then, with $\sigma_D^2 = (1\ 0) \cdot (A' \cdot A)^{-1} \cdot A' \cdot \Gamma(1, \dots, \ell, \psi, D) \cdot A \cdot (A' \cdot A)^{-1} \cdot (1\ 0)'$,

$$\sqrt{\frac{N}{N^{\tilde{\alpha}_N}}} (\tilde{D}_N - D) \xrightarrow[N \to \infty]{D} \mathcal{N}(0; \sigma_D^2) \quad and \quad \forall \rho > \frac{2(1+3D')}{(\ell-2)D'}, \quad \frac{N^{\frac{D'}{1+2D'}}}{(\log N)^{\rho}} \cdot |\tilde{D}_N - D| \xrightarrow[N \to \infty]{P} 0. \tag{16}$$

Remark 8 Both the adaptive estimators $\widehat{\widehat{D}}_N$ and \widetilde{D}_N converge to D with a rate of convergence rate equal to the minimax rate of convergence $N^{\frac{D'}{1+2D'}}$ up to a logarithm factor (this result being classical within this semi-parametric framework). Unfortunately, our method cannot prove that the mean square error of both these estimators reaches the optimal rate and therefore to be oracles.

To conclude this theoretic approach, the main properties satisfied by the estimators $\widehat{\hat{D}}_N$ and \widetilde{D}_N can be summarized as follows:

- 1. Both the adaptive estimators $\widehat{\widehat{D}}_N$ and \widetilde{D}_N converge at D with a rate of convergence rate equal to the minimax rate of convergence $N^{\frac{D'}{1+2D'}}$ up to a logarithm factor for all D<-1 and D'>0 (this being very general conditions covering long and short memory, even larger than usual conditions required for adaptive log-periodogram or local Whittle estimators) whith X considered a Gaussian process.
- 2. The estimator \tilde{D}_N satisfies the CLT (16) and therefore sharp confidence intervals for D can be computed (in which case, the asymptotic matrix $\Gamma(1,\ldots,\ell,\psi,D)$ is replaced by $\Gamma(1,\ldots,\ell,\psi,\widehat{D}_N)$). This is not applicable to an adaptive log-periodogram or local Whittle estimators.
- 3. The main Property 1 is also satisfied without the Gaussian hypothesis. Therefore, adaptive estimators $\widehat{\widehat{D}}_N$ and \widetilde{D}_N can also be interesting estimators of D for non-Gaussian processes like linear or more general processes (but a CLT similar to Theorem 1 has to be established...).
- 4. Under additive assumptions on ψ (ψ is supposed to have its first m vanishing moments), both estimators \widehat{D}_N and \widetilde{D}_N can also be used for a process X with a polynomial trend of degree $\leq m-1$, which again cannot be yielded with an adaptive log-periodogram or local Whittle estimators.

4 Simulations

The adaptive wavelet basis estimators \widehat{D}_N and \widetilde{D}_N are new estimators of the memory parameter D in the semi-parametric frame. Different estimators of this kind are also reported in other research works to have proved optimal. In this paper, some theoretic advantages of adaptive wavelet basis estimators have been highlighted. But what about concrete procedure and results of such estimators applied to an observed sample? The following simulations will help to answer this question.

First, the properties (consistency, robustness, choice of the parameter ℓ and mother wavelet function ψ) of $\widehat{\widehat{D}}_N$ and \widetilde{D}_N are investigated. Secondly, in cases of Gaussian long-memory processes (with $D \in (0,1)$ and $D' \leq 2$), the simulation results of the estimator $\widehat{\widehat{D}}_N$ are compared to those obtained with the best known semi-parametric long-memory estimators.

To begin with, the simulations conditions have to be specified. The results are obtained from 100 generated independent samples of each process belonging to the following "benchmark". The concrete procedures of generation of these processes are obtained from the circulant matrix method, as detailed in Doukhan *et al.* (2003). The simulations are realized for different values of D, N and processes which satisfy Assumption A1' and therefore Assumption A1 (the article of Moulines *et al.*, 2007, gives a lot of details on this point):

- 1. the fractional Gaussian noise (fGn) of parameter H = (D+1)/2 (for -1 < D < 1) and $\sigma^2 = 1$. The spectral density f_{fGn} of a fGn is such that f_{fGn}^* is included in $\mathcal{H}(2, C_2)$ (thus D' = 2);
- 2. the FARIMA[p,d,q] process with parameter d such that $d = D/2 \in (-0.5, 0.5)$ (therefore -1 < D < 1), the innovation variance σ^2 satisfying $\sigma^2 = 1$ and $p,q \in \mathbb{N}$. The spectral density f_{FARIMA} of such a process is such that f_{FARIMA}^* is included in the set $\mathcal{H}(2, C_2)$ (thus D' = 2);
- 3. the Gaussian stationary process $X^{(D,D')}$, such that its spectral density is

$$f_3(\lambda) = \frac{1}{\lambda^D} (1 + \lambda^{D'}) \quad \text{for } \lambda \in [-\pi, \pi], \tag{17}$$

with $D \in (-\infty, 1)$ and $D' \in (0, \infty)$. Therefore $f_3^* = 1 + \lambda^{D'} \in \mathcal{H}(D', 1)$ with $D' \in (0, \infty)$.

In the long memory frame, a "benchmark" of processes is considered for D = 0.1, 0.3, 0.5, 0.7, 0.9:

- fGn processes with parameters H = (D+1)/2 and $\sigma^2 = 1$;
- FARIMA[0,d,0] processes with d = D/2 and standard Gaussian innovations;
- FARIMA[1,d,0] processes with d = D/2, standard Gaussian innovations and AR coefficient $\phi = 0.95$;
- FARIMA[1,d,1] processes with d=D/2, standard Gaussian innovations and AR coefficient $\phi=-0.3$ and MA coefficient $\phi=0.7$;
- $X^{(D,D')}$ Gaussian processes with D'=1.

4.1 Properties of adaptive wavelet basis estimators from simulations

Below, we give the different properties of the adaptive wavelet based method.

Choice of the mother wavelet ψ : For short memory processes $(D \leq 0)$, let the wavelet ψ_{SM} be such that $\psi_{SM}(t) = (t^2 - t + a) \exp(-1/t(1 - t))$ with $a \simeq 0.23087577$. It satisfies Assumption $W(\infty)$. Lemarié-Meyer wavelets can be also investigated but this will lead to quite different theoretic studies since its support is not bounded (but "essentially" compact).

For long memory processes (0 < D < 1), let the mother wavelet ψ_{LM} be such that $\psi_{LM}(t) = 100 \cdot t^2(t - 1)^2(t^2 - t + 3/14)\mathbb{I}_{0 \le t \le 1}$ which satisfies Assumption W(5/2). Note that Daubechies mother wavelet or ψ_{SM} lead to "similar" results (but not as good).

Choice of the parameter ℓ : This parameter is very important to estimate the "beginning" of the linear part of the graph drawn by points $(\log(a_i), \log \widehat{T}(a_i))_i$. On the one hand, if ℓ is a too small a number (for instance $\ell = 3$), another small linear part of this graph (even before the "true" beginning N^{α^*}) may be chosen; consequently, the \sqrt{MSE} (square root of the mean square error) of $\widehat{\alpha}_N$ and therefore of \widehat{D}_N or \widehat{D}_N will be too large. On the other hand, if ℓ is a too large a number (for instance $\ell = 50$ for N = 1000), the estimator $\widehat{\alpha}_N$ will certainly satisfy $\widehat{\alpha}_N < \alpha^*$ since it will not be possible to consider ℓ different scales larger than N^{α^*} (if D' = 1 therefore $\alpha' = 1/3$, then a_N has to satisfy: $N/(50a_N) = 20/a_N$ is a large number and $(a_N > N^{1/3} = 10$; this is not really possible). Moreover, it is possible that a "good" choice of ℓ depends on the "flatness" of the spectral density f, *i.e.* on D'. We have proceeded to simulations for each different values of ℓ (and N and D). Only \sqrt{MSE} of estimators are presented. The results are specified in Table 1.

In Table 1, two phenomena can be distinguished: the detection of α^* and the estimation of D:

- To estimate α^* , ℓ has to be small enough, especially because of "D' close to 0" and so " α' close to 1" is possible. However, our simulations indicate that ℓ must not be too small (for instance $\ell = 5$ leads to an important MSE for $\widehat{\alpha}_N$ implying an important MSE for \widehat{D}_N) and seems to be independent of N (cases N = 1000 and N = 10000 are quite similar). Hence, our choice is $\ell_1 = 15$ to estimate α^* for any N.
- To estimate D, once α^* is estimated, a second value ℓ_2 of ℓ can be chosen. We use an adaptive procedure which, roughly speaking, consists in determining the "end" of the acceptable linear zone. Firstly, we use again the same procedure than for estimating \widehat{a}_N but with scales $(a_N/i)_{1 \leq i \leq \ell_1}$ and $\ell_1 = 15$. It provides an estimator \widehat{b}_N corresponding to the maximum of acceptable (for a linear regression) scales. Secondly, the adaptive number of scales ℓ_2 is computed from the formula $\ell_2 = \widehat{\ell} = [\widehat{b}_N/\widehat{a}_N]$. The simulations carried out with such values of ℓ_1 and ℓ_2 are detailed in Table 1.

As it may be seen in Table 1, the choice of parameters $(\ell_1 = 15, \ell_2 = \widehat{\ell})$ provides the best results for estimating D, almost uniformly for all processes.

Consistency of the estimators $\hat{\alpha}_N$ and $\tilde{\alpha}_N$: the previous numerical results (here we consider $\ell_1 = 15$) show that $\hat{\alpha}_N$ and $\tilde{\alpha}_N$ converge (very slowly) to the optimal rate α^* , that is 0.2 for the first four processes and 1/3 for the fifth. Figure 1 illustrates the evolution with N of the log-log plotting and the choice of the onset of scaling.

Figure 1 shows that $\log T_N(i \cdot N^{\alpha})$ is not a linear function of the logarithm of the scales $\log(i \cdot N^{\alpha})$ when N increases and $\alpha < \alpha^*$ (a consequence of Property 1: it means there is a bias). Moreover, if $\alpha > \alpha^*$ and α

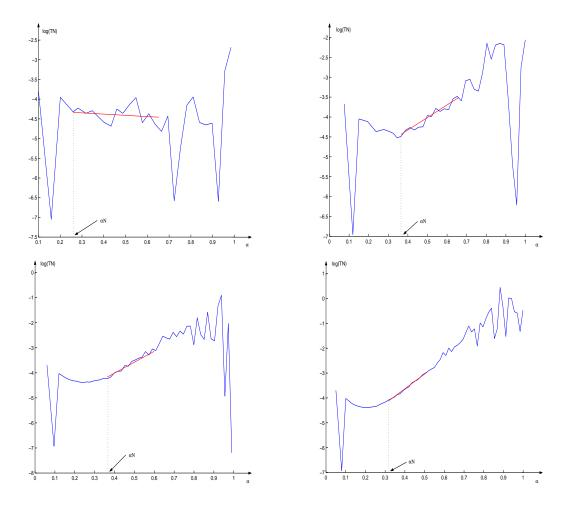
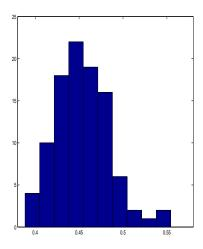


Figure 1: Log-log graphs for different samples of $X^{(D,D')}$ with D=0.5 and D'=1 when $N=10^3$ (up and left, $\widehat{\widehat{D}}_N \simeq 1.04$), $N=10^4$ (up and right, $\widehat{\widehat{D}}_N \simeq 0.66$), $N=10^5$ (down and left, $\widehat{\widehat{D}}_N \simeq 0.62$) and $N=10^6$ (down and right, $\widehat{\widehat{D}}_N \simeq 0.54$).

increases, a linear model appears with an increasing error variance.

Consistency and distribution of the estimators \widehat{D}_N and \widetilde{D}_N : The results of Table 1 show the consistency with N of \widehat{D}_N and \widetilde{D}_N only by using $\ell_1 = 15$. Figure 2 provides the histograms of \widehat{D}_N and \widetilde{D}_N for 100 independent samples of FARIMA(1, d, 1) processes with D = 0.5 and $N = 10^5$. Both the histograms of Figure 2 are similar to Gaussian distribution histograms. It is not surprising for \widetilde{D}_N since Theorem 1 shows that the asymptotic distribution of \widehat{D}_N is a Gaussian distribution with mean equal to D. The asymptotic distribution of \widehat{D}_N and the Gaussian distribution seem also to be similar. A Cramer-von Mises test of normality indicates that both distributions of \widehat{D}_N and \widehat{D}_N can be considered a Gaussian distribution (respectively $W \simeq 0.07$, $p-value \simeq 0.24$ and $W \simeq 0.05$, $p-value \simeq 0.54$).



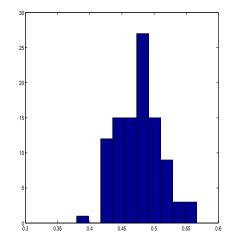


Figure 2: Histograms of $\widehat{\widehat{D}}_N$ and \widetilde{D}_N for 100 samples of FARIMA(1, d, 1) with D=0.5 for $N=10^5$.

Consistency in case of short memory: The following Table 2 provides the behavior of \widehat{D}_N and \widetilde{D}_N if $D \leq 0$ and D' > 0. Two processes are considered in such a frame: a FARIMA(0, d, 0) process with -0.5 < d < 0 and therefore $-1 < D \leq 0$ (always with D' = 2) and a process $X^{(D,D')}$ and D < 0 and D' > 0. The results are displayed in Table 4.1 (here N = 1000, N = 10000 and N = 100000, $\ell_1 = 15$ and $\ell_2 = [5 N^{0.1}]$) for different choices of D and D'. Thus it appears that \widehat{D}_N and \widehat{D}_N can be successively applied to short memory processes as well. Moreover, the larger D', the faster their convergence rates.

Robustness of \widehat{D}_N , \widetilde{D}_N : To conclude with the numerical properties of the estimators, four different processes not satisfying Assumption A1' are considered:

- a FARIMA(0, d, 0) process (denoted P1) with innovations satisfying a uniform law (and $\mathbb{E}X_i^2 < \infty$);
- a FARIMA(0, d, 0) process (denoted P2) with innovations satisfying a distribution with density w.r.t. Lebesgue measure $f(x) = 3/4 * (1 + |x|)^{-5/2}$ for $x \in \mathbb{R}$ (and therefore $\mathbb{E}|X_i|^2 = \infty$ but $\mathbb{E}|X_i| < \infty$);
- a FARIMA(0, d, 0) process (denoted P3) with innovations satisfying a Cauchy distribution (and $\mathbb{E}|X_i| = \infty$);
- a Gaussian stationary process (denoted P4) with a spectral density $f(\lambda) = (|\lambda| \pi/2)^{-1/2}$ for all $\lambda \in [-\pi, \pi] \setminus \{-\pi/2, \pi/2\}$. The local behavior of f in 0 is $f(|\lambda|) \sim \sqrt{\pi/2} |\lambda|^D$ with D = 0, but the smoothness condition for f in Assumption A1 is not satisfied.

For the first 3 processes, D is varies in $\{0.1, 0.3, 0.5, 0.7, 0.9\}$ and 100 independent replications are taken into account. The results of these simulations are given in Table 3.

As outlined in the theoretical part of this paper, the estimators \widehat{D}_N and \widetilde{D}_N seem also to be accurate for \mathbb{L}^2 -linear processes. For \mathbb{L}^{α} -linear processes with $1 \leq \alpha < 2$, they are also convergent with a slower rate of convergence. Despite the spectral density of process P4 does not satisfies the smoothness hypothesis requires in Assumptions A1 or A1', the convergence rates of \widehat{D}_N and \widetilde{D}_N are still convincing. These results confirm the robustness of wavelet based estimators.

4.2 Comparisons with other semi-parametric long-memory parameter estimators from simulations

Here we consider only long-memory Gaussian processes $(D \in (0,1))$ based on the usual hypothesis $0 < D' \le 2$. More precisely, the "benchmark" is: 100 generated independent samples of each process with length $N = 10^3$ and $N = 10^4$ and different values of D, D = 0.1, 0.3, 0.5, 0.7, 0.9. Several different semi-parametric estimators of D are considered:

- \widehat{D}_{BGK} is an "optimal" parametric Whittle estimator obtained from a BIC criterium model selection of fractionally differenced autoregressive models (introduced by Bhansali it et al., 2006). The required confidence interval of the estimation \widehat{D}_{BGK} is $[\widehat{D}_R 2/N^{1/4}, \widehat{D}_R 2/N^{1/4}]$;
- \widehat{D}_{GRS} is an adaptive local periodogram estimator introduced by Giraitis *et al* (2000). It requires two parameters: a bandwidth parameter m, with a procedure of determination provided in this article, and a number of low trimmed frequencies l (satisfying different conditions but without being fixed in this paper; after a number of simulations, $l = \max(m^{1/3}, 10)$ is chosen);
- \widehat{D}_{MS} is an adaptive global periodogram estimator introduced by Moulines and Soulier (1998, 2003), also called FEXP estimator, with bias-variance balance parameter $\kappa = 2$;
- \hat{D}_R is a local Whittle estimator introduced by Robinson (1995). The trimming parameter is m = N/30;
- \widehat{D}_{ATV} is an adaptive wavelet based estimator introduced by Veitch *et al.* (2003) using a Db4 wavelet (and described above);
- $\widehat{\widehat{D}}_N$ defined previously with $\ell_1 = 15$ and $\ell_2 = N^{1-\widehat{\alpha}_N}/10$ and a mother wavelet $\psi(t) = 100 \cdot t^2 (t-1)^2 (t^2 t + 3/14) \mathbb{I}_{0 \le t \le 1}$ satisfying assumption W(5/2).

Softwares (using Matlab language) for computing some of these estimators are available on Internet (see the website of D. Veitch http://www.cubinlab.ee.mu.oz.au/~darryl/ for \widehat{D}_{ATV} and the homepage of E. Moulines http://www.tsi.enst.fr/~moulines/ for \widehat{D}_{MS} and \widehat{D}_{R}). The other softwares are available on

http://samos.univ-paris1.fr/spip/-Jean-Marc-Bardet. Simulation results are reported in Table 4.

Comments on the results of Table 4: These simulations allow to distinguish four "clusters" of estimators.

- \widehat{D}_{BGK} is obtained from a BIC-criterium hierarchical model selection (from 2 to 11 parameters, corresponding to the length of the approximation of the Fourier expansion of the spectral density) using Whittle estimation. For these simulations, the BIC criterion is generally minimal for 5 to 7 parameters to be estimated. Simulation results are not very satisfactory except for D = 0.1 (close to the short memory). Moreover, this procedure is rather time-consuming.
- \widehat{D}_{GRS} offers good results for fGn and FARIMA(0, d, 0). However, this estimator does not converge fast enough for the other processes.
- Estimators \widehat{D}_{MS} and \widehat{D}_R have similar properties. They (especially \widehat{D}_R) are very interesting because they offer the same fairly good rates of convergence for all processes of the benchmark.
- Being built on similar principles, estimators \widehat{D}_{ATV} and $\widehat{\widehat{D}}_{N}$ have similar behavior as well. Their convergence rates are the fastest for fGn and FARIMA(0, d, 0) and are almost close to fast ones for the other processes. Their times of computing, especially for \widehat{D}_{ATV} for which the computations of wavelet coefficients with that the Mallat algorithm, are the shortest.

Conclusion: Which estimator among those studied above has to be chosen in a practical frame, *i.e.* an observed time series? We propose the following procedure for estimating an eventual long memory parameter:

- 1. Firstly, since this procedure is very low time consuming and applicable to processes with smooth trends, draw the log-log regression of wavelet coefficients' variances onto scales. If a linear zone appears in this graph, consider the estimator \hat{D}_N (or \hat{D}_{ATV}) of D.
- 2. If a linear zone appears in the previous graph and if the observed time series seems to be without a trend, compute \widehat{D}_R .
- 3. Compare both the estimated value of D from confidence intervals (available for \widehat{D}_N or \widehat{D}_{ATV} and \widehat{D}_R).

5 Proofs

Proof [Property 1] The arguments of this proof are similar to those of Abry et al. (1998) or Moulines et al.

(2007). First, for $a \in \mathbb{N}^*$,

$$\mathbb{E}(e^{2}(a,0)) = \frac{1}{a} \sum_{k=1}^{a} \sum_{k'=1}^{a} \psi(k/a)\psi(k'/a)\mathbb{E}(X_{k}X_{k'})
= \frac{1}{a} \sum_{k=1}^{a} \sum_{k'=1}^{a} \psi(k/a)\psi(k'/a)r(k-k')
= \frac{1}{a} \sum_{k=1}^{a} \sum_{k'=1}^{a} \psi(k/a)\psi(k'/a) \int_{-\pi}^{\pi} f(\lambda)e^{i\lambda(k-k')}d\lambda
= \int_{-a\pi}^{a\pi} f(\frac{u}{a}) \times \frac{1}{a^{2}} \sum_{k=1}^{a} \sum_{k'=1}^{a} \psi(\frac{k}{a})\psi(\frac{k'}{a})e^{iu(\frac{k}{a} - \frac{k'}{a})}du
= \int_{-a\pi}^{a\pi} f(\frac{u}{a}) \times \left\{ \left(\frac{1}{a} \sum_{k=1}^{a} \psi(\frac{k}{a})\cos(\frac{k}{a}u)\right)^{2} + \left(\frac{1}{a} \sum_{k=1}^{a} \psi(\frac{k}{a})\sin(\frac{k}{a}u)\right)^{2} \right\} du \tag{18}$$

Now, it is well known that if $\psi \in \tilde{W}(\beta, L)$ the Sobolev space with parameters $\beta > 1/2$ and L > 0, then

$$\sup_{|u| \le a\pi} \Delta_a(u) \le C_{\beta,L} \frac{1}{a^{\beta - 1/2}} \quad \text{with} \quad \Delta_a(u) := \left| \frac{1}{a} \sum_{k=1}^a \psi(\frac{k}{a}) e^{-iu\frac{k}{a}} - \int_0^1 \psi(t) e^{-iut} dt \right|, \tag{19}$$

with $C_{\beta,L} > 0$ only depending on β and L (see for instance Devore and Lorentz, 1993). Therefore if ψ satisfies Assumption $W(\infty)$ and X Assumption A1, for all $\beta > 1/2$, since $\sup_{u \in \mathbb{R}} |\widehat{\psi}(u)| < \infty$,

$$\left| \mathbb{E}(e^{2}(a,0)) - \int_{-a\pi}^{a\pi} f\left(\frac{u}{a}\right) \times |\widehat{\psi}(u)|^{2} du \right| \leq 2C_{\beta,L} \frac{2}{a^{\beta-3/2}} \int_{0}^{a\pi} f\left(\frac{u}{a}\right) |\widehat{\psi}(u)| du + C_{\beta,L}^{2} \frac{2}{a^{2\beta-2}} \int_{0}^{a\pi} f\left(\frac{u}{a}\right) du \\
\leq 2 \cdot C_{\beta,L}^{2} \frac{2}{a^{2\beta-3}} \int_{0}^{\pi} f(v) dv, \tag{20}$$

since $\sup_{u\in\mathbb{R}}(1+u^n)|\widehat{\psi}(u)|<\infty$ for all $n\in\mathbb{N}$. Consequently, if ψ satisfies Assumption $W(\infty)$, for all n>0, for all $a\in\mathbb{N}^*$, there exists C(n)>0 not depending on a such that

$$\left| \mathbb{E}(e^2(a,0)) - \int_{-a\pi}^{a\pi} f\left(\frac{u}{a}\right) \times |\widehat{\psi}(u)|^2 du \right| \leq C(n) \frac{1}{a^n}. \tag{21}$$

But from Assumption $W(\infty)$, for all c < 1,

$$K_{(\psi,c)} = \int_{-\infty}^{\infty} \frac{|\widehat{\psi}(u)|^2}{|u|^c} du < \infty,$$

because Assumption $W(\infty)$ implies that $|\widehat{\psi}(u)| = O(|u|)$ when $u \to 0$ and there exists p > 1 - c such that $\sup_{u \in \mathbb{R}} |\widehat{\psi}(u)|^2 (1 + |u|)^p < \infty$. Moreover, for all p > 1 - c,

$$\left| \int_{-a\pi}^{a\pi} \frac{|\widehat{\psi}(u)|^2}{|u|^c} du - K_{(\psi,c)} \right| = 2 \int_{a\pi}^{\infty} \frac{|\widehat{\psi}(u)|^2}{u^c} du$$

$$\leq C \cdot \int_{a\pi}^{\infty} \frac{1}{u^{p+c}} du$$

$$\leq C' \cdot \frac{1}{a^{p+c-1}},$$

with C > 0 and C' > 0 not depending on a. As a consequence, under Assumption A1, for all p > 1 - D, all $n \in \mathbb{N}$ and all $a \in \mathbb{N}^*$,

$$\begin{split} \left| \mathbb{E}(e^2(a,0)) - f^*(0) \cdot \int_{-\infty}^{\infty} \frac{|\widehat{\psi}(u)|^2}{|u/a|^D} \, du \right| & \leq & 2f^*(0) a^D \int_{a\pi}^{\infty} \frac{|\widehat{\psi}(u)|^2}{u^D} \, du + C_{D'} a^{D-D'} \int_{-a\pi}^{a\pi} \frac{|\widehat{\psi}(u)|^2}{|u|^{D-D'}} \, du + C(n) \, \frac{1}{a^n} \\ \Longrightarrow & \left| \mathbb{E}(e^2(a,0)) - f^*(0) K_{(\psi,D)} \cdot a^D \right| & \leq & C' f^*(0) \cdot a^{1-p} + C_{D'} K_{(\psi,D-D')} \cdot a^{D-D'} \, . \end{split}$$

Now, by choosing p such that 1 - p < D - D', the inequality (6) is obtained. \square

Proof [Property 2] Using the proof of previous Property 1, with Assumption W(5/2), ψ is included in a Sobolev space $\tilde{W}(5/2, L)$, inequality (19) is checked with $\beta = 5/2$ and (20) is replaced by

$$\left| \mathbb{E}(e^2(a,0)) - a \int_{-a\pi}^{a\pi} f\left(\frac{u}{a}\right) \times |\widehat{\psi}(u)|^2 du \right| \le 2 \cdot C_{5/2,L}^2 \frac{2}{a^2} \int_0^{\pi} f(v) dv, \tag{22}$$

since $\sup_{u\in\mathbb{R}}(1+u^{3/2})|\widehat{\psi}(u)|<\infty$. Therefore, inequality (21) is replaced by

$$\left| \mathbb{E}(e^2(a,0)) - a \int_{-a\pi}^{a\pi} f\left(\frac{u}{a}\right) \times |\widehat{\psi}(u)|^2 du \right| \leq C(2) \frac{1}{a^2}.$$

The end of the proof is similar to the end of the previous proof, but now $K_{(\psi,c)}$ exists for -2 < c < 1 and

$$\left| \int_{-a\pi}^{a\pi} \frac{|\widehat{\psi}(u)|^2}{|u|^c} \, du - K_{(\psi,c)} \right| \le C' \cdot \frac{1}{a^{2+c}}.$$

Finally, under Assumption A1', for all $a \in \mathbb{N}^*$, since -2 < D - D' < 1,

$$\left| \mathbb{E}(e^2(a,0)) - f^*(0)K_{(\psi,D)} \cdot a^D \right| \leq C_{D'}K_{(\psi,D-D')} \cdot a^{D-D'} + C'\frac{1}{a^2},$$

which achieves the proof. \Box

Proof [Corollary 1] Both these proofs provide main arguments to establish (7). For better readability, we will consider only Assumption A1' and Assumption $W(\infty)$ (the long memory process being similar). The main difference consists in specifying the asymptotic behavior of $\int_{-a\pi}^{a\pi} f(\frac{u}{a}) \times |\widehat{\psi}(u)|^2 du$. But,

$$\int_{-a\pi}^{a\pi} f\left(\frac{u}{a}\right) \times |\widehat{\psi}(u)|^2 du = \int_{-\sqrt{a}}^{\sqrt{a}} f\left(\frac{u}{a}\right) \times |\widehat{\psi}(u)|^2 du + 2 \int_{\sqrt{a}}^{a\pi} f\left(\frac{u}{a}\right) \times |\widehat{\psi}(u)|^2 du. \tag{23}$$

The asymptotic behavior of $\widehat{\psi}(u)$ when $u \to \infty$ (ψ is considered to satisfy Assumption $W(\infty)$), this behavior induces that

$$\int_{\sqrt{a}}^{a\pi} f\left(\frac{u}{a}\right) \times |\widehat{\psi}(u)|^2 du \le Ca^D \int_{\sqrt{a}}^{\infty} u^{-D} \times |\widehat{\psi}(u)|^2 du \le \frac{C(n)}{a^n},\tag{24}$$

for all $n \in \mathbb{N}$. Moreover,

$$\int_{-\sqrt{a}}^{\sqrt{a}} f\left(\frac{u}{a}\right) |\widehat{\psi}(u)|^{2} du = f^{*}(0) \int_{-\sqrt{a}}^{\sqrt{a}} \left(\left|\frac{u}{a}\right|^{-D} + C_{D'} \left|\frac{u}{a}\right|^{D'-D}\right) |\widehat{\psi}(u)|^{2} du
+ \int_{-\sqrt{a}}^{\sqrt{a}} \left(f\left(\frac{u}{a}\right) - f^{*}(0) \left(\left|\frac{u}{a}\right|^{-D} + C_{D'} \left|\frac{u}{a}\right|^{D'-D}\right)\right) |\widehat{\psi}(u)|^{2} du.$$
(25)

From computations of previous proofs,

$$\int_{-\sqrt{a}}^{\sqrt{a}} \left(\left| \frac{u}{a} \right|^{-D} + C_{D'} \left| \frac{u}{a} \right|^{D'-D} \right) |\widehat{\psi}(u)|^2 du = K_{(\psi,D)} \cdot a^D + C_{D'} K_{(\psi,D-D')} \cdot a^{D-D'} + \Lambda(a), \tag{26}$$

and $|\Lambda(a)| \leq \frac{C(n)}{a^n}$. Finally, using $f(\lambda) = f^*(0)(|\lambda|^{-D} + C_{D'}|\lambda|^{D'-D}) + o(|\lambda|^{D'-D})$ when $\lambda \to 0$, we obtain

$$\int_{-\sqrt{a}}^{\sqrt{a}} \left(f\left(\frac{u}{a}\right) - f^{*}(0) \left(\left| \frac{u}{a} \right|^{-D} + C_{D'} \left| \frac{u}{a} \right|^{D'-D} \right) \right) |\widehat{\psi}(u)|^{2} du$$

$$= \int_{-\sqrt{a}}^{\sqrt{a}} \left| \frac{u}{a} \right|^{D-D'} \left(f\left(\frac{u}{a}\right) - f^{*}(0) \left(\left| \frac{u}{a} \right|^{-D} + C_{D'} \left| \frac{u}{a} \right|^{D'-D} \right) \right) |\widehat{\psi}(u)|^{2} \left| \frac{u}{a} \right|^{D'-D} du$$

$$= a^{D-D'} \int_{-\sqrt{a}}^{\sqrt{a}} g(u, a) |\widehat{\psi}(u)|^{2} |u|^{D'-D} du,$$

with for all $u \in [-\sqrt{a}, \sqrt{a}]$, $g(u, a) \to 0$ when $a \to \infty$. Therefore, from Lebesgue Theorem (checked from the asymptotic behavior of $\widehat{\psi}$),

$$\lim_{a \to \infty} a^{D-D'} \int_{-\sqrt{a}}^{\sqrt{a}} \left(f\left(\frac{u}{a}\right) - f^*(0) \left(\left| \frac{u}{a} \right|^{-D} + C_{D'} \left| \frac{u}{a} \right|^{D'-D} \right) \right) |\widehat{\psi}(u)|^2 du = 0.$$
 (27)

As a consequence, from (23), (24), (25), (26) and (27), the corollary is proven. \square

Proof [Proposition 1] This proof can be decomposed into three steps: Step 1, Step 2 and Step 3.

Step 1. In this part, $\frac{N}{a_N} \cdot \text{Cov}(\tilde{T}_N(r_i a_N), \tilde{T}_N(r_j a_N))_{1 \leq i,j \leq \ell}$ is proven to converge at an asymptotic covariance matrix Γ . First, for all $(i,j) \in \{1,\ldots,\ell\}^2$,

$$Cov(\tilde{T}_{N}(r_{i}a_{N}), \tilde{T}_{N}(r_{j}a_{N})) = 2\frac{1}{[N/r_{i}a_{N}]} \frac{1}{[N/r_{j}a_{N}]} \sum_{n=1}^{[N/r_{i}a_{N}]} \sum_{a=1}^{[N/r_{i}a_{N}]} \left(Cov(\tilde{e}(r_{i}a_{N}, p), \tilde{e}(r_{j}a_{N}, q))\right)^{2},$$
(28)

because X is a Gaussian process. Therefore, by considering only i = j and p = q, for N and a_N large enough,

$$Cov(\tilde{T}_N(r_i a_N), \tilde{T}_N(r_i a_N)) \ge \frac{1}{r_i} \frac{N}{a_N}.$$
(29)

Now, for $(p,q) \in \{1, \dots, [N/r_i a_N]\} \times \{1, \dots, [N/r_i a_N]\},$

$$\operatorname{Cov}(\tilde{e}(r_{i}a_{N}, p), \tilde{e}(r_{j}a_{N}, q)) = \frac{a_{N}^{1-D}(r_{i}r_{j})^{(1-D)/2}}{f^{*}(0)K_{(\psi,D)}} \frac{1}{r_{i}a_{N}} \sum_{r_{j}a_{N}}^{r_{i}a_{N}} \sum_{k=1}^{r_{j}a_{N}} \psi(\frac{k}{r_{i}a_{N}}) \psi(\frac{k'}{r_{j}a_{N}}) r(k - k' + a_{N}(r_{i}p - r_{j}q))$$

$$= \frac{a_{N}^{1-D}(r_{i}r_{j})^{(1-D)/2}}{f^{*}(0)K_{(\psi,D)}} \frac{1}{r_{i}a_{N}} \frac{1}{r_{j}a_{N}} \sum_{k=1}^{r_{i}a_{N}} \sum_{k'=1}^{r_{j}a_{N}} \psi(\frac{k}{r_{i}a_{N}}) \psi(\frac{k'}{r_{j}a_{N}}) \int_{-\pi}^{\pi} d\lambda f(\lambda) e^{-i\lambda(k-k'+a_{N}(r_{i}p-r_{j}q))}$$

$$= \frac{(r_{i}r_{j})^{(1-D)/2}}{a_{N}^{D}f^{*}(0)K_{(\psi,D)}} \frac{1}{r_{i}a_{N}} \frac{1}{r_{j}a_{N}} \sum_{k=1}^{r_{i}a_{N}} \sum_{k'=1}^{r_{j}a_{N}} \psi(\frac{k}{r_{i}a_{N}}) \psi(\frac{k'}{r_{j}a_{N}}) \int_{-\pi a_{N}}^{\pi a_{N}} du f(\frac{u}{a_{N}}) e^{-iu(\frac{k}{a_{N}} - \frac{k'}{a_{N}} + r_{i}p-r_{j}q)}.$$

Using the same expansion as in (21), under Assumption $W(\infty)$ the previous equality becomes, for all $n \in \mathbb{N}^*$,

$$\left| \operatorname{Cov}(\tilde{e}(r_{i}a_{N}, p), \tilde{e}(r_{j}a_{N}, q)) - \frac{(r_{i}r_{j})^{(1-D)/2}}{a_{N}^{D}f^{*}(0)K_{(\psi, D)}} \int_{-\pi a_{N}}^{\pi a_{N}} du \, \widehat{\psi}(ur_{i}) \overline{\widehat{\psi}}(ur_{j}) f(\frac{u}{a_{N}}) e^{-iu(r_{i}p - r_{j}q)} \right|$$

$$\leq \frac{C(n)}{a_{N}^{n+D}} \int_{-\pi a_{N}}^{\pi a_{N}} du \, |\widehat{\psi}(ur_{i}) \overline{\widehat{\psi}}(ur_{j}) f(\frac{u}{a_{N}})|$$

$$\leq \frac{C'(n)}{a_{N}^{n}} \int_{-\infty}^{\infty} du \, |u|^{-D} |\widehat{\psi}(ur_{i}) \overline{\widehat{\psi}}(ur_{j})|$$

$$\leq \frac{C''(n)}{a_{N}^{n}},$$

$$(30)$$

with C(n), C'(n), C''(n) > 0 not depending on a_N and due the asymptotic behaviors of $\widehat{\psi}(u)$ when $u \to 0$ and $u \to \infty$. Now, under Assumption A1,

$$\left| \int_{-\pi a_{N}}^{\pi a_{N}} du \, \widehat{\psi}(ur_{i}) \overline{\widehat{\psi}}(ur_{j}) f\left(\frac{u}{a_{N}}\right) e^{-iu(r_{i}p-r_{j}q)} - a_{N} f^{*}(0) \int_{-\pi}^{\pi} du \, \frac{\widehat{\psi}(ur_{i}a_{N}) \overline{\widehat{\psi}}(ur_{j}a_{N})}{|u|^{D}} e^{-iua_{N}(r_{i}p-r_{j}q)} \right|$$

$$\leq a_{N}^{D-D'} f^{*}(0) C_{D'} \int_{-\pi a_{N}}^{\pi a_{N}} du \, \frac{|\widehat{\psi}(ur_{i}) \overline{\widehat{\psi}}(ur_{j})|}{|u|^{D-D'}}$$

$$\leq a_{N}^{D-D'} f^{*}(0) C_{D'} \int_{-\infty}^{\infty} du \, \frac{|\widehat{\psi}(ur_{i}) \overline{\widehat{\psi}}(ur_{j})|}{|u|^{D-D'}}, \quad (31)$$

since $\int_{-\infty}^{\infty} du \, \frac{\left|\widehat{\psi}(ur_i)\overline{\widehat{\psi}}(ur_j)\right|}{|u|^{D-D'}} < \infty$ from Assumption $W(\infty)$. Finally, from (30) and (31), we have C > 0 not depending on N such that for all $a_N \in \mathbb{N}^*$,

$$\left| \text{Cov}(\tilde{e}(r_{i}a_{N}, p), \tilde{e}(r_{j}a_{N}, q)) - \frac{a_{N}^{1-D}(r_{i}r_{j})^{(1-D)/2}}{K_{(\psi, D)}} \int_{-\pi}^{\pi} \frac{\widehat{\psi}(ur_{i}a_{N})\overline{\widehat{\psi}}(ur_{j}a_{N})}{|u|^{D}} e^{-iua_{N}(r_{i}p - r_{j}q)} \right| \leq C a_{N}^{-D'}. \quad (32)$$

It remains to evaluate $a_N^{1-D} \int_{-\pi}^{\pi} \frac{\widehat{\psi}(ur_ia_N)\overline{\widehat{\psi}}(ur_ja_N)}{|u|^D} e^{-iua_N(r_ip-r_jq)} = \int_{-\pi a_N}^{\pi a_N} \frac{\widehat{\psi}(ur_i)\overline{\widehat{\psi}}(ur_j)}{|u|^D} e^{-iu(r_ip-r_jq)}$. Thus, if $|r_ip-r_jq| \ge 1$, using an integration by parts,

$$\left| \int_{-\pi a_N}^{\pi a_N} \frac{\widehat{\psi}(ur_i)\overline{\widehat{\psi}}(ur_j)}{|u|^D} e^{-iu(r_ip - r_jq)} \right| = \left| \frac{1}{-i(r_ip - r_jq)} \left[\frac{\widehat{\psi}(ur_i)\overline{\widehat{\psi}}(ur_j)}{u^D} e^{-iu(r_ip - r_jq)} \right]_{-\pi a_N}^{\pi a_N} \right| + \left| \frac{1}{i(r_ip - r_jq)} \int_{-\pi a_N}^{\pi a_N} du \frac{\partial}{\partial u} \left(\frac{\widehat{\psi}(ur_i)\overline{\widehat{\psi}}(ur_j)}{u^D} \right) e^{-iu(r_ip - r_jq)} \right|$$

$$\leq \frac{1}{|r_ip - r_jq|} \int_{-\infty}^{\infty} \left(\frac{D}{|u|^{D+1}} |\widehat{\psi}(ur_i)\overline{\widehat{\psi}}(ur_j)| + \frac{1}{|u|^D} |\frac{\partial}{\partial u} \left(\widehat{\psi}(ur_i)\overline{\widehat{\psi}}(ur_j) \right)| \right) du$$

$$\leq C \frac{1}{|r_ip - r_jq|}$$

$$(33)$$

with $C < \infty$ not depending on N, since:

- $\widehat{\psi}(\pi r_i a_N) \overline{\widehat{\psi}}(\pi r_j a_N) = \widehat{\psi}(-\pi r_i a_N) \overline{\widehat{\psi}}(-\pi r_j a_N)$ and $\sin(\pi a_N(r_i p r_j q)) = 0$;
- from Assumption $W(\infty)$, $\limsup_{u\to 0} u^{-1} |\widehat{\psi}(u)| < \infty$, $\limsup_{u\to 0} \left| \frac{\partial}{\partial u} \widehat{\psi}(u) \right| < \infty$

$$\Longrightarrow \limsup_{u \to 0} u^{-1} \left| \frac{\partial}{\partial u} \left(\widehat{\psi}(ur_i) \overline{\widehat{\psi}}(ur_j) \right) \right| < \infty;$$

• from Assumption $W(\infty)$, for all $n \in \mathbb{N}$, $\sup_{u \in \mathbb{R}} (1 + |u|)^n |\widehat{\psi}(u)| < \infty$ and $\sup_{u \in \mathbb{R}} (1 + |u|)^n |\frac{\partial}{\partial u} \widehat{\psi}(u)| < \infty$.

Moreover, if $|r_i p - r_j q| = 0$, from Cauchy-Schwartz Inequality and Property 1, for a_N large enough

$$\left| \operatorname{Cov}(\tilde{e}(r_i a_N, p), \tilde{e}(r_j a_N, q)) \right| \le \left(\mathbb{E}(\tilde{e}^2(r_i a_N, p)) \cdot \mathbb{E}(\tilde{d}^2(r_j a_N, q)) \right)^{1/2} \le 2.$$
 (34)

Therefore, using (32), (33) and (34) and the inequality $(x+y)^2 \le 2(x^2+y^2)$ for all $(x,y) \in \mathbb{R}^2$, we have C > 0 such that for a_N large enough,

$$Cov^{2}(\tilde{e}(r_{i}a_{N}, p), \tilde{e}(r_{j}a_{N}, q)) \leq C\left(\frac{1}{(1 + |r_{i}p - r_{j}q|)^{2}} + \frac{1}{a_{N}^{2D'}}\right)$$
(35)

Hence, with (28),

$$\left| \operatorname{Cov}(\tilde{T}_{N}(r_{i}a_{N}), \tilde{T}_{N}(r_{j}a_{N})) \right| \leq C \frac{1}{[N/r_{i}a_{N}]} \frac{1}{[N/r_{j}a_{N}]} \sum_{n=1}^{[N/r_{i}a_{N}]} \sum_{q=1}^{[N/r_{j}a_{N}]} \left(\frac{1}{(1+|r_{i}p-r_{j}q|)^{2}} + \frac{1}{a_{N}^{2D'}} \right)$$

But, from the theorem of comparison between sums and integrals.

$$\sum_{p=1}^{[N/r_{i}a_{N}]} \sum_{q=1}^{[N/r_{j}a_{N}]} (1 + |r_{i}p - r_{j}q|)^{-2} \leq \frac{1}{r_{i}r_{j}} \int_{0}^{N/a_{N}} \int_{0}^{N/a_{N}} \frac{du \, dv}{(1 + |u - v|)^{2}}$$

$$\leq \frac{2}{r_{i}r_{j}} \int_{0}^{N/a_{N}} \frac{N/a_{N} \, dw}{(1 + w)^{2}}$$

$$\leq \frac{2}{r_{i}r_{j}} \cdot \frac{N}{a_{N}}.$$

As a consequence, if a_N is such that $\limsup_{N\to\infty} \frac{N}{a_N} \frac{1}{a_N^{2D'}} < \infty$ then $\limsup_{N\to\infty} \frac{N}{a_N} \Big| \operatorname{Cov}(\tilde{T}_N(r_i a_N), \tilde{T}_N(r_j a_N)) \Big| < \infty$. More precisely, since this covariance is a sum of positive terms, if $\limsup_{N\to\infty} \frac{N}{a_N} \frac{1}{a_N^{2D'}} = 0$,

$$\lim_{N \to \infty} \frac{N}{a_N} \left(\text{Cov}(\tilde{S}_N(r_i a_N), \tilde{S}_N(r_j a_N)) \right)_{1 \le i, j \le \ell} = \Gamma(r_1, \dots, r_\ell, \psi, D), \tag{36}$$

a non null (from (29)) symmetric matrix with $\Gamma(r_1, \dots, r_\ell, \psi, D) = (\gamma_{ij})_{1 \le i, j \le \ell}$ that can be specified. Indeed, from the previous computations, if $\limsup_{N \to \infty} \frac{N}{a_N} \frac{1}{a_N^{2D'}} = 0$,

$$\gamma_{ij} = \lim_{N \to \infty} \frac{8r_{i}r_{j}a_{N}}{N} \sum_{p=1}^{[N/r_{i}a_{N}]} \sum_{q=1}^{[N/r_{j}a_{N}]} \left(\frac{(r_{i}r_{j})^{(1-D)/2}}{K_{(\psi,D)}} \int_{0}^{\infty} du \, \frac{\widehat{\psi}(ur_{i})\overline{\widehat{\psi}}(ur_{j})}{u^{D}} \cos(u(r_{i}p - r_{j}q)) \right)^{2} \\
= \lim_{N \to \infty} \frac{8(r_{i}r_{j})^{2-D}a_{N}}{K_{(\psi,D)}^{2}N} \sum_{m=-[N/d_{ij}a_{N}]+1}^{[N/d_{ij}a_{N}]-1} \left(\frac{N}{d_{ij}a_{N}} - |m| \right) \left(\int_{0}^{\infty} du \, \frac{\widehat{\psi}(ur_{i})\overline{\widehat{\psi}}(ur_{j})}{u^{D}} \cos(u \, d_{ij}m) \right)^{2} \\
= \frac{8(r_{i}r_{j})^{2-D}}{K_{(\psi,D)}^{2}d_{ij}} \sum_{m=-\infty}^{\infty} \left(\int_{0}^{\infty} \frac{\widehat{\psi}(ur_{i})\overline{\widehat{\psi}}(ur_{j})}{u^{D}} \cos(u \, d_{ij}m) \, du \right)^{2},$$

with $d_{ij} = GCD(r_i; r_j)$. Therefore, the matrix Γ depends only on on $r_1, \dots, r_\ell, \psi, D$.

Step 2. Generally speaking, the above result is not sufficient to obtain the central limit theorem,

$$\sqrt{\frac{N}{a_N}} \Big(\tilde{T}_N(r_i a_N) - \mathbb{E}(\tilde{e}^2(r_i a_N, 0)) \Big)_{1 \le i \le \ell} \xrightarrow[N \to \infty]{\mathcal{L}} \mathcal{N}_{\ell}(0, \Gamma(r_1, \cdots, r_{\ell}, \psi, D)). \tag{37}$$

However, each $\tilde{T}_N(r_i a_N)$ is a quadratic form of a Gaussian process. *Mutatis mutandis*, it is exactly the same framework (i.e. a Lindeberg central limit theorem) as that of Proposition 2.1 in Bardet (2000), and (37) is checked. Moreover, if $(a_n)_n$ is such that $\limsup_{N\to\infty} \frac{N}{a_N^{1+2D'}} = 0$ then using the asymptotic behavior of $\mathbb{E}(\tilde{e}^2(r_i a_N, 0))$ provided in Property 1,

$$\sqrt{\frac{N}{a_N}} \Big(\mathbb{E}(\tilde{e}^2(r_i a_N, 0)) \underset{N \to \infty}{\longrightarrow} 0.$$

As a consequence, under those assumptions,

$$\sqrt{\frac{N}{a_N}} \Big(\tilde{T}_N(r_i a_N) - 1 \Big)_{1 \le i \le \ell} \xrightarrow[N \to \infty]{\mathcal{L}} \mathcal{N}_{\ell}(0, \Gamma(r_1, \cdots, r_{\ell}, \psi, D)). \tag{38}$$

Step 3. The logarithm function $(x_1,...,x_\ell) \in (0,+\infty)^\ell \mapsto (\log x_1,...,\log x_m)$ is \mathcal{C}^2 on $(0,+\infty)^\ell$. As a consequence, using the Delta-method, the central limit theorem (10) for the vector $\left(\log \tilde{T}_N(r_i a_N)\right)_{1 \leq i \leq \ell}$ follows with the same asymptotical covariance matrix $\Gamma(r_1,\cdots,r_\ell,\psi,D)$ (because the Jacobian matrix of the function in (1,...,1) is the identity matrix). \square

Proof [Proposition 2] There is a perfect identity between this proof and that of Proposition 1, both of which are based on the approximations of Fourier transforms provided in the proof of Property 2. \Box

Proof [Corollary 3] It is clear that $X'_t = X_t + P_m(t)$ for all $t \in \mathbb{Z}$, with $X = (X_t)_t$ satisfying Proposition 1 and 2. But, any wavelet coefficient of $(P_m(t))_t$ is obviously null from the assumption on ψ . Therefore the statistic \widehat{T}_N is the same for X and X'. \square

Proof [Proposition 5] Let $\varepsilon > 0$ be a fixed positive real number, such that $\alpha^* + \varepsilon < 1$.

I. First, a bound of $\Pr(\widehat{\alpha}_N \leq \alpha^* + \varepsilon)$ is provided. Indeed,

$$\Pr\left(\widehat{\alpha}_{N} \leq \alpha^{*} + \varepsilon\right) \geq \Pr\left(\widehat{Q}_{N}(\alpha^{*} + \varepsilon/2) \leq \min_{\alpha \geq \alpha^{*} + \varepsilon \text{ and } \alpha \in \mathcal{A}_{N}} \widehat{Q}_{N}(\alpha)\right)$$

$$\geq 1 - \Pr\left(\bigcup_{\substack{\alpha \geq \alpha^{*} + \varepsilon \text{ and } \alpha \in \mathcal{A}_{N}}} \widehat{Q}_{N}(\alpha^{*} + \varepsilon/2) > \widehat{Q}_{N}(\alpha)\right)$$

$$\geq 1 - \sum_{k=[(\alpha^{*} + \varepsilon)\log N]} \Pr\left(\widehat{Q}_{N}(\alpha^{*} + \varepsilon/2) > \widehat{Q}_{N}\left(\frac{k}{\log N}\right)\right). \tag{39}$$

But, for $\alpha \ge \alpha^* + 1$,

$$\Pr\left(\widehat{Q}_{N}(\alpha^{*}+\varepsilon/2)>\widehat{Q}_{N}(\alpha)\right)=\Pr\left(\left\|P_{N}(\alpha^{*}+\varepsilon/2)\cdot Y_{N}(\alpha^{*}+\varepsilon/2)\right\|^{2}>\left\|P_{N}(\alpha)\cdot Y_{N}(\alpha)\right\|^{2}\right)$$

with $P_N(\alpha) = I_\ell - A_N(\alpha) \cdot \left(A'_N(\alpha) \cdot A_N(\alpha)\right)^{-1} \cdot A_N(\alpha)$ for all $\alpha \in (0,1)$, *i.e.* $P_N(\alpha)$ is the matrix of an orthogonal projection on the orthogonal subspace (in \mathbb{R}^ℓ) generated by $A_N(\alpha)$ (and I_ℓ is the identity matrix in \mathbb{R}^ℓ). From the expression of $A_N(\alpha)$, it is obvious that for all $\alpha \in (0,1)$,

$$P_N(\alpha) = P = I_{\ell} - A \cdot (A' \cdot A)^{-1} \cdot A,$$

with the matrix
$$A=\begin{pmatrix} \log(r_1) & 1\\ & \vdots & & \\ \log(r_\ell) & 1 \end{pmatrix}$$
 as in Proposition 3. Thereby,

$$\Pr\left(\widehat{Q}_{N}(\alpha^{*} + \varepsilon/2) > \widehat{Q}_{N}(\alpha)\right) = \Pr\left(\left\|P \cdot Y_{N}(\alpha^{*} + \varepsilon/2)\right\|^{2} > \left\|P \cdot Y_{N}(\alpha)\right\|^{2}\right)$$

$$= \Pr\left(\left\|P \cdot \sqrt{\frac{N}{N^{\alpha^{*} + \varepsilon/2}}} Y_{N}(\alpha^{*} + \varepsilon/2)\right\|^{2} > N^{\alpha - (\alpha^{*} + \varepsilon/2)} \left\|P \cdot \sqrt{\frac{N}{N^{\alpha}}} Y_{N}(\alpha)\right\|^{2}\right)$$

$$\leq \Pr\left(V_{N}(\alpha^{*} + \varepsilon/2) > N^{(\alpha - (\alpha^{*} + \varepsilon/2))/2}\right) + \Pr\left(V_{N}(\alpha) \leq N^{-(\alpha - (\alpha^{*} + \varepsilon/2))/2}\right)$$

with $V_N(\alpha) = \left\|P \cdot \sqrt{\frac{N}{N^{\alpha}}} Y_N(\alpha)\right\|^2$ for all $\alpha \in (0,1)$. From Proposition 1, for all $\alpha > \alpha^*$, the asymptotic law of $P \cdot \sqrt{\frac{N}{N^{\alpha}}} Y_N(\alpha)$ is a Gaussian law with covariance matrix $P \cdot \Gamma \cdot P'$. Moreover, the rank of the matrix is $P \cdot \Gamma \cdot P'$ is $\ell - 2$ (this is the rank of P) and we have

 $0 < \lambda_{-}$, not depending on N) such that $P \cdot \Gamma \cdot P' - \lambda_{-}P \cdot P'$ is a non-negative matrix $(0 < \lambda_{-} < \min\{\lambda \in \operatorname{Sp}(\Gamma)\})$. As a consequence, for a large enough N,

$$\Pr\left(V_N(\alpha) \le N^{-(\alpha - (\alpha^* + \varepsilon/2))/2}\right) \le 2 \cdot \Pr\left(V_- \le N^{-(\alpha - (\alpha^* + \varepsilon/2))/2}\right)$$

$$\le \frac{1}{2^{\ell/2 - 2}\Gamma(\ell/2)} \cdot \left(\frac{N}{\lambda_-}\right)^{-(\frac{\ell}{2} - 1)\frac{(\alpha - (\alpha^* + \varepsilon/2))}{2}},$$

with $V_{-} \sim \lambda_{-} \cdot \chi^{2}(\ell - 2)$. Moreover, from Markov inequality,

$$\Pr\left(V_N(\alpha^* + \varepsilon/2) > N^{(\alpha - (\alpha^* + \varepsilon/2))/2}\right) \leq 2 \cdot \Pr\left(\exp(\sqrt{V_+}) > \exp\left(N^{(\alpha - (\alpha^* + \varepsilon/2))/4}\right)\right)$$

$$< 2 \cdot \mathbb{E}(\exp(\sqrt{V_+})) \cdot \exp\left(-N^{(\alpha - (\alpha^* + \varepsilon/2))/4}\right)$$

with $V_+ \sim \lambda_+ \cdot \chi^2(\ell-2)$ and $\lambda_+ > \max\{\lambda \in \operatorname{Sp}(\Gamma)\} > 0$. Like $\mathbb{E}(\exp(\sqrt{V_+})) < \infty$ does not depend on N, we obtain that $M_1 > 0$ not depending on N, such that for large enough N,

$$\Pr\left(\widehat{Q}_N(\alpha^* + \varepsilon/2) > \widehat{Q}_N(\alpha)\right) \le M_1 \cdot N^{-(\frac{\ell}{2} - 1)\frac{(\alpha - (\alpha^* + \varepsilon/2))}{2}},$$

and therefore, the inequality (39) becomes, for N large enough,

$$\Pr\left(\widehat{\alpha}_{N} \leq \alpha^{*} + \varepsilon\right) \geq 1 - M_{1} \cdot \sum_{k=\left[\left(\alpha^{*} + \varepsilon\right) \log N\right]}^{\log\left[N/\ell\right]} N^{-\frac{\left(\ell-2\right)}{4} \left(\left(\frac{k}{\log N}\right) - \left(\alpha^{*} + \varepsilon/2\right)\right)}$$

$$\geq 1 - M_{1} \cdot \log N \cdot N^{-\frac{\left(\ell-2\right)}{12}\varepsilon}.$$

$$(40)$$

II. Secondly, a bound of $\Pr(\widehat{\alpha}_N \ge \alpha^* - \varepsilon)$ is provided. Following the above arguments and notations,

$$\Pr\left(\widehat{\alpha}_{N} \geq \alpha^{*} - \varepsilon\right) \geq \Pr\left(\widehat{Q}_{N}(\alpha^{*} + \frac{1 - \alpha^{*}}{2\alpha^{*}}\varepsilon) \leq \min_{\alpha \leq \alpha^{*} - \varepsilon \text{ and } \alpha \in \mathcal{A}_{N}} \widehat{Q}_{N}(\alpha)\right)$$

$$\geq 1 - \sum_{k=2}^{\left[(\alpha^{*} - \varepsilon)\log N\right] + 1} \Pr\left(\widehat{Q}_{N}(\alpha^{*} + \frac{1 - \alpha^{*}}{2\alpha^{*}}\varepsilon) > \widehat{Q}_{N}\left(\frac{k}{\log N}\right)\right), \tag{41}$$

and as above,

$$\Pr\left(\widehat{Q}_{N}(\alpha^{*} + \frac{1 - \alpha^{*}}{2\alpha^{*}}\varepsilon) > \widehat{Q}_{N}(\alpha)\right) = \Pr\left(\left\|P \cdot \sqrt{\frac{N}{N^{\alpha^{*} + \frac{1 - \alpha^{*}}{2\alpha^{*}}\varepsilon}}}Y_{N}(\alpha^{*} + \frac{1 - \alpha^{*}}{2\alpha^{*}}\varepsilon)\right\|^{2} > N^{\alpha - (\alpha^{*} + \frac{1 - \alpha^{*}}{2\alpha^{*}}\varepsilon)}\left\|P \cdot \sqrt{\frac{N}{N^{\alpha}}}Y_{N}(\alpha)\right\|^{2}\right). \tag{42}$$

Now, in the case $a_N = N^{\alpha}$ with $\alpha \leq \alpha^*$, the sample variance of wavelet coefficients is biased. In this case, from the relation of Corollary 1 under Assumption A1',

$$\left(Y_N(\alpha)\right)_{1\leq i\leq \ell} = \left(\frac{C_{D'}K_{(\psi,D-D')}}{f^*(0)K_{(\psi,D)}}(iN^\alpha)^{-D'}(1+o_i(1))\right)_{1\leq i\leq \ell} + \left(\sqrt{\frac{N^\alpha}{N}}\cdot\varepsilon_N(\alpha)\right)_{1\leq i\leq \ell},$$

with $o_i(1) \to 0$ when $N \to \infty$ for all i and $\mathbb{E}(Z_N(\alpha)) = 0$. As a consequence, for large enough N,

$$\left\|P \cdot \sqrt{\frac{N}{N^{\alpha}}} Y_{N}(\alpha)\right\|^{2} = \left\|P \cdot \varepsilon_{N}(\alpha)\right\|^{2} + N^{\frac{\alpha^{*} - \alpha}{\alpha^{*}}} \left\|P \cdot \left(\frac{C_{D'} K_{(\psi, D - D')}}{f^{*}(0) K_{(\psi, D)}} i^{-D'} (1 + o_{i}(1))\right)_{1 \leq i \leq \ell}\right\|^{2}$$

$$\geq D \cdot N^{\frac{\alpha^{*} - \alpha}{\alpha^{*}}},$$

with D > 0, because the vector $(i^{-D'})_{1 \le i \le \ell}$ is not in the orthogonal subspace of the subspace generated by the matrix A. Then, the relation (42) becomes,

$$\Pr\left(\widehat{Q}_{N}(\alpha^{*} + \frac{1 - \alpha^{*}}{2\alpha^{*}}\varepsilon) > \widehat{Q}_{N}(\alpha)\right) \leq \Pr\left(\left\|P \cdot \sqrt{\frac{N}{N^{\alpha^{*} + \frac{1 - \alpha^{*}}{2\alpha^{*}}\varepsilon}}}Y_{N}(\alpha^{*} + \frac{1 - \alpha^{*}}{2\alpha^{*}}\varepsilon)\right\|^{2} \geq D \cdot N^{\alpha - (\alpha^{*} + \frac{1 - \alpha^{*}}{2\alpha^{*}}\varepsilon)} \cdot N^{\frac{\alpha^{*} - \alpha}{\alpha^{*}}}\right)$$

$$\leq \Pr\left(V_{+} \geq D \cdot N^{\frac{1 - \alpha^{*}}{2\alpha^{*}}(2(\alpha^{*} - \alpha) - \varepsilon)}\right)$$

$$\leq M_{2} \cdot N^{-(\frac{\ell}{2} - 1)\frac{1 - \alpha^{*}}{2\alpha^{*}}\varepsilon},$$

with $M_2 > 0$, because $V_+ \sim \lambda_+ \cdot \chi^2(\ell - 2)$ and $\frac{1 - \alpha^*}{2\alpha^*}(2(\alpha^* - \alpha) - \varepsilon) \ge \frac{1 - \alpha^*}{2\alpha^*}\varepsilon$ for all $\alpha \le \alpha^* - \varepsilon$. Hence, from the inequality (41), for large enough N,

$$\Pr\left(\widehat{\alpha}_N \ge \alpha^* - \varepsilon\right) \ge 1 - M_2 \cdot \log N \cdot N^{-\left(\frac{\ell}{2} - 1\right)\frac{1 - \alpha^*}{2\alpha^*}\varepsilon}.$$
(43)

The inequalities (40) and (43) imply that $\Pr(|\widehat{\alpha}_N - \alpha| \ge \varepsilon) \longrightarrow 0$.

Proof [Theorem 1] The central limit theorem of (16) can be established from the following arguments. First, $\Pr(\tilde{\alpha}_N > \alpha^*) \longrightarrow 1$. Following the previous proof, there is for all $\varepsilon > 0$,

$$\Pr\left(\widehat{\alpha}_N \ge \alpha^* - \varepsilon\right) \ge 1 - M_2 \cdot \log N \cdot N^{-(\frac{\ell}{2} - 1)\frac{1 - \alpha^*}{2\alpha^*}} \varepsilon.$$

Consequently, if $\varepsilon_N = \lambda \cdot \frac{\log \log N}{\log N}$ with $\lambda > \frac{2}{(\ell - 2)D'}$ then,

$$\Pr\left(\widehat{\alpha}_{N} \geq \alpha^{*} - \varepsilon_{N}\right) \geq 1 - M_{2} \cdot \log N \cdot N^{-\lambda \frac{(\ell-2)D'}{2} \cdot \frac{\log \log N}{\log N}}$$

$$\geq 1 - M_{2} \cdot \left(\log N\right)^{1-\lambda \frac{(\ell-2)D'}{2}}$$

$$\Longrightarrow \operatorname{Pr}\left(\widehat{\alpha}_{N} + \varepsilon_{N} \geq \alpha^{*}\right) \underset{N \to \infty}{\longrightarrow} 1.$$

Now, from Corollary 4, $\widehat{D'}_N \xrightarrow{\mathcal{P}} D'$. Therefore, $\Pr\left(\widehat{D'}_N \leq \frac{4}{3}D'\right) \xrightarrow[N \to \infty]{} 1$. Thus, with $\lambda \geq \frac{9}{4(\ell-2)D'}$, $\Pr\left(\widetilde{\alpha}_N + \left(\varepsilon_N - \frac{3}{(\ell-2)\widehat{D'}_N} \cdot \frac{\log\log N}{\log N}\right) \geq \alpha^*\right) \xrightarrow[N \to \infty]{} 1$ which implies $\Pr(\widetilde{\alpha}_N > \alpha^*) \xrightarrow[N \to \infty]{} 1$. Secondly, for $x \in_R$,

$$\lim_{N \to \infty} \Pr\left(\sqrt{\frac{N}{N^{\tilde{\alpha}_N}}} (\tilde{D}_N - D) \le x\right) = \lim_{N \to \infty} \Pr\left(\sqrt{\frac{N}{N^{\tilde{\alpha}_N}}} (\tilde{D}_N - D) \le x \bigcap \tilde{\alpha}_N > \alpha^*\right)$$

$$+ \lim_{N \to \infty} \Pr\left(\sqrt{\frac{N}{N^{\tilde{\alpha}_N}}} (\tilde{D}_N - D) \le x \bigcap \tilde{\alpha}_N \le \alpha^*\right)$$

$$= \lim_{N \to \infty} \int_{\alpha^*}^1 \Pr\left(\sqrt{\frac{N}{N^{\alpha}}} (\tilde{D}_N - D) \le x\right) f_{\hat{\alpha}_N}(\alpha) d\alpha$$

$$= \lim_{N \to \infty} \Pr\left(Z_{\Gamma} \le x\right) \cdot \int_{\alpha^*}^1 f_{\hat{\alpha}_N}(\alpha) d\alpha$$

$$= \Pr\left(Z_{\Gamma} \le x\right),$$

with $f_{\widehat{\alpha}_N}(\alpha)$ the probability density function of $\widehat{\alpha}_N$ and $Z_{\Gamma} \sim \mathcal{N}(0; (A' \cdot A)^{-1} \cdot A' \cdot \Gamma \cdot A \cdot (A' \cdot A)^{-1})$.

To prove the second part of (16), we infer deduces from above that

$$\Pr\left(\alpha^* < \tilde{\alpha}_N < \alpha^* + \frac{3}{(\ell - 2)\widehat{D'}_N} \cdot \frac{\log\log N}{\log N} + \mu \cdot \frac{\log\log N}{\log N}\right) \underset{N \to \infty}{\longrightarrow} 1,$$

with $\mu > \frac{12}{\ell-2}$. Therefore, $\nu < \frac{4}{(\ell-2)D'} + \frac{12}{\ell-2}$.

$$\Pr\left(N^{\alpha^*} < N^{\tilde{\alpha}_N} < N^{\alpha^*} \cdot (\log N)^{\nu}\right) \underset{N \to \infty}{\longrightarrow} 1.$$

This inequality and the previous central limit theorem result in : for all $\rho > \nu/2$, and $\varepsilon > 0$,

$$\Pr\left(\frac{N^{\frac{D'}{1+2D'}}}{(\log N)^{\rho}} \cdot |\tilde{D}_N - D| > \varepsilon\right) = \Pr\left(\frac{N^{\frac{1}{2}(\widehat{\alpha}_N - \alpha^*)}}{(\log N)^{\rho}} \cdot \sqrt{\frac{N}{N^{\widetilde{\alpha}_N}}} |\tilde{D}_N - D| > \varepsilon\right)$$

$$\longrightarrow 0. \square$$

$$N \to \infty$$

Acknowledgments. The authors are very grateful to anonymous referees for many relevant suggestions and corrections that strongly improve the content of the paper.

References

- Abry, P. and Veitch, D. (1998) Wavelet analysis of long-range-dependent traffic, IEEE Trans. on Info. Theory, 44, 2–15.
- [2] Abry, P. and Veitch, D. (1999) A wavelet based joint estimator of the parameter of long-range dependence traffic, IEEE Trans. on Info. Theory, Special Issue on "Multiscale Statistical Signal Analysis and its Application", 45, 878–897.

- [3] Abry, P., Veitch, D. and Flandrin, P. (1998). Long-range dependent: revisiting aggregation with wavelets, J. Time Ser. Anal., 19, 253–266.
- [4] Abry, P., Flandrin, P., Taqqu, M.S. and Veitch, D. (2003). Self-similarity and long-range dependence through the wavelet lens, In P. Doukhan, G. Oppenheim and M.S. Taqqu editors, Long-range Dependence: Theory and Applications, Birkhäuser.
- [5] Andrews, D.W.K. and Sun, Y. (2004). Adaptive local polynomial Whittle estimation of long-range dependence, *Econometrica*, 72, 569–614.
- [6] Bardet, J.M. (2000). Testing for the presence of self-similarity of Gaussian time series having stationary increments, J. Time Ser. Anal., 21, 497–516.
- [7] Bardet, J.M. (2002). Statistical Study of the Wavelet Analysis of Fractional Brownian Motion, IEEE Trans. Inf. Theory, 48, 991–999.
- [8] Bardet J.M. and Bertrand, P. (2007). Identification of the multiscale fractional Brownian motion with biomechanical applications, J. Time Ser. Anal., 28, 1–52.
- [9] Bardet, J.M., Lang, G., Moulines, E. and Soulier, P. (2000). Wavelet estimator of long range-dependent processes, *Statist. Infer. Stochast. Processes*, 3, 85–99.
- [10] Bhansali, R. Giraitis L. and Kokoszka, P.S. (2006). Estimation of the memory parameter by fitting fractionally-differenced autoregressive models, J. Multivariate Analysis, 97, 2101–2130.
- [11] Devore P. and Lorentz, G. (1993). Constructive approximations, Springer.
- [12] Doukhan, P., Oppenheim, G. and Taqqu M.S. (Editors) (2003). Theory and applications of long-range dependence, Birkhäuser.
- [13] Giraitis, L., Robinson P.M., and Samarov, A. (1997). Rate optimal semi-parametric estimation of the memory parameter of the Gaussian time series with long range dependence, *J. Time Ser. Anal.*, 18, 49–61.
- [14] Giraitis, L., Robinson P.M., and Samarov, A. (2000). Adaptive semiparametric estimation of the memory parameter, *J. Multivariate Anal.*, 72, 183–207.
- [15] Moulines, E., Roueff, F. and Taqqu, M.S. (2007). On the spectral density of the wavelet coefficients of long memory time series with application to the log-regression estimation of the memory parameter, J. Time Ser. Anal., 28, 155–187.

- [16] Moulines, E. and Soulier, P. (2003). Semiparametric spectral estimation for fractionnal processes, In P. Doukhan, G. Openheim and M.S. Taqqu editors, Theory and applications of long-range dependence, 251–301, Birkhäuser, Boston.
- [17] Robinson, P.M. (1995). Gaussian semiparametric estimation of long range dependence, The Annals of statistics, 23, 1630–1661.
- [18] Taqqu, M.S., and Teverovsky, V. (1996). Semiparametric graphical estimation technics for long memory data, Lectures Notes in Statistics, 115, 420–432.
- [19] Veitch, D., Abry, P. and Taqqu, M.S. (2003). On the Automatic Selection of the Onset of Scaling, Fractals, 11, 377–390.

		\sqrt{MSE}	$\ell = 5$	$\ell = 10$	$\ell = 15$	$\ell = 20$	$\ell = 25$	$\begin{cases} \ell_1 = 15 \\ \ell_2 = \hat{\ell} \end{cases}$
	$fGn (H = \frac{D+1}{2})$	$\widehat{\widehat{D}}_N,\widetilde{D}_N$	0.16, 0.75	0.14, 0.19	0.13, 0.17	0.14, 0.15	0.14, 0.15	0.15, 0.18
		$\hat{\alpha}_N, \tilde{\alpha}_N$	0.12, 0.32	0.07, 0.13	0.05, 0.08	0.04, 0.05	0.04, 0.04	0.05, 0.08
	$FARIMA(0, \frac{D}{2}, 0)$	$\widehat{\widehat{D}}_N,\widetilde{D}_N$	0.21, 0.81	0.15, 0.20	0.14, 0.17	0.15, 0.15	0.15, 0.15	0.15, 0.19
$N = 10^{3}$		$\hat{\alpha}_N, \tilde{\alpha}_N$	0.14, 0.34	0.07, 0.13	0.05, 0.09	0.05, 0.06	0.04, 0.04	0.05, 0.09
11 — 10	$FARIMA(1, \frac{D}{2}, 0)$	$\widehat{\widehat{D}}_N,\widetilde{D}_N$	0.30, 0.96	0.28, 0.35	0.27, 0.29	0.29, 0.27	0.30, 0.30	0.31, 0.35
		$\widehat{\alpha}_N,\widetilde{\alpha}_N$	0.19, 0.44	0.15, 0.24	0.12, 0.17	0.11, 0.15	0.11, 0.12	0.12, 0.17
	$FARIMA(1, \frac{D}{2}, 1)$	$\widehat{\widehat{D}}_N,\widetilde{D}_N$	0.60, 0.92	0.43, 0.41	0.39, 0.35	0.36, 0.35	0.32, 0.33	0.21, 0.20
		$\widehat{\alpha}_N,\widetilde{\alpha}_N$	0.17, 0.38	0.11, 0.18	0.09, 0.12	0.07, 0.09	0.06, 0.07	0.09, 0.12
	$X^{(D,D')}, D' = 1$	$\widehat{\widehat{D}}_N,\widetilde{D}_N$	0.33, 0.68	0.29, 0.28	0.27, 0.26	0.26, 0.27	0.25,0.25	0.29, 0.30
		$\hat{\alpha}_N,\tilde{\alpha}_N$	0.10, 0.22	0.10, 0.07	0.11, 0.07	0.12, 0.12	0.13, 0.13	0.11, 0.07
		\sqrt{MSE}	$\ell = 5$	$\ell = 10$	$\ell = 15$	$\ell = 20$	$\ell=25$	$\begin{cases} \ell_1 = 15 \\ \ell_2 = \hat{\ell} \end{cases}$
	$fGn (H = \frac{D+1}{2})$	$\widehat{\widehat{D}}_N,\widetilde{D}_N$	0.08, 0.26	0.05, 0.05	0.05, 0.05	0.04, 0.04	0.04, 0.04	0.04, 0.04
		$\widehat{\alpha}_N,\widetilde{\alpha}_N$	0.08, 0.22	0.05, 0.06	0.04, 0.05	0.04, 0.05	0.05, 0.05	0.04,0.05
	$FARIMA(0, \frac{D}{2}, 0)$	$\widehat{\widehat{D}}_N,\widetilde{D}_N$	0.08, 0.31	0.06, 0.06	0.05, 0.05	0.05, 0.05	0.05, 0.05	0.05, 0.05
$N = 10^4$		$\hat{\alpha}_N,\tilde{\alpha}_N$	0.09, 0.24	0.05, 0.07	0.04,0.05	0.04,0.05	0.05, 0.05	0.04,0.05
11 — 10	$FARIMA(1, \frac{D}{2}, 0)$	$\widehat{\widehat{D}}_N,\widetilde{D}_N$	0.13, 0.57	0.10, 0.10	0.09, 0.08	0.09, 0.08	0.09, 0.09	0.09, 0.08
		$\widehat{\alpha}_N,\widetilde{\alpha}_N$	0.15, 0.36	0.09, 0.16	0.08, 0.11	0.07, 0.09	0.06, 0.08	0.08, 0.11
	$FARIMA(1, \frac{D}{2}, 1)$	$\widehat{\widehat{D}}_N,\widetilde{D}_N$	0.22, 0.63	0.17, 0.15	0.16, 0.13	0.15, 0.14	0.15, 0.14	0.09 , 0.09
		$\widehat{\alpha}_N,\widetilde{\alpha}_N$	0.16, 0.38	0.11, 0.17	0.08, 0.11	0.07, 0.09	0.06, 0.07	0.08, 0.11
	$X^{(D,D')}, D'=1$	$\widehat{\widehat{D}}_N,\widetilde{D}_N$	0.23, 0.36	0.19, 0.15	0.18, 0.17	0.17, 0.17	0.15,0.14	0.15,0.14
		$\hat{\alpha}_N,\tilde{\alpha}_N$	0.10, 0.18	0.12, 0.08	0.13, 0.12	0.14, 0.14	0.15, 0.15	0.13, 0.12
		\sqrt{MSE}	$\ell = 5$	$\ell = 10$	$\ell = 15$	$\ell = 20$	$\ell=25$	$\begin{cases} \ell_1 = 15 \\ \ell_2 = \widehat{\ell} \end{cases}$
ſ	$fGn (H = \frac{D+1}{2})$	$\widehat{\widehat{D}}_N,\widetilde{D}_N$	0.04, 0.09	0.03, 0.03	0.02, 0.03	0.02, 0.02	0.02, 0.02	0.02, 0.02
		$\hat{\alpha}_N, \tilde{\alpha}_N$	0.07, 0.16	0.06, 0.04	0.06, 0.06	0.07, 0.07	0.07, 0.07	0.06, 0.06
	$FARIMA(0, \frac{D}{2}, 0)$	$\widehat{\widehat{D}}_N,\widetilde{D}_N$	0.03, 0.13	0.02, 0.02	0.02, 0.02	0.02, 0.02	0.02, 0.02	0.02, 0.02
$N = 10^5$		$\hat{\alpha}_N,\tilde{\alpha}_N$	0.07, 0.18	0.04, 0.05	0.04, 0.03	0.04, 0.04	0.05, 0.05	0.04, 0.03
	$FARIMA(1, \frac{D}{2}, 0)$	$\widehat{\widehat{D}}_N,\widetilde{D}_N$	0.05, 0.25	0.05, 0.04	0.04, 0.03	0.04, 0.03	0.04, 0.04	0.03, 0.02
		$\hat{\alpha}_N,\tilde{\alpha}_N$	0.12, 0.30	0.07, 0.12	0.05, 0.07	0.04, 0.06	0.04, 0.05	0.05, 0.07
	$FARIMA(1, \frac{D}{2}, 1)$	$\widehat{\widehat{D}}_N,\widetilde{D}_N$	0.08, 0.30	0.06, 0.04	0.05, 0.04	0.05, 0.04	0.05, 0.05	0.04, 0.03
		$\hat{\alpha}_N, \tilde{\alpha}_N$	0.13, 0.33	0.09, 0.15	0.08, 0.11	0.07, 0.09	0.06, 0.08	0.08, 0.11
	$X^{(D,D')}, D' = 1$	$\widehat{\widehat{D}}_N,\widetilde{D}_N$	0.13, 0.19	0.11, 0.08	0.10, 0.08	0.09, 0.09	0.09, 0.09	0.08, 0.07
l		$\hat{\alpha}_N,\tilde{\alpha}_N$	0.09, 0.15	0.10, 0.07	0.11, 0.09	0.12, 0.11	0.13, 0.13	0.11, 0.09

Table 1: Consistency of estimators \widehat{D}_N , \widetilde{D}_N , $\widehat{\alpha}_N$, $\widetilde{\alpha}_N$, $\widetilde{\alpha}_N$ following ℓ from simulations of the different long-memory processes of the benchmark. For each value of N (10³, 10⁴ and 10⁵), of D (0.1, 0.3, 0.5, 0.7 and 0.9) and ℓ (5, 10, 15, 20, 25 and (15, $\widehat{\ell}$)), 100 independent samples of each process are generated. The \sqrt{MSE} of each estimator is obtained from a mean of \sqrt{MSE} obtained for the different values of D.

		FARIMA(0, -0.25, 0)	$X^{(-1,1)}$	$X^{(-1,3)}$	$X^{(-3,1)}$	$X^{(-3,3)}$
$N = 10^3$	$\sqrt{MSE} \ \widehat{\hat{D}}_N, \ \tilde{D}_N$	0.15, 0.20	0.30, 0.30	0.38, 0.37	0.36, 0.37	0.39, 0.38
$N = 10^4$	$\sqrt{MSE} \ \widehat{\hat{D}}_N, \ \tilde{D}_N$	0.04, 0.04	0.15, 0.14	0.08, 0.08	0.13, 0.14	0.13, 0.13
$N = 10^5$	$\sqrt{MSE} \ \widehat{\hat{D}}_N, \ \tilde{D}_N$	0.03, 0.03	0.06, 0.05	0.04, 0.03	0.04, 0.04	0.03, 0.03

Table 2: Estimation of the memory parameter from 100 independent samples in case of short memory $(D \le 0)$.

		P1	P2	P3	P4	
$N = 10^3$	$\sqrt{MSE} \ \widehat{\widehat{D}}_N, \ \widetilde{D}_N$	0.22, 0.23	0.32, 0.41	0.47, 0.76	0.40, 0.41	
$N = 10^4$	$\sqrt{MSE} \ \widehat{\hat{D}}_N, \ \tilde{D}_N$	0.06, 0.06	0.18, 0.28	0.24, 0.65	0.13, 0.13	
$N = 10^5$	$\sqrt{MSE} \ \widehat{\hat{D}}_N, \ \tilde{D}_N$	0.02, 0.02	0.02, 0.02	0.14, 0.47	0.03, 0.04	

Table 3: Estimation of the long-memory parameter from 100 independent samples in case of processes P1-4 defined above.

			D = 0.1	D = 0.3	D = 0.5	D = 0.7	D = 0.9
	fGn $(H = (D+1)/2)$	\widehat{D}_{BGK}	0.089	0.171	0.259	0.341	0.369
		\widehat{D}_{GRS}	0.114	0.132	0.147	0.155	0.175
		\widehat{D}_{MS}	0.163	0.169	0.181	0.195	0.191
		\widehat{D}_R	0.211	0.220	0.215	0.218	0.128
		\widehat{D}_{ATV}	0.176	0.153	0.156	0.164	0.162
		$\widehat{\widehat{D}}_N$	0.139	0.147	0.133	0.140	0.150
	$FARIMA(0, \frac{D}{2}, 0)$	\widehat{D}_{BGK}	0.094	0.138	0.239	0.326	0.413
		\widehat{D}_{GRS}	0.131	0.139	0.150	0.150	0.162
		\widehat{D}_{MS}	0.172	0.167	0.174	0.197	0.188
		\widehat{D}_R	0.246	0.189	0.223	0.234	0.181
		\widehat{D}_{ATV}	0.128	0.107	0.081	0.074	0.065
		$\widehat{\widehat{D}}_N$	0.161	0.146	0.149	0.149	0.161
	$FARIMA(1, \frac{D}{2}, 0)$	\widehat{D}_{BGK}	0.146	0.203	0.239	0.236	0.212
		\widehat{D}_{GRS}	0.519	0.545	0.588	0.585	0.830
$V = 10^3 \longrightarrow$		\widehat{D}_{MS}	0.235	0.258	0.256	0.252	0.249
		\widehat{D}_R	0.242	0.241	0.234	0.202	0.144
		\widehat{D}_{ATV}	0.248	0.267	0.280	0.268	0.375
		$\widehat{\widehat{D}}_N$	0.340	0.319	0.314	0.315	0.334
	$FARIMA(1, \frac{D}{2}, 1)$	\widehat{D}_{BGK}	0.204	0.253	0.342	0.363	0.384
		\widehat{D}_{GRS}	0.901	0.894	0.866	0.870	0.893
		\widehat{D}_{MS}	0.181	0.175	0.180	0.185	0.181
		\widehat{D}_R	0.204	0.200	0.200	0.191	0.130
		\widehat{D}_{ATV}	0.392	0.380	0.371	0.343	0.355
		$\widehat{\widehat{D}}_N$	0.170	0.218	0.225	0.226	0.213
	$X^{(D,D')}, D'=1$	\widehat{D}_{BGK}	0.090	0.139	0.261	0.328	0.388
		\hat{D}_{GRS}	0.342	0.339	0.331	0.300	0.315
		\widehat{D}_{MS}	0.176	0.178	0.182	0.166	0.177
		\widehat{D}_R	0.219	0.232	0.231	0.173	0.167
		\widehat{D}_{ATV}	0.153	0.161	0.168	0.176	0.176
		$\widehat{\widehat{D}}_N$	0.284	0.294	0.293	0.292	0.288

 $N = 10^3 \longrightarrow$

			D = 0.1	D = 0.3	D = 0.5	D = 0.7	D = 0.9
	fGn (H = (D+1)/2)	\widehat{D}_{BGK}	0.062	0.143	0.182	0.171	0.182
		\widehat{D}_{GRS}	0.040	0.047	0.054	0.068	0.066
		\widehat{D}_{MS}	0.069	0.064	0.061	0.071	0.063
		\widehat{D}_R	0.063	0.055	0.058	0.063	0.052
		\widehat{D}_{ATV}	0.036	0.042	0.041	0.047	0.045
		$\widehat{\widehat{D}}_N$	0.050	0.040	0.041	0.039	0.040
	$FARIMA(0, \frac{D}{2}, 0)$	\widehat{D}_{BGK}	0.059	0.141	0.195	0.187	0.178
		\widehat{D}_{GRS}	0.042	0.048	0.050	0.046	0.057
		\widehat{D}_{MS}	0.072	0.055	0.066	0.059	0.065
		\widehat{D}_R	0.073	0.053	0.064	0.057	0.059
		\widehat{D}_{ATV}	0.026	0.038	0.039	0.032	0.022
		$\widehat{\widehat{D}}_N$	0.053	0.050	0.056	0.055	0.044
	$FARIMA(1, \frac{D}{2}, 0)$	\hat{D}_{BGK}	0.085	0.148	0.146	0.164	0.120
		\widehat{D}_{GRS}	0.179	0.175	0.182	0.192	0.190
$N = 10^4 \longrightarrow$		\widehat{D}_{MS}	0.109	0.105	0.099	0.100	0.094
		\widehat{D}_R	0.063	0.059	0.057	0.054	0.054
		\widehat{D}_{ATV}	0.118	0.101	0.088	0.120	0.081
		$\widehat{\widehat{D}}_N$	0.095	0.085	0.093	0.081	0.097
	$FARIMA(1, \frac{D}{2}, 1)$	\widehat{D}_{BGK}	0.111	0.201	0.189	0.202	0.181
		\widehat{D}_{GRS}	0.308	0.321	0.306	0.314	0.311
		\widehat{D}_{MS}	0.070	0.064	0.065	0.064	0.069
		\widehat{D}_R	0.063	0.057	0.060	0.064	0.052
		\widehat{D}_{ATV}	0.114	0.118	0.103	0.102	0.093
		$\widehat{\widehat{D}}_N$	0.095	0.099	0.087	0.101	0.090
	$X^{(D,D')}, D'=1$	\widehat{D}_{BGK}	0.069	0.110	0.204	0.190	0.197
		\widehat{D}_{GRS}	0.192	0.185	0.172	0.177	0.190
		\widehat{D}_{MS}	0.083	0.059	0.071	0.066	0.068
		\widehat{D}_R	0.066	0.057	0.068	0.054	0.064
		\widehat{D}_{ATV}	0.124	0.131	0.139	0.147	0.153
		$\widehat{\widehat{D}}_N$	0.158	0.143	0.152	0.158	0.155

Table 4: Comparison of the different log-memory parameter estimators for processes of the benchmark. For each process and value of D and N, \sqrt{MSE} are computed from 100 independent generated samples.