Acyclic Bidirected and Skew-Symmetric Graphs: Algorithms and Structure

Maxim A. Babenko *

October 22, 2018

Abstract

Bidirected graphs (a sort of nonstandard graphs introduced by Edmonds and Johnson) provide a natural generalization to the notions of directed and undirected graphs. By a *weakly (node- or edge-) acyclic* bidirected graph we mean such graph having no (node- or edge-) simple cycles. We call a bidirected graph *strongly acyclic* if it has no cycles (even non-simple). Unlike the case of standard graphs, a bidirected graph may be weakly acyclic but still have non-simple cycles.

Testing a given bidirected graph for weak acyclicity is a challenging combinatorial problem, which also has a number of applications (e.g. checking a perfect matching in a general graph for uniqueness). We present (generalizing results of Gabow, Kaplan, and Tarjan) a modification of the depth-first search algorithm that checks (in linear time) if a given bidirected graph is weakly acyclic (in case of negative answer a simple cycle is constructed).

Our results are best described in terms of *skew-symmetric graphs* (the latter give another, somewhat more convenient graph language which is essentially equivalent to the language of bidirected graphs).

We also give structural results for the class of weakly acyclic bidirected and skew-symmetric graphs explaining how one can construct any such graph starting from strongly acyclic instances and, vice versa, how one can decompose a weakly acyclic graph into strongly acyclic "parts". Finally, we extend acyclicity test to build (in linear time) such a decomposition.

Keywords: bidirected graph, skew-symmetric graph, simple cycle, regular cycle, depth-first search algorithm.

AMS Subject Classification: 05C38, 05C75, 05C85.

^{*}Dept. of Mechanics and Mathematics, Moscow State University, Vorob'yovy Gory, 119899 Moscow, Russia, *email*: mab@shade.msu.ru. Supported by RFBR grants 03-01-00475 and NSh 358.2003.1.

1 Introduction

The notion of *bidirected graphs* was introduced by Edmonds and Johnson [3] in connection with one important class of integer linear programs generalizing problems on flows and matchings; for a survey, see also [8, 10].

Recall that in a *bidirected* graph G three types of edges are allowed: (i) a usual directed edge, or an *arc*, that leaves one node and enters another one; (ii) an edge *from both* of its ends; or (iii) an edge *to both* of its ends.

When both ends of edge coincide, the edge becomes a loop.

In what follows we use notation V_G (resp. E_G) to denote the set of nodes (resp. edges) of an undirected or bidirected graph G. When G is directed we speak of arcs rather than edges and write A_G in place of E_G .

A walk in a bidirected graph G is an alternating sequence $P = (s = v_0, e_1, v_1, \ldots, e_k, v_k = t)$ of nodes and edges such that each edge e_i connects nodes v_{i-1} and v_i , and for $i = 1, \ldots, k-1$, the edges e_i, e_{i+1} form a transit pair at v_i , which means that one of e_i, e_{i+1} enters and the other leaves v_i . Note that e_1 may enter s and e_k may leave t; nevertheless, we refer to P as a walk from s to t, or an s-t walk. P is a cycle if $v_0 = v_k$ and the pair e_1, e_k is transit at v_0 ; a cycle is usually considered up to cyclic shifts. Observe that an s-s walk is not necessarily a cycle.

If $v_i \neq v_j$ for all $1 \leq i < j < k$ and $1 < i < j \leq k$, then walk P is called *node-simple* (note that the endpoints of a node-simple walk need not be distinct). A walk is called *edge-simple* if all its edges are different.

Let X be an arbitrary subset of nodes of G. One can modify G as follows: for each node $v \in X$ and each edge e incident with v, reverse the direction of e at v. This transformation preserves the set of walks in G and thus does not change the graph in essence. We call two bidirected graphs G_1, G_2 equivalent if one can obtain G_2 from G_1 by applying a number of described transformations.

A bidirected graph is called weakly (node- or edge-) acyclic if it has no (nodeor edge-) simple cycles. These two notions of acyclicity are closely connected. Given a bidirected graph G one can do the following: (i) replace each node $v \in V_G$ by a pair of nodes v_1, v_2 ; (ii) for each node $v \in V_G$ add an edge leaving v_1 and entering v_2 ; (iii) for each edge $e \in E_G$ connecting nodes $u, v \in V_G$ add an edge connecting u_i and v_j , where i = 1 if e enters u; i = 2 otherwise; similarly for j and v. This procedure yields a weakly edge-acyclic graph iff the original graph is weakly node-acyclic (see Fig. 1(a)). The converse reduction from edgeacyclicity to node-acyclicity is also possible: (i) replace each node $v \in V_G$ by a pair of nodes v_1, v_2 ; (ii) for each edge $e \in E_G$ connecting nodes $u, v \in V_G$ by a pair of nodes v_1, v_2 ; (ii) for each edge $e \in E_G$ connecting nodes $u, v \in V_G$ by a pair of nodes v_1, v_2 ; (ii) for each edge $e \in E_G$ connecting nodes $u, v \in V_G$ by a pair of nodes v_1, v_2 ; (ii) for each edge $e \in E_G$ connecting nodes $u, v \in V_G$ by add a node w_e and four edges connecting u_i, v_i with w_e (i = 1, 2); edges $u_i w_e$ should enter w_e ; edges $w_e v_i$ should leave w_e ; the directions of these edges at u_i (resp. v_i) should coincide with the direction of e at u (resp. v) (see Fig. 1(b)).

In what follows we shall only study the notion of weak edge-acyclicity. Hence, we drop the prefix "edge" for brevity when speaking of weakly acyclic graphs. If a bidirected graph has no (even non-simple) cycles we call it *strongly acyclic*.

One possible application of weak acyclicity testing is described in [4]. Let G

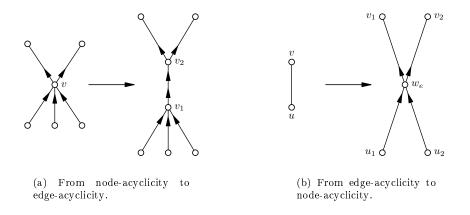


Figure 1: Reductions between the notions of weak node- and edge-acyclicity.

be an undirected graph and M be a *perfect matching* in G (that is, a set of edges such that: (i) no two edges in M share a common node; (ii) for each node vthere is a matching edge incident with v). The problem is to check if M is the unique perfect matching in G. To this aim we transform G into the bidirected graph \overline{G} by assigning directions to edges as follows: every edge $e \in M$ leaves both its endpoints, every edge $e \in E_G \setminus M$ enters both its endpoints. One easily checks that the definition of matching implies that every edge-simple cycle in \overline{G} is also node-simple. Moreover, each such simple cycle in \overline{G} gives rise to an *alternating circuit* in G with respect to M (a circuit of even length consisting of an alternating sequence of edges belonging to M and $E_G \setminus M$). And conversely, every alternating circuit in G with respect to M generates a node-simple cycle in \overline{G} . It is well known (see [9]) that M is unique iff there is no alternating circuit with respect to it. Hence, the required reduction follows.

2 Skew-Symmetric Graphs

This section contains terminology and some basic facts concerning skew-symmetric graphs and explains the correspondence between these and bidirected graphs. For a more detailed survey on skew-symmetric graphs, see, e.g., [11, 6, 7, 1].

A skew-symmetric graph is a digraph G endowed with two bijections σ_V, σ_A such that: σ_V is an involution on the nodes (i.e., $\sigma_V(v) \neq v$ and $\sigma_V(\sigma_V(v)) = v$ for each node v), σ_A is an involution on the arcs, and for each arc a from u to $v, \sigma_A(a)$ is an arc from $\sigma_V(v)$ to $\sigma_V(u)$. For brevity, we combine the mappings σ_V, σ_A into one mapping σ on $V_G \cup A_G$ and call σ the symmetry (rather than skew-symmetry) of G. For a node (arc) x, its symmetric node (arc) $\sigma(x)$ is also called the mate of x, and we will often use notation with primes for mates, denoting $\sigma(x)$ by x'. Observe that if G contains an arc e from a node v to its mate v', then e' is also an arc from v to v' (so the number of arcs of G from v to v' is even and these parallel arcs are partitioned into pairs of mates).

By a path (circuit) in G we mean a node-simple directed walk (cycle), unless explicitly stated otherwise. The symmetry σ is extended in a natural way to walks, cycles, paths, circuits, and other objects in G. In particular, two walks or cycles are symmetric to each other if the elements of one of them are symmetric to those of the other and go in the reverse order: for a walk $P = (v_0, a_1, v_1, \ldots, a_k, v_k)$, the symmetric walk $\sigma(P)$ is $(v'_k, a'_k, v'_{k-1}, \ldots, a'_1, v'_0)$. One easily shows that G cannot contain self-symmetric circuits (cf. [7]). We call a set of nodes X self-symmetric if X' = X.

Following terminology in [6], an arc-simple walk in G is called *regular* if it contains no pair of symmetric arcs (while symmetric nodes in it are allowed). Hence, we may speak of regular paths and regular circuits.

Next we explain the correspondence between skew-symmetric and bidirected graphs (cf. [7, Sec. 2], [1]). For sets X, A, B, we use notation $X = A \sqcup B$ when $X = A \cup B$ and $A \cap B = \emptyset$. Given a skew-symmetric graph G, choose an arbitrary partition $\pi = \{V_1, V_2\}$ of V_G such that V_2 is symmetric to V_1 . Then G and π determine the bidirected graph \overline{G} with node set V_1 whose edges correspond to the pairs of symmetric arcs in G. More precisely, arc mates a, a' of G generate one edge e of \overline{G} connecting nodes $u, v \in V_1$ such that: (i) e goes from u to v if one of a, a' goes from u to v (and the other goes from v' to u' in V_2); (ii) e leaves both u, v if one of a, a' goes from u to v' (and the other from v to u'); (iii) e enters both u, v if one of a, a' goes from u' to v (and the other from v to u'). In particular, e is a loop if a, a' connect a pair of symmetric nodes.

Conversely, a bidirected graph \overline{G} with node set \overline{V} determines a skew-symmetric graph G with symmetry σ as follows. Take a copy $\sigma(v)$ of each element v of \overline{V} , forming the set $\overline{V}' := \{\sigma(v) \mid v \in \overline{V}\}$. Now set $V_G := \overline{V} \sqcup \overline{V}'$. For each edge e of \overline{G} connecting nodes u and v, assign two "symmetric" arcs a, a' in G so as to satisfy (i)-(iii) above (where $u' = \sigma(u)$ and $v' = \sigma(v)$). An example is depicted in Fig. 2.

Remark 2.1 A bidirected graph generates one skew-symmetric graph, while a skew-symmetric graph generates a number of bidirected ones, depending on the partition π of V that we choose in the first construction. The latter bidirected graphs are equivalent.

Also there is a correspondence between walks in \overline{G} and walks in G. More precisely, let τ be the natural mapping of $V_G \cup A_G$ to $V_{\overline{G}} \cup E_{\overline{G}}$ (obtained by identifying the pairs of symmetric nodes and arcs). Each walk

$$P = (v_0, a_1, v_1, \dots, a_k, v_k)$$

in G induces the sequence

$$\tau(P) := (\tau(v_0), \tau(a_1), \tau(v_1), \dots, \tau(a_k), \tau(v_k))$$

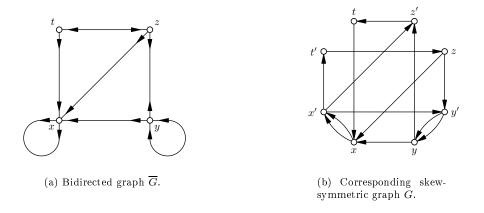


Figure 2: Related bidirected and skew-symmetric graphs.

of nodes and edges in \overline{G} . One can easily check that $\tau(P)$ is a walk in \overline{G} and $\tau(P) = \tau(P')$. Moreover, for any walk \overline{P} in \overline{G} there is exactly one preimage $\tau^{-1}(\overline{P})$ in G.

Let us call a skew-symmetric graph strongly acyclic if it has no directed cycles. Each cycle in \overline{G} generates a cycle in G and vice versa. To obtain a similar result for the notion of weak acyclicity in bidirected graphs, suppose \overline{G} is not weakly acyclic and consider an edge-simple cycle \overline{C} in \overline{G} having the smallest number of edges. Then \overline{C} generates a cycles C in G (as described above). Cycles C, C' are circuits since otherwise one can shortcut them and obtain (by applying τ) a shorter edge-simple cycle in \overline{G} . Moreover, C and C' are regular (or, equivalently, arc-disjoint). Indeed, suppose C contains both arcs a and a' for some $a \in A_G$. Hence \overline{C} traverses the edge $\tau(a)$ at least twice, contradicting the assumption. Conversely, let C be a regular circuit in G. Trivially $\overline{C} := \tau(C)$ is an edge-simple cycle in \overline{G} . These observations motivate the following definition: we call a skew-symmetric graph weakly acyclic if is has no regular circuits.

The following proposition summarizes our observations.

Proposition 2.2 \overline{G} is strongly (resp. weakly) acyclic iff G is strongly (resp. weakly) acyclic.

For a given set of nodes X in a directed graph G we use notation G[X] to denote the directed subgraph induced by X. In case G is skew-symmetric and X' = X the symmetry on G induces the symmetry on G[X].

An easy part of our task is to describe the set of strongly acyclic skewsymmetric graphs. The following theorem gives the complete characterization of such graphs.

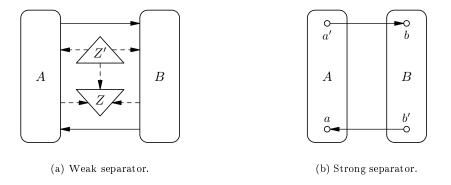


Figure 3: Separators. Solid arcs should occur exactly once, dashed arcs may occur arbitrary number of times (including zero)

Theorem 2.3 A skew-symmetric graph G is strongly acyclic iff there exists a partition $Z \sqcup Z'$ of V_G , such that the induced (standard directed) subgraphs G[Z], G[Z'] are acyclic and no arc goes from Z to Z'.

In terms of bidirected graphs Theorem 2.3 means the following:

Corollary 2.4 A bidirected graph G is strongly acyclic iff G is equivalent to a bidirected graph that only has directed edges forming an acyclic graph and edges leaving both endpoints.

3 Separators and Decompositions

In this section we try to answer the following question: given a skew-symmetric weakly acyclic graph what kind of a natural certificate can be given to prove the absence of regular circuits (or, equivalently, regular cycles) in it?

Our first answer is as follows. Let G be a skew-symmetric graph. Suppose V_G is partitioned into four sets A, B, Z, Z' such that: (i) A and B are self-symmetric and nonempty; (ii) exactly one pair of symmetric arcs connects A and B; (iii) G[A] and G[B] are weakly acyclic; (iv) no arc leaves Z, no arc enters Z'. If these properties are satisfied we call (A, B, Z) a weak separator for G (see Fig. 3(a)).

Theorem 3.1 Every weakly acyclic skew-symmetric graph G is either strongly acyclic or admits a weak separator (A, B, Z). Conversely, if (A, B, Z) is a weak separator for G, then G is weakly acyclic.

Thus, given a weakly acyclic graph G one can apply Theorem 3.1 to split V_G into four parts. The subgraphs G[A], G[B] are again weakly acyclic, so we can apply the same argument to them, etc. This recursive process (which produces

two subgraphs on each steps) stops when current subgraph becomes strongly acyclic. In such case, Theorem 2.3 provides us with the required certificate.

Motivated by this observation we introduce the notion of a weak acyclic decomposition of G. By this decomposition we mean a binary tree D constructed as follows. The nodes of D correspond to self-symmetric subsets of V_G (in what follows, we make no distinction between nodes in D and these subsets). The root of D is the whole node set V_G . Any leaf X in D is a self-symmetric subset that induces a strongly acyclic subgraph G[X]; we attach a partition $X = Z \sqcup Z'$ as in Theorem 2.3 to X. Consider any non-leaf node X in D. It induces the subgraph G[X] that is not strongly acyclic. Applying Theorem 3.1 we get a partition of X into subsets A, B, Z, Z' and attach it to X; the children of X are defined to be A and B.

Provided that a weak separator can be found in linear time, the abovedescribed procedure for building weak acyclic decomposition totally requires O(mn) time in worst case $(n := |V_G|, m := |A_G|)$. However, one can use depthfirst search to construct a weak decomposition in linear time, see Section 4. This improved algorithm has a number of interesting applications. For example, it can serve as a part of a procedure that finds a shortest regular path in a weakly acyclic skew-symmetric graph under arbitrary arc lengths and runs in $O(m \log^2 n)$ time. However, this problem is quite complicated and will be addressed in another paper.

An appealing special case arises when we restrict our attention to the class of strongly connected (in a standard sense) skew-symmetric graphs, that is, graphs where each two nodes are connected by a (not necessarily regular) path.

We need to introduce two additional definitions. Given a skew-symmetric graph H and a node s in it we call H s-connected if every node in H lies on a (not necessarily regular) s-s' path. Suppose the node set of a skew-symmetric graph G admits a partition (A, B) such that: (i) A and B are self-symmetric; (ii) exactly one pair of symmetric arcs $\{a'b, b'a\}$ connects A and B $(a, a' \in A, b, b' \in B)$; (iii) G[A] is weakly acyclic and a-connected, G[B] is weakly acyclic and b-connected. Then we call (A, B) a strong separator for G (see Fig. 3(b) for an example).

A simple corollary of Theorem 3.1 is the following:

Theorem 3.2 A skew-symmetric graph B is strongly connected and weakly acyclic iff it admits a strong separator (A, B).

Now we extend Theorem 2.3 to describe a decomposition of an arbitrary weakly acyclic skew-symmetric graph in terms of strongly connected components (hence, providing another answer to the question posed at the beginning of the section).

Theorem 3.3 A skew-symmetric graph G is weakly acyclic iff there exists a partition of V_G into sets Z, Z', B_1, \ldots, B_k such that: (i) (standard directed) subgraphs G[Z], G[Z'] are acyclic; (ii) sets B_i are self-symmetric, subgraphs $G[B_i]$ are strongly connected and weakly acyclic; (iii) no arc connects distinct sets B_i and B_i ; (iv) no arc leaves Z, no arc enters Z'.

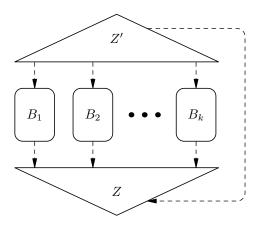


Figure 4: Decomposition of a weakly acyclic skew-symmetric graph G. Dashed arcs may occur arbitrary number of times (including zero). Subgraphs G[Z], G[Z'] are acyclic, subgraphs $G[B_i]$ are strongly connected and weakly acyclic.

An example of such decomposition is presented in Fig. 4. For k = 0 the decomposition in Theorem 3.3 coincides with such in Theorem 2.3.

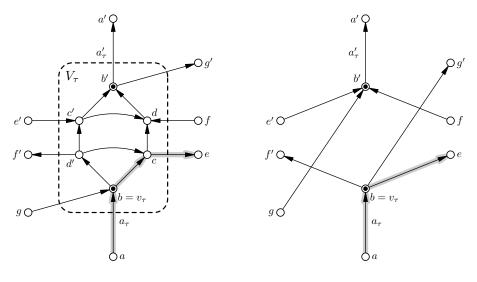
Consider an arbitrary weakly acyclic skew-symmetric graph G. Add auxiliary nodes $\{s, s'\}$ and arcs $\{sv, v's'\}, v \in V_G \setminus \{s, s'\}$ thus making G s-connected. Similarly to its weak counterpart, a strong acyclic decomposition of G is a tree D constructed as follows. The nodes of D correspond to self-symmetric subsets of V_G . Each such subset A induces the a-connected graph G[A] for some $a \in A$. The root of D is the whole node set V_G . Consider a node A of D. Applying Theorem 3.3 one gets a partition of A into subsets Z, Z', B_1, \ldots, B_k and attaches it to A. Each of B_i is strongly connected and thus Theorem 3.2 applies. Hence, we can further decompose each of B_i into $X_i \sqcup Y_i$ ($X'_i = X_i, Y'_i = Y_i$) with the only pair of symmetric arcs $\{x'_i y_i, y'_i x_i\}$ ($x_i \in X_i, y_i \in Y_i$) connecting X_i and Y_i . The induced subgraphs $G[X_i]$ (resp. $G[Y_i]$) are x_i -connected (resp. y_i -connected). We define the children of A to be $X_1, Y_1, \ldots, X_k, Y_k$. Clearly, leaf nodes of D correspond to certain strongly acyclic subgraphs.

The complexity of the described tree construction procedure is O(mn) where $n := |V_G|, m := |A_G|$ (again, if linear-time algorithm for constructing separators is applied). But unlike the case of weak decomposition, we are unaware of any faster algorithm. So building strong decomposition in o(mn) time is an open problem.

4 Algorithms

We need some additional notation. For a set of nodes X denote the set of arcs entering (resp. leaving) X by $\delta^{\text{in}}(X)$ (resp. $\delta^{\text{out}}(X)$). Denote the set of arcs having both endpoints in X by $\gamma(X)$.

Let V_{τ} be a symmetric set of nodes in a skew-symmetric graph G; $a_{\tau} \in$



(a) Bud τ in graph G together with a shaded path \overline{P} .

(b) Graph G/τ together with a shaded path P.

Figure 5: Buds, trimming, and path restoration. Base and antibase nodes b, b' are marked. Path \overline{P} is a preimage of P.

 $\delta^{\mathrm{in}}(V_{\tau})$. Let v_{τ} denote the head of a_{τ} . Suppose every node in V_{τ} is reachable from v_{τ} by a regular path in $G[V_{\tau}]$. Then we call $\tau = (V_{\tau}, a_{\tau})$ a bud. (Note that our definition of bud is weaker than the corresponding one in [6].) The arc a_{τ} (resp. node v_{τ}) is called the base arc (resp. base node) of τ , arc a'_{τ} (resp. node v'_{τ}) is called the antibase arc (resp. the antibase node) of τ . For an arbitrary bud τ we denote its set of nodes by V_{τ} , base arc by a_{τ} , and base node by v_{τ} . An example of bud is given in Fig. 5(a).

Consider an arbitrary bud τ in a skew-symmetric graph G. By trimming τ we mean the following transformation of G: (i) all nodes in $V_{\tau} \setminus \{v_{\tau}, v'_{\tau}\}$ and arcs in $\gamma(V_{\tau})$ are removed from G; (ii) all arcs in $\delta^{\text{in}}(V_{\tau}) \setminus \{a_{\tau}\}$ are transformed into arcs entering v'_{τ} (the tails of such arcs are not changed); (iii) all arcs in $\delta^{\text{out}}(V_{\tau}) \setminus \{a'_{\tau}\}$ are transformed into arcs leaving v_{τ} (the heads of such arcs are not changed). The resulting graph (which is obviously skew-symmetric) is denoted by G/τ . Thus, each arc of the original graph G not belonging to $\gamma(V_{\tau})$ has its *image* in the trimmed graph G/τ . Fig. 5 gives an example of bud trimming.

Let P be a regular path in G/τ . One can lift this path to G as follows: if P does not contain neither a_{τ} , nor a'_{τ} leave P as it is. Otherwise, consider the case when P contains a_{τ} (the symmetric case is analogous). Split P into two parts: the part P_1 from the beginning of P to v_{τ} and the part P_2 from v_{τ} to the end of P. Let a be the first arc of P_2 . The arc a leaves v_{τ} in G/τ and thus corresponds to some arc \overline{a} leaving V_{τ} in G ($\overline{a} \neq a'_{\tau}$). Let $u \in V_{\tau}$ be the tail of a in G and Q be a regular $v_{\tau}-u$ path in $G[V_{\tau}]$ (existence of Q follows from definition of bud). Consider the path $\overline{P} := P_1 \circ Q \circ P_2$ (here $U \circ V$ denotes the path obtained by concatenating U and V). One can easily show that \overline{P} is regular. We call \overline{P} a preimage of P (under trimming G by τ). Clearly, \overline{P} is not unique. An example of such path restoration is shown in Fig. 5: the shaded path \overline{P} on the left picture corresponds to the shaded path P on the right picture.

Given a skew-symmetric graph G we check if it is weakly acyclic as follows (we refer to this algorithm as ACYCLICITY-TEST). For technical reasons we require G to obey the following two properties:

- (i) Degree property: for each node v in G at most one arc enters v or at most one arc leaves v.
- (ii) Loop property: G must not contain parallel arcs connecting symmetric nodes (these arcs correspond to loops in bidirected graphs).

Degree property implies that a regular walk in G cannot contain a pair of symmetric nodes (loosely speaking, the notions of node- and arc-regularity coincide for G).

Remark 4.1 Observe, that for a graph obtained by applying node- to edgeacyclicity reduction (as described in Section 1) the degree property holds. Hence, to check an arbitrary graph for node-acyclicity one may apply that reduction and invoke ACYCLICITY-TEST. Similarly, to check a graph for edge-acyclicity we first reduce the problem to checking for node-acyclicity and then proceed as described earlier.

Our algorithm adopts ideas from [4] to the case of skew-symmetric graphs. The algorithm is a variation of both depth-first-search (DFS) procedure (see [2]) and regular reachability algorithm (see [6]). It has, however, two essential differences. Firstly, unlike standard DFS, which is carried out in a static graph, our algorithm changes G by trimming some buds. Secondly, unlike regular reachability algorithm, we do not trim a bud as soon as we discover it. Rather, trimming is postponed up to a moment when it can be done "safely".

Degree and loop properties are preserved by trimmings. Indeed, consider a bud τ in a current graph H. The node v_{τ} has at least two outgoing arcs (since there are two arc-disjoint $v_{\tau}-v'_{\tau}$ paths in $H[V_{\tau}]$). Hence, v_{τ} has exactly one incoming arc (namely, a_{τ}). When τ is trimmed the in- and out-degrees can only change for v_{τ} and v'_{τ} . For the node v_{τ} (resp. v'_{τ}) its in- (resp. out-) degree remains 1, and thus degree property still holds. Loop property is also maintained since trimming cannot produce parallel arcs between base and antibase nodes.

Let H be a current graph. Each pair of symmetric nodes in G is mapped to a certain pair of symmetric nodes in H. This mapping is defined by induction on the number of trimmings performed so far. Initially this mapping is identity. When a bud τ is trimmed and nodes $V_{\tau} \setminus \{v_{\tau}, v_{\tau}'\}$ are removed, the mapping is changed so as to send the pairs of removed nodes to $\{v_{\tau}, v_{\tau}'\}$. Given this mapping, we may also speak of the *preimage* \overline{X} of any self-symmetric node set X in H.

The algorithm recursively grows a directed forest F. At every moment this forest has no symmetric nodes (or, equivalently, does not intersect the symmetric forest F'). Thus, every path in such forest is regular. The algorithm assigns *colors* to nodes. There are five possible colors: white, gray, black, antigray, and antiblack. White color assigned to v means that v is not yet discovered. Since the algorithm processes nodes in pairs, if v is white then so is v'. Other four colors also occur in pairs: if v is gray then v' is antigray, if vis black then v' is antiblack (and vice versa). All nodes outside both F and F'are white, nodes in F are black or gray, nodes in F' are antiblack or antigray.

At any given moment the algorithm implicitly maintains a regular path starting from a root of F. As in usual DFS, this path can be extracted by examining the recursion stack. The nodes on this path are gray, the symmetric nodes are antigray. No other node is gray or antigray. Black color denotes nodes which are already completely processed by the algorithm; the mates of such nodes are antiblack.

The core of the algorithm is the following recursive procedure. It has two arguments — a node u and optionally an arc q entering u (q may be omitted when u is a root node for a new tree in F). Firstly, the procedure marks u as gray and adds u to F (together with q if q is given). Secondly, it scans all arcs leaving u. Let a be such arc, v be its head. Several cases are possible (if no case applies, then a is skipped and next arc is fetched and examined):

- (i) Circuit case: If v is gray, then there exists a regular circuit in the current graph (it can be obtained by adding the arc a to the gray v-u path in F). The procedure halts reporting the existence of a regular circuit in G (which is constructed from C in a postprocessing stage, see below).
- (ii) Recursion case: If v is white, the recursive call with parameters (v, uv) is made.
- (iii) Trimming case: If v is antiblack, the procedure constructs a certain bud in the current graph and trims it as follows. We shall prove in the sequel that each time trimming case occurs the node v' is an ancestor of u in F. Let P denote the corresponding u-v' path. Let a_τ be the (unique) arc of F entering u (u has at least two outgoing arcs and hence cannot the a root of F, see below). Let H denote the current graph. Finally, let V_τ be the union of node sets of P and P'. One can easily show that τ = (V_τ, a_τ) is a bud in H (buds formed by a pair of symmetric regular paths are called elementary in [6]). The procedure trims τ and replaces H by H/τ. The forest F is updated by removing nodes in V_τ \ {u, u'} and arcs in γ(V_τ). All other arcs of F are replaced by their images under trimming by τ. Since a_τ belongs to F, it follows that the structure of forest is preserved. Note that trimming can produce new (previously unexisting) arcs leaving u.

When all arcs leaving u are fetched and processed the procedure marks u as black, u' as antiblack and exits.

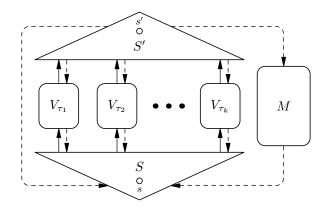


Figure 6: A barrier. Solid arcs should occur exactly once, dashed arcs may occur arbitrary number of times (including zero).

A CYCLICITY-TEST initially makes all nodes white. Then, it looks for symmetric pairs of white nodes in G. Consider such pair $\{v, v'\}$ and assume, without loss of generality, that out-degree of v is at most 1. Invoke the above-described procedure at v (passing no arc) and proceed to the next pair.

If all recursive calls complete normally, we claim that the initial graph is weakly acyclic. Otherwise, some recursive call halts yielding a regular circuit Cin a current graph. During the postprocessing stage we consider the sequence of the trimmed buds in the reverse order and undo the corresponding trimmings. Each time we undo trimming of some bud τ we also replace C by its preimage (as described in Section 3). At each such step the regularity of C is preserved, thus at the end of postprocessing we obtain a regular circuit in the original graph, as required.

The correctness of the algorithm will be proved in Section 6, a linear-time implementation is given in Section 7.

Now we address the problem of building a weak acyclic decomposition. We solve it by the algorithm DECOMPOSE which is a modified version of ACYCLICITY-TEST.

Let G be a skew-symmetric graph with a designated node s. Suppose we are given a collection of buds τ_1, \ldots, τ_k in G together with node sets S and M. Additionally, suppose the following properties hold: (i) collection $\{S, S', M, V_{\tau_1}, \ldots, V_{\tau_k}\}$ is a partition of V_G with $s \in S$; (ii) no arc goes from S to $S' \cup M$; (iii) no arc connects distinct sets V_{τ_i} and V_{τ_j} ; (iv) no arc connects V_{τ_i} and M; (v) the arc e_{τ_i} is the only one going from S to V_{τ_i} . Then we call the tuple $\mathcal{B} = (S, M; \tau_1, \ldots, \tau_k)$ an s-s' barrier ([6], see Fig. 6 for an example).

Let us introduce one more weak acyclicity certificate (which is needed for technical reasons) and show how to construct a weak decomposition from it. Let $\mathcal{B} = (S, M; \tau_1, \ldots, \tau_k)$ be a barrier in G. Put $\tilde{G} := G/\tau_1/\ldots/\tau_k$, $W := S \cup \{v_{\tau_1}, \ldots, v_{\tau_k}\}$. We call \mathcal{B} acyclic if the following conditions are satisfied:

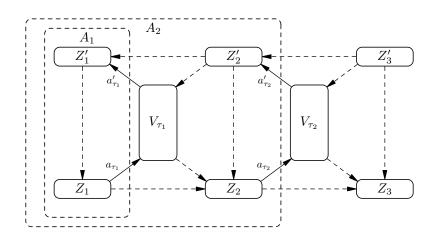


Figure 7: Constructing a weak decomposition from an acyclic barrier. Solid arcs should occur exactly once, dashed arcs may occur arbitrary number of times (including zero). Not all possible dashed arcs are shown.

(i) subgraphs $G[M], G[V_{\tau_1}], \ldots, G[V_{\tau_k}]$ are weakly acyclic. (ii) the (standard directed) subgraph $\widetilde{G}[W]$ is acyclic.

Suppose we are given an acyclic barrier \mathcal{B} of G with $M = \emptyset$. Additionally, suppose weak acyclic decompositions of $G[V_{\tau_i}]$ are also given. A weak acyclic decomposition of G can be obtained as follows. Consider the graph \widetilde{G} and the set W as in definition of an acyclic barrier. Order the nodes in W topologically: $W = \{w_1, \ldots, w_n\}$; for i > j no arc in \widetilde{G} goes from w_i to w_j . Also, assume that buds τ_i are numbered according to the ordering of the corresponding base nodes v_{τ_i} in W. Let these base nodes separate the sequence w_1, \ldots, w_n into parts Z_1, \ldots, Z_{k+1} (some of them may be empty). In other words, let Z_i be the sequences of nodes from S such that $w_1, \ldots, w_n = Z_1, v_{\tau_1}, Z_2, \ldots, Z_k, v_{\tau_k}, Z_{k+1}$. Additionally, put $A_i := (Z_1 \cup Z'_1) \cup V_{\tau_1} \cup \ldots \cup V_{\tau_{i-1}} \cup (Z_i \cup Z'_i)$. Obviously, sets A_i are self-symmetric, $A_{k+1} = V_G$. The graph $G[A_1]$ is strongly acyclic (this readily follows from Theorem 2.3 by putting $Z := Z_1$). One can show that for each $i \geq 2$ the triple $(A_{i-1}, V_{\tau_{i-1}}, Z_i)$ is a weak separator for $G[A_i]$. Using known decompositions of $G[V_{\tau_i}]$ these separators can be combined into a decomposition of G. An example is depicted in Fig. 7.

Buds that are trimmed by the algorithm are identified in a current graph but can also be regarded as buds in the original graph G. Namely, let H be a current graph and τ be a bud in H. One can see that $(\overline{V}_{\tau}, \overline{a}_{\tau})$, where \overline{a}_{τ} (resp. \overline{V}_{τ}) is the preimage of a_{τ} (resp. V_{τ}), is a bud in G. This bud will be denoted by $\overline{\tau}$.

Observe that the node sets of preimages $\overline{\tau}$ of buds τ trimmed by ACYCLICITY-TEST are distinct sets forming a laminar family in V_G . At any moment the current graph H can be obtained from G by trimming the set of inclusion-wise maximal buds (which were discovered up to that moment). For each such bud $\overline{\tau}$ we maintain an acyclic $v'_{\overline{\tau}}$ -barrier $\mathcal{B}^{\overline{\tau}}$ with the empty *M*-part.

Nodes in H can be of two possible kinds: *simple* and *complex*. Simple nodes are nodes that were not touched by trimmings, that is, they do not belong to any of $V_{\overline{\tau}}$ sets for all trimmed buds τ . Complex nodes are base and antibase nodes of maximal trimmed buds.

In Section 5 we prove the following key properties of ACYCLICITY-TEST:

- (A) The (standard directed) subgraph induced by the set of black nodes is acyclic.
- (B) No arc goes from black node to gray, white or antiblack node.

DECOMPOSE consists of two phases: traversal and postprocessing. During the first phase we invoke ACYCLICITY-TEST modified as follows. Suppose the algorithm trims a bud τ in H. First, suppose that the node v_{τ} was simple prior to that trimming. We construct $\mathcal{B}^{\overline{\tau}}$ as follows. Let B be the set of black simple nodes in $V_{\tau}, \overline{\tau}_1, \ldots, \overline{\tau}_k$ be the preimages (in G) of trimmed buds corresponding to base nodes in V_{τ} . We argue that putting $\mathcal{B}^{\overline{\tau}} := (B \cup \{v_{\tau}'\}, \emptyset; \overline{\tau}_1, \ldots, \overline{\tau}_k)$ we obtain a required acyclic barrier for τ . Indeed, property (i) holds by induction; property (ii) follows from acyclicity of the (standard directed) graph induced by B and the fact that the node v_{τ} (resp. v_{τ}) cannot have incoming (resp. outgoing) arcs other than a_{τ} (resp. a'_{τ}).

Situation gets more involved when v_{τ} is a complex node (hence, the algorithm performs several trimmings at this node). Define B as above. Let $\overline{\phi}$ be the already trimmed inclusion-wise maximal bud at v_{τ} . Consider a barrier $\mathcal{B}^{\overline{\phi}} = (Q, \emptyset; \overline{\phi}_1, \ldots, \overline{\phi}_l)$. We put $\mathcal{B}^{\overline{\tau}} := (Q \cup B; \emptyset; \overline{\phi}_1, \ldots, \overline{\phi}_l, \overline{\tau}_1, \ldots, \overline{\tau}_k)$ and argue that a required acyclic barrier for $\overline{\tau}$ is ready.

First, no arc can go from Q to B'. Suppose toward contradiction that such arc uv exists. Consider a moment immediately preceding the trimming of ϕ . The tail u differs from v'_{τ} (since $uv \neq a'_{\tau}$ and a'_{τ} is the only arc leaving v'_{τ}), thus u was black at that moment. Property (B) implies that v was either black or antigray. But this is a contradiction since v is antiblack when τ is trimmed and the sets of gray and antigray nodes could not have changed between these two trimmings.

Second, no arc in G connects $V_{\overline{\phi}_i}$ and $V_{\overline{\tau}_j}$. To see this, suppose toward contraction that uv is such arc, clearly uv is not the base or antibase arc of $\overline{\phi}_i$ or $\overline{\tau}_j$. Two cases are possible depending on what node, $v_{\overline{\phi}_i}$ or $v_{\overline{\tau}_j}$, was made black first. Suppose $v_{\overline{\phi}_i}$ is made black before $v_{\overline{\tau}_j}$ (the other case is analogous). Consider the moment when $v_{\overline{\phi}_i}$ has just been declared black. The arc uv in G corresponds to the arc $v_{\overline{\phi}_i}w$ for some w. The node w is either black or antigray (due to property (B)). In the former case w = v; in the latter case w is the antibase node of some already trimmed bud contained in $\overline{\tau}_j$ (possibly $\overline{\tau}_j$ itself). One can see that in both cases $v_{\overline{\tau}_j}$ is gray ($v_{\overline{\phi}_i}$ is an ancestor of $v_{\overline{\tau}_j}$ black. The arc v'u' corresponds to the gray-to-antiblack arc $v_{\overline{\tau}_j}v'_{\overline{\phi}_i}$ and hence

another trimming at $v_{\overline{\tau}_j}$ is required. But this is a contradiction as buds $\overline{\phi}_i$ and $\overline{\tau}_i$ are node-disjoint.

A similar reasoning shows that no arc can go from Q to $V_{\overline{\tau}_i}$ or from B to $V_{\overline{\phi}_i}$.

When traversal of G is complete the algorithm builds a final acyclic barrier in G. Observe that at that moment all nodes are black or antiblack. The set of simple black nodes B^* in the final graph and the inclusion-wise maximal trimmed buds $\overline{\tau}_1^*, \ldots, \overline{\tau}_k^*$ induce the acyclic barrier $\mathcal{B}^* := (B^*, \emptyset; \overline{\tau}_1^*, \ldots, \overline{\tau}_k^*)$ in G. During the postprocessing phase the algorithm constructs the desired decomposition of G from acyclic barriers recursively as indicated above.

Remark 4.2 DECOMPOSE procedure relies on ACYCLICITY-TEST algorithm and hence the input graph G should obey the degree property. One possible workaround is to preprocess G as described in Remark 4.1. What we get after invoking DECOMPOSE is a weak decomposition D for such preprocessed graph. A decomposition for G can be easily extracted from D. This transformation is straightforward and we omit details here.

The presented algorithm also yields a constructive proof to the existence of a weak separator in a weakly acyclic skew-symmetric graph. There is, however, a much simpler direct proof based on the same ideas (it is given in Section 5).

5 Proofs of Separator and Decomposition Theorems

Proof of Theorem 2.3.

Suppose G has no cycles. Thus G admits topological ordering of nodes (see [2]): one may assign distinct labels $\pi: V_G \to \mathbb{R}$ to the nodes of G so that $\pi(u) < \pi(v)$ for every arc $uv \in A_G$. Put $\tilde{\pi}(v) := \pi(v) - \pi(v')$ for each $v \in V_G$. Labeling $\tilde{\pi}$ is nowhere zero (since all labels π are distinct) and antisymmetric ($\tilde{\pi}(v) = -\tilde{\pi}(v')$ for all v). Moreover, the skew symmetry of G implies that $\tilde{\pi}(u) < \tilde{\pi}(v)$ for all arcs $uv \in A_G$. Now consider the set $Z := \{v \mid \pi(v) > 0\}$. Clearly $V_G = Z \sqcup Z'$. The induced (standard directed) subgraphs G[Z] and G[Z'] are acyclic, and no arc leaves Z, as required.

Conversely, the existence of a partition $Z \sqcup Z'$ of V_G with $\delta^{\text{out}}(Z) = \emptyset$ implies that every cycle in G is contained in G[Z] or G[Z']. Since these subgraphs are acyclic, theorem follows. \Box

We shall need the following result concerning the so-called *regular reachability problem* (see [6] for more details). Let G be a skew-symmetric graph with a designated node s. The problem is to find a regular s-s' path in G or establish that no such path exists. One can easily show that if G has an s-barrier $\mathcal{B} = (S, M; \tau_1, \ldots, \tau_k)$, then s' is not reachable from s by a regular path. Indeed, we start from s and need to leave S in order to reach s'. But

after leaving S (via an arc a) we get into one of V_{τ_i} and can only leave it by going back to S (because of regularity we are forbidden to use the unique $V_{\tau_i}-S'$ arc a'). Hence, we can never reach s'.

Interestingly, the converse statement also holds:

Theorem 5.1 (Regular Reachability Criterion, [6]) There exists a regular s-s' path in a skew-symmetric graph G iff there is no s-s' barrier in G.

We apply this result to prove separator theorems. Firstly, we need an additional statement:

Lemma 5.2 Let G be a weakly acyclic skew-symmetric graph and s be an arbitrary node of G. Then either s' is not reachable from s by a regular path, or s is not reachable from s' by a regular path.

Proof.

For sake of contradiction, suppose that P and Q are regular s-s' and s'-s paths respectively. Then, P cannot be arc-disjoint from both Q and Q' (since otherwise $P \circ Q$ is a regular cycle). Consider the longest prefix of P that is arc-disjoint from Q, Q'; denote this prefix by P_0 . Put $P = P_0 \circ P_1$ and let a be the first arc of P_1 . This arc is either contained in Q or Q' but not in both (as Q is regular). Assume, without loss of generality, that a belongs to Q and let Q_1 be the suffix of Q starting with a (that is, a is the first arc of Q_1). Combine P_0 and Q_1 into the cycle $C := P_0 \circ Q_1$. This cycle is regular since its initial part P_0 is regular and arc-disjoint from both Q_0 and Q'_0 . The regularity of C contradicts the weak acyclicity of G, and the claim follows. \Box

Proof of Theorem 3.1.

The proof is by induction on $|V_G|$.

Applying Lemma 5.2 we get a node s such that s' is not reachable from s by a regular path. Let $\mathcal{B} = (S, M; \tau_1, \ldots, \tau_k)$ be an s-s' barrier (which exists due to Theorem 5.1). Two cases are possible:

Case 1: k = 0. Then we apply the induction hypothesis to G[M]. If G[M] is strongly acyclic, then so is G. (Moreover, if (Z, Z') is partition of G[M] as in Theorem 2.3 then $(Z \cup S, Z' \cup S')$ is a similar partition for G.) Otherwise G[M] is weakly acyclic; consider a weak separator (A, B, Z) for G[M]. Now $(A, B, Z \cup S)$ is a weak separator for G and the induction follows.

Case 2: k > 0. Let \tilde{G} denote the graph obtained from G by trimming all buds τ_i (it is clear that the order of trimmings is unimportant). Let W be the set of nodes formed by adding nodes v_{τ_i} to S. We argue that the (standard directed) subgraph $\tilde{G}[W]$ is acyclic. Indeed, suppose C is a circuit in $\tilde{G}[W]$. Since $W \cap W' = \emptyset$ this circuit is regular (in \tilde{G}) and applying the restoration procedure from Section 4 one can transform C into a regular circuit in G - acontradiction.

Since G[W] is acyclic we may consider its topological ordering w_1, \ldots, w_n (no arc goes from w_i to w_j for i > j). Let w_j be the node with the largest index that is the base node of some bud τ of \mathcal{B} . Let D be the set of nodes in S preceding w_j (with respect to the topological order), let Z be the set of nodes in W following w_j . Put $B := V_{\tau}$, $A := V \setminus (B \cup Z \cup Z')$.

We claim that (A, B, Z) is a weak separator for G.

To see this, we check the properties of weak separator one by one. Clearly A = A', B = B', and sets A, B, Z, Z' form a partition of V_G ; w_j is the base node of τ and hence the arc a_{τ} goes from A to B (the symmetric arc a'_{τ} goes from B to A). Thus, sets A, B are connected by a pair of arcs. No other pair of arcs can go between A and B: if $a \neq a_{\tau}$ is an arc from A to B then it either connects V_{τ_j} with some V_{τ_i} or goes from S to V_{τ} or goes from D' to V_{τ} . The first two cases are forbidden by the definition of barrier. Consider the latter case. In graph G the symmetric arc a' goes from V_{τ} to D. Hence, the image of a' in \tilde{G} goes from w_j to D violating the topological ordering of W.

Now we prove that no arc can leave Z. Suppose, for the sake of contradiction, that a is such arc. It is clear that $Z \subseteq S$. The arc a cannot go to $M \cup S'$ or one of V_{τ_i} (by definition of barrier), thus it should go to $S \setminus Z$. The image of a in \tilde{G} , hence, should go to D. This again is a contradiction. \Box

Proof of Theorem 3.2.

Sufficiency being obvious, we show necessity. Let G be a strongly connected weakly acyclic skew-symmetric graph. Consider an arbitrary weak separator (A, B, Z). It follows that $Z = \emptyset$ (since a strongly connected graph cannot have a nontrivial directed cut). Let a (resp. b) be the head of the (unique) arc going from B to A (resp. from A to B). Consider arbitrary nodes $u \in A$, $v \in B$. Since G is strongly connected, one should have a cycle containing both u and v. Restricting this cycle on G[A] and G[B] we get a-a' and b-b' paths containing nodes u and v respectively. Hence, G[A] is a-connected and G[B] is b-connected. \Box

Proof of Theorem 3.3.

Consider a partition of V_G into strongly connected components Q_1, \ldots, Q_k and the (standard directed) component graph G_C formed by removing arcs inside components and contracting components Q_i into composite nodes. Each component Q_i is either self-symmetric $(Q'_i = Q_i)$ or regular $(Q_i \cap Q_i = \emptyset)$. In the latter case there exists j such that $Q'_i = Q_j$. Hence, the collection of regular components can be partitioned into pairs of symmetric ones.

Since G is weakly symmetric, each regular component Q_i is trivial (consists of a single node of G). Let W denote the set of nodes in regular components and $\{B_1, \ldots, B_n\}$ be the collection of all self-symmetric components. As G_C is acyclic one may construct a topological labeling of components, that is, assign distinct labels π to the components satisfying $\pi(K) < \pi(L)$ for each arc going from K to L. Note, that for distinct i, j component B_i is not reachable from B_j in G_C (if P is an $B_i - B_j$ path then P' is an $B_j - B_i$ path, contradicting the acyclicity of G_C). Therefore, we may assign labels π to self-symmetric components in an arbitrary way. We set all these labels to zero (while the labels of regular components are assumed to be distinct).

Now we transform π so as to make it antisymmetric. To this aim we define $\tilde{\pi}(C) := \pi(C) - \pi(C')$ for each component C (both regular and self-symmetric). Clearly, $\tilde{\pi}$ is antisymmetric and the new labels of symmetric components are still zero (while other labels are nonzero). For every arc going from component K to component L there is a symmetric arc from L' to K' and one has $\pi(K) < \pi(L)$, $\pi(L') < \pi(K')$ thus proving $\tilde{\pi}(K) < \tilde{\pi}(L)$. Hence, $\tilde{\pi}$ is again a topological labeling on G_C . Define Z to be the set of nodes in regular components with positive label $\tilde{\pi}$. Theorem now follows from the properties of $\tilde{\pi}$. \Box

6 Correctness of Acyclicity Test

We simultaneously prove (using induction on the number of steps performed by the algorithm) the following properties:

- (A) The (standard directed) subgraph induced by the set of black nodes is acyclic.
- (B) No arc goes from black node to gray, white or antiblack node.
- (C) Each time an arc from gray node u to antiblack node v is discovered v' is an ancestor of u.
- (D) Bud trimming preserves ancestors in F (that is, if u is an ancestor of v in F before trimming and trimming does not remove neither u nor v, u will be an ancestor of v after trimming).

To prove property (C) consider a current graph H_1 and suppose toward contradiction that u is gray, v is antiblack, there exists an arc uv in H_1 but v' is not an ancestor of u. Hence v' was marked as black before u has been discovered. Consider the moment when v' was made black and the corresponding current graph H_0 . The arc v'u' exists in H_0 (no trimming applied by the algorithm while going from H_0 to H_1 could affect u or v). But v'u' is a black-to-white arc at the considered moment contradicting to property (B). Hence, all trimmings performed by the algorithm operate with well-defined buds.

Property (D) follows trivially.

Consider property (B). Clearly it is maintained while algorithm changes the colors of nodes without performing trimmings. Consider a trimming performed at a base node u. This trimming does not add new black nodes. If a is an arc with black tail it is either left unchanged by the trimming or redirected toward u'. In the latter case it becomes black-to-antigray and property (B) holds.

Finally we prove property (A). Let B be the set of black nodes. Let each node $v \in B$ be assigned a moment of time f(v) when it has become black. (As in standard DFS, these moments are just arbitrary increasing integers.) We

claim that numbers f(v) give the topological ordering of B, that is, f(u) > f(v)for each arc uv. Observe that when a new node v becomes black it gets a label that is larger than all other existing labels. Thus, the property is satisfied for all arcs leaving v. Consider an arbitrary incoming arc uv. The node u cannot be black: otherwise prior to making v black the algorithm had a black-to-gray arc uv, which is forbidden by property (B). property (A) remains valid when the algorithm trims an arbitrary bud τ since no new black-to-black arcs are created.

We are now ready to prove the correctness ACYCLICITY-TEST:

Lemma 6.1 If a current graph of the algorithm has a regular circuit before trimming it still has one after trimming.

Proof.

Suppose the algorithm trims a bud τ in a current graph H. Consider a moment immediately preceding such trimming. Let C be a regular circuit in H. In case C does not intersect V_{τ} it is obviously preserved under trimming.

Otherwise, without loss of generality one may assume that C contains v'_{τ} or a black node from V_{τ} . We argue that C contains an antigray node. If C contains v'_{τ} , then we are done. Otherwise, let us go along C and examine the colors of nodes. All nodes of C cannot be black (due to property (A)). Hence, from property (B) it follows that at some point we have a black-to-antigray transition, as required.

Let x be the antigray node of C such that the unique $v'_{\tau}-x$ path R in F is as short as possible. If C does not intersect R', then we are done. Otherwise, replace C by C' and try again (the length of R decreases since C is regular and hence, due to degree property, cannot contain a pair of symmetric nodes x, x'). Finally we get a regular circuit C, an antigray node x, and a $v'_{\tau}-x$ path R such that C contains x and C does not intersect R'.

We go from x along C until reaching V_{τ} at y. Let Q be a regular $y-v'_{\tau}$ path in $G[V_{\tau}]$; let P be the x-y segment of C. Combine these three paths together by putting $K := P \circ Q \circ R$. K is a regular cycle in H that is preserved under trimming. Hence, the trimmed graph contains a regular circuit, as required. \Box

Theorem 6.2 A skew symmetric graph H is weakly acyclic iff ACYCLICITY-TEST reports no regular cycle in it.

Proof.

The necessity is straightforward and has been already established in Section 4. To prove sufficiency assume toward contradiction that G has a regular circuit but the algorithm did not discover one. By Lemma 6.1 the presence of regular circuits in preserved during the course of the algorithm. In the resulting graph all nodes are either black or antiblack. Properties A and B imply that this graph is strongly acyclic (see Theorem 2.3). Hence, one gets a contradiction. \Box

7 Efficient Implementations

To implement ACYCLICITY-TEST efficiently we borrow some standard techniques from [4, 6]. We assume that it is possible to obtain a mate for any given node or arc in O(1) time. All graphs are assumed to be represented by adjacency lists. That is, for any node v all arcs leaving v are organized in a double-linked list attached to v. These lists allow to enumerate all arcs leaving a given node in time proportional to its out-degree. Note that we do not maintain lists of incoming arcs explicitly. Instead, to enumerate the incoming arcs of v we enumerate arcs leaving v' and apply symmetry.

Let H be a current graph at some point of execution of ACYCLICITY-TEST. For a node x in G let \hat{x} be the node in H defined as follows: if x is a simple node in H, then $\hat{x} := x$; otherwise $\hat{x} := v_{\overline{\tau}}$ where $\overline{\tau}$ is the maximal trimmed bud in G containing x. The arcs of H are represented by their preimages in G. More formally, consider an arbitrary arc a in H and let uv be the corresponding arc (preimage) in G. Trimmings could have changed the head and the tail of uv. One can easily check that the arc a in H goes from \hat{u} to $(\hat{v})'$. To compute \hat{x} by x efficiently we use an instance of *disjoint set union* data structure (see [2]) and denote it by \mathcal{F} . These disjoint sets are the node sets of maximal trimmed buds in G. An argument as in [6, 4] shows that operations performed by our algorithm on \mathcal{F} fall into a special case admitting O(1) cost for *unite* and *find* calls (this implementation is given in [5]).

Next we consider bud trimming operation and discuss its implementation. Consider a trimming of a bud τ in a current graph H. Firstly, we update \mathcal{F} by performing *unite* on it to reflect the changes in the structure of maximal buds. Secondly, we need to update the graph adjacency lists. The naive approach would be as follows. Enumerate all arcs leaving v_{τ} . Construct a new list of outgoing arcs (skipping arcs in $\gamma(V_{\tau})$) and attach it to v_{τ} (replacing the old list). This approach, however, is inefficient since an arc can be scanned many times during the execution of the algorithm. To do better, we concatenate the lists of outgoing arcs for the nodes in V_{τ} and attach the resulting list to v_{τ} . This takes $O(|V_{\tau}|)$ time. Unfortunately, this also yields an additional issue: the arcs in $\gamma(V_{\tau})$ (which are normally removed by trimming) remain in the current graph. We cannot identify such arcs during trimming procedure since that would require to scan all arcs leaving v_{τ} and take too much time. Instead, we use lazy deletion strategy as in [6]: call an arc of the initial graph G dead if it is contained in $\gamma(V_{\overline{\tau}})$ for some maximum trimmed bud $\overline{\tau}$. We admit the presence of dead arcs in our lists but remove such arcs as soon as we discover them. Dead arcs uv can easily be detected by checking if $\hat{u} = \hat{v}$. Since an arc can be removed at most once, the running time is not affected.

To maintain the forest F we store for each non-root node v of F the unique forest arc q(v) entering v. This information about F allows to construct the node set V_{τ} of a discovered bud τ in $O(|V_{\tau}|)$ time. Suppose that on the current step the algorithm examines an arc uv in a current graph H and finds out that v is antiblack. Then, v' is an ancestor of u (as shown in Section 5). We trace the corresponding u-v' path in F in backward direction hence obtaining V_{τ} . No additional processing is required to update F when a bud τ is trimmed: the nodes in $V_{\tau} \setminus \{v_{\tau}, v'_{\tau}\}$ vanish from the current graph and these values q(v) are no longer used.

Let n (resp. m) denote the number of nodes (resp. arcs) in the original graph. The described implementation scans each arc at most once and takes O(1) time for each examination. Also, O(n) additional time units are required for initialization and other auxiliary actions. The time consumed by trimmings is proportional to $O(\sum_i |V_{\tau_i}|)$ where τ_i are all trimmed buds. This sums telescopes to O(n). The restoration procedure performed on a regular cycle by our algorithm has the running time O(n) and is essentially the same as the corresponding one in [6], so we omit details here. Finally, we conclude that A CYCLICITY-TEST can be implemented to run in O(m + n) time.

Now let us estimate the complexity of DECOMPOSE. In order to be efficient we need a compact way of storing decompositions. (For example, listing all the corresponding sets A, B, Z explicitly may require $\Theta(n^2)$ space.) To do this, we only store Z-part for each node of decomposition tree. Since these sets are disjoint, the linear bound on the size of decomposition follows. Obviously, we may still obtain A- and B-parts (if required) of any node x in decomposition tree by traversing the two subtrees rooted at children of x and uniting the corresponding Z- and Z'-parts. Each Z-part stored by the algorithm is organized as a double-linked list. During the postprocessing phase the algorithm converts acyclic barriers into weak decomposition of G. To avoid invoking topological sort of each bud we collect values f(v) for all nodes v that become black during traversal phase (as described in Section 5). These time labels induce topological order (as in standard DFS algorithm). Hence, to postprocess a bud τ the algorithm requires $O(|V_{\tau}|)$ time units. Therefore, the postprocessing phase runs in O(n) and the total complexity of DECOMPOSE is linear.

8 Concluding Remarks

We have studied the structure of weakly acyclic bidirected and skew-symmetric graphs. The obtained decomposition theorems combine the notions of topological ordering (as in case of standard directed graphs) and barrier (which is a standard tool for working with regular reachability problems in skew-symmetric graphs). We have adopted the algorithm of Gabow, Tarjan, and Kaplan to test weak acyclicity in linear time. Moreover, we have proposed a variation of this method to build weak acyclic decomposition in linear time. The problem of extending such algorithm to the case of strong decomposition remains open.

9 Acknowledgments

The author is thankful to Alexander Karzanov for constant attention, collaboration, and many insightful discussions.

References

- Maxim A. Babenko and Alexander V. Karzanov. Free multiflows in bidirected and skew-symmetric graphs. 2005. Submitted to a special issue of DAM.
- [2] T. Cormen, C. Leiserson, and R. Rivest. Introduction to Algorithms. MIT Press, 1990.
- [3] J. Edmonds and E. L. Johnson. Matching, a well-solved class of integer linear programs. *Combinatorial Structures and Their Applications*, pages 89–92, 1970.
- [4] Harold N. Gabow, Haim Kaplan, and Robert E. Tarjan. Unique maximum matching algorithms. pages 70–78, 1999.
- [5] Harold N. Gabow and Robert E. Tarjan. A linear-time algorithm for a special case of disjoint set union. J. Comp. and Syst. Sci., 30:209-221, 1986.
- [6] Andrew V. Goldberg and Alexander V. Karzanov. Path problems in skewsymmetric graphs. *Combinatorica*, 16(3):353–382, 1996.
- [7] Andrew V. Goldberg and Alexander V. Karzanov. Maximum skewsymmetric flows and matchings. *Mathematical Programming*, 100(3):537– 568, 2004.
- [8] E. L. Lawler. Combinatorial Optimization: Networks and Matroids. Holt, Reinhart, and Winston, NY, 1976.
- [9] L. Lovász and M. D. Plummer. *Matching Theory*. North-Holland, NY, 1986.
- [10] A. Schrijver. Combinatorial Optimization, volume A. Springer, Berlin, 2003.
- [11] W. T. Tutte. Antisymmetrical digraphs. Canadian J. Math., 19:1101–1117, 1967.