## Gluonic excitation of non-exotic hybrid charmonium from lattice QCD

Xiang-Qian Luo\* and Yan Liu

Department of Physics, Zhongshan (Sun Yat-Sen) University, Guangzhou 510275, China

(Dated: December 2, 2024)

The ground and first excited states of the hybrid charmonium  $\bar{c}cg$ , with non-exotic quantum numbers  $J^{PC} = 0^{-+}$ ,  $1^{--}$  and  $1^{++}$  are investigated using quenched lattice QCD. They are completely ignored in the literature, only because their ground states are degenerate with  $\eta_c$ ,  $J/\psi$ , and  $\chi_{c1}$ , and are difficult to be distinguished from these conventional charmonium mesons in experiment. However, we observe strong gluonic radial excitations in the first excited states; We predict that their masses are 4.263(311), 4.350(123), and 7.262(147), completely different from the first excited states of the corresponding conventional charmonium. Their relevance to the recent discovery of the Y(4260) state and future experimental search for other states are also discussed.

PACS numbers: 12.38.Gc, 12.39.Mk

A hybrid meson  $\bar{q}qg$  is a bound state of constituent quark q, anti-quark  $\bar{q}$  and excited gluon g. The existence of hybrids is one of the most important predictions of quantum chromodynamics (QCD). There have been a lot of experimental activities [1, 2, 3, 4] in searching for the hybrid mesons: for example PEP-II(Babar), KEKB(Belle), 12 GeV Jefferson Lab, upgraded CLEO-c detector, and new BES3 detector.

For a conventional meson in the quark model, which is represented by the fermion bilinear  $\psi \Gamma \psi$ , it can have the  $J^{PC}$  quantum numbers as J = |L - S|, |L - S| + 1,...., L + S,  $P = (-1)^{L+1}$ , and  $C = (-1)^{L+S}$ , with L the relative angular momentum of the quark and antiquark, and S the intrinsic spin of the meson. For the gluon, the quantum numbers of the color electric field  $\mathbf{E}$ and color magnetic field **B** are  $1^{--}$  and  $1^{+-}$  respectively. According to QCD, the operator of a hybrid meson is the gauge-invariant direct product of the fermion bilinear  $\bar{\psi}\Gamma\psi$  and the color electric field  $\mathbf{E} = F_{0i}$  or color magnetic field  $\mathbf{B} = F_{ij}$ . Therefore, the quantum numbers of a hybrid meson could be either exotic, with  $J^{PC} = 1^{-+}$ .  $0^{+-}, 0^{--}, 2^{+-}$  ....., inaccessible to conventional mesons in the quark model, or non-exotic, with  $J^{PC} = 0^{-+}, 1^{--},$  $1^{++}, 1^{+-}, 2^{++}, 2^{--}, 2^{-+}, \dots$ , the same as conventional mesons.

Lattice gauge theory is the most reliable technique for computing hadron spectrum. It discretizes the continuum theory on a space-time grid, and reduces to QCD when the lattice space goes to zero. The implementation of the Symanzik program[5] with tadpole improvement[6] has been successfully reduce the discretization errors on very coarse and small lattices. Simulations on anisotropic lattices help getting very good signal in spectrum computations[7].

The  $1^{-+}$ ,  $0^{+-}$ , and  $2^{+-}$  exotic hybrid mesons have been extensively studied on the lattice. Reviews can be found in Refs.[8, 9]. Recently, we computed the  $0^{--}$  exotic hybrid meson in the charm quark sector[10]. However, the non-exotic hybrid mesons are usually ignored in the literature, simply because their ground states are almost degenerate with the conventional mesons[11].

In this letter, we investigate the  $J^{PC} = 0^{-+}$ ,  $1^{--}$  and  $1^{++}$  non-exotic charmed hybrid mesons  $\bar{c}cg$ , employing quenched lattice QCD with tadpole improved gluon[12] and quark[13] actions on the anisotropic lattice. We observe, for the first time, very strong gluonic radial excitations in these non-exotic mesons in the first excited states.

Our simulation parameters are listed in Tab. I. We also did simulations on  $8^3 \times 48$  and  $12^3 \times 48$  at  $\beta = 2.6$ ,  $12^3 \times 36$  at  $\beta = 2.8$ , and  $16^3 \times 48$  at  $\beta = 3.0$ , but there and throughout the paper we just list the results from the largest volume, i.e.,  $16^3 \times 48$  at  $\beta = 2.6$  and  $\beta = 2.8$  and  $20^3 \times 60$  at  $\beta = 3.0$ . At each  $\beta = 6/g^2$ , three hundred independent configurations were generated with the improved gluonic action[12]. It is also important to check whether these lattice volumes are large enough. When the spatial extent is greater than 2.2fm, the finite volume effect on the spectrum is less than 0.1% for the ground state, and 0.4% for the first excited state.

We input two values of bare quark mass  $m_{q0}$  and then computed quark propagators using the improved quark action[13], and the hybrid meson correlation function using the operators  $0^{-+} = \epsilon_{ijk} \bar{\psi}^a \gamma_i \psi^b F_{jk}^{ab}$ ,  $1^{--} = \epsilon_{ijk} \bar{\psi}^a \gamma_5 \psi^b F_{jk}^{ab}$  and  $1^{++} = \epsilon_{ijk} \bar{\psi}^a \gamma_j \psi^b F_{0k}^{ab}$  in Ref. [14], as they give the best signals.

Figures 1 and 2 shows the correlation function of the  $0^{-+}$  and  $1^{--}$  hybrid mesons. The effective meson masses of the ground state and first excited states  $a_tm_1$  and  $a_tm_2$  are extracted by fitting the correlation function  $C(t) = A_1 e^{-a_t m_1 t} + A_2 e^{-a_t m_2 t}$ . Such a fitting method has been wildly used in the literature[11, 13, 15, 16], and the results for the charmonium ground and first excited states are consistent with experiments. In Ref. [10] (modified version), we compared the data with those from a  $2 \times 2$  correlation matrix of different operators, and found consistent results.

Using the method described in Ref.[15], we obtained the effective masses for the ground and first excited states, with examples for the  $1^{--}$  hybrid shown in Figs.

<sup>\*</sup>Email address: stslxq@zsu.edu.cn

$\beta$	$\xi = a_s/a_t$	$L^3 \times T$	$u_s$	$u_t$	$a_t m_{q0}$	$c_s$	$c_t$	$a_s(1^1P_1 - 1S)[\text{fm}]$	$La_s[fm]$
2.6	3	$16^3 \times 48$	0.81921	1	$0.229 \ \ 0.260$	1.8189	2.4414	0.1862(144)	2.978
2.8	3	$16^3 \times 48$	0.83099	1	$0.150 \ \ 0.220$	1.7427	2.4068	0.1553(67)	2.485
3.0	3	$20^3 \times 60$	0.84098	1	$0.020 \ 0.100$	1.6813	2.3782	0.1125(18)	2.249

TABLE I: Simulation parameters at largest volume. We employ the method in Ref.[13] to tune these parameters,  $\kappa_t$  and  $\kappa_s$  for the quark action. The last two columns are about the spatial lattice spacing and the lattice extent in physical units, determined from the 1P - 1S charmonium splitting[10].

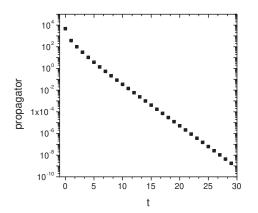


FIG. 1: Correlation function for the  $0^{-+}$  hybrid meson at  $\beta = 2.8$  and  $a_t m_{q0} = 0.220$ .

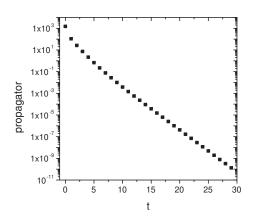


FIG. 2: Same as Fig. 1, but for the  $1^{--}$  hybrid meson.

3 and 4.

The data at two  $m_{q0}$  values were interpolated to the charm quark regime using  $M(1S)_{exp} = (m(\eta_c)_{exp} + 3m(J/\psi)_{exp})/4 = 3067.6 \text{MeV}$ , in the same way as Ref.[10]. The results for the conventional charmonium and hybrid charmonium masses are listed in Tabs. II and

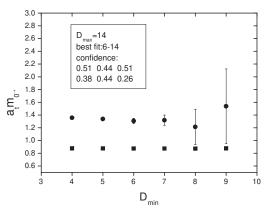


FIG. 3: Effective mass of the  $0^{-+}$  hybrid meson vs  $D_{min}$  for  $\beta = 2.8$  and  $a_t m_{q0} = 0.220$ . The squares and circles represent the ground and excited states respectively. The fit range is  $t \in [D_{min}, D_{max}]$ . The best fit shown in the box was chosen according to the criteria described in Ref.[15]. Error analysis also follows this reference.

III respectively for the ground and first excited states.

The ground and first excited state masses for the  $0^{-+}$ ,  $1^{--}$  and  $1^{++}$  charmonium mesons as a function of  $a_s^2$  are plotted in Figs. 5 and 6. They indicate the linear dependence of the mass on  $a_s^2$ . By linearly extrapolating the data to  $a_s^2 \rightarrow 0$ , we obtained the spectrum in the continuum limit, which are listed in Tabs. II and III.

As shown in Tab. II, in the continuum limit, the masses of the  $0^{-+}$ ,  $1^{--}$  and  $1^{++}$  charmonium ground states are in good agreement with their experimental values 2.9804, 3.0969, and 3.5106 for  $\eta_c(1S)$ ,  $J/\psi$  and  $\chi_{c1}(1^3P_1)$ . The results also show that the ground state for the non-exotic hybrid charmonium is degenerate with the conventional charmonium with the same quantum numbers. This might mislead people to give up further study of the non-exotic hybrids.

The last line of Tab. III shows in the continuum limit the first excited state masses of the conventional charmonium and non-exotic hybrid charmonium. The results for the conventional  $0^{-+}$  and  $1^{--}$  charmonium are consistent with the experimental data 3.638 and 3.686 for  $\eta_c(2S)$  and  $\psi(2S)$ . Although there has not been experi-

$\beta$	$a_s^2(fm^2)$	$\eta_c$	$J/\psi$	$\chi_{c1}$	$0^{-+}$	1	$1^{++}$	
2.6	0.0347	3.031(3)	3.080(3)	3.480(8)	3.008(73)	3.141(76)	3.487(99)	
2.8	0.0241	3.034(8)	3.079(9)	3.441(4)	3.016(34)	3.111(35)	3.466(49)	
3.0	0.0127	3.031(1)	3.080(1)	3.467(1)	3.035(10)	3.096(10)	3.515(14)	
$\infty$	0	3.032(2)	3.080(2)	3.479(4)	3.054(34)	3.075(34)	3.550(47)	

TABLE II: Conventional and hybrid charmonium meson spectrum for the ground state, in unit GeV. The results in the continuum limit ( $\beta = \infty$ ) were obtained by directly extrapolating the data to  $a_s^2 \to 0$ .

$\beta$	$a_s^2(fm^2)$	$\eta_c$	$J/\psi$	$\chi_{c1}$	$0^{-+}$	1	$1^{++}$
2.6	0.0347	3.513(86)	3.616(88)	4.138(21)	4.483(110)	4.517(110)	7.339(187)
2.8	0.0241	3.515(40)	3.623(41)	4.173(16)	4.404(75)	4.486(51)	7.277(112)
3.0	0.0127	3.541(11)	3.633(11)	4.111(8)	4.419(374)	4.412(59)	7.283(69)
$\infty$	0	3.564(39)	3.644(40)	4.084(18)	4.263(311)	4.350(123)	7.262(147)

TABLE III: Conventional and hybrid charmonium meson spectrum for the first excited state, in unit GeV. The results in the continuum limit ( $\beta = \infty$ ) were obtained by directly extrapolating the data to  $a_s^2 \to 0$ .

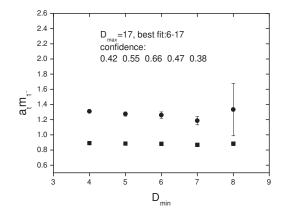


FIG. 4: Same as Fig. 3, but for the  $1^{--}$  hybrid meson.

mental input for  $\chi_{c1}(2^3P_1)$ , our result is consistent with earlier lattice calculations [13, 16].

The minor differences between the data and experiments might be due to quenched approximation used in the paper.

What new is that the first excited states of non-exotic charmonium hybrids are completely different from the conventional ones. The last line of Tab. III tells that the masses of the  $0^{-+}$  and  $1^{--}$  hybrids are about 0.7GeV heavier, and the  $1^{++}$  about 3.2GeV heavier. These are very strong indications of gluonic excitations. This im-

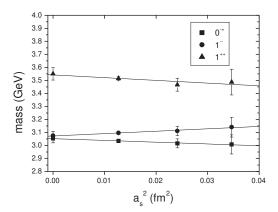


FIG. 5: Extrapolation of the ground state masses of the  $0^{-+}$ ,  $1^{--}$ , and  $1^{++}$  hybrid charmonium to the continuum limit.

plies that radial excitations of the hybrid mesons are completely different from the conventional mesons.

This also teaches a very important lesson. One should carefully study not only the ground state, but also the excited states. Sometimes, the excited states show more fundamental properties of a hadron.

Finally, we discuss the new charmonium state Y(4260), recently observed by the BarBar experiment[18]. It has the quantum numbers  $J^{PC} = 1^{--}$ . There have been several phenomenological arguments[19, 20, 21, 22, 23, 24,

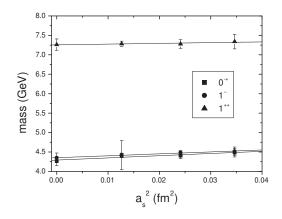


FIG. 6: The same as Fig. 5, but for the first excited state.

25] for this state: tetra-quarks, molecule of two mesons,  $\psi(4S)$ , or hybrid meson; However, most these assumptions were not based on QCD spectrum computations.

If Y(4260) is a hybrid meson, from the last line of

- [1] C. A. Meyer, AIP Conf. Proc. 698, 554 (2004).
- [2] K. Peters, Int. J. Mod. Phys. A 20, 570 (2005).
- [3] S. L. Olsen, J. Phys. Conf. Ser. 9, 22 (2005) [arXiv:hepex/0412068].
- [4] D. S. Carman, arXiv:hep-ex/0511030.
- [5] K. Symanzik, Nucl. Phys. B 226, 187 (1983); Nucl. Phys. B 226, 205 (1983).
- [6] G. Lepage and P. Mackenzie, Phys. Rev. D 48, 2250 (1993).
- [7] Z. H. Mei and X. Q. Luo, Int. J. Mod. Phys. A 18, 5713 (2003).
- [8] C. McNeile, Nucl. Phys. A 711 (2002) 303, and refs. theirin.
- [9] C. Michael, hep-ph/0308293, and refs. theirin.
- [10] Y. Liu and X. Q. Luo, arXiv:hep-lat/0511015.
- [11] X. Liao and T. Manke, arXiv:hep-lat/0210030.
- [12] C. Morningstar and M. Peardon, Phys. Rev. D 56, 4043 (1997). Phys. Rev. D 60, 034509 (1999).
- [13] M. Okamoto *et al.* [CP-PACS Collaboration], Phys. Rev. D 65, 094508 (2002).
- [14] C. Bernard et al. [MILC Collaboration], Phys. Rev. D

Tab. II, it could certainly not be identified as the ground state of the  $1^{--}$  hybrid meson. However, from our lattice calculations (the last line of Tab. III), it could be the first excited state of the  $1^{--}$  hybrid charmonium.

From the last line of Tab. III, one sees that the first excite state mass of the  $0^{-+}$  hybrid charmonium is about the same as that of the  $1^{--}$  hybrid charmonium, but much lighter than the first excited state of the  $1^{++}$  hybrid charmonium. It should not be very difficult to find it in future experiment.

## Acknowledgments

We thank C. DeTar, E.B. Gregory, F.J. Llanes-Estrada and S.L. Zhu for useful discussions. This work is supported by the Key Project of National Science Foundation (10235040), Project of the Chinese Academy of Sciences (KJCX2-SW-N10) and Key Project of National Ministry of Eduction (105135) and Guangdong Natural Science Foundation (05101821). We modified the MILC code[26] for simulations on the anisotropic lattice. The simulations had taken in total one and half years on our AMD-Opteron cluster and Beijing LSSC2 cluster.

**56**, 7039 (1997).

- [15] C. Bernard *et al.*, [MILC Collaboration], Phys. Rev. D 68, 074505 (2003).
- [16] P. Chen, Phys. Rev. D 64, 034509 (2001) [arXiv:heplat/0006019].
- [17] T. Manke *et al.* [CP-PACS Collaboration], Phys. Rev. D 64, 097505 (2001).
- [18] B. Aubert *et al.* [BABAR Collaboration], Phys. Rev. Lett. **95**, 142001 (2005).
- [19] S. L. Zhu, Phys. Lett. B 625, 212 (2005).
- [20] F. J. Llanes-Estrada, Phys. Rev. D 72, 031503 (2005).
- [21] E. Kou and O. Pene, Phys. Lett. B 631, 164 (2005).
- [22] L. Maiani, V. Riquer, F. Piccinini and A. D. Polosa, Phys. Rev. D 72, 031502 (2005).
- [23] X. Liu, X. Q. Zeng and X. Q. Li, Phys. Rev. D 72, 054023 (2005).
- [24] F. E. Close and P. R. Page, Phys. Lett. B 628, 215 (2005).
- [25] C. F. Qiao, arXiv:hep-ph/0510228.
- [26] http://physics.utah.edu/~detar/milc/