Quantum critical behavior of disordered itinerant ferrom agnets

T R K irkpatrick Institute for Physical Science and Technology, and Department of Physics University of M aryland, College Park, M D 20742

> D Belitz Department of Physics and Materials Science Institute University of Oregon, Eugene, OR 97403 (February 22, 2019)

The quantum ferrom agnetic transition at zero tem perature in disordered itinerant electron systems is considered. Nonmagnetic quenched disorder leads to di usive electron dynamics that induces an elective long-range interaction between the spin or order parameter uctuations of the form r^{2-2d} , with d the spatial dimension. This leads to unusual scaling behavior at the quantum critical point, which is determined exactly. In three-dimensional systems the quantum critical exponents are substantially dimension their nite temperature counterparts, a dimension that should be easily observable. Experiments to check these predictions are proposed.

I. IN TRODUCTION

The general problem of describing quantum phase transitions is a subject of great current interest. These transitions occur at zero tem perature as a function of som e nontherm al control param eter, and the relevant uctuations are of quantum nature rather than of thermalorigin. Early work in this eld established that if the quantum phase transition has a classical analogue at nite temperature, then in the physical dimension, d = 3, the form er tends to have a sim pler critical behavior than the latter. In particular, one of the most obvious examples of a quantum phase transition, namely the ferrom agnet-to-param agnet transition of itinerant electrons at zero tem perature, T = 0, as a function of the exchange interaction between the electron spins, was found to have mean-eld critical behavior in $d = 3^{1}$. The reason for this tendency is that the coupling between statics and dynam ics that is inherent to quantum statistics problem s e ectively increases the dimensionality of the system from d to d + z, with z the dynamical critical exponent. In the case of clean itinerant quantum ferrom agnets, z = 3 in m ean-eld theory. This appears to reduce the upper critical dimension d_c^+ , which is the dimension above which mean-eld theory yields the exact critical behavior, from $d_c^+ = 4$ in the classical case to $d_c^+ = 1$ in the quantum case.¹ However, this conclusion has recently been disputed, $^{2;3}$ and the critical behavior of clean itinerant ferrom agnets in low-dimensional systems is currently under renewed investigation.4

It has been known for some time that if one adds quenched, nonmagnetic disorder to the system, then the critical behavior at the quantum phase transition must be substantially modi ed,⁵ contrary to earlier suggestions.¹ It is known that the correlation length exponent, , must satisfy the inequality 2=d in system s with quenched disorder.⁶ The physical origin of this constraint is the requirem ent that disorder induced uctuations in the location of the critical point in parameter space must be small compared to the distance from the critical point in order for the phase transition to be sharp. A ny meaned, and any standard G aussian theory yields = 1=2, which is incompatible with this lower bound in any dimension d < 4. Technically, this im plies that the disorder is a relevant perturbation with respect to the meaned or G aussian xed point.

From a perspective that is entirely focused on the statisticalm echanics aspects of the phase transition problem (and that therefore does not take into account from the beginning the aspects that have to do with the underlying disordered electron system), it would be tem pting to model this disordered quantum phase transition by making the mass term in the e ective eld theory for the clean case (i.e. the coe cient of the term quadratic in the order parameter eld in the Landau-Ginzburg-Wilson (LGW) functional) a random variable in order to describe the uctuations in the location of the critical point. For the quantum param agnet-to-ferrom agnet transition under consideration one can readily convince oneself that for d < 4 the resulting disorder term is relevant in the renormalization group sense with respect to the clean Gaussian xed point. Presum ably, the presence of this relevant operator leads to a new critical xed point with a correlation length exponent 2=d.

It turns out, how ever, that such a model is not a technically appropriate description of the quantum ferrom agnetic transition in a system of disordered itinerant electrons. In order to explain this important point, let us anticipate a number of results that will be discussed in detail in Sec. II below. If one attempts to derive the LGW functionalmentioned above, then the coe cient of the random mass term is a correlation function whose expansion in the random potential is very singular. The reason is that the dynam ics of a quantum particle in a disordered environment in the lim it of small wavenum bers, k, and low frequencies, !, are qualitatively di erent from those in a clean system. In the former case the motion is di usive, while in the latter it is ballistic. Technically, the lim it k;!! 0 does not commute with the clean lim it. To overcome this problem it is advantageous to not expand in powers of the random potential, but to expand instead in the uctuations of the coe cients of the LGW functional at xed disorder.

This procedure, by construction, autom atically resum s the most obvious singularities in the disordered itinerant electron problem . A lthough it will turn out that the coefcients in the resulting LGW functionalare still singular, these rem aining singularities can be handled m athem atically as we will see below. These singularities arise due to what are often called weak localization e ects. 7;8 Their physical origin lies in the fact that the dynam ics of diffusive electrons are intrinsically long-ranged. V ia m odecoupling e ects, this feature couples back to the ferromagnetic transition problem . As we show in this paper, the net e ect is that the interactions between the spin uctuations in the LGW theory are of long range. The critical behavior described by the resulting nonlocal eld theory can be determ ined exactly for all d > 2, and satis-2=d as required. The critical exponents obtained es from this theory are d-dependent for all d < 6. In d = 3, they are substantially di erent from either the mean-eld exponents, or from those for a classical H eisenberg m odel, which has striking observable consequences.

The outline of this paper is as follows. In Sec. II we rst de ne an itinerant disordered electron model, and then discuss how to derive an order param eter description for a ferrom agnetic phase transition starting from a ferm ionic eld theory. W e also discuss in detail the coe cients in the LGW functional and show that they have long-range properties. In Sec. III the critical behavior is determ ined exactly for dimensions d 2. For d > 6, mean-eld exponents are obtained, while for 2 < d < 6, d-dependent exponents are found. In Sec. IV the results of this paper are reviewed. First we sum marize the theoretical aspects of our results, and then we point out some of the experim ental consequences we expect. In Appendix A we calculate the wavenum ber dependent spin susceptibibility for disordered interacting ferm ions, and in Appendix B we discuss the logarithm ic corrections to scaling that exist at the critical dimensions $d_1^+ = 6$ and $d_2^+ = 4$, as well as for all 2 < d < 4.

II. M ODEL, AND THEORETICAL FRAM EW ORK

In the rst part of this section we de ne a simple model for interacting electrons in a disordered environment. Starting with this general ferm ionic eld theory we then derive an LGW or order parameter description, with the spin density uctuation as the order param eter. In the last part of this section we derive and discuss the coe cients in this LGW functional. A sm entioned in the introduction, the crucial point is that the interactions in the elective LGW theory are long-ranged due to the di usive dynamics of the electrons in a disordered m etal.

A.TheModel

The partition function of any ferm ionic system can be written in the form , 9

$$Z = D D \exp S$$
; ; (2.1a)

where the functional integration m easure is de ned with respect to G rassmannian (i.e., anticommuting) elds and , and S is the action,

$$S = \begin{matrix} Z & Z & & Z \\ d & dx & i(x;) \frac{\theta}{\theta} & i(x;) & d & H() : \\ 0 & & 0 \end{matrix}$$
(2.1b)

Here x denotes positions and imaginary time, H () is the Hamiltonian in imaginary time representation, = 1=T is the inverse temperature, i = 1;2 denotes spin labels, and summation over repeated indices is im plied. Throughout this paper we use units such that $k_B = h = e^2 = 1$. Our starting model is a uid of interacting electrons moving in a static random potential v(x),

$$H() = dx \frac{1}{2m} r^{i}(x;) r^{i}(x;)$$

+ [v(x)]^{i}(x;)^{i}(x;)
$$\frac{1}{2}^{Z} dx dy u(x y)^{i}(x;)^{j}(y;)^{j}(y;)$$

$$\frac{1}{2}^{i}(x;) : (2.2a)$$

Here m is the electron mass, is the chem ical potential, and u (x y) is the electron-electron interaction potential. We assume that the random potential v (x) is deltacorrelated and obeys a Gaussian distribution P [v (x)] with second m om ent

$$fv(x)v(y)g_{dis} = \frac{1}{2 N_{F el}} (x y) ;$$
 (2.2b)

where

+

$$f::g_{dis} = D [v] P [v] (:::) ; (2.2c)$$

denotes the disorder average, N $_{\rm F}\,$ is the bare density of states per spin at the Ferm i level, and $_{\rm el}$ is the bare electron elastic mean-free time. More realistic models

to describe itinerant electron magnetism including, e.g., band structure, can be considered along the same lines. The salient points of our results, however, are due to long-wavelength e ects and hence do not depend on m icroscopic details like the band structure. For our purposes it therefore is su cient to study the model de ned in Eqs. (2.2).

For describing magnetism, it is convenient and standard practice to break the interaction part of the action S, which we denote by S_{int}, into spin-singlet and spin triplet contributions, $S_{\mathrm{int}}^{\,\mathrm{(s;t)}}$. For simplicity, we assume that the interactions are short-ranged in both of these channels. In a metallic system this is justiled due to screening, and an e ective model with a short-ranged interaction in both $S_{int}^{(s)}$ and $S_{int}^{(t)}$ can be derived starting from a bare Coulom b interaction.¹⁰ In order for this assum ption to rem ain valid, our discussion applies only to cases in which the disorder is weak enough for the system to remain far from any metal-insulator transition that might be present in the phase diagram and would lead to a breakdown of screening.¹¹ The spin-triplet interaction S $_{\rm int}^{\rm (t)}$ describes interactions between spin density uctuations. This is what causes ferrom agnetism, and it therefore makes sense to consider this part of the action separately. W e thus w rite

$$S = S_0 + S_{int}^{(t)}$$
; (2.3)

with

7

$$S_{int}^{(t)} = \frac{t}{2} dx d n_s(x;) g(x;) ; (2.4a)$$

where $\mathbf{n}_{\rm s}$ is the electron spin density vector with components,

$$n_{s}^{a}(x;) = \frac{1}{2} {}^{i}(x;) {}^{a}_{ij} {}^{j}(x;) : (2.4b)$$

Here the $^{\rm a}$ are the Pauli matrices, and $_{\rm t}$ is the spin triplet interaction amplitude that is related to the interaction potential u in Eq. (2.2a) via

7

$$t = dx u(x)$$
 : (2.4c)

For simplicity we have assumed a point-like interaction so that $_{\rm t}$ is simply a number. A generalization to a more realistic short-range interaction would be straightforward. S₀ in Eq. (2.3) contains all other contributions to the action. It reads explicitly,

$$S_{0} = \begin{bmatrix} Z & Z \\ 0 & d & dx & {}^{i}(x;) \frac{\theta}{\theta} & {}^{i}(x;) \\ & \frac{1}{2m} r & {}^{i}(x;) & r^{i}(x;) \\ & [y(x)] & {}^{i}(x;) & {}^{i}(x;) \\ & \frac{Z}{2} & Z \\ & \frac{-s}{2} & d & dx n_{c}(x;) n_{c}(x;) ; (2.5a) \end{bmatrix}$$

with n_c the electron charge or num ber density,

$$n_{c}(x;) = i(x;)^{i}(x;);$$
 (2.5b)

and s the spin-singlet interaction amplitude.

B.Order parameter eld theory

Continuous therm al phase transitions are usually described by deriving an LGW theory, i.e. an e ective eld theory for the long wavelength order parameter uctuations or critical modes.¹² The physical idea behind this approach is that these uctuations, which are slow ly varying in space, determ ine the behavior near the critical point. The sam ephilosophy has been applied to quantum phase transitions, with the only di erence being that the criticalm odes are now slowly varying in both space and time. We will use this approach here, motivated in part by previous work on clean it inerant electronic system s^{\perp} W e m ention, how ever, that in general one should worry about both the criticalm odes, and all other slow or soft modes, even if these other soft modes are not 'critical' in the sense that they change their character at the phase transition. W hile this concern is not con ned to quantum phase transitions, we will argue below that for these it poses a more serious problem than for therm alphase transitions since at T = 0 there are more soft modes than at nite temperature. We will see that in the present problem such additional modes are indeed present and lead to complications within the fram ework of an LGW theory. For the problem under consideration, how ever, these complications can be overcom e.

The techniques for deriving an order parameter eld theory, starting with Eqs. (2.3) through (2.5), are standard.¹ W e decouple the four ferm ion term in S_{int}^(t) by introducing a classical vector eld M (x;) whose average is proportional to the m agnetization m, and perform ing a Hubbard-Stratonovich transform ation. All degrees of freedom other than M are then integrated out. This procedure in particular integrates out the soft di usive m odes or di usons' that are inherent to a disordered ferm ion system .^{7;8} These are the additional soft m odes m entioned above. W e obtain the partition function Z in the form ,

$$Z = e^{F_0 = T}$$
 D [M] exp ([M]) ; (2.6a)

with F_0 the noncritical part of the free energy. The LGW functional reads,

$$\begin{bmatrix} Z \\ M \end{bmatrix} = \frac{t}{2} \quad dx M (x) \quad M (x) \\ Z \\ ln exp \\ t \quad dx M (x) \quad g(x) \quad ; \quad (2.6b) \\ S_0$$

where we have adopted a four-vector notation with x = (x;), and dx = dx $_0^{}$ d . Here h::: i_{5_0} denotes an

average taken with the action S_0 . A form alexpansion of in powers of M takes the form ,

$$[M] = \frac{1}{2} \overset{Z}{dx_1 dx_2 M_a(x_1)} \frac{ab}{t} (x_1 x_2)$$

$$\overset{(2)}{ab} (x_1; x_2) M_b(x_2)$$

$$+ \frac{1}{3!} \overset{Z}{dx_1 dx_2 dx_3} \overset{(3)}{abc} (x_1; x_2; x_3)$$

$$\overset{M_a(x_1) M_b(x_2) M_c(x_3)}{\frac{1}{4!}} \overset{Z}{dx_1 dx_2 dx_3 dx_4} \overset{(4)}{abcd} (x_1; x_2; x_3; x_4)$$

$$M_a(x_1) M_b(x_2) M_c(x_3) M_d(x_4)$$

$$+ 0 (M^5); (2.7a)$$

where we have scaled M with t^{1} . The coe cients ⁽¹⁾ in Eq. (2.7a) are correlation functions for a system with a particular realization of the disorder (i.e., they are not translationally invariant). They are de ned as,

 $\overset{(1)}{_{a_1} ::: a_1} (x_1; ::: ; x_1) = h x_s^{a_1} (x_1) \qquad \overset{a_1}{_{s}} (x_1) i_{s_0}^c \quad ; \quad (2.7b)$

where the superscript b' denotes a cumulant or connected correlation function. For our simple model, the reference ensemble with action S_0 , whose correlation functions are the ⁽¹⁾, consists of free electrons with disorder and a short-ranged spin-singlet model interaction. A sm entioned in Sec. IIA above, the model can be made more realistic, if desired, by e.g. including a realistic band structure. In order to do so, one would simply replace the ⁽¹⁾ above with correlation functions for band electrons.

Equations (2.6) and (2.7) de ne an order parameter eld theory for the paramagnet-to-ferrom agnet phase transition in a disordered itinerant electronic system. The disorder has not been averaged over yet, and so the n-point correlation functions in Eqs. (2.7) depend explicitly on the particular realization of the random ness in the system. To proceed, we now form ally carry out the disorder average of the free energy, using replicas and a cum ulant expansion, and keeping term s up to 0 (M⁴) in the replicated LGW functional.¹³ W ith ; ;:::= 1;:::;n (n ! 0) the replica labels, we obtain the follow ing LGW functional for the th copy of the replicated system,

$$\begin{bmatrix} X^{4} \\ M \end{bmatrix} = \begin{bmatrix} 1 \\ 1 \end{bmatrix} \begin{bmatrix} Z^{1=2} \\ dx_{1} dx_{2} X_{ab}^{(2)} (x_{1}; x_{2}) M_{a} (x_{1}) M_{b} (x_{2}) \\ + \frac{1}{3!} \begin{bmatrix} Z \\ dx_{1} dx_{2} dx_{3} X_{abc}^{(3)} (x_{1}; x_{2}; x_{3}) \\ M_{a} (x_{1}) M_{b} (x_{2}) M_{c} (x_{3}) \\ \frac{1}{4!} \begin{bmatrix} Z \\ dx_{1} dx_{2} dx_{3} dx_{4} X_{abcd}^{(4)} (x_{1}; x_{2}; x_{3}; x_{4}) \\ M_{a} (x_{1}) M_{b} (x_{2}) M_{c} (x_{3}) M_{d} (x_{4}) \\ + O (M^{5}) ; (2.8a) \end{bmatrix}$$

where $_1$ denotes the contribution of order M 1 , and the coe cients are given in term s of disorder averaged correlation functions,

$$X_{ab}^{(2)}(x_1;x_2) = \frac{ab}{t} (x_1 x_2) f_{ab}^{(2)}(x_1;x_2)g_{dis};$$

(2.8b)

$$X_{abc}^{(3)}(x_1;x_2;x_3) = f_{abc}^{(3)}(x_1;x_2;x_3)g_{dis}$$
; (2.8c)

$$X_{abcd}^{(4)} (x_1; x_2; x_3; x_4) = f_{abcd}^{(4)} (x_1; x_2; x_3; x_4) g_{dis} + 3f_{ab}^{(2)} (x_1; x_2) g_{cd}^{(2)} (x_3; x_4) g_{dis}^{c} : (2.8d)$$

A gain, the superscript b' m eans that only the connected part, this time with respect to the disorder average, of the correlation functions f:: g_{dis}^c should be considered. Notice that we have separated the quantum mechanical and disorder averages, and therefore must deal with two di erent kinds of cumulants: In Eqs. (2.7), we have habi^c = habi haihbi, etc. while in Eqs. (2.8) we have fabg_{dis}^c = fabg_{dis} fag_{dis} fbg_{dis}, etc.

C.The coe cients

As it stands, Eq. (2.8a) is just a form al nonlocal eld theory that is not very useful. Norm ally, one would proceed by localizing the individual terms in Eq. (2.8a) about a single point in space and time, and expanding the correlation functions in powers of gradients. Due to what are often called weak localization e ects,¹⁴ this is not an option for the current case of a disordered metal, even if we stay far away from any metal-insulator transition. Structurally it is easy to show, using either many-body perturbation theory or eld theoretic methods, that the disorder averaged n-point correlation function, f⁽¹⁾g_{dis}, in wavenum ber space has a weak localization correction of a form that can be written schematically as,

⁽¹⁾ (q; n)
$$\frac{1}{V} X T$$
 $\frac{1}{(k^2 + !_n)^1}$; (2.9)

with V the system volume, $k = \frac{1}{3}kj!_n$ and $_n$ Matsubara frequencies, and $(q; _n)$ an infrared cuto . Although, strictly speaking, ⁽¹⁾ depends on 1 1 external momenta and frequencies, we have schem atically represented these by a single typical momentum -frequency $(q; _n)$. Since we will only be interested in the scale dimension of f ⁽¹⁾g_{dis}, this is su cient. In terms of diagram s for the eld theory reviewed in Ref. 8, the dom - inant contribution to f ⁽¹⁾g_{dis} (q; $_n = 0$) for q ! 0 is shown in Fig.1. For what follows it is very in portant to notice that ⁽¹⁾ (q; $_n = 0$) is a nonanalytic function of q.

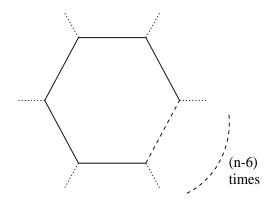


FIG.1. D iagram m atic structure of the leading IR singular contribution to the correlation function $^{(1)}$ (q; $_n = 0$). The straight lines denote the di usive propagators of the eld theory reviewed in Ref. 8, and the dotted lines denote external legs.

To illustrate this point in detail, let us consider the two-point correlation function, $^{(2)}_{ab}$, in Eq. (2.8b). Because of translational invariance on average in space and time, as well as rotational invariance in space, we can write,

 $f_{ab}^{(2)}(x_1;x_2)g_{dis} = ab_s(jx_1 x_2j_1 2);$ (2.10a)

and we de ne the Fourier transform

$$e^{i_{n}(1-2)} = d(x_{1} - x_{2})d(1-2)e^{iq_{1}(x-x_{2})}$$

$$e^{i_{n}(1-2)}e^{i(x_{1} - x_{2})} = (2.10b)$$

 $_{\rm s}$ is the disorder averaged spin susceptibility of the reference system whose action is given by S_0. Particle number conservation in plies that at sm all frequency and wavenum ber it has a di usive structure,

$$_{s}(q; n) = _{0}(q) \frac{D q^{2}}{j n j + D q^{2}} ;$$
 (2.11a)

where D is the spin di usion coe cient of the reference ensemble, and $_0$ (g) is the static spin susceptibility. In a system with a conserved order parameter, the frequency must be taken to zero before the wavenumber in order to reach criticality, so in the critical region we have $j_n j < D q^2$. Note that it is our restriction to nonm agnetic disorder that ensures a conserved order parameter. W e will come back to this point below. In the critical lim it, we can thus expand,

$$_{s}(q; _{n}) = _{0}(q) 1 j_{n} = 0 (q) 1 (2.11b)$$

The static spin susceptibility, $_0$ (g), has been discussed in some detail before.¹⁵ For any system with a nonvanishing interaction amplitude in the spin-triplet channel, $_t \in 0$, there is a di usive or weak localization correction to the bare susceptibility. A lthough our bare reference ensemble does not contain such an interaction amplitude, perturbation theory will generate one as long as there is a nonvanishing interaction amplitude $_{\rm s}$ in the spin-singlet channel.¹⁵ E ectively, we therefore need to use the spin susceptibility for a system with a nonvanishing $_{\rm t}$ in Eq. (2.11b). The explicit calculation is given in Appendix A, and the result is,

$$_{0}(q! 0) = c_{0} c_{d 2} q^{d 2} c_{2} q^{2} + \dots;$$
 (2.12a)

where the c_i are positive constants. The nontrivial, and for our purposes most interesting, contribution in Eq. (2.12a) is the nonanalytic term q^{d-2} . Its existence in plies that the standard gradient expansion mentioned above Eq. (2.9) does not exist. The physical interpretation of this term is that, e ectively, there is a longrange interaction between the order parameter uctuations, which in real space takes the form r^{2d+2} . This is a phenomenon that is special to zero temperature. At nite temperature, when one has to perform a frequency sum rather than a frequency integral to calculate the correlation function, the nonanalytic term is replaced by a term of the schematic structure,

$$q^{d-2} ! (q^2 + T)^{(d-2)=2}$$
; (2.12b)

so for T > 0 an analytic expansion about q = 0 exists, and the standard localLGW functional is obtained.

Next we consider the cubic term in Eq. (2.8a). Rotational symmetry in spin space allows us to write $_3$ as,

$${}_{3} M] = \frac{1}{3!} \overset{Z}{dx_{1} dx_{2} dx_{3} u_{3} (x_{1}; x_{2}; x_{3})} \\ M (x_{1}) (M (x_{2}) M (x_{3})) ; (2.13a)$$

w ith

$$u_3(x_1;x_2;x_3) = \frac{1}{6} abc f^{(3)}_{abc}(x_1;x_2;x_3)g_{dis}$$
; (2.13b)

where $_{abc}$ is the Levi-C ivita tensor. According to Eq. (2.9),

$$u_3 (q! 0; n = 0) = u_3^{(d 4)} q^{d 4} + u_3^{(0)} ;$$
 (2.13c)

with $u_3^{(d-4)}$ and $u_3^{(0)}$ nite numbers. Note that this term is divergent for q ! 0 for d < 4.

The quartic term in Eq. (2.8a) is written as a sum of two terms,

$$_{4} M] = _{4} M] + _{4} M] + _{4} M] ; (2.14a)$$

w ith

$${}_{4} {}^{(1)} \mathbb{M}] = \frac{1}{24} {}^{Z} dx_{1} ::: dx_{4} f {}^{(4)}_{abcd} (x_{1}; :::; x_{4}) g_{dis} \\ M_{a} (x_{1}) M_{b} (x_{2}) M_{c} (x_{3}) M_{d} (x_{4}) ;$$

$$(2.14b)$$

and

For our purposes we only need to know the degrees of divergence of the ∞ e cients in Eqs. (2.14). We can therefore form ally consider the local, static lim it of Eq. (2.14b) (even though it does not necessarily exist), and write

where

$$M_{a}(q;!_{n}) = \frac{1}{V} \int_{V}^{Z} dx d e^{iq x+i!_{n}} M_{a}(x;);$$

and

$$u_{4} = \lim_{fqg! \ 0} f_{aaaa}^{(4)} g_{dis}(q_{1};q_{2};q_{3};!_{n_{1}} = !_{n_{2}} = !_{n_{3}} = 0):$$

(2**.**15c)

(2.15b)

According to Eq. (2.9),

$$u_4 (q! 0; n = 0) = u_4^{(d 6)} q^{d 6} + u_4^{(0)} ; (2.15d)$$

so u_4 diverges in this limit for d < 6, and is nite for d > 6. W ith a more accurate representation for u_4 than Eq. (2.9) one also nds a term q^{d-4} , but this will be of no relevance for what follows.

We now consider $_{4}^{(2)}$ given by Eq. (2.14c). Its most interesting feature is its frequency structure that follows from f $_{ab}^{(2)}(x_1;x_2) _{cd}^{(2)}(x_3;x_4)g_{dis}^c$ being a function of $_{1}$ _ 2 and $_{3}$ _ 4.¹⁶ This implies that there are effectively two free integrals in $_{4}^{(2)}$, unlike the case of $_{4}^{(1)}$, where there is only one. In frequency space, $_{4}^{(2)}$ can be written,

$${}_{4} {}^{(2)} M] = \frac{1}{8} {}^{Z} dx_{1} dx_{2} dx_{3} dx_{4}$$

$$X f_{ab} {}^{(2)} (x_{1}; x_{2}; !_{n_{1}}) {}^{(2)} (x_{3}; x_{4}; !_{n_{2}}) g_{dis}^{c}$$

$${}^{n_{1}n_{2}} M_{a} (x_{1}; !_{n_{1}}) M_{b} (x_{2}; !_{n_{1}}) M_{c} (x_{3}; !_{n_{2}})$$

$$M_{d} (x_{4}; !_{n_{2}}) : (2.16)$$

We see that $_4^{(1)}$ carries an extra factor of T compared to $_4^{(2)}$. The correlation function in Eq. (2.16) has been calculated for noninteracting disordered electrons.¹⁷ The

important result of these authors was that the Fourier transform of the correlation function at $!_{n_1} = !_{n_2} = 0$ is nite. We have convinced ourselves that including interactions does not change this result. $_4^{(2)}$ [M] can then be replaced by

$${}_{4} {}^{(2)} \mathbb{M}] = \frac{v_{4}}{8} {}^{Z} {}_{n_{1}n_{2}} {}^{X} \mathbb{M} {}_{(x;!_{n_{1}})}^{2}$$

$${}^{M} {}_{(x;!_{n_{2}})}^{2} ; \qquad (2.17)$$

with v_4 a nite coe cient. The physical meaning of $_4^{(2)}$ is easily determ ined. Consider the local in space and time contribution to the disorder average of the coe cient X⁽²⁾ in Eq. (2.8a), i.e. the term $t_0 = 1 = t_{t_0}^{-0} (q = 0)$, which determ ines the distance from the critical point in the G aussian theory. If we make t_0 a random function of space with a G aussian distribution and integrate out that random ness, then we obtain a term with the structure of $_4^{(2)}$. This term in our action thus represents a random mass' term, relations in the location of the critical point mentioned in the introduction.

We conclude this section with a discussion of why the diagram shown in Fig. 1 gives the most important contribution to the correlation function f ⁽¹⁾q_{dis}. The eld theory of Ref. 8 allows for a systematic loop expansion for these correlation functions, with the diagram shown in Fig.1 the one-loop contribution. If we consider higher-loop corrections to this, we need to distinguish between skeleton diagrams and insertions. Insertions will produce nite (in d 2) renorm alizations of the onebop result. In the skeletons, each additional bop adds one frequency-momentum integral, and one independent propagator. Since the propagators are at most a di usion pole squared,⁸ this means that each loop adds e ectively a factor of q^{d-2} to $f^{(1)}g_{dis}$, and hence we need to consider the lowest loop contribution for a given type of term . For the static term s, i.e. those of zeroth order in the frequency n, the lowest nonvanishing contribution is at one-loop order since the zero-loop terms are of O (n). For instance, the zero-loop contribution to $f^{(2)}g_{dis}$ is $j_n \neq (j_n \neq Dq^2)$, while the one-loop contribution adds the static piece to yield Eq. (2.11a). We thus conclude that the most infrared divergent contribution to the static 1-point correlation function is given by the diagram shown in Fig. 1 with dressed internal propagators, and for just getting the power of the leading divergence it su ces to use bare internal propagators.

In the critical limit the zero-loop contribution to f $^{(2)}g_{dis}$ is proportional to $_n=q^2$, see Eq. (2.11b). In the next section we will discuss a xed point where the dynam ical exponent is z = d, i.e. $_n$ scales like q^d at criticality. In the critical limit, the term of O ($_n$) therefore shows the same scaling behavior as the term of O ($_n^0$), Eq. (2.12a). The same is true for all higher correlation functions. It is easy to show that the zero-loop contribution to f $^{(1)}g_{dis}$ goes like $_n=q^{21-2}$, while the one-loop contribution goes like q^d ($^{(21-2)}$). Anticipating again that

 $_{\rm n}$ scales like $q^{\rm d}$ at criticality, these two contributions have the same scaling behavior for all values of 1. All higher loop contributions will be less in portant, as we have seen above. A lso, higher orders in an expansion in powers of can be neglected, since $_{\rm n}$ q^2 in the diffusive propagators. Hence, each additional power of $_{\rm n}$ will lead to a factor that scales like $q^{\rm d}$ ² at criticality and is less relevant than the term s of 0 ($_{\rm n}^{\rm o}$) and 0 ($_{\rm n}$). We thus conclude that the most relevant term of 0 (M $^{\rm l}$) in the GLW functional has a coe cient u $_{\rm l}$ that behaves e ectively like

$$u_1 q^{d 2(1 1)}$$
: (2.18)

This covers both the term s of O ($_{n}^{0}$) and O ($_{n}$), and all higher powers of $_{n}$ are less in portant. The leading term for q ! 0, shown in Eq. (2.18), comes from the contribution of the l-th m on ent to the cum ulant X ⁽¹⁾, i.e. from f ⁽¹⁾g_{dis}, while the other contributions, i.e. the subtraction term s in a given cum ulant, are less divergent. However, due to the frequency structure of these terms s that was explained above using the example of X ⁽⁴⁾, it is not obvious that they are unim portant for the critical behavior. W e w ill analyze this point in the next section, and will nd that only the subtraction term in the quartic cum ulant, which is given explicitly in Eq. (2.17), is im portant in that respect and thus needs to be kept.

III. THE CRITICAL BEHAVIOR

In the rst part of this section we discuss the critical behavior of the Gaussian part of the theory de ned by Eqs. (2.8) - (2.17). The renorm alization group properties of the Gaussian xed point are also discussed. We then analyze the non-Gaussian terms in the eld theory, and show that they are irrelevant, in the renorm alization group sense, with respect to the Gaussian xed point for all dimensions d > 2, except for a marginal operator in d = 4. This implies that the Gaussian theory yields the exact critical behavior for all of these dim ensions, except for logarithm ic corrections to scaling in d = 4 and d = 6that are discussed in Appendix B.W e then construct the equation of state near the critical point, which requires a more detailed know ledge of the non-Gaussian term s in the eld theory since it is determ ined in part by dangerous irrelevant variables. W e conclude this section with a discussion of the speci c heat near the quantum critical point, and with a discussion of the quantum -to-classical crossover behavior.

A.The Gaussian xed point

A coording to Eqs. (2.8) - (2.12), the G aussian part of is,

$${}_{2} \mathbb{M} \models \frac{1}{2} X X \\ {}_{q} !_{n}$$

$$+ a_{2} q^{2} + a_{!} j!_{n} j = q^{2} M (q; !_{n}); (3.1a)$$

where

$$t_0 = 1$$
 _{t s} (q ! 0; !_n = 0) ; (3.1b)

is the bare distance from the critical point, and a_d_2 , a_2 , and a_1 are positive constants.

We rst analyze the critical behavior in plied by Eqs. (3.1). Later we will show that for d > 2 uctuations are irrelevant, and the critical behavior found this way is exact for these dimensions. By inspection of the G aussian LGW functional in Eq. (3.1a) one obtains,

$$= \begin{array}{ccc} 1 = (d & 2) & \text{for } 2 < d < 4 \\ 1 = 2 & \text{for } d > 4 \end{array} ; \quad (3.2a)$$

$$= \begin{bmatrix} n & 4 & d & \text{for } 2 < d < 4 \\ 0 & \text{for } d > 4 \end{bmatrix} ;$$
 (3.2b)

$$z = {n \atop 4} {n \atop 6 \text{ for } 2 < d < 4} {1 \atop 4 \atop 6 \text{ for } d > 4} : (3.2c)$$

Here is the correlation length exponent, de ned by

t , with t the dimensionless distance from the critical point. is the exponent that determ ines the wavenum ber dependence of the order parameter susceptibility at criticality, $lM_a(q;0)M_a(q;0)i \ q^{2+}$. z is the dynam ical scaling exponent that characterizes critical slow ing down by relating the divergence of the relaxation time, $_r$, to that of the correlation length, $_r$ z .

Let us discuss, for later reference, the critical behavior given by Eqs. (3.1) and (3.2) from a renorm alization group point of view. Let b be the renorm alization group length rescaling factor. Under renorm alization, all quantities change according to A ! A (b) = $b^{[A]}A$, with [A] the scale dimension of A. The scale dimension of the order parameter is,

$$[M (q;!_n)] = 1 + =2;$$
 (3.3a)

or, equivalently,

$$[M (x;)] = (d + 2) = 2 : (3.3b)$$

At the critical xed point, a_1 and either a_{d_2} (for 2 < d < 4), or a_2 (for d > 4) are not renormalized, i.e. there scale dimensions are zero. Using this, and [q] = 1, $[!_n] = z$ immediately yields Eqs. (3.2b, 3.2c). Equation (3.2a) follows from the relevance of t_0 , or its renormalized counterpart, t, at the critical xed point. That is, the scale dimension of t is positive and given by 1 = [t] = 2 = d 2.

B.The non-Gaussian term s

We now show that all of the non-Gaussian terms in the eld theory are renorm alization group irrelevant with respect to the Gaussian xed point discussed in the last subsection. Let us rst consider the term of order M 3 . From Eq. (2.13c) we see that the most relevant coe cient at that order is $u_3^{(d-4)}$ for d < 4, and $u_3^{(0)}$ for d > 4. For sim plicity, we will use the sym bolu₃ for them ost relevant coe cient in a given dimension, i.e. u $_3$ denotes $u_3^{(d\ 4)}$ for d < 4, and $u_3^{(0)}$ for d > 4. For d < 4 we then have to assign a scale dimension to the cuto wavenumber q. The most obvious choice is to identify q with the inverse correlation length, 1, which makes [q] = 1. While we will see later that this identication is not correct for all values of d, it will turn out that it provides an upper lim it for [q]. Assuming, then, [q] 1, which will be justied in Sec. IIIC below, and using Eq. (3.3), we see that the scale dimension of the elective coel cient of the term of order M 3 is bounded by,

$$[u_3]$$
 (d 2)=2 : (3.4)

Similarly, using Eqs. (2.15d) and (3.3), one sees that the coe cient u $_4$ in Eq. (2.15a) has a scale dimension bounded by,

$$(d 2)$$
 for $2 < d < 4$
[u₄] 2 (d 3) for $4 < d < 6$; (3.5a)
d for $d > 6$

and that the scale dimension of v_4 in Eq. (2.17) is,

$$[v_4] = \frac{1}{4} dj :$$
 (3.5b)

Here again we denote the most relevant coe cient in Eq. (2.15d) by u_4 for sim plicity. Equations (3.4) and (3.5) in ply that the cubic and quartic terms in the eld theory are renorm alization group irrelevant with respect to the G aussian xed point for all d > 2 except for d = 4, where the coe cient v_4 is a marginal operator. As we explained after Eq. (2.17), v_4 relects the Yandom mass' contribution to the action of the disordered magnet. We stress that this operator, while being strongly relevant with respect to the clean G aussian xed point, is not relevant with respect to the G aussian xed point of the present LGW functional.

It is an easy matter to analyze the behavior of the higher order terms in the Landau expansion. The coe cient of the general term of order M 1 in the LGW functional has a scale dimension bounded by,

1

This holds for the pure m om ent contribution to the 1-th cum ulant, and we see that all of the u_1 are irrelevant for d > 2. For the coe cients of the subtraction terms in the

cum ulants one easily convinces oneself that, while their scale dimension initially increases with d increasing from d = 2 (as does the scale dimension of v_4 , see Eq. (3.5b)), it stays negative for all d > 2. All of these terms are therefore irrelevant operators as well. We conclude that for d > 2 there is a critical G aussian xed point corresponding to a phase transition with G aussian exponents (except for logarithm ic corrections to the G aussian critical behavior in d = 4 due to the marginal operator v, and, as we will see later, also in d = 6), while for d = 2 the non-G aussian term s are potentially relevant. We will see in Sec. IIIC below that the inequality in Eq. (3.5c) is actually an equality for 2 < d < 4, so that d = 2 is the upper critical dimension, and in d = 2 an in nite number of operators become marginal.

C. The m agnetization, and the m agnetic susceptibility

A lthough u_4 is an irrelevant operator for d > 2, it is dangerously irrelevant¹⁸ for the magnetization, since it determ ines the critical behavior of the average magnetization, m, as a function of t and an external magnetic eld H. The technical reason for this is that m is a singular function of u for u ! 0. Schem atically, the equation of state in mean-eld theory is of the form,

$$tm + u_4 m^3 = H$$
; (3.6)

where we have suppressed all num erical prefactors. A ccording to Eq. (2.15d), u_4 diverges for d < 6 as q^d ⁶. Furtherm ore, if we were to keep higher term s of order m¹ in the equation of state, their coe cients would diverge as q^d ²¹. This in plies that the cuto q scales like m ¹⁼², and e ectively Eq. (3.6) reads,

$$tm + um^{d=2} + u_4^{(0)}m^3 = H$$
; (3.7)

with $u_4^{(0)}$ from Eq. (2.15d), and u another nite coefficient. From Eq. (3.7) we immediately obtain the exponents and , de ned as m (t; H = 0) t, m (t = 0; H) H¹⁼,

$$= \begin{array}{ccc} 2=(d & 2) & \text{for } 2 < d < 6 \\ 1=2 & \text{for } d > 6 \end{array} ; \quad (3.8a)$$

In d = 6 logarithm ic corrections to scaling occur, see Appendix B.

Above we have used a general scaling argument to obtain Eq. (3.7). For small disorder, the same result can also be derived explicitly by means of an in nite resum – mation. A smentioned after Eq. (3.6), the term of 0 (m³) with its divergent coe cient u₄ q^{d 6} in Eq. (3.6) is only the rst in an in nite series of terms that behave

like q^{d 21m¹. Calculating the prefactors of the divergent coe cients, one realizes that the divergencies are the consequence of an illegal expansion of an equation of state of the form}

tm +
$$\frac{1}{V} \bigvee_{k}^{X} T \bigvee_{|_{n}}^{X} \frac{\text{const } m^{3}}{[(!_{n} + k^{2})^{2} + m^{2}]^{2}} = H$$
 : (3.6')

Perform ing the integral one recovers Eq. (3.7).

Next we determ ine the functional form of the equation of state at nonzero temperature in order to obtain a scaling equation for m as a function of t, H, and T. This can most easily be done by utilizing Eq. (2.12b). From Eq. (2.12a) it follows that the tm term in the equation of state has a correction of the form m $(q^2 + T)^{(d-2)=2}$ m $(m + T)^{(d-2)=2}$, where we have used q^2 m as explained after Eq. (3.6). Similarly, the term um³ in Eq. (3.6) with u q^{d-6} gets replaced by m³ $(m + T)^{(d-6)=2}$. At T = 0 we recover Eq. (3.7). For T < m in suitable units, there are corrections of 0 (T=m) to the term m^{d=2} in that equation, while for T > m, t gets replaced by t + T¹⁼². All of these observations can be summarized in the follow ing hom ogeneity law,

$$m(t;T;H) = b = m(tb^{\perp};Tb^{\perp};Hb^{\perp});$$
 (3.9a)

with

S in ilarly, the magnetic susceptibility, $\ _{m}$, satis es a homogeneity law ,

$$_{m}$$
 (t;T;H) = b = $_{m}$ (tb¹⁼;Tb = ;Hb =) ; (3.10a)

with

$$=$$
 (1) $=$ 1 : (3.10b)

The Eqs. (3.9) and (3.10) warrant some discussion. The scaling of T in these equations follows directly from Eq. (2.12b). The e ective scale dimension of T in m and $_{\rm m}$ is therefore 2 and not z. The salient point is that z is determined by the scaling of n or T with q in the Gaussian action, and hence in the critical propagator. How ever, the magnetization is calculated at n = q = 0, and its leading tem perature dependence is determ ined by the diusive modes, which feature n T q², rather than by the critical ones. This leads to [T] = -, with as given in Eq. (3.9b). The proper interpretation of is that of a crossover exponent associated with the crossover from the quantum to the therm al xed point that occurs at any T > 0. Since z > =, the critical scaling T ß would be the dom inant tem perature dependence ifm and m depended on the critical modes. That they do not can also been seen from a determ ination of the magnetic susceptibility directly from the Gaussian action: Recognizing that the coe cient of M^{2} in 2, Eq. (3.1a), is the inverse spin susceptibility, and using Eq. (2.12b) again, we obtain

$$_{m}$$
 (t;T) = $\frac{1}{t+T^{1=2}}$; (3.10c)

in agreem ent with Eqs. (3.10a, 3.10b).

We are now in a position to determ ine the exact scale dimension of u_4 , and of the other coe cients in the eld theory, and to thus verify the assumption made in the last subsection. As we have seen after Eq. (3.6), the cuto q scales like m¹⁼², so that $[q] = [m]_e = 2$, where $[m]_e = =$ is the elective scale dimension of m, i.e. the scale dimension after the elects of the dangerous irrelevant variable u_4 have been taken into account. From Eqs. (3.8a), (3.2a) we see that $[m]_e = 2$, which justiles the assumption made in Sec. IIIB that led to the upper bounds on the scale dimensions of the u_1 . Repeating the power counting arguments that led to the inequalities, Eqs. (3.4) and (3.5a), we obtain

$$[u_3] = (d 2) = 2;$$
 (3.4')

and

$$\begin{bmatrix} (d & 2) & \text{for } 2 < d < 4 \\ [u_4] = & (d^2 & 12) = (d & 2) & \text{for } 4 < d < 6 & \text{: } (3.5a') \\ d & & \text{for } d > 6 \end{bmatrix}$$

The exact scale dimension of the general coe cient u₁, if desired, can be obtained by the same argument. Again, the upper bound given in Eq. (3.5c) is equal to the exact value for 2 < d < 4. These results complete the proof that d = 2 is the upper critical dimension for our problem, and that an in nite number of operators become marginal in d = 2, and relevant in d < 2.

Finally, we mention how to reconcile the value for the exponent , Eq. (3.8a), with scaling. Putting T = H = 0 for simplicity, but keeping the dependence of m on u_4 explicitly, and using Eq. (3.3b), we write

$$m(t;u_4) = b^{(d+2)=2} m(tb^{1=};u_4b^{[u_4]})$$
 : (3.9a')

From Eq. (3.6) we know that m $u_4^{1=2}$. Using this in Eq. (3.9a) changes the scale dimension of m from [m] = (d + 2)=2 to an electrive value, [m]_{eff} = [m] [u_4]=2. W ith Eq. (3.5a') we then obtain [m]_{eff} = = with the correct values of and .

D.The speci cheat

The scaling equation for the speci c heat is determ ined by the sum of the mean-ekl and the Gaussian uctuation contribution to the free energy density, f. Them eanekl contribution follows immediately from Eq. (3.7). The Gaussian uctuation contribution, f_G , which gives the leading nonanalyticity at the critical point, can be calculated by standard methods.¹⁹ Neglecting an uninteresting constant contribution to f_G , we obtain,

$$f_{G} = \frac{T}{2V} \sum_{q;!_{n}}^{X} 2 \ln H = m + a_{d 2} q^{d 2} + a_{2} q^{2} + a_{1} j!_{n} j = q^{2}$$

$$+ \ln x_{d} H = m (x_{d} 1)t + a_{d 2} q^{d 2} + a_{2} q^{2} + a_{1} j!_{n} j = q^{2} : (3.11)$$

Here $x_d = d=2$ for 2 < d < 6, and $x_d = 3$ for d > 6. The speci c heat coe cient v_i is conventionally de ned by,

$$v = c_v = T = 0^2 f = 0 T^2$$
 : (3.12)

Again we are interested only in scaling properties and not in exact coe cients. Schematically, Eqs. (3.11) and (3.12) give,

$$= \int_{0}^{Z} dq \frac{q^{d-1}}{T + q^{d} + q^{4} + H q^{2} = m} ; \qquad (3.13)$$

with an ultraviolet cuto.

V

Several points should be noted. First, for all d that obey 2 < d < 4, v given by Eq. (3.13), or exactly by Eqs. (3.11) and (3.12), is logarithm ically singular for T;H ! 0. This d-independent logarithm ic singularity is som ew hat unusual. W egner has discussed how logarithm ic corrections to scaling arise if a set of scale dim ensions ful lls som e resonance condition.²⁰ In the present case the appearance of a logarithm can be traced to the fact that the scale dimension of the free energy, d + z = 2zfor 2 < d < 4, is a multiple of the scale dimension of T, which is z = d in this region. The unusual feature of the logarithm appearing in a range of dimensions, rather than only for a special value of d, is due to the dynam ical exponent being exactly d in that range. Second, in Eq. (3.13) two di erent tem perature scales appear. The rst two terms in the denom inator indicate that ^d, as one would expect from dynam ical scaling. Т However, the last term in Eq. (3.13) contains the magnetization, which in turn depends on the crossover tem -², see Sec. IIIC above. These two perature scale, T features in ply that the scaling equation for v should be written,

$$_{V}$$
 (t;T;H) = (4 d) lnb
+F (tb¹⁼;Tb²;Hb⁼;Tb²) : (3.14)

Since z > 2, one can form ally ignore the fourth entry in the scaling function since it is subleading compared to the second entry. The corrections to the resulting theory can be considered as corrections to scaling'. Notice that in contrast to the magnetization and the magnetic susceptibility, the speci c heat does depend on the critical modes, and hence contains the critical temperature scale. A s mentioned in the last subsection, the latter is dom inant when it is present, and v provides an example for that.

IV . D ISC U SSIO N

A. Theoretical aspects

In this paper we have shown that in disordered itinerant quantum ferrom agnets the di usive nature of the electrons leads to long-range interactions between spin uctuations in an order parameter eld theory. As for classical models with long-range interactions,²¹ the critical behavior of this eld theory can be determ ined exactly. For d > 6, standard mean-eld results are obtained, but for 2 < d < 6 one nds nontrivial critical behavior with dimensionality dependent exponents. For d 2 our approach breaks down because the electrons are localized, and because in our eld theory an in nite num ber of operators becom e m arginal in d = 2. The exact critical exponents for d > 2 are given by Eqs. (3.2), (3.8), and (3.10b), and the scaling properties of som e of the more interesting physical properties are given by Eqs. (3.9), (3.10a), and (3.14). In this subsection we discuss various aspects of these results that have not been covered yet.

First of all, there is an important conceptual question that should be considered. In our approach we have assum ed that it is sensible to construct an order param eter eld theory to describe the critical behavior of the order parameter. In general this procedure will break down if there are other soft or slow modes that couple to the order parameter uctuations. That is, a more complete low energy theory m ight be needed. In the present case, the di usons that lead to the nonanalyticities in the bare eld theory and to, e.g., Eqs. (2.12) and (2.15) are such soft modes. One should ask why we were able to proceed with an order parameter description anyway, without running into unsum ountable di culties due to the additional soft modes. A technical answer is that the diffusons did create problem s, nam ely divergent coe cients in the LGW functional, but that for the present problem these di culties could be dealt with. Nevertheless, one might wonder what the theory would look like if the criticalm odes and soft di usion m odes were treated on a more equal footing.

W ithout realizing it, we have previously addressed the above question. Early work on the metal-insulator transition in disordered interacting electron systems showed that in two-dimensional systems without impurity spin-

ip scattering, the triplet interaction scaled to large values under renorm alization group iterations.²² This was interpreted, incorrectly as it turned out later, as a signature of localm om ent form ation in all dimensions.²³ Subsequently, the present authors studied this problem in some detail.²⁴ W e were able to explicitly resum the perturbation theory and show that at a critical value of the interaction strength, or of the disorder, there is a bulk, therm odynam ic phase transition. The physicalm eaning of this phase transition was obscure at the time since no order parameter had been identi ed, and its description

was entirely in terms of soft di usion modes. However, the critical exponents obtained are identical to those obtained here for the quantum ferrom agnetic phase transition, and in both cases logarithm ic corrections to scaling are found. Because the exponents in the two cases are identical, we conclude that the transition found earlier by us, whose physical nature was unclear, is actually the ferrom agnetic transition. One also concludes that our speculations about the nature of the ordered phase as an 'incompletely frozen spin phase' with no long-range magnetic order, were not correct. On the other hand, the techniques used in Ref. 24 allowed for a determ ination of the qualitative phase diagram as a function of dim ensionality, which our present analysis is not capable of. The theory given here not only explains the nature of the transition, but also explains why the critical behavior at that phase transition could be obtained exactly in three dimensions: The long-range nature of the interactions between the order parameter uctuations makes the critical phenomena problem exactly soluble. It is also interesting to note that the list of scaling scenarios for soft-mode eld theories for disordered interacting ferm ions given in Sec. IV of Ref. 8 included the present case, namely a transition to a ferrom agnetic state with an order parameter exponent = 2 for d < 4.

It should also be pointed out that our earlier theory depended crucially on there being electronic spin conservation. This feature would be lost of there were som e type of in purity spin ip scattering process. In that case, the soft m odes that lead to the long-range order param eter interactions acquire a mass or energy gap, and at su ciently large scales the interactions are e ectively of short range. The asym ptotic critical phenom ena in this case are described by a short-range, local order param eter eld theory with a random mass, or temperature, term . In this case the random mass term is relevant with respect to the Gaussian xed point analogous to the one discussed here, which underscores the important role that is played by the order param eter being conserved in our model. The quantum phase transition in a model where it is not, and where the random mass term is therefore relevant with respect to the analogue of our G aussian xed point, is discussed elsew here.²⁵ W e also m ention that the e ect of ferm ionic soft modes on the ferrom agnetic phase transition in clean system s has been discussed recently in Ref.3.

Even though we quote exponent values form ally for all d > 2, it should be mentioned that the region of validity of our analysis shrinks to zero as d approaches 2. As mentioned in Sec. IIC, the reference system has all of the characteristics of the system described by the full action S, except that it must not undergo a phase transition lest our separation of modes that is in plicit in our singling out S^t_{int} for the decoupling procedure break down. This requirement puts restrictions on the parameter values for which our procedure works. For instance, we cannot go to arbitrarily large disorder (at xed d) without triggering a metal-insulator transition within the reference sys-

tem . For d! 2 the m etal-insulator transitions occurs at smaller and smaller values of the disorder, and in d = 2 one obtains a very complicated, and unsolved, situation where various uctuations compete with each other.

We nally discuss why some of our results are in disagreem ent with Sachdev's² recent general scaling analysis of quantum phase transitions with conserved order param eters. For instance, it follows from our Eqs. (3.10, 3.14) that the W ilson ratio, de ned as W = $(m = H) = (C_V = T)$, diverges at criticality rather than being a universal num ber as predicted in Ref. 2. Also, for 2 < d < 4 the function F in Eq. (3.14), for t = 0 and neglecting corrections to scaling, is a function of T=H , in agreement with Ref. 2, but for d > 4 this is not the case. The general reason for this breakdown of general scaling is that we work above an upper critical dim ensionality, and hence dangerous irrelevant variables have to be considered very carefully, and on a case by case basis. This caveat is particularly relevant for quantum phase transitions since they tend to have a low upper critical dimension. It is well known that a given irrelevant variable can be dangerous with respect to some observables but not with respect to others. Speci cally, in our case the dangerously irrelevant variable u₄ a ects the leading scaling behavior of the magnetization, but not that of the specic heat coe cient, which leads to the divergence of the W ilson ratio. A simple example of this phenom enon is provided by classical ⁴-theory in d > 4, where the dangerous irrelevant variable u (the coe cient of the 4-term) a ects the scale dimension of the magnetization, but not that of the speci c heat.¹⁹ In classical ⁴-theory this point is obscured by the fact that the saddle-point contribution to the speci cheat contains a discontinuity. This is often expressed as = 0, w ith

the specie c heat exponent. However, the approach to the discontinuity is described by the suggested by hyperscaling, namely = 2 d=2, see ch. V II.4 of Ref. 19. At the quantum FP the situation is clearer, since the saddle-point contribution to C_V is subleading. It is also in portant to remember that di erent arguments of a scaling function can be a ected in di erent ways by one and the same dangerous irrelevant variable. Here, the elective scale dimension of H in the specie c heat is changed by u_4 (from (3d 2)=2 to d in 2 < d < 4), but that of T is not, since u_4 in ports only the subleading crossover temperature scale into $_V$ via the appearance of m in Eq. (3.13).

B.Experim ental aspects

In order to apply our theoretical results to experiments, one needs materials that show a transition from a param agnetic state to a ferrom agnetic one at zero tem – perature as a function of som e parameter x. O bvious candidates are magnetic alloys of the form $P_x F_1 \times w$ ith P a param agnetic metal, and F a ferrom agnetic one. Such

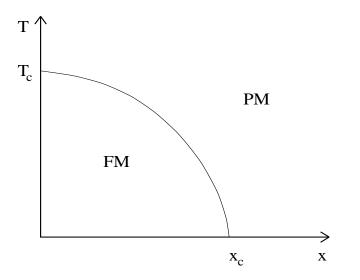


FIG.2. Schem atic phase diagram for an alloy of the form $P_x F_1_x \cdot T_c$ is the Curie temperature for the pure ferrom agnet F, and x_c is the critical concentration.

m aterials show the desired transition as a function of the composition parameter x; examples include F = N i and P = A l; G a.¹¹ The schematic phase diagram is shown in Fig.2.

One striking dierence between our results for the quantum ferrom agnetic phase transition at $(x = x_c; T =$ 0) and the classical or therm altransition for Heisenberg ferrom agnets are the num erical values of the exponents. For 3-d system s, our Eqs. (3.8) for instance predict = 2, while the corresponding value for the therm al transition is_r^{26} class 0:37. The large di erence between the classical and the quantum value should be easily observable if it was possible to measure the magnetization at a sufciently low temperature as a function of x in order to observe the crossover between quantum and classical critical behavior in the vicinity of x_c . One possible way to do such an experiment would involve the preparation of m any sam ples with di erent values of x over a sm all region of x. It m ight also be possible to probe the m agnetic phase transition by using the stress tuning technique that was used to study them etal-insulator transition in Sip.²⁸ A ternatively, one could prepare a sample with a value of x that is as close as possible to x_{c} , and measure the magnetic eld dependence of the magnetization, extrapolated to T = 0, to obtain the exponent . Again, there is a large di erence between our prediction of = 1.5 in d = 3, and the classical value _{class} 4:86.

A nother possibility, that does not involve an extrapolation to T = 0, is to measure the zero-eld magnetic susceptibility as a function of both $t = jx = x_c j$ and T. Equation (3.10a) predicts

$$_{m}$$
 (t;T) = T $^{1=2}$ f (T=t²) : (4.1)

Here f is a scaling function that has two branches, f^+ for $x > x_c$, and f for $x < x_c$. Both branches ap-

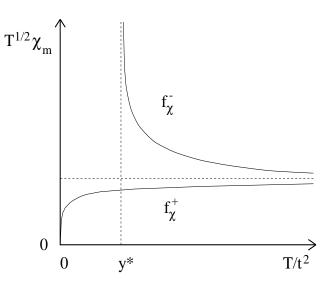


FIG.3. Schem atic prediction for a scaling plot of the m agnetic suscteptibility.

proach a constant for large values of their argument, f (y ! 1) = const: For sm all arguments, we have $p \overline{y}$, while f diverges at a nonzero value f⁺ (y ! 0) y of its argum ent that signalizes the classical transition, f (y ! y) (y y) ^{class}, with class 1:39 the susceptibility exponent for the classical transition. Our prediction is then that a plot of $m T^{1=2}$ versus $T = t^2 w$ ill yield a universal function the shape of which is schematically shown in Fig. 3. Notice that the exponents are known exactly, so the only adjustable param eter for plotting experim ental data will be the position of the critical point. This is on sharp contrast to some other quantum phase transitions, especially metal-insulator transitions, where the exponent values are not even approximately known, which makes scaling plots alm ost meaningless.²⁹

F inally, one can consider the low tem perature behavior of the speci c heat. A coording to Eq. (3.14), as the tem – perature is lowered for $x > x_c$ the leading tem perature dependence of the speci c heat will be

$$c_V$$
 (T) T ln T : (4.2a)

At criticality this behavior will continue to T = 0, while for $x > x_c$ it will cross over to

$$c_V$$
 (T) (lnt) T : (4.2b)

For $x < x_c$ one will encounter the classical H eisenberg transition where the speci cheat shows a nite cusp (i.e., the exponent < 0).

ACKNOW LEDGM ENTS

We thank the TSRC in Telluride, CO for hospitality during the 1995 Workshop on Quantum Phase Transitions, where part of this work was perform ed, and the participants of the workshop for stim ulating discussions. This work was supported by the NSF under grant num – bers DMR -92-17496 and DMR -95-10185.

APPENDIX A:THE WAVENUMBER DEPENDENT SPIN SUSCEPTIBILITY

Here we calculate the wavenum ber dependent spin susceptibility in a disordered interacting Ferm i system. In term softhe Q-matrix eld theory reviewed in Ref.8, the spin susceptibility reads,

$$\begin{array}{c} X & X \\ S(q; n) & ()^{r} T & {}^{3}_{r} Q_{m_{1}+n_{m_{1}}}(q) \\ r = 0;3 & m_{1};m_{2} \\ & {}^{3}_{r} Q_{m_{2}-n_{m_{2}}}(q) : (A1) \end{array}$$

The classical matrix eld Q com prises two ferm ionic degrees of freedom , and a generalm atrix elem ent $_{\rm r}^{\rm i} {\rm Q}_{\rm nm}$ has six indices: i is the spin index (with i = 1;2;3 the spin triplet channel), r = 0;3 denotes the particle-hole channel (r = 1;2 would be the particle-particle channel), n;m are M atsubata frequency indices, and ; are replica indices. The matrix elements with nm < 0 describe the soft m odes, i.e., the particle-hole excitations, while those with nm > 0 are massive. For explicit calculations it is convenient to consider the nonlinear -m odel version of the Q - eld theory, 27,8 where the massive modes are integrated out. In the resulting e ective model, $Q^2 = 1$, and a loop expansion can be set up by expanding all Q in terms of $q_{nm} = (nm) Q_{nm}$. The contribution of $0 (q^2)$ to Eq. (A1) vanishes for n = 0 and hence does not contribute to $_0(q) = _s(q; n = 0)$. The one-loop contribution, which is the term of $0 (q^4)$, gives

$$\begin{array}{c} {}_{0}(\mathbf{q}) \quad \frac{1}{V} \begin{array}{c} X & X \\ T & {}_{n} D_{n}^{t}(\mathbf{k}) D_{n}(\mathbf{k}) \\ {}_{k} & {}_{n} \end{array} \\ D_{n}(\mathbf{k} \mathbf{q}) \quad D_{n}^{t}(\mathbf{k} \mathbf{q}) \quad : \qquad (A 2a) \end{array}$$

Here D_n and D_n^t are the di usive propagators of the theory.⁸ Their structure is

$$D_n(k) = 1 = (k^2 + D^{-1}!_n)$$
; (A 2b)

with D a di usion coe cient. D $_{n}^{t}$ has the same structure, with D replaced by D t $\stackrel{\bullet}{\bullet}$ D. Since we are not interested in prefactors, we do not have to specify either D and D t , or the prefactor in Eq. (A 2a). For the reasons discussed at the end of Sec. IIC, the one-loop term su ces to calculate the leading infrared wavenum ber dependence of 0. Schem atically, Eqs. (A 2) yield,

$$\int_{q}^{Z} dk k^{d-1} d! \frac{!}{(k^{2} + !)^{3}} ; \quad (A3)$$

with an ultraviolet cuto , from which one readily obtains Eq. (2.12a).

APPENDIX B:LOGARITHM IC CORRECTIONS TO SCALING IN D = 4 AND D = 6

There are three distinct mechanisms that produce logarithm ic corrections to scaling: (1) M arginal operators, (2) W egner resonance conditions between a set of scale dimensions, and (3) logarithm ic corrections to the scale dimension of a dangerous irrelevant operator. The st two mechanism are well know n^{20} The third is operative only above an upper critical dimension, and is therefore of particular interest for quantum phase transitions.

In the present case, logarithm ic corrections to scaling arise due to all three of these m echanisms. The second one produces corrections to the scaling of the speci c heat in all dimensions 2 < d < 4, as was discussed in Sec. IIID. The rst one is operative in d = 4, where v_4 is a marginal operator, see Eq. (3.5b). If desired, the resulting corrections to scaling can be worked out using standard techniques.²⁰ F inally, the third m echanism produces corrections to scaling in d = 6. A coording to Eq. (2.9), the coe cient u_4 lnq in d = 6. V ia Eq. (3.6) or (3.7) this leads, for instance, to a leading behavior of the spontaneous magnetization,

m (t; H = 0)
$$\frac{t^{1=2}}{\ln (1=t)}$$
; (B1)

and at the critical point we have

m (t = 0; H)
$$\frac{H^{1=3}}{[\ln (1=H)]^{1=3}}$$
 : (B2)

O ther consequences, e.g. for the speci c heat in a magnetic eld, can be easily worked out.

- ¹ J.A. Hertz, Phys. Rev. B 14, 1165 (1976), and references therein.
- ² S.Sachdev, Z.Phys.B 94, 469 (1994).
- ³ T.Vojta, D.Belitz, R.Narayanan, and T.R.K irkpatrick, unpublished (cond-m at/9510146).
- ⁴ T. Vojta, D. Belitz, R. Narayanan, and T. R. Kirkpatrick, unpublished.
- ⁵ A. J. M illis, Phys. Rev. B 48, 7183 (1993); S. Sachdev, A. V. Chubukov, and A. Sokol, Phys. Rev, B 51, 14874 (1995).
- ⁶ This follows from the Harris criterion, A.B.Harris, J.Phys. C 7, 1671 (1974), and has been rigorously proven by J. Chayes, L.Chayes, D.S.Fisher, and T.Spencer, Phys. Rev.Lett. 57, 2999 (1986).
- ⁷ For a review, see, P.A. Lee and T.V. Ram akrishnan, Rev. M od. Phys. 57, 287 (1985).
- ⁸ For a review, see, D. Belitz and T. R. Kirkpatrick, Rev. M od. Phys. 66, 261 (1994).

- ⁹ See, e.g., J.W. Negele and H. Orland, Quantum Many-Particle System s, Addison W esley (New York 1988).
- ¹⁰ See, e.g., A. A. Abrikosov, L. P. Gorkov, and I. E. D zyaloshinski, M ethods of Quantum Field Theory in Statistical Physics (D over, New York 1975).
- ¹¹ N.F.M ott, M etal-Insulator Transitions, Taylor & Francis, (New York 1990).
- ¹² See, e.g., K.G.W ilson and J.Kogut, Phys.Rep. 12, 75 (1974).
- ¹³ For a pedagogical explanation of the replica trick, see, e.g., G.Grinstein in Fundamental Problems in Statistical Mechanics V I, edited by E.G.D.Cohen, North Holland (Amsterdam 1985).
- ¹⁴ The term weak localization' is ill-de ned, and often m isunderstood. Here we use it to refer to the nonanalytic behavior of electronic correlation functions in the lim it of zero m om entum and/or frequency that is induced by quenched disorder, or by a com bination of interactions and quenched disorder, and that occurs even if the system is far from any kind of m etal-insulator transition. The physical reason for these nonanalyticities is the di usive m otion of the electrons in the presence of quenched disorder; for a detailed discussion see, e.g., R efs. 7 and 8.
- ¹⁵ T.R.K inkpatrick and D.Belitz, Phys. Rev. B 41, 11082 (1990).
- ¹⁶ T his is a consequence if this correlation function being disconnected with respect to the quantum m echanical average. N otice that it is a function of three positions, though, since it is connected with respect to the disorder average.
- ¹⁷ A. Jagannathan, E. Abraham s, and M. J. Stephen, Phys. Rev. B 37, 436 (1988).
- ¹⁸ M.E.Fisher, in Advanced Course on Critical Phenomena, edited by F.W. Hahne, Springer (New York 1983).
- ¹⁹ See, e.g., S.K. Ma, Modern Theory of Critical Phenomena, (Ben jam in, Reading, MA 1976).
- ²⁰ F.J.W egner, in Phase Transitions and Critical Phenom ena, vol.6, edited by C.D om b and M.S.G reen (A cadem ic, N ew York 1976).
- ²¹ M .E.Fisher, S.K.M a, and B.G.Nickel, Phys.Rev.Lett. 29, 917 (1972).
- ²² C. Castellani, C. D iCastro, P. A. Lee, M. Ma, S. Sorella, and E. Tabet, Phys. Rev. B 30, 1596 (1984); A. M. Finkel'stein, Z. Phys. B 56, 189 (1984).
- ²³ A. M. Finkel'stein, Pis'm a Zh. Eksp. Teor. Fiz. 86, 367 (1984) [JETP Lett. 40, 796 (1984)]; C. Castellani, C. Di-Castro, P. A. Lee, M. Ma, S. Sorella, and E. Tabet, Phys. Rev. B 33, 6169 (1986).
- ²⁴ T. R. K irkpatrick and D. Belitz, J. Phys. C ond. M att. 2, 5269 (1990); Phys. Rev. B 45, 3187 (1992); D. Belitz and T. R. K irkpatrick, Phys. Rev. B 44, 955 (1991). The logarithm ic corrections to scaling found in this work were m ore com plicated than those in the present paper. We believe this is due to the fact that of the two integral equations in the previous work only one was exact.
- ²⁵ T. R. Kirkpatrick and D. Belitz, unpublished (condm at/9509069).
- ²⁶ See, e.g., J. Zinn-Justin, Quantum Field Theory and Critical Phenom ena, Clarendon Press (Oxford 1989), ch. 25.4.
- ²⁷ A. M. Finkel'stein, Zh. Eksp. Teor. Fiz. 84, 168 (1983) [Sov. Phys. JETP 57, 97 (1983)].

- ²⁸ M. A. Paalanen, T. F. Rosenbaum, G. A. Thomas, and R.N. Bhatt, Phys. Rev. Lett. 48, 1284 (1982).
- ²⁹ D.Belitz and T.R.Kirkpatrick, Phys.Rev.B 52, 13922 (1995).