Role of surface anisotropy for magnetic impurities in electron dephasing and energy relaxation and their size effect

O. Újsághy^a, A. Jakovác^a, and A. Zawadowski^{a,b}

^a Budapest University of Technology and Economics,

Institute of Physics and Research group Theory of Condensed Matter

of Hungarian Academy of Sciences H-1521 Budapest, Hungary and

^b Research Institute for Solid State Physics, POB 49, H-1525 Budapest, Hungary

(Dated: February 8, 2020)

It was shown earlier that a magnetic impurity in a metallic host with strong spin-orbit interaction experiences a surface anisotropy of the form $H = K_d(\mathbf{nS})^2$ which causes size effects in the spin-dependent quantities for impurities with integer spin. Recently the electron dephasing and energy relaxation due to magnetic impurities have been extensively studied by experiments. In this letter it is shown that the surface anisotropy influences these quantities in a very different way for integer spin having a singlet ground state. That must result also in a strong size effect and may solve the puzzle between the concentrations obtained from the two kind of experiments.

PACS numbers: 73.23.-b,72.15.Qm,71.70.Ej

The size dependence of the Kondo effect [1, 2] was discovered more than ten years ago and since than it has been carefully studied experimentally [3, 4, 5, 6, 7, 8]. That cannot be attributed to the size of the Kondo screening cloud reduced by the size of the sample as only the energy separation of the metallic electron levels are relevant. That problem was resolved by the suggestion that the magnetic impurities in the metallic host with strong spin-orbit interaction experience a surface anisotropy [9]. The goal of the present letter is to point out the first time that the surface anisotropy can essentially influence the dephasing for integer spin and the energy relaxation is less sensitive in the energy range of 0.1-0.3meV.

In mesoscopic metallic systems the electron dephasing and energy relaxation are the central issues in understanding their transport properties [10]. The interest has been intensified by the debate over the saturation of dephasing at low temperature [11]. The dephasing is determined e.g. from measurements of magnetoresistance and Aharonov-Bohm rings in magnetic field [11, 12, 13] while the energy relaxation from transport in short wires by determining the non-equilibrium electron energy distribution by the Saclay group [14]. In many cases the deviations from the expectations of the theory of Altshuler, Aronov and coworkers [15] were attributed to the presence of magnetic impurities either implanted or contained by the starting material as contamination. In addition to the energy relaxation due to electron-electron, electron-phonon interaction the magnetic impurity mediated electron-electron interaction can play an essential role, which is supported also by new experiments in magnetic field [16]. It has been known since a long time [17] that such interaction is singular in the energy transfer E and recently Kaminski and Glazman [18] called the attention to similar $1/E^2$ singularity in the electronelectron scattering rate phenomenologically suggested by the Saclay group. Using that mechanism the electron transport is determined by the Boltzmann equation and

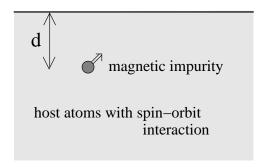


FIG. 1: The magnetic impurity at distance d from the surface.

compared with the experimentally determined electron distributions and the impurity concentrations were adjusted [19, 20, 21, 22, 23]. In some cases the estimated magnetic impurity concentrations using that method are much larger than those determined from the dephasing rate, even by two orders of magnitude. In AuPd samples with large spin-orbit interaction the size dependence of dephasing was also observed [13] where for smaller size the electron-electron interaction dominates while for larger samples there are additional scattering mechanism resulting in saturation. That trend is just the opposite what could be expected in case of additional scattering centers at the surface. In the following the possible role of surface anisotropy in these phenomena is discussed. Surface anisotropy:

For plane-like surfaces (see Fig. 1) the spin-orbit-induced surface anisotropy has the form [9]

$$H = K_d(\mathbf{nS})^2 \tag{1}$$

where **n** is the normal direction of the experienced surface element and **S** is the spin of the impurity. The anisotropy constant $K_d > 0$ is inversely proportional to the distance d measured from the surface. For thin films using the assumption that the to surfaces of the film contribute

additively, $K_d = \alpha(\frac{1}{d} + \frac{1}{t-d})$, α was obtained from fitting the Kondo resistivity of Au(Fe) and Cu(Fe) films as $\alpha = 247\text{ÅK}$ [24], of magnetoresistance of Au(Fe) films as $\alpha = 42\text{ÅK}$ [25], and from multilayer experiments on Au(Fe) films as $\alpha = 60\text{ÅK}$ [5]. The parameter α depends also on the disorder on the surface and in the bulk.

According to the anisotropy there are different splitting schemes for integer and half-integer spins. For integer spins (e.g. Fe, Cr S=2) the ground state is a singlet, whereas for half-integer spins (e.g. Mn S=5/2) it is a Kramers doublet. Thus for integer spins the anisotropy causes size effects e.g. in Kondo resistivity [1], magnetoresistance [3], thermopower [4], impurity spin magnetization [6], but for half-integer spins not [2, 7, 26]. It is demonstrated that there is a crucial difference between the case of integer and half-integer spin. That difference can be less pronounced for e.g. S=5/2 as the spin glass region is approached by increasing concentration as pairs or clusters can form which could have also integer spin showing size dependence [8].

Dephasing:

As the experiments are carried out at low temperature e.g. $T \sim 40 \text{mK}$, thus in thermal equilibrium most of the higher levels cannot contribute to any dynamics for impurities with large enough anisotropy, $K_d > kT$. In case of integer spins the impurity is frozen in a singlet ground state which cannot lead to dephasing, in contrary to the half-integer spin case where the lowest states form a doublet and they do dephasing. Samples with Fe implantation or contamination must show a strong size dependence in contrary to Mn.

Energy relaxation:

The non-equilibrium distribution function of a metallic wire with length L in the diffusive limit is determined by the Boltzmann equation

$$\begin{split} \frac{\partial f(\varepsilon, x)}{\partial t} &- \frac{1}{\tau_D} \frac{\partial^2 f(\varepsilon, x)}{\partial^2 x} + I_{coll.}(\{f\}) = 0 \\ I_{coll.}(\{f\}) &= \int dE \{f(\varepsilon)[1 - f(\varepsilon - E)]W(\varepsilon, E) \\ &- [1 - f(\varepsilon)]f(\varepsilon - E)W(\varepsilon - E, -E)\} \end{split}$$
 (2)

where $W(\varepsilon, E)$ is the scattering rate, $\tau_D = \frac{L^2}{D}$ is the diffusion constant, f is assumed not depending on the spin, and x denotes the position in the wire in the units of L. Starting with the solution without inelastic scattering mechanism

$$f^{(0)}(\varepsilon, x) = (1 - x)n_F(\varepsilon - \frac{eV}{2}) + xn_F(\varepsilon + \frac{eV}{2})$$
 (3)

and taking into account inelastic scattering in W, the Boltzmann equation can be solved self-consistently at least numerically.

Here we examine the effect of the surface anisotropy on the energy relaxation. Similar to the case of finite magnetic field [23] the first order processes contribute also to the scattering rate and the spin occupation numbers p_M s depend also on the voltage. Calculating them from the first order processes we solved the Boltzmann equation self-consistently using the following collision integral

$$I_{coll.}^{(2)}(\{f\}) = \int dE \int d\varepsilon' K_{MM'}^S(E,\varepsilon,\varepsilon',K_d) \left\{ p_M f(\varepsilon) f(\varepsilon') [1 - f(\varepsilon - E)] [1 - f(\varepsilon' + E + K_d M^2 - K_d M'^2)] - p_{M'} [1 - f(\varepsilon)] [1 - f(\varepsilon')] f(\varepsilon - E) f(\varepsilon' + E + K_d M^2 - K_d M'^2) \right\}$$
(4)

where the kernel $K_{MM'}^S$ describes electron-electron interaction mediated by Kondo impurities with surface anisotropy.

For simplicity we considered the S=1 case when the x-dependent p_M s are determined from the first order processes by

$$\frac{p_0}{p_1} = \frac{\int d\varepsilon f(\varepsilon, x) (1 - f(\varepsilon + K_d, x))}{\int d\varepsilon f(\varepsilon, x) (1 - f(\varepsilon - K_d, x))}$$
(5)

and $2p_1 + p_0 = 1$. The kernel in Eq. (4) can be calculated from the diagram Fig. 2 (a) in the Kondo model with

anisotropy [24]

$$H = \sum_{k,\sigma} \varepsilon_k a_{k\sigma}^{\dagger} a_{k\sigma} + K_d(\mathbf{nS})^2 + \sum_{\substack{k,k',\sigma,\sigma'\\MM'}} J_{MM'} \mathbf{S}_{MM'} (a_{k\sigma}^{\dagger} \boldsymbol{\sigma}_{\sigma\sigma'} a_{k'\sigma'}), \quad (6)$$

where $a_{k\sigma}^{\dagger}$ $(a_{k\sigma})$ creates (annihilates) a conduction electron with momentum k, spin σ and energy ε_k measured from the Fermi level, σ stands for the Pauli matrices and $J_{MM'}$'s are the Kondo couplings. The dependence of the interaction kernel $K_{MM'}^S$ on the energy transfer E for $\tau_K = \infty$ is $(E^2)^{-1}$, $(E \pm K_d)^{-2}$, $(E + K_d)^{-1} \cdot (E + K_d)^{-1}$ in different terms, respectively.

For sake of simplicity we used an appropriate constant value \tilde{J} instead of the renormalized Kondo couplings de-

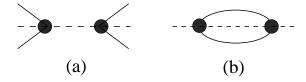


FIG. 2: The diagrams used for calculating (a) the kernel and (b) the Korringa lifetime of the impurity spin. The solid lines denote the conduction electrons, the dotted lines the impurity spin, and the blob is the Kondo coupling.

pending on M, M'. The influence of such an approximation was examined in a preceding self-consistent calculation without surface anisotropy [27]. There the renormalized coupling was calculated as the solution of the leading logarithmic scaling equation assuming similar resummation as in equilibrium and smeared by the spin spectral function with finite Korringa lifetime $\rho_s(\varepsilon) = \frac{1}{\pi} \frac{\frac{\hbar}{27K}}{\varepsilon^2 + \frac{\hbar^2}{L^2}}$.

The validity of the logarithmic approximation was always checked by plotting the actual Kondo coupling. From the numerical calculations we can conclude [27] that to get the same results it is a good approximation to replace the renormalized coupling in the kernel by an appropriately chosen constant value. Furthermore, the smearing of the renormalized coupling has very small effect [27] on the results for the parameters consistent with the experimental situation and our results were in complete agreement with Ref. [23].

As the weak dependence on the Korringa lifetime [28] τ_K of the impurity spin we used the value for $K_d = 0$ calculating it from the diagram Fig. 2 (b) as

$$\frac{\hbar}{2\tau_K(x)} = 2\pi(\rho_0 \tilde{J})^2 S(S+1) \int d\varepsilon (1 - f(\varepsilon, x)) f(\varepsilon, x).$$
(7

where ρ_0 is the conduction electron density of states for one spin direction.

At each step of the iteration solving the Boltzmann equation self-consistently, both the spin occupation numbers and the Korringa lifetime were calculated from the actual f.

The dependence of the distribution function on the strength of the anisotropy constant K_d is illustrated in Fig. 3. Increasing K_d first the energy transfer is getting larger but for larger K_d the ground state is frozen in, similar to the magnetic field dependence discussed in Ref. [23]. We can conclude that the contribution of magnetic impurities is enhanced or unchanged in case of finite anisotropy $K_d < eU$. For $K_d \sim 0.1-0.2$ K which is a good estimation for the strength of the anisotropy for the wires with width of ~ 45 nm and thickness of $\sim 85-110$ nm used in the experiments, the energy relaxation is only slightly affected by the anisotropy.

The comparison of our results to the experimental data on Cu wires at x=0.485 [16] can be seen in Fig. 4 for $U=0.1 \mathrm{mV}$ and $U=0.3 \mathrm{mV}$, as for Cu wires the impurities may be CuO on the surface having S=1

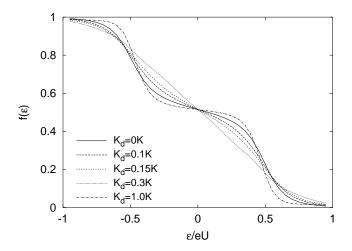


FIG. 3: The calculated distribution function at x=0.485 for different strength of the anisotropy constant K_d . The other parameters are $U=0.1 \mathrm{mV},\ c=8\mathrm{ppm},\ \rho_0\tilde{J}=0.11,\ \mathrm{and}$ $\tau_D=2.8\mathrm{ns}.$

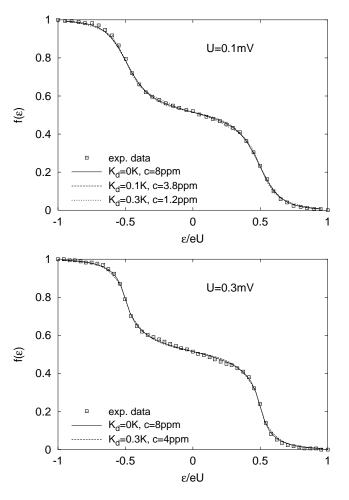


FIG. 4: Fit on the experimental data of Cu wires at x=0.485 [16] and $U=0.1 \mathrm{mV}$ (top) and $U=0.3 \mathrm{mV}$ (bottom) by the calculated distribution function for different K_d and c pairs. The other parameters are $\rho_0 \tilde{J}=0.11$ and $\tau_D=2.8 \mathrm{ns}$.

spin [29]. It is illustrated that good fit can be achieved with different K_d and c pairs, and the larger the c is the smaller the necessary K_d . For the calculations we used $\rho_0 \tilde{J} = 0.11$ and $\tau_D = 2.8$ ns.

The half-integer case must be very similar to the case without surface anisotropy because of the degeneracy, and only the spin dependent prefactors are different.

The two-level system (TLS) may result in somewhat similar behavior [30]. If $T << \Delta$, where Δ is the splitting, the dephasing is blocked. In the non-equilibrium case with applied voltage U ($\Delta < eU$) the spin dynamics reenters and could lead to dephasing [31] similarly to the anisotropy case. Similarly the energy relaxation becomes also possible but to get $\frac{1}{E^2}$ singularity at least two noncommuting couplings are needed [32], thus interaction describing electron screening and electron induced transition between the levels are required [33]. In this case the splitting must be small $\Delta < eU$, but the coupling can be weak enough to be outside the Kondo region. That may result in weak, metallic field independent contribution, what is suggested by the experiments [34].

In summary, the role of surface anisotropy was discussed for integer and half-integer spins in electron dephasing and energy relaxation. The two cases are very different having a singlet and a Kramers doublet ground state, respectively. In the first case for low temperature and thermal equilibrium the spin dynamics and therefore the dephasing are frozen out while in the out-of equilibrium metallic wire experiments that can reenter. That suggest a pronounced size dependence and very different concentration for the dynamically active impurities in the dephasing and the out-of-equilibrium wire experiments. In the case of half-integer spin these cannot be expected. Further careful experiments for the size dependence and implanted impurities are required.

Acknowledgments

We are grateful to N. O Birge, H. Grabert, J. Kroha, H. Pothier, and G. Zaránd for useful discussions. This work was supported by Hungarian grants OTKA F043465, T046303, T034243, TS040878, T038162, and grant No. RTN2-2001-00440.

- e.g. see A. Blachly and N. Giordano, Phys. Rev. B 51, 12537 (1995); J. F. DiTusa et al., Phys. Rev. Lett. 68, 678 (1992); G. Neuttiens et al., Europhys. Lett. 34, 623 (1996).
- [2] C. Roth et al., Phys. Rev. **B** 54, 534 (1996).
- [3] N. Giordano, Phys. Rev. **B** 53, 2487 (1996).
- [4] C. Strunk et al., Phys. Rev. Lett. 81, 2982 (1998).
- [5] T. M. Jacobs and N. Giordano, Phys. Rev. B 62, 14145 (2000).
- [6] E. Seynaeve et al., Phys. Rev. Lett. 85, 2593 (2000).
- [7] T. M. Jacobs and N. Giordano, Europhys. Lett. 44, 74 (1998).
- [8] N. Giordano and T. M. Jacobs, Physica B 280, 434 (2000).
- [9] O. Újsághy, A. Zawadowski, and B. L. Gyorffy, Phys. Rev. Lett. 76, 2378 (1996); O. Újsághy and A. Zawadowski, Phys. Rev. B 57, 11598 (1998).
- [10] for a review, see *Mesoscopic Phenomena in Solids*, ed. by B. L. Altshuler, P. A. Lee, and R. A. Webb (North-Holland, Amsterdam, 1991).
- [11] P. Mohanty, E. M. Q. Jariwala, and R. A. Webb, Phys. Rev. Lett. 78,3366 (1997); P. Mohanty and R. A. Webb, Phys. Rev. Lett. 84, 4481 (2000).
- [12] A. B. Gougam et al., J. Low Temp. Phys. 118, 447 (2000); F. Pierre, Ann. Phys. (Paris) 26, 4 (2001);
 F. Pierre et al. Phys. Rev. B 68, 085413 (2003);
 N. O. Birge and F. Pierre, cond-mat/0401182.
- [13] D. Natelson et al., Phys. Rev. Lett. 86, 1821 (2001).
- [14] H. Pothier et al. Phys. Rev. Lett. 79, 3490 (1997); H. Pothier et al., Z. Phys. B: Cond. Mat. 103, 313 (1997);
 F. Pierre et al., in Kondo Effect and Dephasing in Low-Dimensional Metallic Systems (Kluwer Academic, Dordrecht 2001), p. 119, cond-mat/0012038
- [15] B. L. Altshuler and A. G. Aronov, in Electron-Electron

- Interactions in Disordered Systems, Vol. 10 of Modern Problems in Condensed matter Sciences (North-Holland, New York, 1985), p. 1.
- [16] A. Anthore et al., in *Electronic correlations: From Mesoto Nano- Physics* (EDP Sciences, Paris, 2001), p. 301; A. Anthore et al. Phys. Rev. Lett., 90, 076806 (2003).
- [17] J. Sólyom and A. Zawadowski, Phys. Letters 25A, 91 (1967); Zeitschrift für Physik 226, 116 (1969).
- [18] A. Kaminski and L. I. Glazman, Phys. Rev. Lett. 86, 2400 (2001).
- [19] G. Göppert and H. Grabert, Phys. Rev. B 64, 033301 (2001).
- [20] J. Kroha, Adv. Solid State Phys. 40, 267 (2000) and in Kondo Effect and Dephasing in Low-Dimensional Metallic Systems (Kluwer Academic, Dordrecht 2001), p. 133.
- [21] A. Zawadowski, in *Electronic correlations: From Meso-to Nano- Physics* (EDP Sciences, Paris, 2001), p. 301.
- [22] J. Kroha and A. Zawadowski, Phys. Rev. Lett. 88, 176803 (2002).
- [23] G. Göppert et al., Phys. Rev. B 66, 195328 (2002);
 G. Göppert and H. Grabert, Phys. Rev. B 68, 193301 (2003).
- [24] O. Újsághy and A. Zawadowski, Phys. Rev. B 57, 11609 (1998).
- [25] L. Borda and A. Zawadowski, Phys. Rev. B 61, 3570 (2000).
- [26] O. Újsághy and A. Zawadowski, Phys. Rev. B 60, 10602 (1999).
- [27] O. Újsághy, A. Jakovác, and A. Zawadowski, unpublished.
- [28] J. Korringa, Physica (Amsterdam) XVI, 601 (1950).
- [29] J. Vranken et al., Phys. Rev. B 37, 8502 (1988).
- [30] Y. Imry, H. Fukuyama, and P. Schwab, Europhys. Lett. 47, 608 (1999); A. Zawadowski, J. von Delft, and

- D. C. Ralph, Phys. Rev. Lett. 83, 2632 (1999).
- [31] Z. Ovadyahu, Phys. Rev. B 63, 235403 (2001); Y. Imry,
 Z. Ovadyahu, A. Schiller, cond-mat/0312135.
- [32] A. Zawadowski, Phys. Rev. Lett. 45, 211 (1980).
- [33] L. Borda, A. Zawadowski, and G. Zaránd, Phys. Rev. $\bf B$ $\bf 68,\,045114$ (2003).
- $[34]\,$ B. Huard et al., cond-mat/0404208.