The Structure of TGB_C Phases

Arindam Kundagramiand T.C.Lubensky

Department of Physics, University of Pennsylvania, Philadelphia, Pennsylvania 19104

(D ated: M ay 22, 2019)

We study the transition from the cholesteric phase to TGB_{C} phases in liquid crystals near the upper critical twist k_{c2} . We nd one of two phases to be stable: the Renn-Lubensky TGB_{C} phase, with layer norm all rotating in a plane perpendicular to the pitch axis, or the Bordeaux TGB_{C} phase, with the layer norm all rotating on a cone parallel to the pitch axis. In both cases, we determ ine the dependence of the spacing between grain boundaries l_{b} and between dislocations l_{d} within a grain boundary on cholesteric pitch P and smectic layer spacing d, and we calculate the smectic order parameter as a function of distance along the pitch axis and nd it to be nearly constant.

Smectic liquid crystalline phases[1] are layered or lam ellar structures: they are uid-like in two-dimensions and solid-like in the third. Twist-grain-boundary or TGB phases [2, 3, 4] are phases of smectic liquid crystals induced by molecular chirality. They consist of periodically spaced grain boundaries, each composed of an array of parallel dislocations, separating sm ectic slabs as depicted in Figs. 1 and 2. The layer norm als N of the slabs rotate in discrete jum ps across the grain boundaries. These rem arkable phases are the analog in liquid crystals [5] of the Abirkosov ux lattice in superconductors [] with the com plex smectic mass-density-wave am plitude the analog of the superconducting order param eter, dislocations in the grain boundary the analog of vortices, and the chiral coupling constant h induced by m olecular chirality the analog of the external magnetic eld H.

The simplest TGB phase is the TGB_A phase in which the sm ectic slabsbetw een grain boundaries have the character of a bulk sm ectic-A phase in which the layer norm al N and the director n, specifying the direction of average m olecular alignm ent, are parallel to each other in a plane perpendicular to the pitch axis along p. In the TGB_C phases, the sm ectic slabs have the character of a bulk sm ectic-C with n tilted relative to N. Two distinct struc-

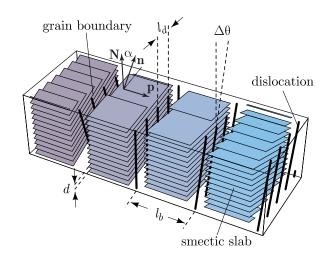


FIG.1: The RLTGB_c phase. There is a xed angle between the layer normal N and the director n, which rotate in the plane perpendicular to the pitch axis p.

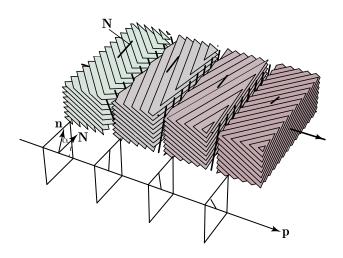


FIG.2: The Bordeaux TGB_{C} phase. There is a xed angle between N and n, but n rotates in the plane perpendicular to p, and N rotates on a cone whose axis is parallel to p

tures for the TGB_C phase im mediately come to mind. In the rst, proposed by Renn and one of us[, 8], both N and n rotate in the plane perpendicular to p but with a nite angle between them as shown in Fig.1. We will refer to this as the Renn-Lubensky or RL TGB_C phase. In the second TGB_C phase, rst discovered 9] and subsequently studied in detail by the Bordeaux group and collaborators[10], n rotates in the plane perpendicular to p, but N rotates on a cone with a component parallel to p so that p does not lie parallel to the sm ectic layers as shown in Fig. 2. We will refer to this as the Bordeaux TGB_C phase. No pure form of the RL phase has been reported, though phases with two-dimensional modulation of the local RL TGB_C structure have been observed [11]. Though the RL TGB_C structure may in general be unstable with respect to these modulations, we assume here that the RL phase can be stable. W e will not discuss the TGB_c phase [8] with smectic-C slabs in which the director rotates in a cone from layer to layer.

O ur goal is to study the structure of both the RL and B ordeaux phases near the upper critical eld h_{22} where the TGB_C phase becomes unstable with respect to the cholesteric phase in which the smectic order parameter

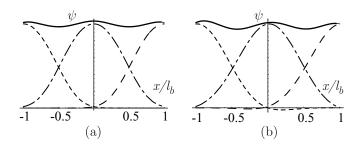


FIG. 3: The smectic order parameter as a function of x in (a) the Bordeaux and (b) the RL TGB_C phases. It is a sum of functions peaked near the midplanes of the smectic slabs. The function peaked near the origin is depicted with long and short dashes, that near l_b with short dashes, that near l_b with long dashes, and the sum, the actual smectic order parameter as a thick solid line. Though these functions die o fairly rapidly, there is su cient overlap of functions from neighboring slabs that the smectic order parameter has a robust value at the grain boundaries at $x=l_b = 0.5$.

is zero and the director twists in a helical fashion about p with a pitch P. We follow closely the procedure developed by Abrikosov [6] in his analysis of the superconducting ux phase near the upper critical ed H₂ and applied successfully to the TGB_A phase near h_{c2} [2]. We calculate the highly degenerate set of eigenfunctions associated with the lowest eigenvalue of the linear stability operator for in the cholesteric phase. We then use a linear combination of these eigenfunctions as a variational ansatz for the smectic order in the TGB_C phases.

Several results of our analysis are worthy of note. The linear stability operator associated with the the TGBA phase, like that associated with the Abrikosov phase, is a quantum harmonic oscillator Hamiltonian, $H_u =$ $d^2 = du^2 + u^2$, where u is a rescaled coordinate along p. The same operator associated with the Bordeaux phase is a u^4 -anharm onic oscillator H am iltonian, $d^2 = du^2 + u^4$, whereas that associated with the RL phase is the dual of the Bordeaux operator, $d^4 = du^4 + u^2$. The dependence of the grain-boundary spacing $\frac{1}{2}$, the dislocation spacing l_d within a grain boundary, and the smectic coherence length on the cholesteric pitch P and the layer spacing d is di erent in the three phases as reviewed in Table I. The near equality of l_{h} and l_{d} in the TGB_A phase and their P¹⁼²d¹⁼² dependence on pitch and layer spacing has been veri ed 3]. Experimentally [10], 1, is substantially larger than l_d in the Bordeaux TGB_C phase in agreem ent with Table I. Finally, we nd that the sm ectic order parameter, though depressed at the grain boundaries, is reasonably constant in the two TGB $_{\rm C}$ phases as shown in Fig. 3. We nd no evidence in the Bordeaux phase of melted grain boundaries along which 0 as suggested by Dozov [12].

To describe the sm ectic properties of the TGB phases near h_{c2} , we use a slight modi cation of the Chen-Lubensky (CL) model[13] for the nem atic-to-sm ectic-A and nem atic-to-sm ectic-C transitions. In this model,

H u	ŀ	la	
$d^2 = du^2 + u^2$	$P^{1=2}d^{1=2}$	P ¹⁼² d ¹⁼²	P ¹⁼² d ¹⁼²
$d^2 = du^2 + u^4$	$P^{2=3}d^{1=3}$	$P^{1=3}d^{2=3}$	$P^{2=3}d^{1=3}$

 $P^{1=3}d^{2=3}P^{2=3}d^{1=3}P^{2=3}d^{1=3}$

TABLE I: H $_{\rm u}$ and proportionality of $l_{\rm b}$, $l_{\rm d}$, and to powers of P and d in TGB phases.

 $d^4 = du^4 + u^2$

Phase TGB_A

RL

Bordeaux

the smectic molecular number density is expressed as = + , where is the complex mass-density-wave amplitude with wavenumbers with magnitude peaked near $q_{\rm D}$ = 2 =d. The free energy [14], F = F_{\rm H} + $F_{\rm N~L}$ is the sum of a part harmonic in ,

$$F_{H} = d^{3}x[rj j^{2} + D_{jj}j[(n r^{2}) + q_{0}^{2}] j^{2}$$
$$+ C_{2} i_{j}r_{i} r_{j} + D_{2} j_{ij}^{T}r_{i}r_{i} j^{2}]; (1)$$

where $\stackrel{T}{ij} = i_j \quad n_i(x)n_j(x)$ and a nonlinear part, $F_{NL} = \frac{1}{2}g \quad d^3xj \quad j^4$. When $C_2 > 0$, this model has a phase transition from the nem atic to the sm ectic-A phase with

 $= {}_{A} e^{iq_{0} z}, \text{ where } {}_{A} = (r=g)^{1=2} \cdot \text{When } C_{?} < 0,$ it has transition to the SmC phase with $= {}_{C} e^{iq_{C} x},$ where ${}_{C} = (r=g)^{1=2}, \text{ with } q_{C} = (q_{C} x; q_{C} y; q_{D}) \text{ where } q_{C}^{2} + q_{C}^{2} y = C_{?} = 2D_{?} \text{ and } r = r \quad C_{?}^{2} = (4D_{?}).$

To complete the description of our system, we add the Frank free energy, F_n , for the director including the contribution from molecular chirality:

$$F_{n} = \frac{1}{2} {}^{2} d^{3}x f K_{1} (r n^{2}) + K_{2} [n (r n^{2})] + K_{3} [n (r n)]^{2} + hn (r n) g; (2)$$

W hen = 0, the equilibrium state is the cholesteric phase determ ined by F_n alone with director

$$n_0(x) = (0; \sin k_0 x; \cos k_0 x);$$
 (3)

where $k_0 = h = K_2 - 2 = P$.

There are several dimensionless quantities in F = F + F_n that play a role in our analysis. One is the ratio $k_0=q_0 = d=P$, which is of order 10² or less. Our primary concern will be the limit in which $k_0=q_0$ approaches zero, and we will consider only leading terms in this ratio. O ther parameters are the ratios,

=
$$D_{?} = D_{jj};$$
 $! = q_{?0}^2 = q_0^2 = jC_{?j} = (2D_{?} q_0^2);$ (4)

and the twist G inzburg parameter, $_2 = (gK_2=2)^{1=2}=(fC_2;j_0)$, which must be greater than 1=2 in order for the TGB_A phase to exist when $C_2 > 0$. In at least one material, is considerably less than one[15], but there is no a priori reason why it should not be greater than one. $! = \tan^2$ is a measure of the equilibrium tilt angle between n and N. It is more convenient to use the twist $k_0 = h=K_2$ rather than h as a measure of chirality. The critical twist at which the cholesteric phase becomes unstable to the TGB phases is $k_{c2} = h_{c2}=K_2$.

To determ ine when the cholesteric phase st becomes unstable with respect to the developm ent of sm ectic order and to nd our variational wave functions for the TGB phases, we calculate the lowest eigenvalues and associated eigenfunctions of the harm onic kernel obtained from F_H with n(x) replaced by $n_0(x)$. This kernel K is a periodic function of x with period P=2. Its eigenfunctions are, therefore, plane waves in the yz plane that can be expressed as $(x) = \sum_{q_P} (x) e^{iq_P x}$ where $q_P = (0; q_y; q_z)$ and where, as indicated, the form of the function \tilde{q}_{P} (x) can depend on q_{P} . When $k_{0} = 0$, the eigenfunctions associated with the lowest eigenvalue of K are $(x) = e^{iq_c x}$ in which q_c can have a nonvanishing x-component. We allow explicitly for this com ponent of that varies periodically with x by setting $\tilde{q}_{P}(x) = q_{P}(x)e^{iq_{x}x}$ and $(x) = q_{P}(x)e^{iq x}$ where $q = (q_x; q_P)$. W ith this form for , F_H becomes

$$F_{H}^{0} = A \quad dx_{q_{P}} (x)H (x;^{r};q)_{q_{P}} (x)$$
 (5)

where $^{=}$ i ¹ d=dx is the momentum operator and

7

H
$$(x;^{r};q) = r(x;q) + ^{c}(x;q)^{r} + D_{?}^{4}$$
 (6)

is the harmonic kernel expressed in the form of a Schroedinger Hamiltonian. In H $(x; ^;q)$,

$$\mathbf{r}(\mathbf{x};\mathbf{q}) = \mathbf{r} + C_{2} q_{2}^{2} (\mathbf{x}) + D_{2} q_{2}^{4} (\mathbf{x}) + D_{jj} (q_{jj}^{2} (\mathbf{x}) - q_{0}^{2})^{2} + 2D_{2} k_{0}^{2} (q_{p}^{2} - 2q_{jj}^{2} (\mathbf{x}))^{2}$$
(7)

$$c(x;q) = C_{?} + 2D_{?}q_{?}^{2}(x) + 4D_{?}q_{x}^{2};$$
 (8)

where $q_{jj}^2(x) = (n_0(x) - q^2)$ and $q_2^2(x) = q^2 - q_{jj}^2(x)$. In deriving Eqs._R(5) and (6), we used the fact that $dxt(x) = dx[t(x)(- 0)^2 + \frac{1}{2}t^0(x) - 2]$ for any function t(x) and $(d^2 = dx^2)q_2^2(x) = 2k_0^2(2q_{ij}^2(x) - q_2^2)$.

H (x; ^;q) is a periodic function of x with a band spectrum and B loch eigenfunctions. To low est order in k_0 =q_b, how ever, eigenfunctions are localized at spatial m inim a in r(x;q), which can be approximated by the low est-order terms in a Taylor expansion about these m inim a. For any given q, r(x;q) will have a m inim um at some $x = x_m$ (q). Since r(x;q) depends on x only in the combination n_0 (x) q, $\underset{x}{\times}$ (U ()q) = x_m (q) + = k_0 , where U () is the operator that rotates q_m through an angle about p, it is always possible to nd a q = q_h such that x_m (q_m) = 0. If (x) is an eigenfunction of H (x;^;q_m) with energy , then (x) = (x = k_0)e^{iq_m} () x, where q_m () = U () q_h , is an eigenfunction of the harm onic kernel of F_H with the energy for all .

O ur approach is, therefore, to expand r(x;q) in powers of x and to determ ine the set of q's that yield no linear term in x so that x = 0 is a local minimum. We then choose the wavevector q_m from this set that minimizes r(x = 0;q). This gives us q_m , and we de ne $r(x) = r(x;q_m)$. This procedure leads to only two minim a at x = 0 corresponding precisely to the RL and Bordeaux TGB_C phases. In both case, $q_{mz}^2 = q_0^2 + k_0^2$, and to low est order in k_0 , q_m is one of the vectors q_c of a uniform smectic-C phase. In the RL case, $q_{n,x} = 0$ and $q_{n,y}^2 = q_{p,0}^2$ k_0^2 ; in the Bordeaux case, $q_{n,x}^2 = q_{p,0}^2$, and $q_{n,y} = 0$. In the Bordeaux case the leading term in r(x) = r(0) is of order x^4 as observed by D ozov [12], and $c(x) = c(x;q_m)$ is an even function of x, whose x^{2n} terms s for n > 0 generate corrections to the leading behavior in $k_0=q_0$. In the RL case, the leading term in r(x) = r(0) is of order x^2 , and c(x) has odd terms in x, the linear term of which contributes at the same order of $k_0=q_0$ as the x^2 term in r(x) and must be retained [7, 8]. The linear term in c(x) leads to a contribution to H (x;^;q) proportional to x that can be removed by a canonical transform ation in which x ! x + 2 and 1 , where

depends on the param eters in H $(x; ^)$ and changes sign with N (n p). In both cases, eigenfunctions are localized near x = 0 over some characteristic length l, and it is convenient to express them as functions of the unitless length u = x=1. The leading term s in H $(x; ^)$ for the RL and B ordeaux cases are, respectively,

$$H_{RL}^{0} = 4\overline{D} q_{0}^{4}! (k_{0} l)^{2} u^{2} + \frac{1}{Q_{RL}} \frac{1}{4(1+l)^{2}!} u^{4} ;$$

$$H_{B}^{0} = D q_{0}^{4} (k_{0} 1)^{4} u^{4} + \frac{1}{Q_{B}} \frac{4}{1+} r_{u}^{2}; \qquad (9)$$

where $Q_{RL} = q_0^4 k_0^2 l^6$, $Q_B = q_0^2 k_0^4 l^6$, $\overline{D} = D_{jj}(1 +) = D_{jj} + D_2$, $r = r \quad C_2^2 = (4D_2)$, and $\gamma_u = i^1 d$ =du. We can choose lto make the respective coe cients of γ_u^4 and γ_u^2 in H_{RL}^0 and H_B^0 be unity:

$$I_{RL}^{6} = [4(1 +)^{2}! q_{0}^{4} k_{0}^{2}]^{1}; \qquad (10)$$

$$= 4 ! [(1 +)q_{0}^{2}k_{0}^{4}]^{1} :$$
 (11)

$$\begin{split} & \text{W ith these choices, } H_{RL}^{0} = \texttt{r} + \texttt{E}_{0}^{-13} (\texttt{k}_{0} = \texttt{q}_{D})^{4=3} [\texttt{u}^{2} + \texttt{A}_{u}^{4}] \\ & \text{and } H_{B}^{0} = \texttt{r} + \frac{2^{-3}\texttt{E}_{0} (\texttt{k}_{0} = \texttt{q}_{D})^{4=3} [\texttt{u}^{4} + \texttt{A}_{u}^{2}], \text{ where } \texttt{E}_{0} = \texttt{D}_{jj} \texttt{q}_{0}^{4} [\texttt{I6!}^{2} (\texttt{l} +)]^{=3}, \text{ are duals to each other with } \texttt{u}^{2} + \texttt{A}_{u}^{4} \\ & \text{and } \texttt{u}^{4} + \texttt{A}_{u}^{2} \text{ having the same low est eigenvalue } \texttt{0}. \end{split}$$

16

The eigenvalues of H $_{\rm R\,L}^0$ r and H $_{\rm B}^0$ r are, respectively, proportional to $\overline{\rm D}$ q_0^4 (k_0 $k_{\rm L}$) 2 and $\overline{\rm D}$ q_0^4 (k_0 $k_{\rm B}$) 4 , which both scale as $\overline{\rm D}$ q_0^4 (k_0 =q_0) $^{4=3}$. We can now verify that the terms s neglected in the expansion of H (r;^;q) about x = 0 are higher order in k_0 =q_0. In general, the eigenvalues of H (r;^;q) r for both the RL and B ordeaux cases can be expanded in a power series in $(k_0$ =q_0)^{2=3} with the leading term being proportional to $(k_0$ =q_0)^{4=3}. In both cases, the contribution proportional to $\overline{\rm D}$ q_0^4 (k_0 =q_0)^2 comes from the term proportional to $\overline{\rm D}$ q_0^2 k_0^2 2 arising from the x^2 term in c(x); the contributions of order $\overline{\rm D}$ q_0^2 k_0 =q_0)^{8=3} arise from term spoportional to $\overline{\rm D}$ k_0^2 p_1^2 in the RL and Bordeaux cases, respectively.

The cholesteric phase becomes unstable at $k_0 = k_{c2}$ when the sm allest eigenvalue of H 0 becomes zero. Thus

$$k_{c2}^{RL} = \frac{q_0}{1=4} \quad \frac{j_{cj}}{_{0E_0}} \quad \frac{j_{cj}}{_{0E_0}} \quad ; \qquad k_{c2}^{B} = \frac{q_0}{_{1=2}} \quad \frac{j_{cj}}{_{0E_0}} \quad ;$$
(12)

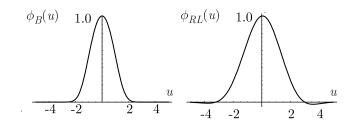


FIG. 4: Eigenfunctions for (a) the Bordeaux and (b) the RL case. Note that the RL wavefunction has an oscillatory com - ponent and it is slightly asymmetric.

and near jcj=0, both k_{c2} (R L) and k_{c2} (B) scale as $jcj^{3=4}$. Their ratio is $k_{c2}^{B}=k_{c2}^{R L} = {}^{1=4}$ in plying that when < 1 (> 1), $k_{c2}^{B} > k_{c2}^{R L}$ ($k_{c2}^{B} < k_{c2}^{R L}$) and the cholesteric phase rst becomes unstable to the Bordeaux (R L) phase.

The eigenfunctions for the B ordeaux case satisfy $(u^4 + {}^2_u)_B(u) = {}_0_B(u)$. The RL eigenfunctions are obtained from $_B(u)$ by transforming to dual variables via Fourier transform ation with care being taken to reverse the canonical transform attion that removed the ${}^{\wedge}x^{\wedge}$ term from H $_{RL}^0$: $_{RL}(u) = {}^{\circ}dke^{iku}e^{ika} = {}^{ika} = {}^{\circ}B(k)$. $_B(u)$ can easily be obtained numerically using the shooting method, and it along with $_{RL}(u)$ is plotted in Fig. 4. The resulting eigenvalue is ${}_0 = 1.060357$:... An excellent approximation to ${}^{\circ}q = {}^{B}(u)$ over the entire range of u is $(u) = \exp[-\frac{1}{2}Au^2 - 1 + \frac{4}{9}(u=A)^2]$, where A = 1.035. This function satis es the requirement that $(u) ! \exp(-\frac{1}{2}y^3)$ as $j_1 j! = 1$.

To determ ine the structure of the TGB_C phases, we construct variational sm ectic order parameters from the degenerate set of low est eigenfunctions of H (x;^;q):

$$(x) = C \qquad ((x \quad n l_{b})=l)e^{ig_{m}(x)} x; \qquad (13)$$

where q_m () = U () q_n and, as discussed in the para-

graph preceding Eq. (9), q_m has di erent forms in the Bordeaux and RL phases. Follow ing the treatment of the cholesteric-to-TGB_A transition [2], we can write the total free energy afterm inimizing over director uctuations as

$$\frac{F}{K_2 q_0^2 V} = \frac{1}{2} - \frac{A}{4 (l_0 = 1)} - \frac{k_0 k_{c2}}{k_0}^2; \quad (14)$$

 $(l_p=l)$ depends on the separation l_p between where grain boundaries, and A depends on k_0 and 1 but not on 1. Thus, the equilibrium value of 1. is that that minimizes $(l_p=1)$, which can be expressed as $([^4]_{av})$ $_{2}^{2}$ (k₀=q₀)²⁼³ [f]_{av})=[$_{av}^{2}$]_{av}, where f is a complicated function of order 4 and $[g]_{av} = V {}^1$ d^3xg is the spatial average of g. Carrying out this m in im ization procedure using the analytic approximation for $_{\rm B}$ (u), we nd $l_{p}=1$ 2:15 for the Bordeaux and $l_{p}=1$ 3:0 for the RL TGB_{C} phases, respectively. To nd the spacing between dislocations in a grain boundary, we use the geometric relation $k_0 = d = (sin \ _0 l_p l_d)$, where = 2 $_{0}$ is the angle between N and p. Our results for l_b l, l_d Pd=l and (D q2=r)¹⁼² $d^{1=3}P^{2=3}$ are summarized in table I.

The wave function for our calculated values of $l_{\rm b}$ for both TGB $_{\rm C}$ phases are shown in Fig. 3.

We have presented an overview of the properties of the the Bordeaux and RL TGB_{C} phases and the transition to them from the cholesteric phase obtained from an Abrikosov-like analysis near the upper critical twist k_{c2} at which the cholesteric phase becomes unstable. In a future publication [16], we will present more details of our calculations, including a discussion of the transition from type I to type II behavior. We will also discuss the relation between out work and that of D ozov [12].

W e thank R andallK am ien for a careful reading of this m anuscript. This work was supported in part by the N ationalScienceFoundation under grantDMR 00-96531.

- P.G. de Gennes and J. Prost, The Physics of Liquid Crystals, Second Ed. (Clarendon Press, Oxford, 1993).
- [2] S. R. Renn, T. C. Lubensky, Phys. Rev. A 38, 2132 (1988).
- [3] J.W .Goodby et.al, Nature 337, 449-452 (1989).
- [4] H.G.K itzerow, Chap.10 of Chirality in Liquid Crystals, Edited by H.G.K itzerow and C.Bahr (Springer-Verlag, New York, 2001).
- [5] P.de Gennes, Solid State Comm. 14, 997 (1973).
- [6] A.A. Abrikosov, Sov. Phys. JETP 5, 1174 (1957); P.G. de Gennes, Superconductivity of Metals and Alloys (Benjam in, New York, 1966); Michael Tinkham, Introduction to Superconductivity (McG raw Hill, New York, 1975).
- [7] T.C.Lubensky and S.R.Renn, Mol.Cryst.Liq.Crys. 209, 349-355 (1991).
- [8] S.R.Renn, Phys.Rev.A 45, 953 (1992).
- [9] H.T.Nguyen et al.J.Phys.II (France) 2 1889 (1992).
- [10] L. Navailles, P. Barois, and H. T. Nguyen, Phys. Rev.

Lett 71, 545 (1993); L. Navailles, P. Barois, and H. Nguyen, Phys. Rev. Lett. 72, 1300 (1994).

- [11] P.A. Pram od, Y. Hatwalne, N.V. M adhusudana, Liq. Crystals 28 525 (2001); N A.Clark, private communication.
- [12] I.Dozov, Phys. Rev. Lett. 74, 4245 (1995).
- [13] Jing-hueiChen, T.C.Lubensky, Phys.Rev.A 14, 1202 (1976).
- [14] Note that this model is fully invariant undern ! n as it should be. The covariant model used in Refs. [2, 7, 8] does not explicitly exhibit this invariance. The results we derived in this paper do not di er in signi cantly from those derived from a model without this invariance.
- [15] LJ. Martinez-Miranda, A.R. Kortan, and R.J. Birgeneau, Phys. Rev. Lett. 56, 2264 (1986).
- [16] Arindam Kundagrami and T.C. Lubensky, unpublished.