# DISCOVERY OF A BOXY PEANUT-SHAPED BULGE IN THE NEAR INFRARED

A. C. Quillen<sup>1,2,3</sup>, L. E. Kuchinski<sup>1,4</sup>, J. A. Frogel<sup>1,5,6</sup>, & D. L. DePoy<sup>1,5</sup>

# ABSTRACT

We report on the discovery of a boxy/peanut shaped bulge in the highly inclined barred Seyfert 2 galaxy NGC 7582. The peanut shape is clearly evident in near infrared JHK images but obscured by extinction from dust in visible BVR images. This suggests that near infrared imaging surveys will discover a larger number of boxy/peanut morphologies than visible surveys, particularly in galaxies with heavy extinction such as NGC 7582. The bulge in NGC 7582 exhibits strong boxiness compared to other boxy/peanut shaped bulges. If the starburst was mediated by the bar, then it is likely that the bar formed in less than a few bar rotation periods or a few  $\times 10^8$  years ago. If the bar also caused the peanut, then the peanut would have formed quickly; on a timescale of a few bar rotation periods.

Subject headings: galaxies: structure — galaxies: individual (NGC 7582) —- galaxies: spiral

# 1. INTRODUCTION

To date, the majority of surveys describing galaxy morphology have been carried out at visible wavelengths. The advent of large format infrared array detectors makes it possible to carry out such surveys in the near infrared and to search for stellar structures that at visible wavelengths would either be obscured by dust or hidden by the presence of young stars. Previous morphological studies in the near infrared have discovered underlying stellar structures that are obscured by dust. For example, stellar bars have been discovered with near infrared images in NGC 1068 (Scoville et al. 1988) and M82 (Telesco al. 1991) and in the nuclear regions of M100

<sup>&</sup>lt;sup>1</sup>Astronomy Department, Ohio State University, 174 W. 18th Ave., Columbus, OH 43210

<sup>&</sup>lt;sup>2</sup>University of Arizona, Steward Observatory, Tucson, AZ 85721

<sup>&</sup>lt;sup>3</sup>E-mail: aquillen@as.arizona.edu

<sup>&</sup>lt;sup>4</sup>E-mail: lek@payne.mps.ohio-state.edu

<sup>&</sup>lt;sup>5</sup>Visiting Astronomer at Cerro Tololo Interamerican Observatories

<sup>&</sup>lt;sup>6</sup>also at Department of Physics, University of Durham, Durham, England

(Knapen et al. 1995) and NGC 1097 (Forbes et al. 1992). These discoveries have been made typically in regions where high extinction and confusion from star formation makes it difficult to interpret the visible band images. As a result near infrared imaging surveys find a larger percentage of galaxies harbor bars than do visible imaging surveys (e.g. Heraudeau et al. 1996). Near-infrared images have also been used to probe the structure of highly inclined galaxies (e.g. Kuchinski & Terndrup 1996) where it is possible to study the vertical structure of the galaxy. It is particularly difficult to identify underlying stellar structure in highly inclined systems because even moderate amounts of dust can obscure structure in the plane of the galaxy.

The existence of spiral bulges with boxy or peanut-shaped morphology has been recognized for many years (e. g. Burbridge & Burbridge 1959, de Vaucouleurs 1974). Identification of boxy or peanut-shaped bulge morphology has exclusively been done with visible band images. In galaxies with enhanced star formation or large dust column depths boxy or peanut-shaped bulges have been difficult to identify. In this letter we report on the discovery in the near infrared wavelengths of a peanut-shaped bulge in the Seyfert 2 galaxy NGC 7582.

Several mechanisms have been proposed to explain the formation of boxy/peanut shaped structures, including resonant heating by bars (Combes et al. 1990), bending instabilities in the disk (Raha *et al.* 1991; Merritt & Sellwood 1994), and mergers or accretion of small satellites (Quinn & Goodman 1986). We note that these mechanisms involve kicking normal disk population stars higher above the plane of the galaxy, not forming new stars above the plane. Recently, kinematic studies of spectra of a few edge-on peanut-shaped bulges have provided strong evidence that these bulges are indeed barred (Kuijken & Merrifield 1995, Bettoni & Galletta 1994). In these few galaxies it is likely that the bar caused the peanut.

## 2. THE IMAGES OF NGC 7582

NGC 7582 was observed in the near infrared J, H and K bands and in the visible B, V and R bands as part of a survey of ~ 250 galaxies currently being carried out at the Ohio State University. The survey's goal is to produce a library of photometrically calibrated images of late-type galaxies from 0.4 to  $2.2\mu$ m. For notes on the observation and reduction techniques see Pogge et al. 1996, or for individual examples Quillen et al. 1994 and Quillen et al. 1995. All the images were obtained at the Cerro Tololo Interamerican Observatories. The galaxy was observed in BVR at the 0.9m telescope on 1994 October 27 using the Tek#2 1024 × 1024 pixel CCD with a spatial scale of 0.40''/pixel. Total on source exposure times were 20, 15 and 10 minutes for B, V and R respectively. The JHK images were obtained at the 1.5m telescope on 1994 October 23 using a NICMOS 3 256 × 256 pixel infrared array camera with a spatial scale of 1.16''/pixel. Total on source exposure times at J, H and K bands respectively. All images were 16.0, 15.0 and 29.2 minutes at J, H and K bands respectively. All images were observed during clear but non-photometric conditions. The visible images were calibrated with snapshots of the galaxy taken during photometric conditions on 1994 November 1 with the same camera and telescope. The infrared images were calibrated on the CTIO/CIT

system using aperture photometry of the galaxy from Frogel et al. 1982.

### 3. RESULTS

Figure 1 shows grayscale images of NGC 7582 overlayed with isophotes in the J and V bands. Figure 2 shows with B - R and V - H color maps. Extinction from dust is higher on the north-east side than on the opposite side (see the V - H color map). The near infrared images of the bulge and disk are nearly symmetrical about the galaxy's major axis. They clearly show a boxy/peanut morphology for the bulge of the galaxy with boxy isophotes outside of peanut-shaped isophotes (see Figure 2). The visible images, on the other hand, show no evidence for a boxy or peanut shape on the heavily obscured north-east side but peanut-shaped isophotes can be seen on the opposite side where there is less extinction.

NGC 7582 is a moderately inclined  $(i \sim 65^{\circ})$  barred galaxy with spiral arms visible outside the bar (see Figure 2a). The galaxy is classified as SBSab in the *RC3* (de Vaucouleurs *et al.* 1991). Most galaxies in which boxy/peanut-shaped bulges are seen have such a high inclination that the presence of a bar is ambiguous. This galaxy, like NGC 4442 Bettoni & Galletta 1994, is remarkable in that both the bar and boxy/peanut-shaped bulge can be observed simultaneously. In moderately inclined galaxies where only one side of the galaxy is free of extinction such as NGC 7582, if peanut shaped isophotes are observed only on one side, it is not possible to differentiate between structure in the plane of the galaxy and a boxy/peanut shaped bulge. The symmetry observed above and below the plane of the galaxy in the near infrared images makes it possible to clearly identify the boxy/peanut in NGC 7582 as being part of the bulge and not structure in the plane of the galaxy.

NGC 7582 is a Seyfert 2 galaxy (Ward et al. 1980) and a X-ray source (Veron et al. 1981). It may have suffered an interaction with one of its two close companions - NGC 7590 and NGC 7599 - which, together with NGC 7552 make up the Grus Galaxy Quartet. The appearance of the bar suggests the presence of a considerable amount of dust. Its infrared flux, star formation rate and molecular gas mass as traced in carbon monoxide are all higher than normal (Heckman et al. 1989, Claussen & Sahai 1992). The large gas mass  $(M_{H_2} \sim 10^{10} M_{\odot};$  Claussen & Sahai 1992) is associated with a large dust extinction, also inferred from the deep 10 micron silicate absorption measured in front of its nucleus (Frogel et al. 1982). The J - K color increases by ~ 0.1 mag near the plane of the galaxy compared to colors above and below this plane. The peanut-shaped bulge was not previously recognized in visible images because of this large extinction.

In the bulge (within 15" from the nucleus), colors more distant than 3" from the bar major axis on the south-west side of the galaxy (where there is little extinction) are approximately constant in all bands as a function of distance from this axis. These colors are J - K = 0.88, J - H = 0.62, B - V = 0.95, H - V = 2.75, and V - R = 0.56 with errors of  $\pm 0.08$  from photometric calibration. These colors are similar to those of other Sb galaxies (Frogel 1988) and arise from light from an older stellar population. This would be consistent with the peanut formation theories mentioned above where normal disk stars are kicked above the plane of the galaxy. On the north-east side the colors are redder because of extinction but regain the values of the south-west side for distances greater than 20" from the bar major axis (outside the main band of extinction). The near constant colors in the bulge itself are not inconsistent with colors observed in other boxy/peanut shaped bulged galaxies (e.g. Shaw 1993).

We fit ellipses to the K band isophotes using the ellipse routine in the stsdas package of iraf which uses an iterative method described by Jedrzejewski 1987. The results of this fit are shown in Figure 3. The A4 or  $\cos(4 \theta)$  amplitude is divided by the semi-major axis and the local intensity gradient and measures the isophote's deviations from perfect ellipticity. A positive term represents diskiness and a negative term boxiness. Figure 3c shows that the bulge is indeed quite boxy with deviations as large as -5%. The bulge achieves peak boxiness at a semi-major axis of  $\sim 22''$ . The boxy/peanut galaxies studied in a similar fashion by Shaw 1993 have a mean A4 of -3.3% with strongly boxed bulges at  $\sim -4\%$ . The peak value we measure in NGC 7582 is perhaps slightly stronger than the strongest boxy/peanuts seen Shaw 1993's sample of galaxies.

As mentioned in the introduction, many theoretical scenarios for the formation of a boxy/peanut-shaped bulge require the presence of a bar. Bars can also cause starbursts by funneling gas into the center of the galaxy. According to this scenario, the starburst begins either during the gas inflow phase along the bar as gas is concentrated into shocks aligned with the bar, or in the nucleus (or nuclear ring) once the gas concentrated there reaches sufficiently high densities. In either event the starburst is expected to begin less than a couple of bar rotation periods after the bar has been formed (e.g. Friedli & Benz 1995; Heller & Shlosman 1994). The bar is about 140" long (or 14.7kpc using a Hubble constant of 75 km/s Mpc<sup>-1</sup> which gives a distance to NGC 7582 of 21 Mpc). For a circular velocity of 200 km/s (Morris et al. 1985) the bar has a rotation period of  $\sim 3 \times 10^8$  years.

It is likely that the starburst in NGC 7582 was mediated by the bar. This implies that the bar formed recently. Starbursts only last at most a few times  $10^7$  years (e.g. Larson 1987, Rieke et al. 1993), and bars only require one or two bar rotation periods to concentrate gas, therefor it is likely that the bar formed less than a few  $\times 10^8$  years ago.

If the boxy peanut-shaped bulge (in addition to the starburst) was caused by the bar then the boxy peanut also formed less than a few  $\times 10^8$  years ago. However, predicted timescales for creating a boxy bulge range from the order of 10 bar rotation periods for resonant heating (Combes et al. 1990; Pfenniger & Norman 1990) to a few bar rotation periods for the bending or firehose instability (Raha *et al.* 1991; Merritt & Sellwood 1994). Because we suspect that the peanut shape has formed recently in NGC 7582, it is reasonable to suggest that it formed by one of the faster proposed mechanisms.

We expect that near infrared imaging surveys will discover more boxy/peanut-shaped bulges, analogous to the larger percentage of bars identified in near infrared surveys than visible ones (e.g. Heraudeau et al. 1996). All existing surveys designed to detect boxy or peanut-shaped bulges have been carried out at optical wavelengths. These surveys find that a substantial fraction of galaxies may have boxy/peanut-shaped bulge morphologies (Shaw 1987, Dettmar 1989, Jarvis 1986, and de Souza & dos Anjos 1987); for example, Shaw 1987 finds that 20% of highly inclined galaxies in the RC2 exhibit boxy or peanut-shaped bulges on the POSS B and R or the ESO/SERC J survey plates. Surveys that include near infrared as well as visible data will provide better statistics on the frequencies of both bars and boxy/peanut-shaped bulges. In moderately inclined systems such as NGC 7582 more systems with both bars and peanuts will be identified. These statistics should determine if the two features are commonly related.

As the mechanisms for boxy/peanut bulge formation show, bars can provide a major source of stellar heating (as in random motions of stars). Studies which determine the fraction of galaxies with bars and boxy/peanut shaped bulges and the connection between bars and boxy/peanut shaped bulges should shed light on the role of bars on secular evolution in disk galaxies. As in the case of NGC 7582, boxy/peanuts bulges are more likely to be discovered in infrared surveys in galaxies with large dust extinction and active star formation. By investigating systems that feature both boxy/peanut bulges and short-lived phenomena such as starbursts, it may be possible to place limits on the timescale for vertical heating in barred galaxies.

We thank the referee for constructive criticism which resulted in a much clearer paper. We are grateful to Roberto Aviles for obtaining the B, V and R images for us. We acknowledge helpful discussions and correspondence with G. Rieke. The OSU galaxy survey is being supported in part by NSF grant AST 92-17716. A.C.Q. acknowledges the support of a Columbus fellowship. J.A.F. thanks Roger Davies for his hospitality at Durham University and PPARC for partial support via a Visiting Senior Research Fellowship.

#### REFERENCES

- Burbridge, E. M. & Burbridge, G. R. 1959, ApJ, 130, 20
- Bettoni, D. & Galletta, G. 1994, A&A, 281, 1
- Claussen, M. J., & Sahai, R. 1992, AJ, 103, 1134
- Combes, F., Debbasch, F., Friedli, D., & Pfenniger, D. 1990, A&A, 233, 82
- de Souza, R E., & dos Anjos, S. 1987, A&AS, 70, 465
- de Vaucouleurs, G. 1974, In Formation and Dynamics of Galaxies, IAU Symposium No. 58, ed. J.
  R. Shakeshaft, Reidel, Dordrecht, 335
- de Vaucouleurs, G., de Vaucouleurs, A., Corwin, H. G., Buta, R. J., Paturel, G., & Fouque, P. 1991, Third Reference Catalogue of Bright Galaxies, (New York: Springer Verlag)
- Dettmar, R.-J. 1989, from "The World of Galaxies", ed. H. G. Corwin, Jr, & L. Bottinelli, New York: Springer-Verlag
- Friedli, D., & Benz, W. 1995, A&A, 301, 649
- Forbes, D. A, Ward, M. J., DePoy, D. L., Boisson, C. B., & Smith, M. S. 1992, MNRAS, 254, 509
- Frogel, J. A. 1988, ARA&A, 26, 51
- Frogel, J. A., Elias, J. H., & Phillips, M. M. 1982, ApJ, 260, 70
- Heckman, T. M., Blitz, L., Wilson, A. S., Armus, L., Miley, G. K. 1989, ApJ, 342, 735
- Heller, C. H., & Shlosman, I. 1994, ApJ, 424, 84
- Heraudeau, P., Simien, F., & Mamon, G. A. 1996, A&AS, 117, 417
- Jarvis, B.J. 1986, AJ, 91, 65
- Jedrzejewski, R. I. 1987, MNRAS, 226, 747
- Kuchinski, L. E. & Terndrup, D. M. 1996, AJ, 111, 1073
- Kuijken, K., & Merrifield, M. R. 1995, ApJ, 443, L13
- Knapen, J. H., Beckman, J. E., Shlosman, I., Peletier, R. F., Heller, C. H., & De Jong, R. S. 1995, ApJ, 443, 73
- Larson, R. 1987, in Starbursts and Galaxy evolution, ed. T. Thuan, T. Montmerle, and T. Tran Thahn Van (Editions Frontieres: Paris), p. 467.
- Merritt, D., & Sellwood, J. A. 1994, ApJ, 425, 551

Morris, S., Ward M., Whittle, M., Wilson, A. S., & Taylor, K. 1985, MNRAS, 216, 193

- Pfenniger, D. & Norman, C. 1990, ApJ, 363, 391.
- Pogge, R. W., Quillen, A. C., DePoy, D. L., Frogel, J. A., Terndrup, D., Sellgren, K., Ramírez, S. V., Houdashelt, M., Tiede, G., Ali, B. Kuchinski, L., Davies, R., Canzian, B. 1996, in preparation
- Quillen, A. C., Frogel, J. A. & González, R. A. 1994, ApJ, 437, 162
- Quillen, A. C., Frogel, J. A., Kenney, J. D., Pogge, R. W., & DePoy, D. L. 1995, ApJ, 441, 549
- Quinn, P. J., & Goodman, J. 1986, ApJ, 309, 472
- Raha, N., Sellwood, J.A., James, R.A., and Kahn, F.D. 1991, Nature, 352, 411
- Rieke, G. H., Loken, K., Rieke, M. J., & Tamblyn, P. 1993, ApJ, 412, 99
- Scoville, N. Z., Matthews, K., Carico, D. P., & Sanders, D. B. 1988, ApJ, 327, 61
- Shaw, M.A. 1993, MNRAS, 261, 718.
- Shaw, M.A. 1987, MNRAS, 229, 691
- Telesco, C.M., Campins, H., Joy, M., Dietz, K., & Decher, R. 1991, ApJ, 369, 135
- Veron, P., Veron, M. P., Bergeron, J., & Zuidervijk, E. J. 1981, A&A, 97, 71
- Ward, M., Penston, M. V., Blades, J. C., & Turtle, A. J. 1980, MNRAS, 193, 563

This preprint was prepared with the AAS LATEX macros v4.0.

Fig. 1.— a) V band greyscale image of NGC 7582. North is up and east is to the left. b) J band greyscale image. c) V band greyscale image of NGC 7582 overlayed with isophotes. Contours are displayed from 17.0 to 23.0 mag/arcsec<sup>2</sup> and are 0.5 mag apart. The peanut shaped bulge is completely obscured on the north-east side of the galaxy, though peanut shaped isophotes can be seen on the opposite side. d) J band greyscale image overlayed with isophotes. Contours are displayed from 14.5 to 20.5 mag/arcsec<sup>2</sup> and are 0.5 mag apart. Boxy-shaped isophotes outside peanut-shaped isophotes are clearly visible in this image.

Fig. 2.— a) B - R color map. Darker areas are redder than lighter areas. b) V - H color map. Extinction is higher on the north-east side of the galaxy than on the opposite side.

Fig. 3.— Results of ellipse fitting to the K band isophotes of NGC 7582. The horizontal axis in all plots gives the semi-major axis in arcsecs. a) Surface brightness at K band. b) Position angle of ellipses. c)  $Cos(4 \ \theta)$  component. A negative value represents boxiness whereas a positive value represents diskiness. b) Ellipticity.

NGC 7582 V

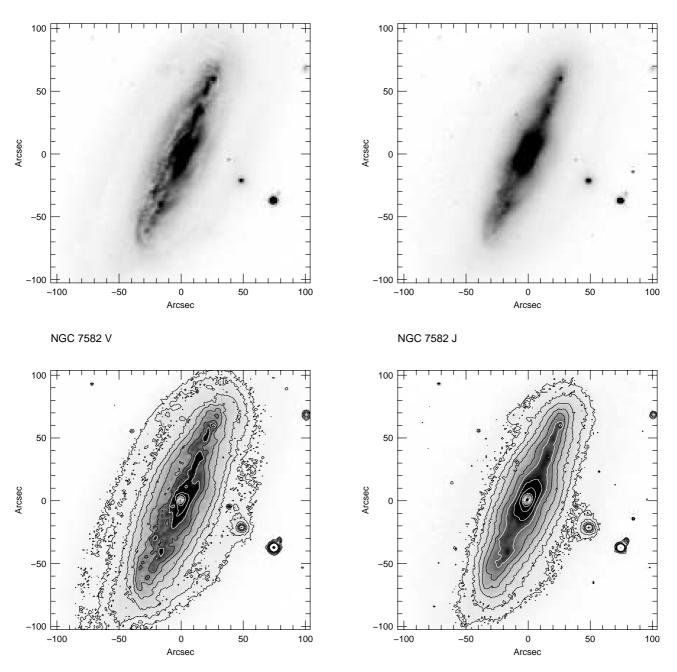


Fig. 1.— a) V band greyscale image of NGC 7582. North is up and east is to the left. b) J band greyscale image. c) V band greyscale image of NGC 7582 overlayed with isophotes. Contours are displayed from 17.0 to 23.0 mag/arcsec<sup>2</sup> and are 0.5 mag apart. The peanut shaped bulge is completely obscured on the north-east side of the galaxy, though peanut shaped isophotes can be seen on the opposite side. d) J band greyscale image overlayed with isophotes. Contours are displayed from 14.5 to 20.5 mag/arcsec<sup>2</sup> and are 0.5 mag apart. Boxy-shaped isophotes outside peanut-shaped isophotes are clearly visible in this image.




Fig. 2.— a) B - R color map. Darker areas are redder than lighter areas. b) V - H color map. Extinction is higher on the north-east side of the galaxy than on the opposite side.

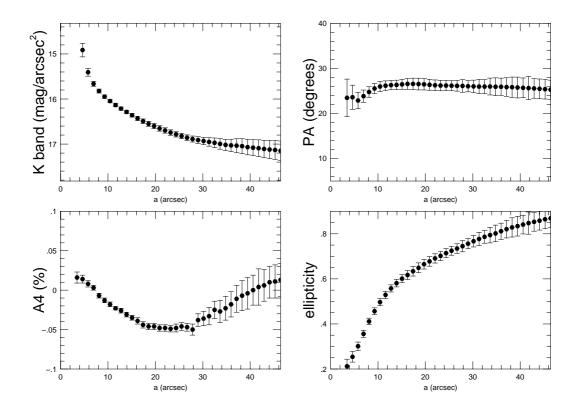


Fig. 3.— Results of ellipse fitting to the K band isophotes of NGC 7582. The horizontal axis in all plots gives the semi-major axis in arcsecs. a) Surface brightness at K band. b) Position angle of ellipses. c)  $\cos(4 \theta)$  component. A negative value represents boxiness whereas a positive value represents diskiness. b) Ellipticity of ellipses.