COMMISSIONS 27 AND 42 OF THE IAU INFORMATION BULLETIN ON VARIABLE STARS

Number xxxx

Konkoly Observatory Budapest xx July 2002 HU ISSN 0374 - 0676

NSV 10934: AN UNUSUAL ROSAT-SELECTED DWARF NOVA: AN ANALOGOUS OBJECT TO HT Cam?

KATO, TAICHI¹, STUBBINGS, ROD², YAMAOKA, HITOSHI³, NELSON, PETER⁴, MONARD, BERTO⁵, PEARCE, ANDREW⁶, GARRADD, GORDON⁷

¹ Dept. of Astronomy, Kyoto University, Kyoto 606-8502, Japan, e-mail: tkato@kusastro.kyoto-u.ac.jp

² 19 Greenland Drive, Drouin 3818, Victoria, Australia, e-mail: stubbo@sympac.com.au

³ Faculty of Science, Kyushu University, Fukuoka 810-8560, Japan, e-mail: yamaoka@rc.kyushu-u.ac.jp

⁴ RMB 2493, Ellinbank 3820, Australia, e-mail: pnelson@dcsi.net.au

⁵ Bronberg Observatory, PO Box 11426, Tiegerpoort 0056, South Africa, e-mail: LAGMonar@csir.co.za

⁶ 32 Monash Ave, Nedlands, WA 6009, Australia, e-mail: apearce@ozemail.com.au

⁷ PO Box 157, NSW 2340, Australia, e-mail: loomberah@ozemail.com.au

NSV 10934 was discovered as a large-amplitude suspected variable star of unknown classification. The cataloged range of variability was 11.2 to [15.0 p. We noticed that the object can be identified with a bright ROSAT X-ray source (1RXS J184050.3-834305). Since a combination of a large-amplitude variation and the strong X-ray emission suggests a cataclysmic variable, we started systematic monitoring of this NSV object through the VSNET Collaboration (vsnet-chat 3340).¹ The first outburst was detected on 2001 March 13 by RS (vsnet-alert 5778).² Three additional outbursts have been recorded since 2002 July. The well-observed most recent two outbursts have been characterized by a sudden rise (more than 1.3 mag within 1 d), which established the dwarf nova-type variability. Table 1 lists the observed outbursts. Although the rising phase was not covered by observations, the observed maximum magnitudes suggest that the first two outbursts were detected close to their maxima. Figure 1 depicts the long-term light curve based on visual observations by the authors (RS, NP, PA) and snapshot CCD observations. The accuracy of the visual observations is 0.2–0.3 mag, which will not affect the following discussion. The shortest interval of the observed outbursts is 46 d.

Astrometry of NSV 10934 was performed on CCD images taken by PN (2002 June 5.423 UT) and BM (2002 July 21.024 UT), both of which were taken during the rapid decline stage from outbursts. The variability of the object has been confirmed by a comparison between the two images. An average of measurements of two images (UCAC1 system, 182 and 71 reference stars respectingly; internal dispersion of the measurements was $\sim 0''.1$) has yielded a position of $18^h \ 40^m \ 52^s.52, -83^\circ \ 43' \ 09''.84$ (J2000.0). The position agrees with the USNO-A2.0 star at $18^h \ 40^m \ 52^s.28, -83^\circ \ 43' \ 09''.2$ (epoch 1983.040 and

¹ http://www.kusastro.kyoto-u.ac.jp/vsnet/Mail/chat3000/msg00340.html

² http://www.kusastro.kyoto-u.ac.jp/vsnet/Mail/alert5000/msg00778.html

	Date		JD-2400000	Max
2001	March	13	51982	12.9
2002	April	4	52369	12.7
2002	June	2	52428	12.9
2002	July	18	52474	12.7

Table 1. Outbursts of NSV 10934.

magnitudes r = 15.6, b = 16.5), or the GSC-2.2.1 star with position end figures of $52^{s}.420$ and 09''.74 (epoch 1993.767 and magnitudes r = 15.11, b = 17.06), which is most likely the quiescent counterpart of NSV 10934 (Figure 2). This identification has confirmed the previously proposed identification by Lopez, Girard (1990) better than an accuracy of 1''.

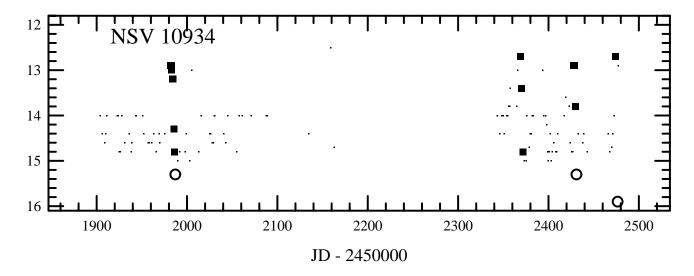


Figure 1. Long-term light curve of NSV 10934. Large and small dots represent positive and negative (upper limit) observations, respectively. Open circles are unfiltered CCD measurements, which have a sensitivity close to R_c . The most recent two CCD observations (NP and NP) have been calibrated by using GSC 9523.1025 (Tycho-2 magnitude: V = 11.73, B - V = +1.07). The overall uncertainty of the CCD photometry is 0.2 mag.

Figure 3 shows the enlarged light curve of the best observed outbursts. All the recorded outbursts rather quickly faded. The most recent two outbursts faded more than 1 mag within 3 d of the outburst maximum. Linear fits to the best-observed decline stages of the first two outbursts have yielded decline rates of 0.71 ± 0.06 mag d⁻¹ and 0.71 ± 0.03 mag d⁻¹, respectively. Rather fragmentary data of the recent two outbursts further suggest an even higher value close to the termination of the outbursts: the object faded by 1.5 mag in 0.90 d (between JD 2452430.02 and 2452430.92) and by 3.2 mag in 2.59 d (between JD 2452473.93 and 2452476.52).

The combination of relatively strong and relatively hard (hardness ratios: HR1 = 1.00, HR2 = 0.50) X-ray detection and short optical outbursts either suggests the possibility of an intermediate polar (IP) with dwarf nova-like outbursts, a non-magnetic HT Caslike unusual dwarf nova with rather irregularly spaced short outbursts (Kato et al., 2002;

Visual magnitude




Figure 2. Identification of NSV 10934. (Left) PN's image on 2002 June 5.423 UT (8 arcminutes square, north is up, and east is left; magnitude 15.3, slightly above quiescence). (Right) DSS red image showing NSV 10934 in quiescence.

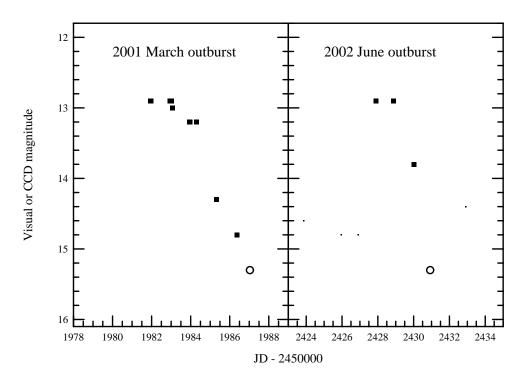


Figure 3. Enlarged light curve of the best observed outbursts of NSV 10934. The symbols are the same as in Figure 1.

Object	Count rate	HR1	HR2	V		
NSV 10934	0.239	1.00	0.50	15.9		
HT Cam	0.152	0.79	0.43	16.2		
a TI \cdot V \cdot 1.4.5.5.4.1.6 f \cdot V \cdot 1.4.000						

Table 2. Comparison of X-ray Properties of NSV 10934 and HT Cam^a

^a The X-ray data are taken from Voges et al. (1999).

Mukai et al., 1997; Wood et al., 1995), or a system resembling an unusual dwarf nova BZ UMa with short outbursts and quasi-periodic oscillations (Kato, 1999; Wenzel, 1982; Ringwald, Thorstensen, 1990; Jurcevic et al., 1994).

The precipitous fading (1.5 mag in 0.90 d) recorded during the terminal stage of the outbursts is unlike usual dwarf novae. The sequence of a more slowly fading plateau phase near outburst maxima and a subsequent rapid fading more resembles the behavior of an outburst in the recently discovered IP, HT Cam (Ishioka et al., 2002). The X-ray hardness ratios are also similar (Table 2). HT Cam showed a gradual decline for the first 0.5 d, followed by a dramatic decline by more than 4 mag d⁻¹ (Ishioka et al., 2002). Since the time-evolution of the light curve is slightly slower in NSV 10934, the orbital period of NSV 10934 is expected to be slightly longer than that of HT Cam (86 min), if NSV 10934 indeed turns out to be a HT Cam-like object.

In any case, NSV 10934 is an unusual dwarf nova which deserves further attention.

This work is partly supported by a grant-in aid [13640239 (TK), 14740131 (HY)] from the Japanese Ministry of Education, Culture, Sports, Science and Technology. The CCD operation of the Bronberg Observatory is partly sponsored by the Center for Backyard Astrophysics. The CCD operation by Peter Nelson is on loan from the AAVSO, funded by the Curry Foundation. This research has made use of the Digitized Sky Survey producted by STScI, the ESO Skycat tool, and the VizieR catalogue access tool.

References

- Ishioka, R., Kato, T., Uemura, M., Billings, G. W., Morikawa, K., Torii, K., Tanabe, K., Oksanen, A., Hyvonen, H., & Itoh, H 2002, PASJ, in press (astro-ph/0206184)
- Jurcevic, J. S., Honeycutt, R. K., Schlegel, E. M., & Webbink, R. F. 1994, PASP, 106, 481
- Kato, T. 1999, Inf. Bull. Var. Stars, 4768
- Kato, T., Baba, H., & Nogami, D. 2002, PASJ, 54, 79

Lopez, C. E., & Girard, T. M. 1990, PASP, 102, 1018

Mukai, K., Wood, J. H., Naylor, T., Schlegel, E. M., & Swank, J. H. 1997, ApJ, 475, 812

Ringwald, F. A., & Thorstensen, J. R. 1990, BAAS, 22, 1291

Voges, W., Aschenbach, B., Boller, T., Braeuninger, H., Briel, U., Burkert, W., Dennerl, K., Englhauser, J., et al. 1999, A&A, 349, 389

Wenzel, W. 1982, Inf. Bull. Var. Stars, 2256

Wood, J. H., Naylor, T., Hassall, B. J. M., & Ramseyer, T. F. 1995, MNRAS, 273, 772