¹⁸⁰Ta production in the classical s-process

Markus Loewe¹, Petr Alexa², Jorrit de Boer¹, Michael Würkner¹

¹Sektion Physik, Munich University, Am Coulombwall 1, Garching, D-85768, Germany

²Department of Physics and Measurements, Institute of Chemical Technology,

Technická 5, CZ-166 28 Prague 6, Czech Republic

(February 7, 2020)

The production and survival of the quasistable isomer ¹⁸⁰Ta during the stellar nucleosynthesis has remained a matter of discussion for years. A careful analysis of the available experimental data and theoretical calculations enabled us to reproduce the observed solar abundance of ¹⁸⁰Ta even in the classical s-process (kT = 28 keV - 33 keV).

26.20.+f, 26.30.+k, 27.70.+q, 97.10.Cv

¹⁸⁰Ta is the only nucleus present in nature in an 9⁻ isomeric state (¹⁸⁰Ta^m) at an energy of 75.3 keV. For its half-life an experimental lower limit of 1.2×10^{15} y was obtained [1]. The 1⁺ ground state of ¹⁸⁰Ta decays to ¹⁸⁰Hf and ¹⁸⁰W (half-life 8.15 h). ¹⁸⁰Ta^m has a very small abundance: Only 0.012% of natural Ta consists of ¹⁸⁰Ta^m, the rest is ¹⁸¹Ta. The solar abundance of ¹⁸⁰Ta^m (normalized to Si with the solar abundance of 10^{12}) is 2.48 (cf. solar abundances of neighbouring isotopes: 4.20· 10^4 for ¹⁷⁸Hf, 2.10·10⁴ for ¹⁷⁹Hf, 5.4·10⁴ for ¹⁸⁰Hf, and 173 for ¹⁸⁰W) [2].

To explain the production of ${}^{180}\text{Ta}^m$ during the nucleosynthesis, two types of production processes were proposed.

I. Explosive processes occur in supernovae:

1. The r-process leading to an isomer in ¹⁸⁰Lu decaying to an 8⁻ isomer in ¹⁸⁰Hf at 1.14 MeV, further decaying partially to ¹⁸⁰Ta^m [3,4]: The amount of ¹⁸⁰Ta^m produced in the r-process relative to the amount of ¹⁸⁰Hf can be obtained from [5]:

$$\frac{N_r(^{180}\text{Ta}^m)}{N_r(^{180}\text{Hf})} = f_m^{180} \cdot f_{\beta^-}^m , \qquad (1)$$

where f_m^{180} and $f_{\beta^-}^m$ are the branching factors for the β^- or $\beta^- + \gamma$ transitions ${}^{180}\text{Lu} \rightarrow {}^{180}\text{Hf}^m$ and ${}^{180}\text{Hf}^m \rightarrow {}^{180}\text{Ta}^m$, respectively. For $f_{\beta^-}^m$ a value of $(0.29 \pm 0.08)\%$ was found [4]. The laboratory value can also be used for the r-process. Corrections due to the high degree of ionization of ${}^{180}\text{Hf}^m$ can be neglected since the r-process duration ($\leq 100 \text{ s}$) is short compared to the isomer half-life (5.5 hr) and the temperature and density are greatly diminished when the decay of ${}^{180}\text{Hf}^m$ occurs. Values of $(0.46 \pm 0.15)\%$ [3] or $(0.005 \pm 0.018)\%$ [6] were found for f_m^{180} . These two values of f_m^{180} lead to $(9 \pm 4)\%$ of the observed ${}^{180}\text{Ta}^m$ solar abundance or to a negligible ${}^{180}\text{Ta}^m$ production.

- 2. In the rapid p-process, ${}^{180}\text{Ta}^m$ can be produced in the ${}^{181}\text{Ta}(\gamma, \mathbf{n})$ reaction (a negligible production [7] or an overproduction comparable to that of neighboring nuclei [8]).
- 3. In the ν -process during the supernova-core collapse into a neutron star, ¹⁸⁰Ta^m can be produced in the ¹⁸¹Ta(ν,ν' n) reaction [9,10].
- II. Non-explosive processes can be summarized as follows:
 - 1. The s-process branching in ¹⁸⁰Hf: In the s-process via ¹⁷⁹Hf(n, γ), the 8⁻ isomer in ¹⁸⁰Hf partially decaying to ¹⁸⁰Ta^m (with the branching factor $f_{\beta^-}^m$) is populated with the branching factor ^{Hf} f_n^m or *B* [11]. We assume that the classical s-process lasts more than 1 year, the temperature lies between kT = 28 keV and 33 keV [12], the neutron density $n_n = (4.1 \pm 0.6) \cdot 10^8$ cm⁻³ [13], the electron density $n_e = 5.4 \cdot 10^{26}$ cm⁻³ [14], and kT, n_n , and n_e remain constant during the s-process. For the relative abundance of ¹⁸⁰Ta^m one then obtains:

$$\left[\frac{N_s(^{180}\mathrm{Ta}^m)}{N_s(^{179}\mathrm{Hf})}\right]_1 = \frac{\langle \sigma \rangle_{^{179}\mathrm{Hf}+\mathrm{n}}}{\langle \sigma \rangle_{^{180}\mathrm{Ta}^m+\mathrm{n}}} \cdot \mathrm{Hf} f_n^m \cdot f_{\beta^-}^m , \quad (2)$$

where $\langle \sigma \rangle_{179}$ Hf+n and $\langle \sigma \rangle_{180}$ Ta^m+n are Maxwellian averaged neutron-capture cross sections taken from [5] (Table VIII) and [15,16] (Table 9), respectively. For $\langle \sigma \rangle_{179}$ Hf+n = (991 ± 30) mb, $\langle \sigma \rangle_{180}$ Ta^m+n = (1465 ± 100) mb (kT = 30 keV), ^{Hf}f_n^m = $\sigma^m (^{179}$ Hf) $/\sigma (^{179}$ Hf) = (1.24 ± 0.06)% [5], and $f_{\beta^-}^m \approx 0.7\%$ [5], this s-process branching can account for only (16 ± 3)% of the observed ¹⁸⁰ Ta^m solar abundance.

2. The s-process branching in ¹⁷⁹Hf: Excited states in ¹⁷⁹Hf decaying to ¹⁷⁹Ta can be thermally populated. ¹⁸⁰Ta^m is then produced in the ¹⁷⁹Ta(n, γ) reaction [17] with the branching factor ^{Ta}f_n^m. For the relative abundance of ¹⁸⁰Ta^m one then obtains:

$$\left[\frac{N_s(^{180}\mathrm{Ta}^m)}{N_s(^{178}\mathrm{Hf})}\right]_2 = \frac{\langle \sigma \rangle_{^{178}\mathrm{Hf}+\mathrm{n}}}{\langle \sigma \rangle_{^{180}\mathrm{Ta}^m+\mathrm{n}}} \cdot {^{\mathrm{Ta}}f_n^m} \cdot f_{180} , \quad (3)$$

where f_{180} is the branching factor for neutron captures at ¹⁷⁸Hf leading to ¹⁸⁰Ta,

$$f_{180} = \left\{ \frac{\lambda (^{179}\text{Hf}+\text{n})}{\lambda (^{179}\text{Hf})_{\beta^{-}}} \cdot \left[\frac{\lambda (^{179}\text{Ta})_{EC}}{\lambda (^{179}\text{Ta}+\text{n})} + 1 \right] + 1 \right\}^{-1}$$
(4)

and λ are transition rates. For kT = 30 keV, $\langle \sigma \rangle_{^{178}\text{Hf}+n} = 310 \text{ mb } [5], \text{Ta} f_n^m \approx (4.3 \pm 0.8)\%$ [18]. The other parameters are taken from [19] (an error of $\pm 30\%$ assumed) and interpolated for the n_e and T. For kT = 30 keV this s-process branching yields $(190 \pm 40)\%$ of the $^{180}\text{Ta}^m$ solar abundance.

It should be noted that all $^{180}{\rm W}$ can be produced in the s-process via the decay of the $^{180}{\rm Ta}$ ground-state. For the relative abundance of $^{180}{\rm W}$ one can write

$$\frac{N_s(^{180}\mathrm{W})}{N_s(^{178}\mathrm{Hf})} = \frac{\langle \sigma \rangle_{^{178}\mathrm{Hf}+\mathrm{n}}}{\langle \sigma \rangle_{^{180}\mathrm{W}+\mathrm{n}}} \cdot \left(1 - {^{\mathrm{Ta}}}f_n^m\right) \cdot f_{180} \cdot f_{\beta^-} ,$$
(5)

where f_{β^-} is the branching factor for the ¹⁸⁰Ta ground-state decay to ¹⁸⁰W (numerical values taken from [18,19]). For kT = 30 keV this process can account for $(95 \pm 36)\%$ of the ¹⁸⁰W solar abundance.

- 3. In the s-process during the He shell burning in the AGB phase of 1.5 to $3M_{\odot}$ mass stars about 85% of $^{180}\text{Ta}^m$ can be produced [16].
- 4. The p-process in higly evolved massive stars: During the presupernova phase under temperatures $T > 10^9$ K, thermal photons can induce the reaction ¹⁸¹Ta(γ ,n) populating ¹⁸⁰Ta^m [20].
- 5. $^{180}\text{Ta}^m$ production in the cosmic radiation: Protons from the low-energy component of the galactic cosmic radiation can produce $^{180}\text{Ta}^m$ via the (p,yp xn) reaction on s-process or r-process nuclei in the interstellar medium [21].

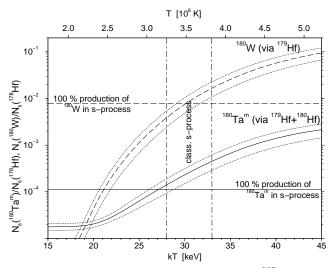


FIG. 1. The total s-process abundance of $^{180}\text{Ta}^m$ (solid line) and ^{180}W (long-dashed line) calculated relative to the ^{178}Hf abundance as a function of the thermal energy kT or temperature T. Error bands are depicted by dotted lines. The s-process temperature window [12] is marked by dot-dashed lines.

The total relative s-process abundance of ${}^{180}\text{Ta}^m$ can be calculated from:

$$\frac{N_s(^{180}\mathrm{Ta}^m)}{N_s(^{178}\mathrm{Hf})} = \frac{N_s(^{179}\mathrm{Hf})}{N_s(^{178}\mathrm{Hf})} \cdot \left[\frac{N_s(^{180}\mathrm{Ta}^m)}{N_s(^{179}\mathrm{Hf})}\right]_1 + \left[\frac{N_s(^{180}\mathrm{Ta}^m)}{N_s(^{178}\mathrm{Hf})}\right]_2$$
(6)

From Fig. 1 one can see that for kT = 30 keV an amount of ¹⁸⁰Ta^{*m*} (2.0 ± 0.5) times larger than the observed one can be produced in the classical s-process.

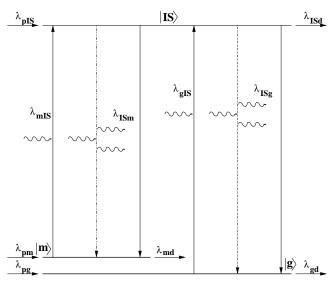


FIG. 2. Internal and external population and depopulation possibilities in the three-level system described by means of transition rates λ [22].

This overproduction is reduced by intermediate states (IS) in ¹⁸⁰Ta: In the s-process site thermal photons may excite higher-lying levels which then decay back either to the 1^+ ground state or to the 9^- isomer. To find these levels Belic *et al.* [10,23] used the Stuttgart Dynamitron facility with both enriched (5.6%) and natural Ta targets. Irradiations were performed for bremsstrahlung endpoint energies $E_0 = 0.8-3.1$ MeV. Depopulation of the isomer was observed down to $E_0 \approx 1.01$ MeV. This means that the lowest IS may have an excitation energy $E_{IS} = 1.085$ MeV (above the ground state). Assuming that E_{IS} is the excitation energy of the lowest IS, the experimental total integrated depopulation cross section I_D turns out to be (5.7 ± 1.2) eV fm². Then the effective lifetime of the IS for the depopulation into the ground state $\tau_{\rm eff}$ is roughly equal to $6 \cdot 10^{-11}$ s.

The IS $|IS\rangle$ decays via a γ -cascade, and lifetimes and energies of the decay states $|k\rangle$ are not known. Klay [24] showed that multi-step transitions from $|IS\rangle$ to the ground-state $|g\rangle$ can be substituted by a direct transition from $|IS\rangle$ to $|g\rangle$ if the states $|k\rangle$ posses short enough lifetimes τ_k , i.e.

$$\tau_k \ll \tau_{\text{eff}} \cdot \frac{2I_k + 1}{2I_{IS} + 1} \cdot \exp\left(|E_{IS} - E_k|/kT\right) \tag{7}$$

where E_{IS} and I_{IS} , E_k and I_k are the energies and spins of the IS and the states $|\mathbf{k}\rangle$, respectively. It can be shown that the condition (7) is fulfilled in ¹⁸⁰Ta and transitions from the isomer $|\mathbf{m}\rangle$ to the ground-state $|\mathbf{g}\rangle$ can be studied in the three-level system (see Fig. 2).

The population of the three-level system can be described by the following coupled inhomogeneous linear differential equations:

$$\frac{dN_m}{dt} = \lambda_{pm} N_s - (\lambda_{mIS} + \lambda_{md}) N_m + \lambda_{ISm} N_{IS}$$

$$\frac{dN_{IS}}{dt} = \lambda_{pIS} N_s + \lambda_{gIS} N_g + \lambda_{mIS} N_m$$

$$- (\lambda_{ISg} + \lambda_{ISm} + \lambda_{ISd}) N_{IS} \qquad (8)$$

$$\frac{dN_g}{dt} = \lambda_{pg} N_s - (\lambda_{gIS} + \lambda_{gd}) N_g + \lambda_{ISg} N_{IS} ,$$

where λ_{px} (λ_{xd}) are the population (depopulation) transition rates of the state $|x\rangle$, λ_{xy} are the transition rates between the states $|x\rangle$ and $|y\rangle$, N_x is the number of nuclei in the state $|x\rangle$, $N_x(t=0) = 0$, and N_s is a constant number of seed nuclei (¹⁷⁸Hf in our case).

In previous analyses, e.g. [23,25], the effect of an IS on the survival of ¹⁸⁰Ta^m in the presence of a stellar photon bath was calculated by solving coupled differential equations for the three-level system isomer \leftrightarrow IS \leftrightarrow ground-state without taking into account the population of the three levels due to the s-process simultaneously, i.e. $\lambda_{pm} = \lambda_{pIS} = \lambda_{pg} = 0$ was assumed.

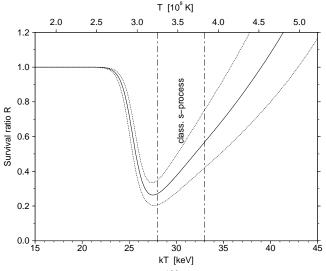


FIG. 3. Survival ratio R of ¹⁸⁰Ta^m as a function of kT or T for the IS at $E_{IS} = 1.085$ MeV. Error bands are marked by dotted lines, the s-process temperature window by dot-dashed lines.

For $t \to \infty$ the solution of (8) approaches the equilibrium solution. Since the maximum equilibrium relaxation time τ_{max} ($\tau_{max} < 100$ days for kT between 15 keV and 45 keV) is smaller than the s-process duration (> 1 year) the exact solution of (8) can be approximated by the equilibrium solution. In the case of existing IS one can define the survival ratio R of $^{180}\mathrm{Ta}^m$ (depicted in Fig. 3):

$$R \equiv \frac{N_m(t \to \infty)}{N_s(^{178}\text{Hf})} / \frac{N_s(^{180}\text{Ta}^m)}{N_s(^{178}\text{Hf})}$$
(9)

where $N_s(^{178}\text{Hf}) = N_s \text{ in } (8)$, $N_s(^{180}\text{Ta}^m)/N_s(^{178}\text{Hf})$ represents the relative abundance for no IS and is obtained from (6). The survival ratio R is larger than 0.2 in the whole temperature interval. For $kT \leq 21$ keV the coupling between the isomer and the ground state via the IS is negligible. Note that R > 1 for $kT \approx 40$ keV.

It can be shown that for kT = 30 keV only dominant transition rates λ must be taken into account and that the equilibrium solution can be approximated by

$$\frac{N_m(t \to \infty)}{N_s(^{178}\text{Hf})} = \left[\frac{N_s(^{180}\text{Ta}^m)}{N_s(^{178}\text{Hf})}\right]_{IS} \approx \frac{\lambda_{pm} + \lambda_{pg} + \lambda_{pIS}}{\lambda_{gd}/P + \lambda_{md}}$$
(10)

where

$$P = \frac{2I_m + 1}{2I_g + 1} \cdot \exp\left(-75.3 \text{ keV}/kT\right) \approx 0.5 , \qquad (11)$$

$$\lambda_{md} = \lambda (^{180} \mathrm{Ta}^m + \mathrm{n}) = n_n \cdot \left(\frac{2kT}{m_n}\right)^{1/2} \langle \sigma \rangle_{^{180} \mathrm{Ta}^m + \mathrm{n}} ,$$
(12)

 $\lambda_{md} \approx 10^{-7} \text{ s}^{-1}, \ m_n \text{ is the neutron mass, } \lambda_{gd} = \lambda ({}^{180}\text{Ta})_{\beta^-} + \lambda ({}^{180}\text{Ta})_{EC} = 4.2 \cdot 10^{-6} \text{ s}^{-1} [19],$

$$\lambda_{pm} + \lambda_{pg} + \lambda_{pIS} \approx \lambda (^{178} \text{Hf+n}) \cdot \left(f_{180} + ^{\text{Hf}} f_n^m \cdot f_{\beta^-}^m \right) ,$$
(13)

where $\lambda(^{178}\text{Hf}+n)$ can be calculated from $\langle \sigma \rangle_{^{178}\text{Hf}+n}$. The two terms in (13) originate in the two s-process branchings via ^{179}Hf and $^{180}\text{Hf}^m$ that can produce ^{180}Ta . As a consequence of (10) the approximate solution does not depend on properties of the IS like its spin, energy, lifetime and transition rates to isomer and ground state.

In Fig. 4 the relative abundance of ${}^{180}\text{Ta}^m$ as a function of kT or T is depicted. The equilibrium solution of (8) with the IS at 1.085 MeV is compared to the case of no IS (cf. Fig. 1). Note that for $kT \ge 29$ keV the approximate (10) and the equilibrium solution are indistinguishable. As can be seen in Fig. 4 exactly 100% of the solar ${}^{180}\text{Ta}^m$ abundance can be reproduced in the middle of the s-process temperature window. Other IS that may be found in the future will not change this result (cf. a possible IS below 737 keV [26]).

If the IS at 1.085 MeV in 180 Ta is taken into account the relative abundance of 180 W (5) must be corrected:

$$\left[\frac{N_s(^{180}\mathrm{W})}{N_s(^{178}\mathrm{Hf})}\right]_{IS} \approx \frac{\langle \sigma \rangle_{^{178}\mathrm{Hf}+\mathrm{n}}}{\langle \sigma \rangle_{^{180}\mathrm{W}+\mathrm{n}}} \cdot \left(1 - {^{\mathrm{Ta}}f_n^m R}\right) \cdot f_{180} \cdot f_{\beta^-} .$$
(14)

Since the survival ratio $R \leq 1$ for the s-process temperature window (see Fig. 3) and ${}^{\mathrm{Ta}}f_n^m = 4.3\%$ the maximum change of the relative abundance of ${}^{180}\mathrm{W}$ due to the IS represents about 4% and can be neglected.

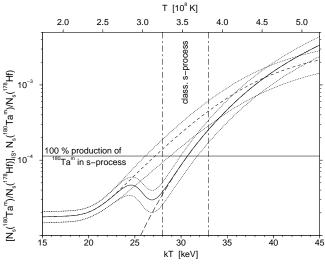


FIG. 4. Comparison of the total s-process abundances of $^{180}\text{Ta}^m$ calculated relative to the ^{178}Hf abundance as a function of the thermal energy kT or temperature T: for the IS at 1.085 MeV the equilibrium solution of (8) is denoted by a bold solid line, and the approximate solution (10) by a bold long-dashed line, and the total abundance for no IS from (6) by a bold dashed line. Dotted lines correspond to error bands, dot-dashed lines to the s-process temperature window.

We have shown that ${}^{180}\text{Ta}^m$ could be produced in the classical s-process dominantly via the branching in 179 Hf. The production of 180 Ta^m is then connected to the production of 180 W. For the temperature window kT = (28 - 33) keV we obtain $(50 \pm 20)\% - (220 \pm 80)\%$ of ¹⁸⁰W produced in the s-process via ¹⁸⁰Ta. Assuming sufficiently low temperatures in the star evolution phases following the s-process and the IS at $E_{IS} \leq 1.085$ MeV as observed in the Stuttgart photoactivation experiment [23,10], the s-process production of ¹⁸⁰Ta^m ranges from $(30 \pm 10)\%$ to $(230 \pm 80)\%$ of its observed solar abundance for the same temperature window. For the middle of the temperature window (kT = 30.5 keV) we obtain (90 ± 30) % of ¹⁸⁰Ta^m (see Fig. 4) and (110 ± 40) % of 180 W. It should be noted that 180 W is often listed among p-process nuclei [8]. An upper limit for its production in the s-process provided by an improved model of the p-process would have direct consequences for the $^{180}\text{Ta}^m$ production in the classical s-process via the branchings in 179 Hf and 180 Hf.

ACKNOWLEDGMENTS

The authors are grateful to Dr. F. Käppeler and D. Brandmaier for valuable discussions.

 J.B. Cumming, D.E. Alburger, Phys. Rev. C 31, 1494 (1985).

- [2] E. Anders and N. Grevesse, Geochim. Cosmochim. Acta 53, 197 (1989).
- [3] W. Eschner, W.D. Schmitt-Ott, E. Runte, L. Gippert, H. Beer, G. Walter, R. Kirchner, O. Klepper, E. Roeckl, and D. Schardt, Z. Phys. A317, 281 (1984).
- [4] S.E. Kellogg and E.B. Norman, Phys. Rev. C 46, 1115 (1992).
- [5] H. Beer and R.L. Macklin, Phys. Rev. C 26, 1404 (1982).
- [6] S.E. Kellogg and E.B. Norman, Phys. Rev. C 34, 2248 (1986).
- [7] S.E. Woosley and W.M. Howard, Astrophys. J. Suppl. Series 36, 285 (1978).
- [8] M. Rayet, M. Arnould, M. Hashimoto, N. Prantzos, and K. Nomoto, Astron. Astrophys. 298, 517 (1995).
- [9] S.E. Woosley, D.H. Hartmann, R.D. Hoffman, and W.C. Haxton, Astrophys. J. 356, 272 (1990).
- [10] D. Belic, C. Arlandini, J. Besserer, J. de Boer, J.J. Carroll, J. Enders, T. Hartmann, F. Käppeler, H. Kaiser, U. Kneissl, E. Kolbe, K. Langanke, M. Loewe, H.J. Maier, H. Maser, P. Mohr, P. von Neumann-Cosel, A. Nord, H.H. Pitz, A. Richter, M. Schumann, F.-K. Thielemann, S. Volz, A. Zilges, Phys. Rev. C 65, 035801 (2002).
- [11] H. Beer and E. Warde, Nature (London) **291**, 308 (1981).
- [12] K. Wisshak, F. Voss, F. Käppeler, K. Guber, L. Kazakov, N. Kornilov, M. Uhl, and G. Reffo, Phys. Rev. C 52, 2762 (1995).
- [13] K.A. Toukan, K. Debus, F. Käppeler, and G. Reffo, Phys. Rev. C 51, 1540 (1995).
- [14] J. Best, Forschungszentrum Karlsruhe Report No. 5824 (1996).
- [15] K. Wisshak, F. Voss, C. Arlandini, F. Käppeler, M. Heil, R. Reifarth, M. Krtička, and F. Bečvář, Forschungszentrum Karlsruhe Report No. 6362 (2000).
- [16] K. Wisshak, F. Voss, C. Arlandini, F. Bečvář, O. Straniero, R. Gallino, M. Heil, F. Käppeler, M. Krtička, S. Masera, R. Reifarth, and C. Travaglio, Phys. Rev. Lett. 87, 251102 (2001).
- [17] K. Yokoi and K. Takahashi, Nature (London) **305**, 198 (1983).
- [18] Zs. Németh, F. Käppeler, and G. Reffo, Astrophys. J. 392, 277 (1992).
- [19] K. Takahashi and K. Yokoi, Atomic Data Nucl. Data Tables 36, 375 (1987).
- [20] M. Arnould, Astron. Astrophys. 46, 117 (1976).
- [21] K.L. Hainebach, D.N. Schramm, and J.B. Blake, Astrophys. J. 205, 920 (1976).
- [22] R.A. Ward and W.A. Fowler, Astrophys. J. 238, 266 (1980).
- [23] D. Belic, C. Arlandini, J. Besserer, J. de Boer, J.J. Carroll, J. Enders, T. Hartmann, F. Käppeler, H. Kaiser, U. Kneissl, M. Loewe, H.J. Maier, H. Maser, P. Mohr, P. von Neumann-Cosel, A. Nord, H.H. Pitz, A. Richter, M. Schumann, S. Volz, and A. Zilges, Phys. Rev. Lett. 83, 5242 (1999).
- [24] N. Klay, PhD. Thesis, Forschungszentrum Karlsruhe Report No. 4675 (1990).
- [25] M. Schumann, PhD. Thesis, Forschungszentrum Karlsruhe Report No. 5985 (1997).
- [26] L. Lakosi, T.C. Nguyen, Nucl. Phys. A 697, 44 (2002).