Advancing Multi-Step Mathematical Reasoning in Large Language Models through Multi-Layered Self-Reflection with Auto-Prompting

André de Souza Loureiro© Luiz de Queiroz College of Agriculture University of São Paulo Brazil a.loureiro@usp.br

Julieta Noguez© School of Engineering and Sciences Tecnologico de Monterrey Mexico jnoguez@tec.mx Jorge Valverde-Rebaza^b School of Engineering and Sciences Tecnologico de Monterrey Mexico jvalverr@tec.mx

David Escarcega® School of Engineering and Sciences Tecnologico de Monterrey Mexico descarcega@tec.mx

Ricardo Marcacini

Institute of Mathematics and Computer Sciences University of São Paulo Brazil ricardo.marcacini@usp.br

July 1, 2025

ABSTRACT

Recent advancements in Large Language Models (LLMs) have significantly improved their problemsolving capabilities. However, these models still struggle when faced with complex multi-step reasoning tasks. In this paper, we propose the *Multi-Layered Self-Reflection with Auto-Prompting* (MAPS) framework, a novel approach designed to enhance multi-step mathematical reasoning in LLMs by integrating techniques such as Chain of Thought (CoT), Self-Reflection, and Auto-Prompting. Unlike traditional static prompting methods, MAPS employs an iterative refinement process. Initially, the model generates a solution using CoT prompting. When errors are detected, an adaptive self-reflection mechanism identifies and analyzes them, generating tailored prompts to guide corrections. These dynamically adjusted prompts enable the model to iteratively refine its reasoning. Experiments on four well-established benchmarks across multiple LLMs show that MAPS significantly outperforms standard CoT and achieves competitive results with reasoning-optimized models. In addition, MAPS enables general-purpose LLMs to reach performance levels comparable to specialized reasoning models. While deeper reflection layers improve accuracy, they also increase token usage and costs. To balance this trade-off, MAPS strategically limits reflection depth, ensuring an optimal balance between cost and reasoning performance.

Keywords Large Language Models · Adaptive Prompting · Multi-Step Reasoning · LLMs for Mathematical Reasoning.

^{*}Corresponding author: jvalverr@tec.mx

Accepted for publication in: European Conference on Machine Learning and Principles and Practice of Knowledge Discovery in Databases (ECML PKDD 2025). Research Track

Editors: Rita P. Ribeiro, Bernhard Pfahringer, Pedro Larrañaga, and Nathalie Japkowicz To appear in: Springer in the Lecture Notes in Computer Science Series (LNCS), September 2025

1 Introduction

Large Language Models (LLMs) have significantly impacted a wide range of applications, including healthcare, finance, education, and others [1, 6]. Despite these advances, researchers in academia and industry continue striving to equip LLMs with human-like reasoning skills to enhance generalization in real-world problem-solving through abstraction and logical inference [13, 11, 1].

A common approach involves fine-tuning LLMs for logical and mathematical tasks. For instance, models from the GPT-4 family [9] have demonstrated strong performance in logical inference, problem-solving, and mathematical reasoning. Models such as OpenAI o3-mini [8] and DeepSeek-R1 [3], further strengthen reasoning and coding. However, while effective in multi-step problem-solving, pre-trained models with native reasoning abilities require substantial computational resources, making training and deployment costly.

A more resource-efficient alternative to extensive pre-training is prompt tuning, a process in which a pre-trained model is further optimized using curated datasets containing labeled instruction-response pairs [15]. However, conventional prompting strategies such as zero-shot or auto-prompts do not fully exploit the reasoning potential of LLMs [6, 13].

Recent advances in adaptive prompting techniques have aimed to enhance multi-step reasoning. Chain-of-Thought (CoT) prompting, for example, guides the model to generate intermediate reasoning steps before arriving at a final answer [12]. Although CoT improves performance, it does not always prevent the propagation of errors. Self-Reflection (SR) has been introduced to address this shortcoming by prompting the model to critically review and adjust its own responses, mimicking human self-correction [10]. However, relying solely on single-pass reflection often limits the model's ability to correct deeper logical or arithmetic mistakes. Thus, for more complex problem statements, multiple iterative reflection layers are needed to achieve better results [7].

These limitations underscore the need for more sophisticated techniques capable of iteratively refining a model's reasoning process. To address this, we propose the *Multi-layer Auto-Prompted Self-reflection* (MAPS) framework, a novel approach designed to enhance reasoning capabilities by dynamically generating customized reflection prompts and incorporating iterative feedback mechanisms. In contrast to conventional prompting techniques that utilize static reflection prompts, MAPS engages in a multi-stage process. Initially, the model generates a preliminary solution using CoT prompting, which guides the reasoning process through explicit step-by-step analysis. If the initial answer is found to be incorrect, the framework then initiates adaptive reflection iterations. In these iterations, the model produces tailored prompts that specifically address the identified errors, allowing for focused self-reflection and correction. This iterative refinement process enables the model to improve its reasoning over successive attempts, ultimately leading to more accurate solutions.

To validate the effectiveness of the MAPS framework, we perform a comprehensive evaluation on GSM8K [2], GSM-Symbolic [7], AIME 2025 [17], and MATH [16] datasets. The results demonstrate that MAPS significantly enhances the ability of general-purpose LLMs, such as LLaMA, to detect and correct errors. Furthermore, MAPS demonstrates competitive performance when compared to pre-trained models that are specifically engineered with inherent reasoning capabilities, such as OpenAI's o3-mini and o4-mini [19], as well as Google's Gemini 2.5 Flash and Gemini 2.5 Pro [18].

The remainder of this paper is structured as follows. Section 2 provides a review of the most relevant prompting techniques for enhancing reasoning in large language models. Section 3 introduces the MAPS framework, detailing its operational mechanisms. Section 4 outlines the experimental setup designed to assess the performance of MAPS. Section 5 presents and discusses the results of the experimental evaluation across various models. Finally, Section 6 summarizes the key findings and highlights potential directions for future research.

2 Related Work

General-purpose LLMs often struggle with solving mathematical word problems. This challenge arises in part because transformer-based architectures are inherently designed to generate text one token at a time [2]. Consequently, to improve their problem-solving capabilities, it is crucial to design prompts that encourage step-by-step reasoning.

A key approach to guiding LLMs in step-by-step reasoning is prompt learning, which instructs the model to follow structured reasoning steps. Wei et al. (2022) [12] introduced Chain-of-Thought (CoT) prompting, showing that prompting an LLM to rephrase question information as intermediate steps significantly improves performance over direct answers. CoT's success has driven further research into reasoning in LLMs, inspiring techniques like auto-CoT, ZS-CoT, Complexity-based prompting, Tree of Thoughts (ToT), and others [13, 14].

Renze & Guven (2024) [10] introduced Self-Reflection (SR) prompting to address CoT's limitations. While CoT improves reasoning through step-by-step guidance, it lacks mechanisms for evaluating and correcting errors. SR

prompting enables models to refine responses, enhancing accuracy and problem-solving. However, its effectiveness depends on the use of well-constructed prompts [5] and the implementation of multi-layered strategies to tackle more complex logical or arithmetic problems [7].

Despite advancements, existing methods often struggle with dynamic error adaptation in complex tasks. Techniques like CoT and SR provide structured reasoning but lack iterative error correction. Our proposal addresses these gaps by integrating adaptive self-reflection to identify errors and generate tailored prompts, enhancing reasoning in general-purpose LLMs and bridging the gap between static methods and dynamic reasoning needs.

3 MAPS: Multi-layer Auto-Prompted Self-reflection

In this section, we present our novel framework, *Multi-Layered Self-Reflection with Auto-Prompting* (MAPS), which is designed to enhance multi-step reasoning in LLMs. MAPS builds on the Chain-of-Thought (CoT) paradigm and traditional self-reflection techniques by introducing an iterative mechanism that dynamically adjusts reflection prompts according to the problem's structure, complexity, and previously identified errors. This adaptive approach seeks to improve the model's reasoning accuracy and robustness by fostering deeper introspection and targeted problem-solving strategies. The details of MAPS are explained below.

3.1 Framework Overview

Traditional prompting methods, including the original version of SR (*i.e.*, single-pass SR), utilize a fixed reflection prompt to identify and correct errors in an initial CoT-generated solution, as illustrated in Figure 1a. However, such static prompts may fail to address diverse error types or deeper logical and arithmetic mistakes, particularly in complex symbolic problems. To overcome these limitations, our framework introduces the following key contributions.

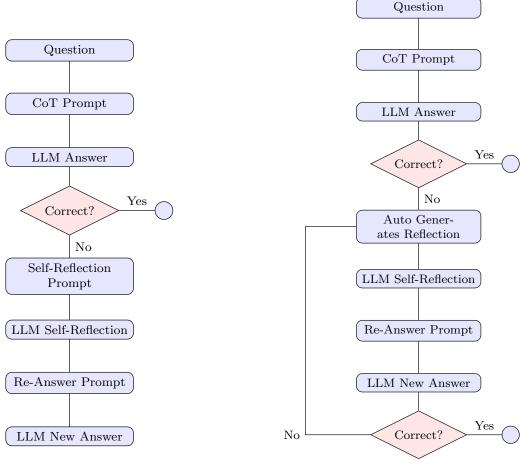
- 1. Iterative Reflection: After the initial CoT response, the model's answer is examined for correctness. If incorrect, the framework initiates one or more reflection iterations.
- 2. Auto-Prompting (Meta-Prompting): Instead of applying a one-size-fits-all reflection template, the model is guided to generate a tailored self-reflection prompt. This reflection prompt is dynamically created based on the problem's characteristics, known error patterns, and the complexity of the task.
- 3. Dynamic Adaptation: If a single reflection iteration does not yield the correct answer, additional layers of self-reflection are executed. In each iteration, a new auto-generated reflection prompt is produced to iteratively refine the reasoning until the correct solution is obtained or a preset maximum number of iterations is reached.

Therefore, while SR performs one reflection cycle using a static prompt, MAPS fine-tunes the model iteratively by generating customized reflection prompts and continuously updating answers, as depicted in Figure 1b. This capability allows for systematic detection and correction of errors, ensuring better performance in reasoning-related tasks.

3.2 Methodology

As illustrated in Figure 1b, our approach proceeds in the following steps:

- 1. Initial CoT Reasoning: The LLM is provided with the original question and a Chain-of-Thought prompt (*e.g.*, *"Let's think step by step ..."*). This produces an initial answer along with intermediate reasoning steps.
- 2. Correctness Verification: The output is evaluated against the expected answer or verified using an external correctness check. If the response is correct, the process is terminated.
- 3. Auto-Prompt Generation: If the answer is incorrect, the LLM is tasked with generating a customized reflection prompt that adapts the standard reflection template to the specifics of the problem. This meta-prompt encourages the LLM to: (i) diagnose its mistakes, (ii) list common error types, and (iii) provide refined instructions for re-solving the problem.
- 4. Self-Reflection and Re-Answering: Guided by the auto-generated reflection prompt, the model analyzes the errors in its previous attempt, identifies the missteps, and then re-solves the problem with corrective feedback incorporated.
- 5. Iterative Update: The newly generated answer undergoes verification. If it remains incorrect, the auto-prompt generation and self-reflection cycle repeat until a correct solution is produced or a predefined maximum number of iterations is reached. We recommend limiting this process to a maximum of three cycles (layers) to balance thoroughness with computational efficiency.



(a) SR with single-pass.

(b) MAPS.

Figure 1: Comparison of (a) Self-Reflection with single-pass and (b) Multi-layer Auto-Prompted Self-Reflection (MAPS).

By iteratively generating and responding to tailored auto-prompts, the model systematically identifies and corrects errors through self-reflection. Consequently, MAPS effectively stimulates the reasoning capabilities of base models.

3.3 MAPS Meta-prompt

Figure 2 illustrates the meta-prompt that guides the model in generating tailored self-reflection prompts for each question. Rather than relying on static instructions, the MAPS meta-prompt defines the model's role as an expert in adapting reasoning strategies and ensures that self-reflection is dynamically adjusted to the specific characteristics of the problem.

This adaptation within the meta-prompt allows the model to consider crucial factors such as the type of problem (e.g., arithmetic or geometry), typical errors associated with that domain, and the complexity of the reasoning required. The meta-prompt employs a structured yet flexible framework, enabling the model to integrate pertinent domain knowledge at each stage of reflection. To support this process, examples, including error cases, are provided to demonstrate effective self-reflection. Finally, the model applies this structured methodology to novel problems, generating reflection prompts dynamically rather than relying on static templates.

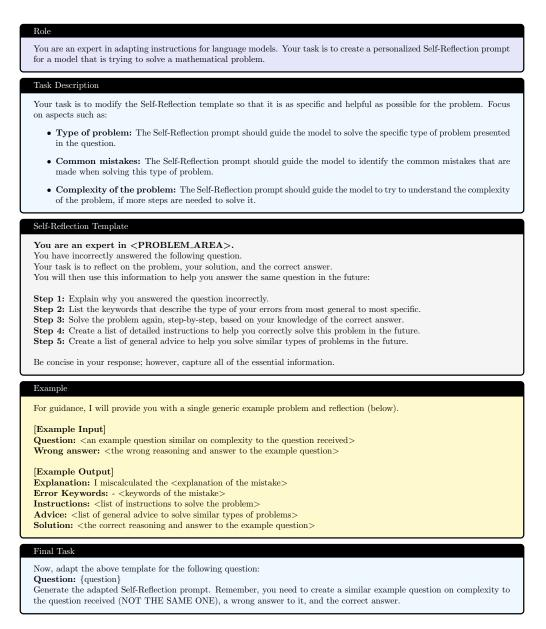
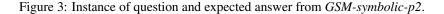


Figure 2: Meta-prompt (template) to apply MAPS.

3.4 Applying MAPS

MAPS can be applied to any LLM. To illustrate its use, we implement it on Llama 3.1-8B Instruct and demonstrate its performance on a representative instance from the *GSM-symbolic-p2* dataset, which naturally embodies a mathematical problem (details in Section 4.2). The selected data instance is depicted in Figure 3.

Question	
Carlos places almonds on bowls and tables. Each bowl can hold 24 almonds, while each table can hold three times Carlos has 720 almonds, 7 bowls, and 3 tables. Unfortunately, 2 tables break. Carlos then eats one-fifth of all the alm How many more bowls does Carlos need so he can place all the remaining almonds?	
Expected Answer	
14 more bowls.	



The reflection cycle for this problem, executed through CoT and MAPS, is summarized in Table 1. Initially, the CoT reasoning produces an incorrect answer of 7 more bowls, likely due to an error in adding or subtracting the available capacity. In the first reflection layer for MAPS (1*L*), despite the use of an auto-generated prompt, the LLM fails to identify and correct the miscalculation. However, in the second reflection layer (2*L*), an adapted prompt generated based on the prior error analysis enables the model to identify the mistake and compute the correct answer of 14 more bowls.

Table 1: Summary	of multi-lay	er reflecti	on iterations for a sa	ample from	GSM-symbolic-p2.
	Stage	Answer	Reflection Layer	Correct?	
	CoT	7	_	No	

CoT	7	-	No
MAPS 1L	7	1	No
MAPS 2L	14	2	Yes

This example clearly illustrates the fundamental capability of MAPS: when a single-pass reflection is insufficient, multiple layers of auto-prompting and self-reflection progressively refine the solution until the correct answer is obtained. To provide a closer approximation of the model's reflection process, an excerpt from the second reflection prompt is presented in Figure 4.

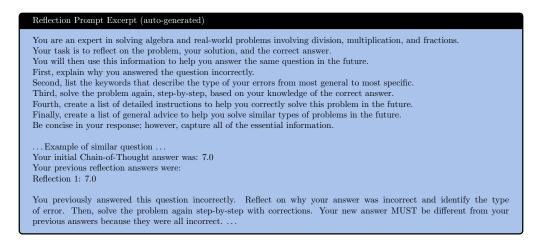


Figure 4: Excerpt of the auto-generated reflection prompt from the second MAPS cycle (2L).

4 Experimental Setup

This section outlines the experimental setup for evaluating MAPS in prompt tuning to enhance multi-step reasoning in LLMs, ensuring reproducibility and transparency.

4.1 Models

Our evaluation encompassed a diverse array of LLMs, selected based on variations in parameter size, architecture, computational efficiency, and reasoning capabilities.

Firstly, we evaluated smaller but cost-effective models such as Meta's Llama 3.1-8B Instruct, OpenAI's GPT-4o-mini-2024-07-18 and Google's Gemma-2- 9b-it. These models are optimized for rapid inference and lower operational costs, although their performance on complex tasks tends to be limited. Second, we considered mid-sized models, including Google's Gemma-2-27b-it and Mistral AI's instruct-optimized Mistral-Small-24b-Instruct-2501. These models strike an effective balance between computational expense and performance, demonstrating robust capabilities across a wide range of applications. Lastly, we examine larger models, such as Meta's Llama 3.1-70B Instruct, DeepSeek's DeepSeek-V3, and OpenAI's and GPT-4o-2024-11-20, which were selected for their superior performance enabled by extensive parameter counts and advanced pre-training techniques.

To establish performance benchmarks, we included specialized reasoning models from OpenAI, such as o1-preview, o3-mini, and o4-mini, as well as Google's models, Gemini 2.5 Flash and Gemini 2.5 Pro. These models are explicitly optimized for complex reasoning tasks and serve as essential reference points for contextualizing the results obtained from general-purpose models enhanced by MAPS.

4.2 Datasets

We evaluated our approach using four prominent datasets for mathematical reasoning: *GSM8K*, *GSM-Symbolic*, *AIME* 2025, and *MATH* 500, which collectively cover a broad spectrum of difficulty, from basic arithmetic to advanced symbolic manipulation, allowing for a comprehensive evaluation of our proposal.

GSM8K. This dataset contains grade school-level mathematical problems requiring multi-step reasoning, serving as a standard benchmark for assessing LLM performance on basic arithmetic and algebra tasks [2].

GSM-Symbolic. Derived from *GSM8K*, this dataset introduces varying levels of symbolic complexity to assess reasoning robustness [7]. It includes three progressively challenging variants. The *main* variant consists of original problems with modified entity names and numerical values, designed to evaluate the model's ability to generalize beyond surface-level features. The p1 variant extends the *main* version by adding an extra complexity clause, requiring more nuanced reasoning. Finally, the p2 variant represents the most challenging setting, incorporating two additional complexity clauses to test performance under significant symbolic transformations.

AIME 2025. The American Invitational Mathematics Examination (AIME) consists of highly challenging competitionlevel problems in algebra, combinatorics, and number theory [17]. These questions are crafted to test the boundaries of advanced mathematical reasoning, making AIME 2025 a formidable benchmark for evaluating current models.

MATH 500. This dataset is a curated selection of 500 diverse problems from the original MATH benchmark, encompassing topics such as probability, algebra, trigonometry, and geometry [16]. It is designed to assess a model's capability to apply mathematical principles and execute complex calculations.

4.3 Evaluation Metrics

To evaluate our framework, we used three key metrics:

Accuracy. The proportion of correctly answered questions, N_{corr} , relative to the total number of questions, N_{total} . Thus, accuracy is given by Accuracy = $\frac{N_{\text{corr}}}{N_{\text{total}}}$.

Symbolic Loss. Measures the accuracy drop from the GSM8K dataset to the GSM-Symbolic variants, calculated as Symbolic Loss = $Accuracy_{GSM8K} - Accuracy_{GSM-Symbolic}$. Lower values indicate greater robustness to symbolic complexity.

Cost Analysis. The total inference cost per 100 questions, calculated from generated tokens and provider-specified costs.

4.4 Procedure

This study conducts two evaluations to assess the effectiveness of prompting techniques for tuning both conventional LLMs and reasoning-specialized models. The first evaluation explores smaller, mid-sized, and larger general-purpose LLMs with limited reasoning abilities and apply the prompting methods:

- 1. *Baseline:* The model is provided solely with the problem statement, without additional instructions or step-bystep reasoning prompts (*e.g.* zero-shot). For the MATH 500 and AIME 2025 datasets, however, the prompt includes a minimal instruction to format the final answer using boxed notation.
- 2. *Chain-of-Thought (CoT):* For the GSM8K and GSM-Symbolic datasets, this involves providing the model with eight exemplar problems that illustrate step-by-step reasoning, followed by the directive to "*think step by step*". For AIME 2025 and MATH 500 datasets, the CoT prompt instructs the model to reason step-by-step and present the final answer in boxed notation.
- 3. *Self-Reflection (SR) with Single-Pass:* Following the generation of an initial response based on CoT, a predetermined static reflection prompt is appended to the model's output.
- 4. *Multi-layered Adaptive Prompting Strategy (MAPS):* Our proposed framework, MAPS, begins with the initial CoT-derived answer and subjects it to a multi-round iterative self-reflection process. We consider scenarios where a single reasoning layer is employed (MAPS 1L) as well as cases where the iterative process continues until either a correct answer is reached or a predefined limit of three reflection layers is attained (MAPS 2-3L).

For the second evaluation, we expanded our investigation by comparing the performance of MAPS on the previously evaluated LLMs with that of advanced reasoning models.

All experiments were conducted in Python using either OpenRouter's² or OpenAI's API³. To ensure output consistency and facilitate reproducibility, we fixed the temperature at 0 and top_p at 1. Our evaluation protocol was adapted according to the scale of each benchmark. For the large-scale datasets GSM8K and GSM-Symbolic, we performed five independent runs, each using a distinct random sample of 100 questions, to ensure result robustness without compromising experimental feasibility. The final accuracy scores for these two benchmarks reflect the mean performance across the five samples. In contrast, for the smaller datasets AIME 2025 and MATH 500, evaluation was carried out on their entire test sets based on a single execution.

5 Results and Discussion

In this section, we present the experimental results and have a comprehensive discussion of our findings.

5.1 Accuracy Gains across Prompting Methods

Table 2 reports the experimental accuracy for the prompting strategies defined in Section 4.4. We evaluated eight LLMs, categorized as smaller, mid-sized and larger, as mentioned in Section 4.1. For each dataset and LLM, the best result is highlighted in bold.

From Table 2, we observe that across all models and datasets, step-by-step reasoning via CoT consistently enhances performance compared to the Baseline. The addition of SR further improves accuracy. Notably, the MAPS framework achieves the highest results, often surpassing SR even with just a single reflection layer (MAPS 1*L*). When employing two to three reflection layers (MAPS 2 - 3L), MAPS consistently delivers exceptional performance, particularly in the challenging GSM-Symbolic-p2 subset, where its iterative error-correction mechanism proves most effective. This trend is corroborated by results on the AIME 2025 and MATH 500 benchmarks, where MAPS 2 - 3L consistently attains the highest accuracy, highlighting its effectiveness in tackling complex mathematical reasoning tasks.

To enhance the rigor of our analysis, we applied the Nemenyi post-hoc test [4] to the accuracy results reported in Table 2, with the corresponding critical difference diagram shown in Figure 5. The Friedman test produced a statistic of 227.44 with a p-value of 1.71×10^{-25} , indicating significant differences among the prompting strategies. The Nemenyi test identified a critical difference (CD) of 0.88, confirming that the full version of MAPS, *i.e.*, MAPS 2 - 3L, is statistically superior to all other prompting methods. The basic version, MAPS 1L, ranked second and showed no statistically significant difference from SR, which ranked third. Although CoT outperformed the Baseline, their performances remain statistically indistinguishable. Figure 5a visually summarizes the relative rankings among all evaluated strategies.

²https://openrouter.ai/

³https://platform.openai.com/

Table 2: Accuracy of different prompting strategies across all benchmarks. For GSM8K and GSM-Symbolic, results correspond to the mean accuracy over five independent runs, each based on a distinct random sample of 100 questions. Symbolic loss (in parentheses) indicates the performance drop relative to GSM8K. For AIME 2025 and MATH 500, results are based on a single evaluation over the full dataset.

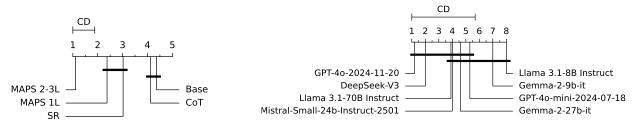
On a single evalu	Base	CoT	SR	MAPS 1L	MAPS 2-3L
- atuset		a-llama/llama-3			min 5 4-51
GSM8K	0.761	0.822	0.920	0.910	0.955
GSM-Symbolic-main	0.680 (-10.60%)	0.766 (-6.81%)	0.890 (-3.26%)	0.852 (-6.37%)	0.916 (-4.08%)
GSM-Symbolic-p1	0.604 (-20.6%)	0.630 (-23.36%)	0.740 (-19.57%)	0.754 (-17.14%)	0.838 (-12.25%)
GSM-Symbolic-p2	0.376 (-50.59%)	0.376 (-54.26%)	0.600 (-34.78%)	0.540 (-40.66%)	0.680 (-28.80%)
AIME 2025	0.000	0.000	0.000	0.000	0.000
MATH 500	0.470	0.360	0.410	0.470	0.540
MATH 500	0.470			0.470	0.240
GSM8K	0.790	0.856	0.888	0.914	0.946
GSM-Symbolic-main	0.770 (-2.53%)	0.784 (-8.41%)	0.850 (-4.28%)	0.882 (-3.5%)	0.922 (-2.54%)
GSM-Symbolic-p1	0.618 (-21.77%)	0.688 (-19.63%)	0.794 (-10.59%)	0.838 (-8.32%)	0.922(-2.34%) 0.888(-6.13%)
GSM-Symbolic-p1 GSM-Symbolic-p2	0.476 (-39.75%)	0.516 (-39.72%)	0.632 (-28.83%)	0.684 (-25.16%)	0.792 (-16.28%)
AIME 2025	0.000	0.000	0.000	0.000 (-25.10%)	0.000
MATH 500	0.440	0.420	0.430	0.500	0.520
MAIII 500	0.440			0.500	0.320
GSM8K	0.822	google/gemma	-2-27b-1t 0.976	0.072	0.097
	0.822	0.950		0.972	0.986
GSM-Symbolic-main	0.778 (-5.35%)	0.846 (-10.95%)	0.878 (-10.04%)	0.910 (-6.38%)	0.940(-4.67%)
GSM-Symbolic-p1	0.756(-8.03%)	0.900(-5.26%)	0.938 (-3.89%)	0.942 (-3.09%)	0.956(-3.04%)
GSM-Symbolic-p2	0.660 (-19.71%)	0.784 (-17.47%)	0.860 (-11.89%)	0.872 (-10.29%)	0.936 (-5.07%)
AIME 2025	0.033	0.000	0.000	0.000	0.067
MATH 500	0.480	0.420	0.440	0.490	0.520
COMOR		alai/mistral-sm			0.000
GSM8K	0.858	0.970	0.972	0.980	0.980
GSM-Symbolic-main	0.804 (-6.29%)	0.928 (-4.33%)	0.942 (-3.09%)	0.948 (-3.27%)	0.962(-1.84%)
GSM-Symbolic-p1	0.748 (-12.82%)	0.898 (-7.42%)	0.920 (-5.35%)	0.952 (-2.86%)	0.974 (-0.61%)
GSM-Symbolic-p2	0.716 (-16.55%)	0.768 (-20.82%)	0.840 (-13.58%)	0.884 (-9.8%)	0.948 (-3.27%)
AIME 2025	0.033	0.033	0.033	0.067	0.100
MATH 500	0.670	0.590	0.650	0.650	0.730
6 60 KOM		a-llama/llama-3		0.071	0.004
GSM8K	0.835	0.948	0.970	0.971	0.984
GSM-Symbolic-main	0.808 (-3.19%)	0.910 (-4.01%)	0.960 (-1.03%)	0.952 (-1.95%)	0.968 (-1.63%)
GSM-Symbolic-p1	0.800 (-4.19%)	0.894 (-5.70%)	0.940 (-3.09%)	0.940 (-3.19%)	0.964 (-2.03%)
GSM-Symbolic-p2	0.716 (-14.25%)	0.792 (-16.46%)	0.870 (-10.31%)	0.876 (-9.78%)	0.928 (-5.69%)
AIME 2025	0.067	0.033	0.033	0.067	0.100
MATH 500	0.580	0.560	0.600	0.590	0.660
COMOR	0.024	deepseek/dee	-	0.072	0.070
GSM8K	0.934	0.964	0.976	0.972	0.978
GSM-Symbolic-main	0.904 (-3.21%)	0.924 (-4.15%)	0.956 (-2.05%)	0.950(-2.26%)	0.960(-1.84%)
GSM-Symbolic-p1	0.892 (-4.50%)	0.908 (-5.81%)	0.952 (-2.46%)	0.946 (-2.67%)	0.970(-0.82%)
GSM-Symbolic-p2	0.852 (-8.78%)	0.852 (-11.62%)	0.924 (-5.33%)	0.936 (-3.70%)	0.944 (-3.48%)
AIME 2025	0.333	0.300	0.300	0.400	0.400
MATH 500	0.750	0.760	0.760	0.780	0.810
CEMOR	0.940	gpt-4o-mini-2		0.07	0.075
GSM8K	0.849	0.949	0.970	0.967	0.975 0.954 (-2.15%)
	0.964 (11 77 01)	0.020(2.060)			
GSM-Symbolic-main	0.864 (+1.77%)	0.920 (-3.06%)	0.930 (-4.12%)	0.938 (-3.00%)	· · · ·
GSM-Symbolic-main GSM-Symbolic-p1	0.794 (-6.48%)	0.878 (-7.48%)	0.910 (-6.19%)	0.938 (-3.00%)	0.950 (-2.56%)
GSM-Symbolic-main GSM-Symbolic-p1 GSM-Symbolic-p2	0.794 (-6.48%) 0.776 (-8.60%)	0.878 (-7.48%) 0.708 (-25.40%)	0.910 (-6.19%) 0.840 (-13.40%)	0.938 (-3.00%) 0.844 (-12.72%)	0.950 (-2.56%) 0.876 (-10.15%)
GSM-Symbolic-main GSM-Symbolic-p1 GSM-Symbolic-p2 AIME 2025	0.794 (-6.48%) 0.776 (-8.60%) 0.133	0.878 (-7.48%) 0.708 (-25.40%) 0.100	0.910 (-6.19%) 0.840 (-13.40%) 0.100	0.938 (-3.00%) 0.844 (-12.72%) 0.100	0.950 (-2.56%) 0.876 (-10.15%) 0.133
GSM-Symbolic-main GSM-Symbolic-p1 GSM-Symbolic-p2	0.794 (-6.48%) 0.776 (-8.60%)	0.878 (-7.48%) 0.708 (-25.40%) 0.100 0.630	0.910 (-6.19%) 0.840 (-13.40%) 0.100 0.640	0.938 (-3.00%) 0.844 (-12.72%)	0.950 (-2.56%) 0.876 (-10.15%)
GSM-Symbolic-main GSM-Symbolic-p1 GSM-Symbolic-p2 AIME 2025 MATH 500	0.794 (-6.48%) 0.776 (-8.60%) 0.133 0.660	0.878 (-7.48%) 0.708 (-25.40%) 0.100 0.630 gpt-40-202	0.910 (-6.19%) 0.840 (-13.40%) 0.100 0.640 4-11-20	0.938 (-3.00%) 0.844 (-12.72%) 0.100 0.670	0.950 (-2.56%) 0.876 (-10.15%) 0.133 0.700
GSM-Symbolic-main GSM-Symbolic-p1 GSM-Symbolic-p2 AIME 2025 MATH 500 GSM8K	0.794 (-6.48%) 0.776 (- 8.60%) 0.133 0.660 0.844	0.878 (-7.48%) 0.708 (-25.40%) 0.100 0.630 gpt-40-2024 0.943	0.910 (-6.19%) 0.840 (-13.40%) 0.100 0.640 4-11-20 0.956	0.938 (-3.00%) 0.844 (-12.72%) 0.100 0.670 0.969	0.950 (-2.56%) 0.876 (-10.15%) 0.133 0.700 0.979
GSM-Symbolic-main GSM-Symbolic-p1 GSM-Symbolic-p2 AIME 2025 MATH 500 GSM8K GSM-Symbolic-main	0.794 (-6.48%) 0.776 (-8.60%) 0.133 0.660 0.844 0.810 (-4.03%)	0.878 (-7.48%) 0.708 (-25.40%) 0.100 0.630 gpt-4o-202 0.943 0.908 (-3.71%)	0.910 (-6.19%) 0.840 (-13.40%) 0.100 0.640 4-11-20 0.956 0.924 (-3.35%)	0.938 (-3.00%) 0.844 (-12.72%) 0.100 0.670 0.969 0.928 (-4.23%)	0.950 (-2.56%) 0.876 (-10.15%) 0.133 0.700 0.979 0.952 (-2.72%)
GSM-Symbolic-main GSM-Symbolic-p1 GSM-Symbolic-p2 AIME 2025 MATH 500 GSM8K GSM-Symbolic-main GSM-Symbolic-p1	0.794 (-6.48%) 0.776 (-8.60%) 0.133 0.660 0.844 0.810 (-4.03%) 0.782 (-7.35%)	0.878 (-7.48%) 0.708 (-25.40%) 0.100 0.630 gpt-40-202 0.943 0.908 (-3.71%) 0.944 (+ 0.10 %)	0.910 (-6.19%) 0.840 (-13.40%) 0.640 4-11-20 0.956 0.924 (-3.35%) 0.964 (+0.84%)	0.938 (-3.00%) 0.844 (-12.72%) 0.100 0.670 0.969 0.928 (-4.23%) 0.970 (+ 0.10 %)	0.950 (-2.56%) 0.876 (-10.15%) 0.133 0.700 0.979 0.952 (-2.72%) 0.980 (+0.10%)
GSM-Symbolic-main GSM-Symbolic-p1 GSM-Symbolic-p2 AIME 2025 MATH 500 GSM8K GSM-Symbolic-main GSM-Symbolic-p1 GSM-Symbolic-p2	0.794 (-6.48%) 0.776 (- 8.60%) 0.133 0.660 0.844 0.810 (-4.03%) 0.782 (-7.35%) 0.830 (-1.66%)	0.878 (-7.48%) 0.708 (-25.40%) 0.100 0.630 gpt-4o-2022 0.943 0.908 (-3.71%) 0.944 (+0.10%) 0.915 (-3.00%)	0.910 (-6.19%) 0.840 (-13.40%) 0.100 0.640 4-11-20 0.956 0.924 (-3.35%) 0.964 (+0.84%) 0.956 (+0%)	0.938 (-3.00%) 0.844 (-12.72%) 0.100 0.670 0.969 0.928 (-4.23%) 0.970 (+0.10%) 0.976 (+0.72%)	0.950 (-2.56%) 0.876 (-10.15%) 0.133 0.700 0.979 0.952 (-2.72%) 0.980 (+0.10%) 0.984 (+0.51%)
GSM-Symbolic-main GSM-Symbolic-p1 GSM-Symbolic-p2 AIME 2025 MATH 500 GSM8K GSM-Symbolic-main GSM-Symbolic-p1	0.794 (-6.48%) 0.776 (-8.60%) 0.133 0.660 0.844 0.810 (-4.03%) 0.782 (-7.35%)	0.878 (-7.48%) 0.708 (-25.40%) 0.100 0.630 gpt-40-202 0.943 0.908 (-3.71%) 0.944 (+ 0.10 %)	0.910 (-6.19%) 0.840 (-13.40%) 0.640 4-11-20 0.956 0.924 (-3.35%) 0.964 (+0.84%)	0.938 (-3.00%) 0.844 (-12.72%) 0.100 0.670 0.969 0.928 (-4.23%) 0.970 (+ 0.10 %)	0.950 (-2.56%) 0.876 (-10.15%) 0.133 0.700 0.979 0.952 (-2.72%) 0.980 (+0.10%)

To better understand which of the evaluated LLMs benefit most from prompting strategies, we conducted the Nemenyi post-hoc test using only the accuracy results for the GSM-Symbolic-p2 subset presented in Table 2. The Friedman test yielded a statistic of 30.48 and a p-value of 3.91×10^{-6} , indicating statistically significant differences among the models. The subsequent Nemenyi test revealed a critical difference (CD) of 4.70, as illustrated in Figure 5b. The results show that larger models derive the greatest benefit from prompting techniques in terms of enhanced reasoning capabilities. Specifically, GPT-4o-2024-11-20 and DeepSeek-V3 achieved the highest ranks, followed closely by Llama 3.1-70B Instruct in third and GPT-4o-mini-2024-07-18 in sixth, with no statistically significant differences among them. Mid-sized LLMs such as Mistral-Small-24b -Instruct-2501 and Gemma-2-27b-it, ranked fourth and fifth respectively, also demonstrated strong performance, statistically comparable to their larger

counterparts. In contrast, the smaller models Gemma-2-9b-it, ranked seventh, and Llama 3.1-8B Instruct, ranked last, did not exhibit meaningful improvements in reasoning performance under the tested prompting methods.

5.2 Symbolic Loss Performance

Still within the scope of the first evaluation procedure, Table 2 presents the symbolic loss values, shown in parentheses, calculated across the three *GSM-Symbolic* variants and *GSM8K*. The best symbolic loss values are highlighted in bold. Once again, MAPS 2 - 3L achieves the best performance in the vast majority of cases.



(a) Prompting performance.

(b) LLM performance.

Figure 5: Nemenyi post-hoc test applied to the accuracy results from Table 2 to statistically assess (a) the performance of prompting techniques and (b) their impact on LLM performance.

The importance of symbolic loss lies in the fact that the *GSM-Symbolic* benchmark introduces increasing symbolic complexity, progressing from *main* to *p1* and finally to *p2*. As shown in Table 2, each additional complexity clause significantly reduces accuracy for the Baseline, CoT, and SR techniques. In contrast, MAPS recovers much of the lost performance, demonstrating the value of iterative error diagnosis and correction for symbolic tasks.

Notably, certain larger models, such as GPT-4o-2024-11-20, can even surpass their *GSM8K* accuracy on some symbolic variants when multi-layer reflection is applied, effectively achieving zero or even negative symbolic loss. For smaller and mid-sized models, such as Llama 3.1-8B Instruct and Gemma-2-27b-it, MAPS also mitigates symbolic loss effectively, though the gains are less pronounced compared to larger models, highlighting the influence of model capacity on the effectiveness of iterative prompting strategies.

5.3 MAPS versus specialized Reasoning Models

In the context of the second evaluation procedure, as described in Section 4.4, we compare MAPS against specialized pre-trained LLMs renowned for their strong reasoning capabilities. Table 3 presents the comparison of general-purpose models enhanced with MAPS against native reasoning models such as o1-Preview and o3-mini, with the best accuracy results highlighted in bold.

Table 3: Comparison of MAPS with specialized reasoning models: general-purpose LLMs + MAPS vs. native reasoning LLMs.

Benchmark	GPT-40-2024-11-20 + MAPS	DeepSeek-V3 + MAPS	Llama 3.1–70B + MAPS	o1-preview	o3-mini
GSM8K	0.979	0.978	0.984	0.960	0.944
GSM-Symbolic-main	0.952	0.960	0.968	0.927	0.966
GSM-Symbolic-p1	0.980	0.970	0.964	0.954	0.972
GSM-Symbolic-p2	0.984	0.944	0.928	0.940	0.924

Overall, the MAPS approach enables several general-purpose models to match or even surpass specialized reasoning models, as evidenced in the upper section of Table 3. For example, GPT-4o-2024-11-20 with MAPS achieves 98.4% accuracy on the challenging *GSM-Symbolic-p2* subset, outperforming both o1-Preview and o3-mini. To assess the statistical significance of these differences, we applied the Friedman test, which yielded a statistic of 4.44 and a p-value of 0.218, indicating no significant performance differences among the compared models. The subsequent Nemenyi post-hoc test, with a critical difference (CD) of 3.05, supports this conclusion. As illustrated in Figure 6, although the differences are not statistically significant, general-purpose LLMs augmented with MAPS consistently exhibit higher accuracy than their specialized counterparts under the same evaluation conditions.

To assess the robustness of our proposal, we applied MAPS to specialized reasoning models on the challenging AIME 2025 and MATH 500 benchmarks. As shown in Table 4, MAPS consistently enhances performance across all models,

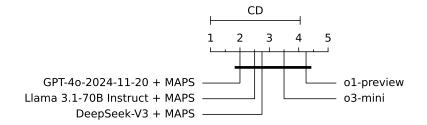


Figure 6: Nemenyi post-hoc test applied to the accuracy results of the top-3 general-purpose LLMs enhanced with MAPS against specialized reasoning models.

including the state-of-the-art Gemini family. For example, on AIME 2025, Gemini 2.5 Flash improves from 66.7% to 80.0%, and Gemini 2.5 Pro from 80.0% to 86.7%. A similar +4.0% absolute gain is observed on MATH 500 for both models. Additionally, OpenAI's o4-mini shows performance gains of up to +6.0% on MATH 500.

Table 4: Comparison of MAPS with specialized reasoning models: Applying MAPS to Reasoning LLMs on Complex Benchmarks.

Benchmark	Model	CoT Accuracy	MAPS 2-3L
AIME 2025	Gemini 2.5 Flash (no tools)	0.667	0.800
AIME 2025	Gemini 2.5 Pro (no tools)	0.800	0.867
AIME 2025	o4-mini (medium / no tools)	0.800	0.867
MATH 500	Gemini 2.5 Flash (05-20)	0.840	0.880
MATH 500	Gemini 2.5 Pro (05-06) (no tools)	0.840	0.880
MATH 500	o4-mini (medium / no tools)	0.760	0.820

These findings demonstrate that MAPS is a versatile enhancement strategy that improves inference quality across various models, even in competitive environments. This indicates that the core mechanism of MAPS offers a distinct advantage that complements the internal optimizations of modern LLMs.

5.4 Cost Analysis

Table 5 presents the inference cost of MAPS on GSM-Symbolic for four representative general-purpose LLMs: GPT-4o-mini-2024-07-18, GPT-4o-2024-11-20, Llama 3.1-8B Instruct, and Llama 3.1-70B Instruct, in comparison to the specialized reasoning model o3-mini. While deeper reflection processes increase token usage and costs, so the results highlight key trade-offs in performance and efficiency.

The cost analysis in Table 5 shows that GPT-4o-mini-2024-07-18 proves to be highly cost-effective, requiring only US\$ 0.045 on *main* and US\$ 0.08 on *p*2, costs significantly lower than o3-mini's US\$ 0.078 and US\$ 0.144, respectively. Despite its lower cost, GPT-4o-mini-2024-07-18 closely matches or slightly lags behind o3-mini in accuracy across most subsets. Although MAPS increases token usage due to auto-prompt generation and iterative refinement, GPT-4o-mini-2024-07-18's low per-token cost offsets this, reinforcing its efficiency. Llama-3.1-70B-Instruct also delivers strong performance, matching or surpassing o3-mini in accuracy on certain tasks while remaining more economical, costing US\$ 0.052 versus US\$ 0.078 on *main* (a 33% reduction) and US\$ 0.085 versus US\$ 0.144 on *p*2 (41% lower). Like GPT-4o-mini-2024-07-18, we observe that Llama-3.1-70B-Instruct also benefits from lower inference costs, compensating for the added token consumption of deeper self-reflection layers. Conversely, GPT-4o-2024-11-20 incurs the highest costs, reaching US\$ 0.94 on *main*, US\$ 0.92 on *p1*, and US\$ 1.07 on *p2*, over 600% higher than o3-mini despite outperforming it by 6% in accuracy on *p2* (0.984 versus 0.924).

The use of MAPS requires generating unique auto-prompts at each reflection layer, which increases token consumption and makes it less optimal for cost-sensitive applications. Llama-3.1-8B-Instruct is the most affordable, costing only US\$ 0.025 on *main*, but its accuracy in symbolic reasoning tasks is the lowest, ranking the worst in terms of performance. However, with a cost reduction of over 60% compared to o3-mini on p2 (US\$ 0.060 versus US\$ 0.144), it presents a viable option for scenarios where minor accuracy trade-offs are acceptable.

Overall, GPT-40-mini-2024-07-18 and Llama-3.1-70B-Instruct stand out as cost-efficient alternatives to reasoning-specific models like o3-mini, maintaining competitive performance at a fraction of the cost. While GPT-40-mini-2024-07-18 has considerable accuracy, its high cost makes it less attractive for practical deployment.

Model	Dataset	Total Cost (US\$)
GPT-40-2024-11-20 + MAPS	main	0.944251
	p1	0.918467
	p2	1.066514
GPT-40-mini-2024-07-18 + MAPS	main	0.045059
	p1	0.053559
	p2	0.079530
Llama 3.1–70B Instruct + MAPS	main	0.052105
	p1	0.054528
	p2	0.084594
Llama 3.1–8B Instruct + MAPS	main	0.025040
	p1	0.034904
	p2	0.059944
o3-mini	main	0.07795458
	p1	0.10527242
	p2	0.14444980

Table 5: Total inference cost (USD) for processing the GSM-Symbolic dataset (100 questions).

Additionally, costs consistently increase from *main* to p1 to p2 across all models, reflecting the additional complexity and token requirements associated with deeper reasoning steps in specialized models and extended self-reflection in our multi-layer approach.

5.5 Single-Pass Comparison: Traditional SR versus MAPS 1L

Before examining the benefits of multiple reflection layers, it is useful to compare the traditional SR method which considers single-pass with our proposal MAPS 1*L*, *i.e.* MAPS considering only one adaptive reflection layer. As observed in the SR and MAPS 1*L* results from Table 2, it is possible to point out two key observations.

First, the overall performance of most LLMs remains similar under SR and MAPS 1L across GSM8K and all variants of GSM-Symbolic, suggesting that in a single-pass scenario, generating a custom reflection prompt in MAPS 1L does not significantly differ from using a well-tuned static prompt in SR. Second, model capacity plays a crucial role in the effectiveness of adaptive prompting. While Llama-3.1-8B-Instruct exhibits slightly lower accuracy with MAPS 1L compared to SR, particularly on p2, indicating that smaller models may struggle to generate or leverage effective adaptive prompts in a single pass, Mistral-Small-24b-Instruct-2501 consistently benefits from auto-prompted reflection, suggesting that certain architectures or parameter scales are better suited for adaptive meta-prompting.

These findings suggest that auto-prompting in a single reflection pass can yield performance comparable to, or even surpass, that of a fixed self-reflection prompt. However, as evidenced by the results, incorporating additional reflection layers, as done in MAPS 2 - 3L, consistently improves performance across all LLMs, highlighting the critical role of iterative error correction in addressing the most complex reasoning tasks.

6 Conclusion

This work introduced *Multi-Layered Self-Reflection with Auto-Prompting* (MAPS), a framework that dynamically adapts reflection templates based on problem type and complexity. Through comprehensive evaluations on benchmarks such as GSM8K, GSM-Symbolic, AIME 2025, and MATH 500, MAPS consistently outperformed baseline methods including Chain-of-Thought (CoT) and single-pass Self-Reflection (SR). The most significant gains were observed on symbolic subsets *p1* and *p2*, underscoring the framework's effectiveness in handling complex, abstract reasoning tasks.

MAPS enhances the reasoning capabilities of LLMs through an iterative and adaptive self-reflection process. This aligns with human-like problem-solving behaviors that rely on successive refinement and contextual learning. Notably, MAPS not only boosts general-purpose models to match or surpass specialized reasoning LLMs (such as o1-Preview and o3-mini), but also improves the performance of the specialized models themselves. For instance, state-of-the-art Gemini variants and OpenAI's o4-mini exhibited consistent performance improvements when enhanced with MAPS, achieving average gains between 4% and 6% on challenging benchmarks like AIME 2025 and MATH 500. These

findings confirm MAPS as a model-agnostic reasoning enhancer that generalizes well across architectures and difficulty levels.

Nonetheless, MAPS depends on the availability of explicit correctness signals to guide the self-reflection loop, which may restrict its applicability to open-ended tasks lacking ground-truth answers. Future work should address this limitation by integrating techniques such as uncertainty estimation, human-in-the-loop validation, or proxy supervision via auxiliary tasks.

Further research should also investigate the use of MAPS in other domains requiring structured reasoning, such as code generation, logical deduction, and scientific modeling. Enhancing the auto-prompting component with more expressive and context-sensitive mechanisms may further improve the system's adaptability and efficiency. Overall, MAPS represents a promising direction toward more robust, generalizable, and cognitively inspired frameworks for LLM-based reasoning.

To foster transparency and encourage further research, we release the full implementation of the MAPS framework, along with evaluation scripts and prompt templates, at: https://github.com/and270/maps_prompting.

Acknowledgement

The authors express their gratitude to the *Fondo de Apoyo a Publicaciones* (FAP) of Tecnologico de Monterrey for the financial support. We also acknowledge the Department of Computing at the Tecnologico de Monterrey, Mexico City Campus, for providing the necessary resources and infrastructure.

References

- Yu, F., Zhang, H., Tiwari, P., and Wang, B. 2024. Natural Language Reasoning, A Survey. ACM Comput. Surv. 56(12): 304. DOI: 10.1145/3664194.
- [2] Cobbe, K., Kosaraju, V., Bavarian, M., et al. 2021. Training Verifiers to Solve Math Word Problems. *arXiv* 2110.14168. DOI: 10.48550/arXiv.2110.14168.
- [3] DeepSeek-AI, Guo, D., Yang, D., Zhang, H., Song, J., et al. 2025. DeepSeek-R1: Incentivizing Reasoning Capability in LLMs via Reinforcement Learning. arXiv 2501.12948. URL: https://arxiv.org/abs/2501. 12948.
- [4] Demšar, J. 2006. Statistical comparisons of classifiers over multiple data sets. *Journal of Machine Learning Research* 7: 1–30.
- [5] Liu, F., AlDahoul, N., Eady, G., Zaki, Y., AlShebli, B., and Rahwan, T. 2024. Self-Reflection Outcome is Sensitive to Prompt Construction. *arXiv* 2406.10400. URL: https://arxiv.org/abs/2406.10400.
- [6] Minaee, S., Mikolov, T., Nikzad, N., Chenaghlu, M., Socher, R., Amatriain, X., and Gao, J. 2024. Large Language Models: A Survey. arXiv 2402.06196. URL: https://arxiv.org/abs/2402.06196.
- [7] Mirzadeh, I., Alizadeh, K., Shahrokhi, H., Tuzel, O., Bengio, S., and Farajtabar, M. 2024. GSM-Symbolic: Understanding the Limitations of Mathematical Reasoning in Large Language Models. arXiv 2410.05229. DOI: 10.48550/arXiv.2410.05229.
- [8] OpenAI. 2025. OpenAI o3-mini. URL: https://openai.com/index/openai-o3-mini/. Accessed: February 4, 2025.
- [9] OpenAI, Achiam, J., Adler, S., Agarwal, S., et al. 2024. GPT-4 Technical Report. arXiv 2303.08774. URL: https://arxiv.org/abs/2303.08774.
- [10] Renze, M. and Guven, E. 2024. Self-Reflection in LLM Agents: Effects on Problem-Solving Performance. arXiv 2405.06682. DOI: 10.48550/arXiv.2405.06682.
- [11] Valmeekam, K., Stechly, K., and Kambhampati, S. 2024. LLMs Still Can't Plan; Can LRMs? A Preliminary Evaluation of OpenAI's o1 on PlanBench. *arXiv* 2409.13373. DOI: 10.48550/arXiv.2409.13373.
- [12] Wei, J., Wang, X., Schuurmans, D., Bosma, M., Ichter, B., Xia, F., Chi, E., Le, Q., and Zhou, D. 2022. Chain-of-Thought Prompting Elicits Reasoning in Large Language Models. arXiv 2201.11903. DOI: 10.48550/arXiv. 2201.11903.
- [13] Xu, M., Ning, Y., Li, Y., et al. 2025. Reasoning based on symbolic and parametric knowledge bases: a survey. arXiv 2501.01030. URL: https://arxiv.org/abs/2501.01030.

- [14] Zhong, Q., Wang, K., Xu, Z., Liu, J., and Ding, L. 2024. Achieving >97% on GSM8K: Deeply Understanding the Problems Makes LLMs Better Solvers for Math Word Problems. arXiv 2404.14963.
- [15] Wang, L., Xu, W., Lan, Y., Hu, Z., Lan, Y., Lee, R. K.-W., and Lim, E.-P. 2023. Plan-and-Solve Prompting: Improving Zero-Shot Chain-of-Thought Reasoning by Large Language Models. In *Proceedings of the 61st Annual Meeting of the Association for Computational Linguistics (Volume 1: Long Papers)*, 2609–2634. ACL. URL: https://aclanthology.org/2023.acl-long.147/. DOI: 10.18653/v1/2023.acl-long.147.
- [16] Hendrycks, D., Burns, C., Kadavath, S., Arora, A., Basart, S., Tang, E., Song, D., and Steinhardt, J. 2021. Measuring Mathematical Problem Solving With the MATH Dataset. *NeurIPS*.
- [17] Balunović, M., Dekoninck, J., Petrov, I., Jovanović, N., and Vechev, M. 2025. MathArena: Evaluating LLMs on Uncontaminated Math Competitions. SRI Lab, ETH Zurich. URL: https://matharena.ai/. Accessed: April 12, 2025.
- [18] Gemini-Team, Anil, R., Borgeaud, S., Alayrac, J.-B., et al. 2025. Gemini: A Family of Highly Capable Multimodal Models. arXiv 2312.11805. URL: https://arxiv.org/abs/2312.11805.
- [19] OpenAI. 2025. OpenAI o3 and o4-mini System Card. System Card. OpenAI. Accessed: April 12, 2025.