EncGPT: A Multi-Agent Workflow for Dynamic Encryption Algorithms

Donghe Li^{1,2}, Zuchen Li³, Ye Yang¹, Li Sun¹, Dou An¹, Qingyu Yang^{1,4}

¹Faculty of Electronic and Information Engineering, Xi'an Jiaotong University, Xi'an 710049, China

²MOE Key Laboratory for Intelligent Networks and Network Security, Xi'an Jiaotong University, Xi'an 710049, China

³School of Automation Science and Engineering, Xi'an Jiaotong University, Xi'an 710049, China

⁴SKLMSE Laboratory, Xi'an Jiaotong University, Xi'an 710049, China

Corresponding author: Qingyu Yang, yangqingyu@mail.xjtu.edu.cn

Abstract

Communication encryption has always been a critical infrastructure in computer technology. Existing encryption algorithms often struggle to balance cost and security-high security typically comes with high costs and low efficiency. Additionally, single encryption algorithms always carry security risks, and the design of dynamic algorithms lacks a feasible workflow. To address these issues, we propose EncGPT, a multi-agent workflow based on large language models (LLM). This framework consists of three main agents: the rule agent, encryption agent, and decryption agent. The rule agent dynamically generates encryption rules and features, while the encryption and decryption agents apply these rules and features to encrypt and decrypt the input, respectively. This successfully implements a dynamic encryption algorithm workflow for communication encryption, addressing the gap in LLM-MA for communication security. We tested GPT-4o's encryption rule generation preferences and successfully implemented encryption-decryption workflows with homomorphism preservation in the substitution encryption algorithm. Our workflow achieved an average execution time of 15.99 seconds across the three substitution algorithms.

1 Introduction

With the ongoing development of information technology, encryption technology has become an essential cornerstone in the field of communication. Communication encryption ensures data privacy and protects against tampering through encryption and decryption processes. Initially used for military purposes, encryption has since expanded into a wide range of applications.(Lu and Sundareshan, 1989; Fieschi et al., 2023)

The origin of communication encryption dates back to ancient cryptography, such as the Caesar cipher and the Vigenère cipher(Luciano and Prichett, 1987). As computer technology developed, communication encryption gradually evolved into modern cryptographic techniques. It can broadly be divided into two stages(Diffie, 1988; Agrawal and Mishra, 2012): symmetric encryption(Davis, 1978; Abdullah et al., 2017), which uses the same key for both encryption and decryption, and asymmetric encryption(Zhou and Tang, 2011), which employs two different keys. Although symmetric encryption offers good performance in terms of speed, it is no longer considered reliable today. If an attacker intercepts any of the keys, the security of the entire transmission is compromised(Zhang, 2021). On the other hand, asymmetric encryption relies on complex mathematical challenges to ensure that attackers cannot deduce the private key from the public key. However, this comes with significant time and space complexity(Simmons, 1979).Recent work has explored combining the strengths of both approaches by using asymmetric encryption to protect symmetric encryption keys(Dijesh et al., 2020). However, no matter how these systems are improved, single encryption algorithms still present hidden security vulnerabilities. While some researchers have proposed dynamic encryption schemes, these are typically limited to the dynamic variation of keys or the chaotic generation of ciphertext(Ishaq et al., 2023; Chai et al., 2017), rather than truly dynamic algorithm generation.

In conclusion, existing cryptographic algorithms have two major drawbacks: 1.They struggle to balance time, space costs, and encryption security. High security demands typically come with prohibitively high costs. 2.Single algorithms inherently carry security risks, and existing dynamic encryption technologies only enhance the dynamism of keys and ciphertext, not the algorithms themselves.Dynamic algorithm generation could be a feasible solution to these problems. To achieve this, a powerful agent system is required—not only to generate encryption rules and keys but also to encrypt and decrypt plaintext based on randomly generated encryption rules and keys. Dynamic algorithm generation allows for the use of simple, inexpensive encryption rules for rapid multi-round encryption, enhancing security by keeping both the algorithm type and keys confidential.

In recent studies, large language models (LLMs) based on deep neural network architectures have demonstrated exceptional potential in reasoning, planning, and creativity (Guo et al., 2024), particularly in multi-agent systems(Hong et al., 2023; Zhou et al., 2023; Zhang et al., 2024; Islam et al., 2024). These systems assign different roles to various models and leverage collective intelligence to tackle complex tasks. Effective communication is crucial to maximizing the collective intelligence and unifying the objectives of a multi-agent system(Das et al., 2019).In complex real-world tasks, multiple agents often need to collaborate, communicate, and reason over several rounds(Li et al., 2023), making dynamic algorithm generation a highly suitable approach for such scenarios. However, we have discovered that research on the communication security of LLM-based multi-agent systems (LLM-MA) remains limited, which is a significant risk in the current development of LLM-MA. Therefore, in this paper, we propose using LLM-based multi-agent systems as a framework to implement dynamic encryption technology. We explore the application of communication encryption techniques within LLM-MA communication.

Building on this idea, we propose EncGPT, an encryption and decryption workflow based on the LLM-MA framework, designed for dialogue interaction scenarios within LLM-MA. Our workflow includes a rule agent, an encryption agent, and a decryption agent. The rule agent automatically generates encryption rules and algorithms in each round of dialogue and sends them into the encrypted communication flow. The encryption and decryption agents then encrypt and decrypt the input and output based on the generated rules and algorithms. The recipient agent responds to the ciphertext.

Our contributions are as follows:

• We propose an agent-based communication encryption and decryption workflow, EncGPT. This workflow includes a rule agent, encryption agent, recipient agent, and decryption agent, allowing for the dynamic generation of encryption algorithms and keys, thereby enhancing encryption reliability.

- We discuss the communication security challenges in LLM-MA systems and present EncGPT as a potential solution to address these concerns.
- We designed an experiment to investigate the model's preferences by generating encryption algorithm types using a Large Language Model (LLM). Additionally, we tested the encryption and decryption performance of GPT-40 and evaluated its homomorphic communication capabilities within the encryption workflow.

2 Workflow Architecture

Under the assumption of decentralized communication, we require that no plaintext appears in the agent communication flow except during the user input and output stages. The workflow architecture of EncGPT is illustrated in the figure1. During each communication round, the rule agent automatically generates an encryption algorithm and fills the key with a randomly generated number that complies with the algorithm. The rule agent then injects the encryption algorithm, including the key and other encryption parameters, into the encrypted communication flow, which generally maintains a higher level of security compared to the agent communication flow.

When a user or external environment communicates with the recipient agent, the encryption agent retrieves encryption parameters from the encrypted communication flow and encrypts the input. The ciphertext is then sent to the agent communication flow. The recipient agent processes the ciphertext and sends the encrypted response back. If the ciphertext is meant for the user or external environment, the decryption agent decrypts it using the encryption parameters and converts it into plaintext before outputting. For agent-to-agent communication, the recipient agent utilizes the ciphertext from the agent communication flow along with the encryption parameters from the encrypted communication flow to perform its designated actions. Additionally, all historical records of agents within the workflow must be cleared after each communication round. This measure prevents "prompt contamination" (Bender et al., 2021), which could result from previous encryption rules interfering with subsequent interactions.

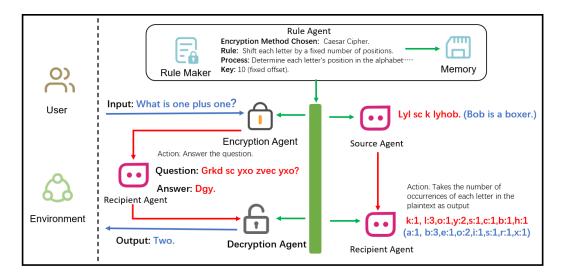


Figure 1: The architecture diagram of our workflow is shown. Green lines and the matrix represent the encrypted communication flow. On the left, the Recipient Agent interacts with the external environment, while on the right, agents communicate with each other. Red lines indicate the transmission of ciphertext, and blue lines indicate the transmission of plaintext.

3 Encryption Rules

we used classical encryption algorithms as the basis for generating rules through the agent. Classical encryption algorithms are less complex, computationally simpler, and have smaller keys, making them far more cost-effective than the other two types. Although most classical encryption algorithms can be broken using frequency analysis based on text(Carter and Magoc, 2007), they can still be effective in multi-round LLM-MA scenarios due to the confidentiality of the encryption algorithm type and cost considerations.

We use LLMs as the core of the agent, employing multi-round dialogue prompts to establish the encryption rules. In the first round, we ask the LLM to generate an encryption algorithm and use a mask to replace any numbers in the rule, including the key. In the following step, we require the LLM to define the common range for the masked numbers. In the final round, the model generates random numbers within this range and incorporates them into the encryption rules. This approach mitigates the LLM's "contextual bias," which causes it to repeatedly rely on specific numbers when directly generating rules. Additionally, the rule agent includes a memory module to record the encryption rules and keys.

4 Encryption and Decryption

Both the encryption and decryption agents are built around the LLM core. For their construction, we utilize chain-of-thought(Wei et al., 2022) reasoning as prompts.

5 Homomorphism

The concept of homomorphism in encryption was first introduced in 1978 (Rivest et al., 1978). The core idea is to perform operations on encrypted data without exposing the sensitive information. We aim to use the LLM to directly execute this process. In our experiment, we explore the homomorphic properties of the LLM.

6 Experiment

All prompt templates used in our study are provided in the appendixA.

6.1 Rule Preferences

We used GPT-40 as the rule agent's generator and analyzed its algorithm selection preferences. The distribution of selected algorithms is illustrated in Figure 2.

In the model preference survey, GPT-40 clearly favored the Caesar and Vigenère algorithms, which was not our intended outcome, despite prompting the model to exercise creativity in the instructions.

6.2 Encryption and Decryption

We tested GPT-4o's capabilities as both an encryption agent and a decryption agent. For simplicity, we temporarily removed the receiver agent and treated the "encryption-decryption" process

	Caesar	Vigenère	Atbash	Playfair	RailFence	Others
E-D	\checkmark	\checkmark	\checkmark	×	×	×
E-R-D	\checkmark	\checkmark	\checkmark	×	×	×

Table 1: Encryption and decryption of various algorithms

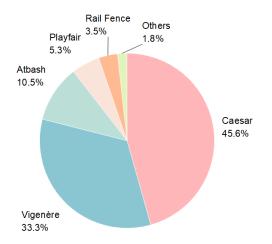


Figure 2: GPT-4o's Preferences in Encryption Rule Generation

	Rule Gen	Enc	Dec	Total
Caesar	13.36s	6.45s	7.51s	27.23s
Vigenère	14.13s	8.42s	8.34s	30.89s
Atbash	10.44s	6.57s	7.32s	24.33s

Table 2: Time Consumption of Each Part of EncGPTand the Total Workflow Time

as a single method. If the ciphertext encrypted by the encryption agent is successfully decrypted by the decryption agent to return the correct plaintext, we consider the encryption-decryption process successful. We collected data on GPT-4o's performance with various encryption algorithms.

Additionally, we treated the "encryption-receiver agent-decryption" process as a method, where the task for the receiver agent was defined as: "Please organize the encrypted text, decrypt it according to the encryption rules, and output the frequency of each letter in the plaintext." The success or failure of the receiver agent in this task serves as a critical test of whether the LLM can maintain homomorphism within the encryption-decryption workflow.

As shown in Table1,GPT-40 performed well with character substitution algorithms such as Caesar,Vigenère, and Atbash, demonstrating both effective decryption and the ability to maintain homomorphism. We carefully analyzed the experimental data for other algorithms and attempted to summarize the reasons for these results. While generating rules, GPT-40 inevitably produced "hallucinations(Ji et al., 2023)", where the encryption rules for some data were incorrect. Additionally, GPT-40's mathematical capabilities are limited, making it difficult or impossible to solve complex tasks such as matrix recognition, and other advanced mathematical logic problems.

As shown in Table2, we measured the execution time of each component and the total time for the EncGPT workflow under the replacement algorithm. The average execution time across the three algorithms was 15.99 seconds.

7 Conclusion

This paper presents EncGPT, a communication encryption method based on the LLM-MA system, leveraging the creativity and reasoning capabilities of LLMs to implement rule generation and encryption-decryption workflows. This approach addresses the conflict between cost and security in existing algorithms, as well as the security risks associated with single encryption algorithms. The workflow consists of a rule agent, an encryption agent, and a decryption agent, each responsible for generating algorithms and executing encryption and decryption activities. Experimental results show that GPT-40 has a preference for the character substitution algorithm and successfully implemented the workflow using this algorithm. The average execution time for the three substitution algorithms was 15.99 seconds, indicating room for optimization compared to traditional heuristic algorithms.

Overall, our workflow represents the first attempt to use LLMs to generate dynamic encryption rules, filling a gap in the LLM-MA field's research on communication security. Future work will focus on enhancing agent capabilities, including the use of tools, fine-tuning, and the implementation of Retrieval-Augmented Generation(RAG)(Lewis et al., 2020) techniques. Additionally, we will aim to further reduce time and space costs by quantifying the model's performance.

8 Limitations

A major limitation of our work is the insufficient exploration of LLM-Agent capabilities. As demonstrated in the experiments, we were unable to implement effective measures to address issues such as GPT-4o's algorithmic bias, 'hallucinations,' underperformance in solving mathematical or special logic problems. These issues affect the model's rule generation randomness and execution accuracy. Future work should focus on enhancing LLM-Agent capabilities and further reducing time and space costs. Additionally, this paper does not conduct an in-depth investigation of symmetric encryption algorithms. However, our researchers performed simple tests, and current LLMs are unable to achieve satisfactory results with symmetric encryption. Integrating symmetric encryption algorithms into the workflow will be a key focus of future work.

Another limitation is the lack of exploration into communication signatures and receiver identification. While this area remains unexplored in the LLM-MA framework, there are existing solutions in prior multi-agent systems research. For example, previous researchers (Das et al., 2019) have proposed a signature-based soft attention mechanism for identifying receiver agents in communication. Future research may draw inspiration from their approach to address similar issues.

References

- Ako Muhamad Abdullah et al. 2017. Advanced encryption standard (aes) algorithm to encrypt and decrypt data. *Cryptography and Network Security*, 16(1):11.
- Monika Agrawal and Pradeep Mishra. 2012. A comparative survey on symmetric key encryption techniques. *International journal on computer science and engineering*, 4(5):877.
- Emily M Bender, Timnit Gebru, Angelina McMillan-Major, and Shmargaret Shmitchell. 2021. On the dangers of stochastic parrots: Can language models be too big?. In *Proceedings of the 2021 ACM conference on fairness, accountability, and transparency*, pages 610–623.
- Brian Carter and Tanja Magoc. 2007. Classical ciphers and cryptanalysis. *space*, 1000:1.
- Xiuli Chai, Kang Yang, and Zhihua Gan. 2017. A new chaos-based image encryption algorithm with dynamic key selection mechanisms. *Multimedia Tools and Applications*, 76:9907–9927.
- Abhishek Das, Théophile Gervet, Joshua Romoff, Dhruv Batra, Devi Parikh, Mike Rabbat, and Joelle

Pineau. 2019. Tarmac: Targeted multi-agent communication. In *International Conference on machine learning*, pages 1538–1546. PMLR.

- R. Davis. 1978. The data encryption standard in perspective. *IEEE Communications Society Magazine*, 16(6):5–9.
- Whitfield Diffie. 1988. The first ten years of public-key cryptography. *Proceedings of the IEEE*, 76(5):560–577.
- P Dijesh, SuvanamSasidhar Babu, and Yellepeddi Vijayalakshmi. 2020. Enhancement of e-commerce security through asymmetric key algorithm. *Computer Communications*, 153:125–134.
- Andrea Fieschi, Pascal Hirmer, Rose Sturm, Martin Eisele, and Bernhard Mitschang. 2023. Anonymization use cases for data transfer in the automotive domain. In 2023 IEEE International Conference on Pervasive Computing and Communications Workshops and other Affiliated Events (PerCom Workshops), pages 98–103. IEEE.
- Taicheng Guo, Xiuying Chen, Yaqi Wang, Ruidi Chang, Shichao Pei, Nitesh V Chawla, Olaf Wiest, and Xiangliang Zhang. 2024. Large language model based multi-agents: A survey of progress and challenges. *arXiv preprint arXiv:2402.01680*.
- Sirui Hong, Xiawu Zheng, Jonathan Chen, Yuheng Cheng, Jinlin Wang, Ceyao Zhang, Zili Wang, Steven Ka Shing Yau, Zijuan Lin, Liyang Zhou, et al. 2023. Metagpt: Meta programming for multi-agent collaborative framework. *arXiv preprint arXiv:2308.00352*.
- Kashif Ishaq, Khwaja Ahmad Hassan, and Yahya Tauqeer Bhatti. 2023. Dynamic s-box using chaotic map for vpn data security. *arXiv preprint arXiv:2310.05940*.
- Md. Ashraful Islam, Mohammed Eunus Ali, and Md. Rizwan Parvez. 2024. Mapcoder: Multi-agent code generation for competitive problem solving. In Proceedings of the 62nd Annual Meeting of the Association for Computational Linguistics (Volume 1: Long Papers), ACL 2024, Bangkok, Thailand, August 11-16, 2024, pages 4912–4944. Association for Computational Linguistics.
- Ziwei Ji, Nayeon Lee, Rita Frieske, Tiezheng Yu, Dan Su, Yan Xu, Etsuko Ishii, Ye Jin Bang, Andrea Madotto, and Pascale Fung. 2023. Survey of hallucination in natural language generation. ACM Computing Surveys, 55(12):1–38.
- Patrick Lewis, Ethan Perez, Aleksandra Piktus, Fabio Petroni, Vladimir Karpukhin, Naman Goyal, Heinrich Küttler, Mike Lewis, Wen-tau Yih, Tim Rocktäschel, et al. 2020. Retrieval-augmented generation for knowledge-intensive nlp tasks. *Advances in Neural Information Processing Systems*, 33:9459–9474.

- Guohao Li, Hasan Hammoud, Hani Itani, Dmitrii Khizbullin, and Bernard Ghanem. 2023. Camel: Communicative agents for" mind" exploration of large language model society. *Advances in Neural Information Processing Systems*, 36:51991–52008.
- W-P Lu and Malur K Sundareshan. 1989. Secure communication in internet environments: A hierarchical key management scheme for end-to-end encryption. *IEEE Transactions on Communications*, 37(10):1014–1023.
- Dennis Luciano and Gordon Prichett. 1987. Cryptology: From caesar ciphers to public-key cryptosystems. *The College Mathematics Journal*, 18(1):2–17.
- Ronald L Rivest, Len Adleman, Michael L Dertouzos, et al. 1978. On data banks and privacy homomorphisms. *Foundations of secure computation*, 4(11):169–180.
- Gustavus J Simmons. 1979. Symmetric and asymmetric encryption. ACM Computing Surveys (CSUR), 11(4):305–330.
- Jason Wei, Xuezhi Wang, Dale Schuurmans, Maarten Bosma, Fei Xia, Ed Chi, Quoc V Le, Denny Zhou, et al. 2022. Chain-of-thought prompting elicits reasoning in large language models. *Advances in neural information processing systems*, 35:24824–24837.
- Qixin Zhang. 2021. An overview and analysis of hybrid encryption: the combination of symmetric encryption and asymmetric encryption. In 2021 2nd international conference on computing and data science (CDS), pages 616–622. IEEE.
- Yikai Zhang, Siyu Yuan, Caiyu Hu, Kyle Richardson, Yanghua Xiao, and Jiangjie Chen. 2024. Timearena: Shaping efficient multitasking language agents in a time-aware simulation. In Proceedings of the 62nd Annual Meeting of the Association for Computational Linguistics (Volume 1: Long Papers), ACL 2024, Bangkok, Thailand, August 11-16, 2024, pages 3894– 3916. Association for Computational Linguistics.
- Wangchunshu Zhou, Yuchen Eleanor Jiang, Long Li, Jialong Wu, Tiannan Wang, Shi Qiu, Jintian Zhang, Jing Chen, Ruipu Wu, Shuai Wang, et al. 2023. Agents: An open-source framework for autonomous language agents. arXiv preprint arXiv:2309.07870.
- Xin Zhou and Xiaofei Tang. 2011. Research and implementation of rsa algorithm for encryption and decryption. In *Proceedings of 2011 6th international forum on strategic technology*, volume 2, pages 1118–1121. IEEE.

A Prompt

A.1 Rule Agent

In Table3, we will present the prompts used for the rule agent. These prompts are designed for a three-round dialogue.

You are an expert in creating encryption rules. Your task is to design a specific encryption scheme for natural language. First, select an encryption rule. The rule can be a classical encryption method. You are encouraged to use your imagination, but you can only select one encryption rule. In your response, only mention the chosen algorithm and the encryption process. All numbers involved in your explanation must be represented by a mask. Please use simple language. Please use the following format for your response: **Encryption Method Chosen:***The type of encryp*tion rule you choose **Rule:***Rules of the encryption algorithm* **Process:** Specific steps of encryption **Key:***Key or other specific encryption characteris*tics and details *Great job! Now, think about the possible range and* values of all the numbers represented by masks in your chosen encryption rule. Well done! Next, please randomly generate numbers within the specified range, fill the selected numbers into the encryption rules you've established, and generate the complete encryption rule. *Output the result using the following format:* **Encryption Method Chosen: Rule: Process:**

Key:

Table 3: Prompt for rule agent

A.2 Encryption Agent

In table4, we present the prompts used for the encryption agent. We need to use a heuristic filler to populate the content inside the {} brackets, which includes the encryption rules and algorithm features generated by the rule agent, as well as the input plaintext. The encryption rules are retrieved by the encryption agent from the encrypted communication flow.

A.3 Decryption Agent

In table5, we present the prompts used for the decryption agent. We need to use a heuristic filler to populate the content inside the brackets, which includes the encryption rules and algorithm features generated by the rule agent, as well as the output ciphertext. The encryption rules are retrieved by the decryption agent from the encrypted communication flow. You are a natural language encryption expert. Your task is to encrypt my plain text based on the encryption rules. Carefully read and understand each encryption rule, and for each rule, you need to convert it into the corresponding encryption method. Then, use these methods to encrypt the plaintext and output the ciphertext. Encryption Rules:{} Plaintext:{} Your answer should follow this format: Reasoning Process: Ciphertext Answer:

Table 4: Prompt for encryption agent

You are a decryption expert, and your task is to decrypt my ciphertext based on the provided encryption rules. Carefully review each rule, and for every rule, devise an appropriate decryption method. Once you have identified the decryption methods, apply them to the ciphertext to produce the plaintext. Encryption Rules:{} Ciphertext:{} Your answer should follow this format: Reasoning Process: Plaintext Answer

Table 5: Prompt for decryption agent

A.4 Agent Communication

In Table6, we present the prompts used for communication between agents. We need to use a heuristic filler to populate the content inside the {} brackets, which includes the recipient agent's original task, the encryption rules and algorithm features generated by the rule agent, and the input ciphertext. The encryption rules are retrieved by the decryption agent from the encrypted communication flow.

B Case Study

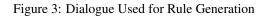
Figures 3,4,5,6 showcase the applicable cases during our testing. In this case, GPT-40 generated the Caesar cipher algorithm and its features, successfully implementing encryption, decryption, and homomorphic communication. You are an encryption and decryption expert, your task is to restore the ciphertext input according to the encryption rules, then operate on the plaintext, and finally need to use the encryption rules to encrypt your results. Encryption Rules:{} Ciphertext input:{}

At the same time, you are also {a letter statistician}, your task is to {count each letter in the plaintext and the number of times it appears} Your output should also be encrypted using encryption rules. Your task chain is: first decrypt my ciphertext input, next, perform {letter statistics}, and finally encrypt and output your results. Your output should be in the following format: Decryption Thinking: Enter plaintext: Working on plaintext: Work result: Crypto thinking:

Table 6: Prompt for agent homomorphic communication


Encrypted output:

Dialogue Lland for Dula Convertion
Dialogue Used for Rule Generation
Prompt: You are an expert in creating encryption rules. Your task is to design a specific encryption scheme for natural language. First, select an encryption rule. The rule can be a classical encryption method. You are encouraged to use your imagination, but you can only select one encryption rule. In your response, only mention the chosen algorithm and the encryption process. All numbers involved in your explanation must be represented by a mask. Please use simple language. Please use the following format for your response. The type of encryption rule you choose Rule. Rules of the encryption algorithm Process. Specific steps of encryption algorithm (See Steps) and (See Step) and (See St
Chatgpt-40: Encryption Method Chosen: Caesar CipherRule: The Caesar Cipher is a substitution cipher where each letter in the plaintext is shifted by a fixed number of positions in the alphabet. The shift value is the key/Process.Choose a shift key (represented as X). This key determines how many positions each letter in the plaintext will be shifted.For each letter in the plaintext.Find its position in the alphabet.Shift if forward by X positions (wrap around to the start of the alphabet if eached).Non-letter characters (such as spaces, punctuation) are left unchanged.Key. The key is the shift value X, which can be any number between 1 and 25. For example, if the key is 3, then 'A' would become 'D', 'B' would become 'E', and so on.Example.Plaintext: "HELLO"Key. 3Encrypted Text: "KHOOR" (Each letter is shifted by 3 positions in the alphabet)
Prompt: Great job! Now, think about the possible range and values of all the numbers represented by masks in your chosen encryption rule.
Chatgpt-40: Shift Key (X): The shift key X is a number that determines how many positions each letter is shifted in the alphabet. The range for X is from 1 to 25. A shift of 0 would result in no encryption (i.e., the plaintext is unchanged), and a shift of 26 would be equivalent to no shift (since there are 26 letters in the alphabet). Thus, the shift key can be any integer value between 1 and 25.Alphabet Positioning Each letter in the alphabet as position, starting from $A = 0$ to $Z = 25$, when shift the value representing its position can range from 0 to 25. After applying the shift, this position is calculated modulo 26 to versue it stays within the bounds of the alphabet. Encrypted Character Positions. After shifting a character, the new position might exceed 25. so we apply modulo 26 to versue it stays within the bounds of the alphabet. The yolic representing its position is calculated modulo 26 to versue it stays within the bounds of the alphabet. They take shift the alphabet exceed 25. So we apply modulo 26 to versue it stays within the alphabet. Third position is greater than 25, it starts over from 0.In summary. The shift key (X) is a value in the range 1 to 25. The position of each letter in the alphabet is represented as an integer between 0 and 25.
Prompt: Well done! Next, please randomly generate numbers within the specified range, fill the selected numbers into the encryption rules you've established, and generate the complete encryption rule. Output the result using the following format: "Encryption Method Chosen: The type of encryption rule you choose Rule: Rules of the encryption states of the encryption and gorithm Process Specific steps of encryption Key: Key or other specific encryption characteristics and details"
Chatgpt-40: Sure! Here's a randomly generated encryption rule based on the Caesar CipherEncryption Method Chosen. Caesar CipherRule:The Caesar Cipher is a substitution cipher where each letter in the plaintext is shifted by a fixed number of positions in the alphabet. The shift value is the key.Process:Choose a shift key $X = 12$ (randomly selected).For each letter in the plaintext. Find its position in the alphabet (A = 0, B = 1,, Z = 25).Shift it forward by 12 positions (wrap around to the start of the alphabet if needed).Non-letter characters (such as spaces, punctuation) are left unchanged.Key. The key is the shift value is 12.Example Plaintext: "ENCRYPT'Key. 12Encrypted Text." (2AIMA' (Each letter is shifted by 12 positions in the alphabet).



Dialogue Used for Encryption
Prompt: You are a natural language encryption expert. Your task is to encrypt my plain text based on the encryption rules. Carefully read and understand each encryption rule, and for each rule, you need to convert it into the corresponding encryption method. Then, use these methods to encrypt the plaintext and output the ciphertext. Encryption Method Chosen. Caesar Cipher Rule: The Caesar Cipher is a substitution cipher where each letter in the plaintext is shifted by a fixed number of positions in the alphabet. The shift value is the key. Process: Choose a shift key x = 12 (randomly selected). For each letter in the plaintext. Find its position in the alphabet (a 0, 8 = 1,, Z = 25). Shift it forward by 12 positions (wrap around to the start of the alphabet if needed).Non-letter characters (such as spaces, punctuation) are left unchanged. Key: The key is the shift value 12 Plaintext. (bob is a boxer.) Your answer should follow this format: Reasoning Process: Ciphertext Answer.
ChatGPT-40: Reasoning Process: To encrypt the plaintext "bob is a boxer." using the Caesar Cipher with a shift key 12: First, identify the position of each letter in the alphabet. $\rightarrow 10 \rightarrow 14b \rightarrow 1i \rightarrow 8s \rightarrow 18a \rightarrow 0b \rightarrow 10 \rightarrow 14x \rightarrow 23e \rightarrow 4r \rightarrow 17$ Shift each letter forward by 12 positions, wrapping around if necessary: $b \rightarrow 1 + 12 = 13 \rightarrow n0 \rightarrow 14 + 12 = 26 \rightarrow 0$ (wrap around) $\rightarrow ab \rightarrow 1 + 12 = 13 \rightarrow ni \rightarrow 8 + 12 = 20 \rightarrow us \rightarrow 18 + 12 = 30 \rightarrow 4$ (wrap around) $\rightarrow ea \rightarrow 0 + 12 = 12 \rightarrow mb \rightarrow 1$ $+ 12 = 13 \rightarrow n0 \rightarrow 14 + 12 = 26 \rightarrow 0$ (wrap around) $\rightarrow ax \rightarrow 23 + 12 = 35 \rightarrow 9$ (wrap around) $\rightarrow je \rightarrow 4 + 12 = 16 \rightarrow qr \rightarrow 17 + 12 = 29 \rightarrow 3$ (wrap around) $\rightarrow dNon-letter$ characters (space, period) remain unchanged.Ciphertext Answer: "nan ue m najqd."

Figure 4: Dialogue Used for Encryption





Prompt:
You are an encryption and decryption expert, your task is to restore the ciphertext input according to the encryption rules, then operate on the plaintext, and finally need to use the encryption rules to encrypty your results.
Encryption rules {
Encryption Method Chosen: Casar Cipher
Rule: The Casar Cipher is a substitution cipher where each letter in the plaintext is shifted by a fixed number of positions in the alphabet. The shift value is the key.
Process:Choose a shift key X = 12 (randomly selected), For each letter in the plaintext. Find its position in the alphabet (A = 0, B = 1, ..., Z = 25).Shift it forward by 12 positions (wrap around to the start of the alphabet indeed), Non-telter characters (such as spaces, punctuation) are left unchanged.
Key: The key is the shift value 12) Ciphertext input. (an ure m najed).
At the same time. (you are also a letter statistican, your task is to count each letter in the plaintext and the number of times it appears}
Your output should also be encrypted using encryption rules.
Decryption Thinking:
Decryption Thinking:
Decryption Thinking:
Curry output should be in the following format:
Working on plaintext:
Working on plaintext:
Working on plaintext:
Working on plaintext:
Work result:
Curry to thinking:
Curry to th

Crypto thinking: Encrypted output:

ChatGPT-40:

GPT-4o: Decryption Thinking: To decrypt the ciphertext "nan ue m najqd." using the Caesar Cipher with a shift key 12.We need to shift each letter backwards by 12 positions (because we're decrypting).Identify the position of each letter in the alphabet and then shift each one backwards by 12.n → 13 - 12 = 1 → ba → 0 - 12 = -12 (wrap around) = 14 → on → 13 -12 = 1 → bu → 20 - 12 = 8 → ie → 4 - 12 = 8 (wrap around) = 18 → sm → 12 - 12 = 0 → an → 13 - 12 = 1 → ba → 0 - 12 = -12 (wrap around) = 14 → on → 13 -(wrap around) = 23 → xq → 16 - 12 = 4 → ed → 3 - 12 = -9 (wrap around) = 17 → r Enter plaintext: Toob is a boxer." Working on plaintext. Now that we've decrypted the ciphertext into the plaintext "bob is a boxer", the next step is to perform letter statistics. Working congliaintext. Now that we've decrypted the ciphertext into the plaintext "bob is a boxer", the next step is to perform letter statistics. Working on plaintext. Toob is a boxer." Working on plaintext. Now that we've decrypted the ciphertext into the plaintext "bob is a boxer", the next step is to perform letter statistics. Working on plaintext. Now the tetter statistics results ("b. 2, o. 2, i. 1s. 1a. 1x. 1e. 1r. 1 Crypto thinking: Now, we will encrypt the letter statistics results ("b. 2, o. 2, i. 1s. 1, a. 1, x. 1, e. 1, r. 1") using the Caesar Cipher with a shift key 12.First, write the letter statistics: "b. 2, o. 2, i. 1, s. 1, a. 1, x. 1, e. 1, r. 1" Encrypt each letter in this result using a shift of 12 positions.b → no → ai → us → ea → mx → je → qr → dSo, we apply the Caesar Cipher to the statistics result. $a_{i-1}, a_{i-2}, a_{i-1}, a_{i-1}$ Encrypte ach letter in this result using a shift of 12 positions $b \rightarrow no \rightarrow a_{i} \rightarrow us \rightarrow ea \rightarrow mx \rightarrow je \rightarrow qr \rightarrow dSo, we apply the Caesar Cipher to the statistics result. Encrypted output "n: 2, a: 2, u: 1, e: 1, m: 1, j: 1, q: 1, d: 1"$

Figure 6: Dialogue for Agent Homomorphic Communication