# LLM-Empowered IoT for 6G Networks: Architecture, Challenges, and Solutions

Xiaopei Chen, Wen Wu, Senior Member, IEEE, Zuguang Li, Graduate Student Member, IEEE, Liang Li, Member, IEEE, Fei Ji, Member, IEEE

Abstract-The Internet of Things (IoT) in the sixth generation (6G) era is envisioned to evolve towards intelligence, ubiquity, and self-optimization. Large language models (LLMs) have demonstrated remarkable generalization capabilities across diverse domains, including natural language processing (NLP), computer vision (CV), and beyond. In this article, we propose an LLM-empowered IoT architecture for 6G networks to achieve intelligent autonomy while supporting advanced IoT applications. LLMs are pushed to the edge of the 6G network to support the synergy of LLMs and IoT. LLM solutions are tailored to both IoT application requirements and IoT management needs, i.e., LLM for IoT. On the other hand, edge inference and edge fine-tuning are discussed to support the deployment of LLMs, i.e., LLM on IoT. Furthermore, we propose a memory-efficient split federated learning (SFL) framework for LLM fine-tuning on heterogeneous IoT devices that alleviates memory pressures on both IoT devices and the edge server while achieving comparable performance and convergence time. Finally, a case study is presented, followed by a discussion about open issues of LLM-empowered IoT for 6G networks.

*Index Terms*—Internet of Things, large language model, split federated learning.

# I. INTRODUCTION

Compared to fifth-generation (5G), sixth-generation (6G) networks are expected to bring revolutionary breakthroughs in ultra-low latency, ultra-high bandwidth, intelligence, and enhanced autonomy [1]. 6G networks will rely on cutting-edge technologies such as terahertz communication, intelligent reflective surfaces, space-air-ground integrated networks, and edge intelligence to realize the new era of the interconnected intelligence of all things [2, 3]. These features will not only promote the upgrading of human-computer interaction and data-driven applications but also profoundly change the computing mode and intelligence level of the Internet of Things (IoT). As a core application in three aspects: massive device access, intelligent data processing, and automated decision-making.

Riding the wave of advancements in Artificial Intelligence (AI), we are witnessing the eruption of Transformer-based large language models (LLMs) such as GPT and LLaMA, which have demonstrated remarkable generalization capabilities across diverse domains, including natural language processing (NLP), computer vision (CV), and beyond. With the advent of the 6G era, LLMs are expected to enhance the intelligence of IoT.

1

The success of LLMs is fundamentally driven by their scalability. Unlike earlier approaches, LLMs exhibit continuous improvements in accuracy and generalization as data volume or parameter count increases, all while maintaining the same underlying simple algorithms and architectures. The scaling law [4] formalizes this phenomenon, demonstrating how the performance of transformer-based models improves in a predictable manner as model size and dataset scale expand. The IoT can provide massive data to motivate the development of modern LLMs. Unfortunately, most existing LLM products are heavily dependent on cloud computing, which comes with significant drawbacks, including excessive latency, high bandwidth costs, and serious privacy concerns. On the other hand, the enormous memory requirements and computational demands of LLMs make direct deployment on resource-constrained IoT devices infeasible.

In this article, we propose an LLM-empowered IoT architecture for 6G networks to achieve intelligent autonomy while supporting advanced IoT applications. LLMs are pushed to the edge of the 6G network to achieve the synergy between LLMs and IoT. The synergy of LLM and IoT in the proposed architecture is two-fold: On one hand, LLMs are applied to empower IoT applications and enhance IoT network management, namely LLM for 6G IoT. On the other hand, LLMs are expected to be deployed to support IoT applications in IoT environments through edge fine-tuning methods and edge inference techniques, namely LLM on 6G IoT. Specifically, parameter-efficient fine-tuning reduces the computational resource requirements for LLM fine-tuning, and distributed learning and collaborative inference can be adapted to the limited memory and computational power of IoT devices. Furthermore, we propose an SFL framework for memory-efficient fine-tuning over heterogeneous IoT devices, where IoT devices perform low-rank adaptation (LoRA) finetuning on only a subset of lower layers of the pre-trained LLM tailored to their individual capacities. On the server, a full LLM is maintained, and the corresponding LoRA modules are selectively fine-tuned in a sequential manner for each IoT device. The case study demonstrates that the proposed scheme can reduce memory footprint and training time while achieving comparable performance.

Xiaopei Chen is with the School of Future Technology, South China University of Technology, Guangzhou 511442, China, and also with the Frontier Research Center, Peng Cheng Laboratory, Shenzhen 518000, China (e-mail: ftchenxp@mail.scut.edu.cn).

Wen Wu, Zuguang Li, and Liang Li are with the Frontier Research Center, Peng Cheng Laboratory, Shenzhen 518000, China (e-mail: {wuw02, lizg01, lil03}@pcl.ac.cn).

Fei Ji is with the School of Electronic and Information Engineering, South China University of Technology, Guangzhou 510640, China (e-mail: eefeiji@scut.edu.cn).

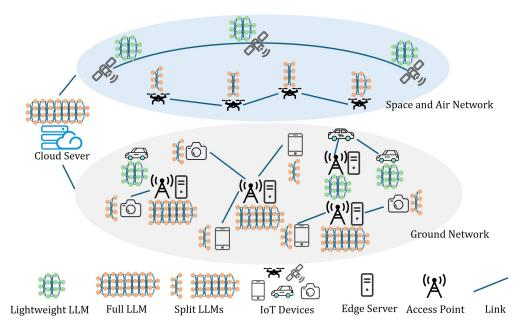


Fig. 1. LLM-empowered IoT architecture.

The remainder of this paper is organized as follows. In Section II, some expected features of 6G IoT are discussed, and then the LLM-empowered IoT architecture is proposed. The basic idea of LLM for 6G IoT and LLM on 6G IoT are presented in Section III and Section IV, respectively. Section V presents the memory-efficient SFL framework. Section VI provides a case study. Open issues are discussed in Section VII, and the conclusions are summarized in Section VIII.

# II. LLM-EMPOWERED IOT FOR 6G NETWORKS

# A. 6G IoT

The IoT has become a core driver of digital connectivity, playing an important role in health care, smart cities, industrial automation, and many other areas. In the vision of 6G [1], the IoT will have the following core features:

- Immersive Communication: 6G provides terabit-persecond (Tbps) data rates, enabling efficient transmission of ultra-high-definition 8K/16K videos and holographic data streams.
- Massive communication: 6G IoT will support the connections of  $10^6 10^8$  devices per square kilometer, far exceeding the capacity of 5G.
- Ubiquitous connectivity: Leveraging the space-airground integrated networks, massive MIMO, intelligent reflective surfaces, etc., the 6G network will go beyond the capabilities of 5G to realize ubiquitous connectivity to support the IoT on a global scale.
- Hyper reliable and low-latency communication: 6G can achieve 0.1 1 ms latency and 99.9999% reliability, ensuring real-time response and improving communication stability of IoT devices in scenarios such as telemedicine and industrial automation.
- **Integrated sensing and communication**: 6G IoT devices will be equipped with wireless positioning, radar sensing, target detection and other functions. It will provide

centimeter-level positioning to support high-precision navigation applications.

• AI and communication: 6G IoT will integrate deeply AI to automatically optimize resource allocation, signal transmission and device management to improve network efficiency. On the other hand, AI services will sink to edge devices, realizing edge intelligent services and reducing dependence on the cloud.

# B. Large Language Model

As the brightest achievement of contemporary AI, LLMs have demonstrated astounding capabilities in a variety of vertical domains. An LLM usually consists of an embedding layer, multiple transformer layers, and an output layer [5]. The impressive adaptability of LLMs stems from the pretraining and fine-tuning paradigm. The pre-training phase uses massive unsupervised data (publicly available data) to learn generalized linguistic knowledge through self-supervision. The pre-training phase requires a significant amount of resources. which include not only the computing processors like GPUs and TPUs but also the memory, energy, and network bandwidth. For example, the pre-training of LLaMa-2-70B takes 2 trillions of data tokens, 1.7 million GPU hours, and consumes  $2.5 \times 10^{12}$  J of energy. Subsequently, the pre-trained models are fine-tuned to acquire domain-specific knowledge, thus enhancing their generalization capabilities and applicability to specific tasks. Compared to pre-training, the data used for fine-tuning is a small amount of task-specific data (license required), and the resources consumed are less.

A pressing challenge has arisen alongside the rapid advancement of LLMs: projections indicate that high-quality public datasets may be exhausted by 2026 [6]. The growing reliance on combining existing datasets or leveraging modelgenerated data, rather than curating new datasets, underscores the increasing scarcity of publicly available data. Given that

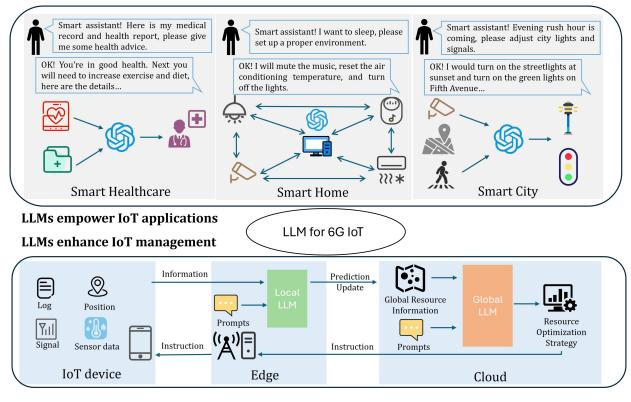


Fig. 2. LLM for 6G IoT.

established scaling laws suggest larger datasets generally yield superior performance, this shortage could soon pose a significant bottleneck to the continued development of LLMs. following, we will illustrate the basic ideas of LLM for 6G IoT in Section III and LLM on 6G IoT in Section IV, respectively.

## C. LLM-Empowered IoT Architecture

IoT devices continuously generate real-time, private, multimodal data (e.g., images, speech, and sensor data), yet they require powerful AI capabilities to manage resources efficiently and deliver intelligent services to users. On the other hand, as mentioned previously, LLMs possess exceptional generalization and reasoning capabilities but face limitations due to data scarcity. By bridging this gap, a synergistic integration between IoT and LLMs can unlock new possibilities for intelligent applications.

In alignment with the IoT vision for the 6G era, we propose an LLM-empowered IoT architecture to overcome the aforementioned challenges. As shown in Fig. 1, the architecture integrates LLMs within IoT ecosystems across multiple network layers, including space, air, and ground networks. The architecture enables efficient AI processing by distributing LLMs across different computing infrastructures, from cloud servers to edge servers and IoT devices. The cloud server serves as a centralized intelligence hub, performing deep learning tasks and managing LLM updates. The edge servers reduce reliance on cloud computing by handling real-time inference and adaptation. The IoT devices interact with LLMs for real-time decision-making, automation, and data analytics.

The synergy of LLM and IoT in the proposed architecture is two-fold: LLM for 6G IoT and LLM on 6G IoT. In the

# III. LLM FOR 6G IOT

As shown in Fig. 2, LLMs for 6G IoT can be categorized into two key aspects: LLMs empower IoT applications and enhance IoT management.

#### A. LLMs Empower IoT Applications

With the advancement of 6G networks, edge computing, and AI algorithms, the application of LLMs in the IoT field will be more extensive, providing strong support for the future smart society. As shown in Fig. 2, three representative applications are introduced as follows:

- Smart healthcare: IoT is enhancing healthcare by improving real-time monitoring. LLMs can parse medical records, medical papers, and clinical data to assist doctors in making diagnoses and recommending the best treatment options to improve the accuracy of medical decisions. Combined with data from wearable devices, LLM can analyze a patient's health status in real time, predict disease risk, and provide personalized health advice for early disease warning.
- Smart home: LLMs can enhance the interactivity and autonomy of smart homes, making home devices smarter and more personalized. With the powerful NLP capabilities, LLM can be used in smart speakers and voice assistants (e.g., Alexa, Google Assistant) to achieve smoother, context-aware natural language understanding, enabling

users to control home appliances, lights, security systems, etc., through voice or text commands. By learning from long-term user data, LLM can predict user habits to enhance the user experience, such as automatically adjusting the temperature and lighting. Combining computer vision and sensor data, LLM can analyze data from home cameras and door lock sensors to identify abnormal behavior and improve home security.

 Smart city: IoT plays a crucial role in the development of smart cities by enabling intelligent infrastructure, real-time monitoring, and efficient resource management. LLMs can improve the efficiency of urban management and promote the development of smart cities by understanding and analyzing urban big data. For example, based on traffic sensors, cameras, and GPS data from IoT, LLM can analyze urban traffic flow in time, optimize traffic light scheduling, reduce congestion, and improve commuting efficiency.

# B. LLMs Enhance IoT Management

IoT empowered by LLMs facilitates self-adaptive optimization through dynamic power adjustment, transmission strategy optimization, and intelligent task scheduling, thereby enhancing system robustness and energy efficiency. The main processes are shown in Fig. 2. Firstly, IoT devices (e.g., smart sensors, cameras, communication terminals) continuously generate multimodal information such as logs, location information, signal data, sensor data, etc., and send them to edge computing nodes for processing. Edge servers preprocess data from IoT devices and extract key information to reduce the overhead and latency of data transmission. For example, the edge server estimates the channel from the IoT device to the edge server based on the information provided by a local LLM, such as location, logs, and signal strength. Due to the dynamic and changing nature of the network, the resource status information received at the cloud server is not real-time and, therefore, needs to be predicted at the edge based on the available data. After the cloud server receives all the global information and the provided prompts (e.g., optimization goals), it uses the powerful reasoning capability of the LLMs to reason and generate resource optimization strategies. The strategies are cascaded down, and each edge server and IoT device adjusts its resource occupancy according to the strategies.

In contrast to most traditional approaches based on optimization theory techniques, which only work with appropriate mathematical models, LLMs can be adapted to different scenarios by learning directly from data without explicit mathematical modeling.

# IV. LLM ON 6G IOT

This section explores the key technologies that enable LLMs to deploy on IoT.

## A. Edge Fine-Tuning

LLMs pre-trained in the cloud are deployed within IoT environments for fine-tuning, enabling them to learn domain-

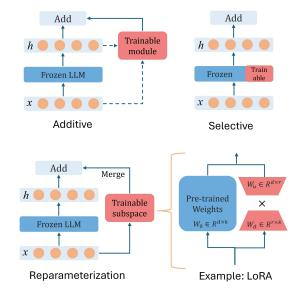


Fig. 3. Parameter-efficient fine-tuning

specific knowledge from IoT-generated data and adapt to realworld applications more effectively.

1) Parameter-Efficient Fine-Tuning: Considering the limited resources in IoT devices and edge servers, the full fine-tuning (i.e., training all parameters) of LLMs raises the concern of insufficient computing resources. Moreover, full fine-tuning is accompanied by high communication costs for transmitting the full model parameters in federated learning. To this end, the parameter-efficient fine-tuning (PEFT) can be implemented. PEFT reduces computational requirements by updating only a portion of the parameters and freezing most of the parameters of the pre-trained model. As shown in Fig. 3, the PEFT can be categorized into three types: Additive PEFT, selective PEFT, and reparameterization PEFT. Specifically, additive PEFT inserts a minimal number of trainable parameters that are strategically positioned within the model architecture. Selective PEFT selects the subset of the original parameters for training. Reparameterization PEFT reformulates a model's architecture by transforming its parameters. For example, lowrank adaptation (LoRA) [7] decomposes pre-trained weights into low-rank matrices for updating.

Although PEFT methods can reduce computational overhead, they require storing intermediate activations to compute the gradients of the trainable parameters, which need a significant memory requirement (over 70% full fine-tuning). For most IoT devices, on-device LLM fine-tuning is still resourceintensive. On the other hand, collecting the raw data from IoT devices to an edge server raises privacy concerns.

2) Distributed Learning Framework: Therefore, distributed learning with multi-device collaboration or server-device collaboration is a promising solution. Fig. 4 demonstrates the distributed learning frameworks for edge fine-tuning.

 Collaborative devices split learning: The pre-trained model is partitioned into multiple submodels deployed in a set of devices within the trusted domain. Data from all devices is sent to the device that has the input layer

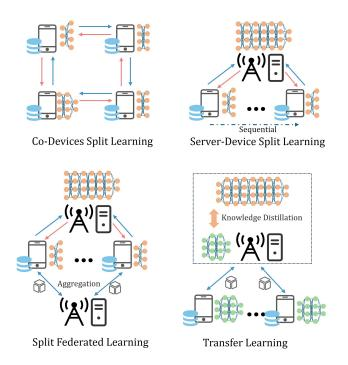


Fig. 4. Distributed learning frameworks for edge fine-tuning.

of the model, which is trained through a well-designed pipeline mechanism.

- Server-device split learning: The pre-trained model is split into a client-side submodel and a server-side submodel. After completing the training of a client, the client uploads the client's model to the server to update the overall model. After that, the server splits the model and sends it to the next client to continue training.
- Split federated learning: Split federated learning (SFL) combines the principles of federated learning (FL) and split learning (SL) by splitting the model between the client and server, allowing clients to train part of the model locally while offloading the remaining computation to the server, thus enhancing privacy and reducing client-side memory usage.
- Transfer learning: IoT devices are deployed with lightweight LLMs or other small models, and edge servers are deployed with LLMs. Knowledge transfer between LLMs and small models is accomplished through knowledge distillation.

A shared objective of the aforementioned distributed learning approaches is to alleviate the memory burden and computational demands on devices by partitioning the model. Distributed learning methods combined with PEFT can effectively reduce the memory footprint, computational requirements, and communication overhead of model aggregation.

## B. Edge Inference

Existing cloud-based LLM inference will allow raw data leakage. Moreover, cloud-based inference will introduce significant latency that will defy the need for LLMs to serve IoT.

1) On-Device Inference: A feasible solution for fast LLM inference is on-device inference. The model is lightened by

quantizing and pruning the large model, and then the knowledge of the original large model is obtained through knowledge distillation. With lightweight LLM, IoT infers at the device to get results. The model compression is accompanied by a decrease in accuracy. This is intolerable for some applications that require high precision.

2) Co-Inference: Collaborative inference is incorporated into our proposed architecture to ensure accuracy and the resource constraints of IoT devices. Collaborative inference alleviates the computational burden on IoT devices by offloading workloads to a server through layer-wise model partitioning. Beyond ensuring strong privacy preservation, it can also reduce communication overhead when the size of the intermediate features at the partitioned layer is smaller than that of the raw data, making it a more efficient approach for resource-constrained IoT environments. Furthermore, similar to multi-device split learning, a multi-hop collaborative inference architecture can be designed based on the specific network topology and device resources.

# V. MEMORY-EFFICIENT SPLIT FEDERATED LEARNING FOR LLM FINE-TUNING

In this section, a novel SFL framework is proposed for LLM fine-tuning, aiming to reduce memory usage.

We consider a typical two-tier IoT network, which consists of an edge server and a set of IoT devices (clients). The edge server, with more powerful computational and memory capability, is primarily responsible for the model finetuning training task and manages model aggregation and split. These mobile devices are heterogeneous, with different computing capabilities and memory. Each client has a local dataset for fine-tuning and the local datasets of the clients are non-independent and identically distributed (Non-IID). The edge server and the IoT devices collaboratively fine-tune a transformer-based LLM by the LoRA method [7] for a specific downstream task.

To fit the limited computing and memory resources, each client is allocated a reasonable client-side pre-trained model, as well as the corresponding client-side LoRA adapters. The server is responsible for the forward propagation and backward propagation computation of the server-side pre-trained models. Besides, the server takes charge of synchronizing the LoRA adapters, periodically aggregating the client-side LoRA adapters and the server-side LoRA adapters. The goal is to learn an optimal LoRA adapter model that minimizes the global loss function across all the clients.

As shown in Fig. 5, the server maintains an entire pretrained model and multiple server-side LoRA adapters corresponding to the client-side LoRA adapters. The training procedure can be divided into parallel-sequential fine-tuning and LoRA adapter aggregation two phases:

• Parallel-sequential fine-tuning: Each client performs forward propagation computation of the client-side pretrained model locally. After the client completes the forward propagation, the activation, the corresponding label, and the corresponding index of the split layer are uploaded to the server via wireless communication. Based

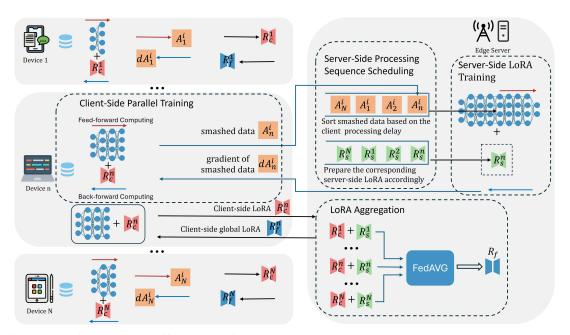


Fig. 5. An illustration of the memory-efficient SFL framework.

on the received client information, the corresponding server-side LoRA adapters are loaded, and the received activations are passed into the corresponding cut layer for forward propagation computation in the remaining model. After completing the update of the server-side LoRA adapters of the current client, the server transmits the activations' gradients to its corresponding client. Meanwhile, the server switches the current LoRA adapters and loads the next training LoRA adapters. The client updates its LoRA adapters based on the gradients of the activations that were received.

• LoRA adapter aggregation: LoRA adapter aggregation is executed per *I* training round. Each client sends its client-side LoRA adapters to the server via wireless communications. The client-side LoRA adapters and the corresponding server-side LoRA adapters combine to form a full LoRA adapters for aggregating. The server aggregates all clients' full LoRA adapters into aggregated LoRA adapters by FedAVG method [8]. The server splits the aggregated LoRA adapters to fit the client-side pretrained models and then sends the aggregated client-side LoRA adapters to each client.

In the proposed framework, client-side submodels are trained in parallel, while server-side submodels are trained sequentially. The order of sequential computation impacts the backward propagation of the clients. The decision of client order for server-side training influences the overall training time. Therefore, to minimize the overall completion time, the key is to hide the communication time and the client computation time under the server computation time as much as possible [9]. Since the gradient size of each layer is the same and the gradient transmission time is much smaller than the backward propagation time. Therefore, we use a greedy algorithm where the server prioritizes tasks with a longer backward propagation time of the client.

# VI. CASE STUDY

# A. Considered Scenario

We use an RTX 4080s server with a computational capability of 52.2 TFLOPS and consider six heterogeneous clients: a Jetson Nano (0.472 TFLOPS) with first one transformer layer, a Jetson TX2 (1.33 TFLOPS) with first one transformer layer, a Snapdragon 8s Gen 3 (1.689 TFLOPS) with first two transformer layers, a Snapdragon 8 Gen 3 (2.774 TFLOPS) with first two transformer layers, an A17 Pro (2.147 TFLOPS) with first three transformer layers, and an M3 (3.533 TFLOPS) with first three transformer layers. The data rate between the server and each client is set to 100 Mbps. We leverage BERTbase [10] as the pre-trained model for text analysis tasks using CARER dataset [11]. We set the LoRA rank, batch size, learning rate, maximum sequence length, and target accuracy to 16, 16, 0.00001, 128, and 0.89. We compare the proposed scheme with the following baselines: 1) SL [12]; 2)SFL [13].

## **B.** Simulation Results

Figure 6 shows the memory usage and the convergence time of the three frameworks. Although SL has the smallest memory usage, it results in the longest convergence time. SFL takes up a very large amount of memory due to the need to maintain multiple large models. The proposed scheme is able to achieve the fastest convergence. Compared with SL, the proposed scheme reduces the training time by 40% at the 10% memory cost. Compared to SFL, the proposed scheme reduces 79% of memory and 6% of training time. The proposed scheme reduces the memory footprint by reusing a full LLM for sequential training and reduces the overall training time by designing a reasonable training scheduling scheme.

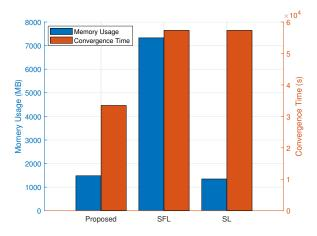


Fig. 6. Comparison of memory usage and convergence time across different schemes.

# VII. OPEN ISSUES

## A. Limited and Heterogeneous Resources in IoT Devices

IoT devices with limited memory, computational power, and processing capabilities, typically operate in energy-constrained environments, which significantly impacts the feasibility of running LLMs. High memory consumption and computational resources in LLMs exceed the storage capabilities of many IoT devices, preventing them from loading full models locally. Energy limitations can also lead to frequent interruptions or degraded performance, disrupting real-time processing and reducing system reliability. Given the sheer number of connected IoT devices, bandwidth constraints further restrict efficient communication and data exchange. Moreover, IoT networks consist of devices with vastly different levels of computational power, memory availability, and processing capabilities, leading to imbalanced workloads during model inference or training. This mismatch in device capabilities makes synchronizing and optimizing significantly more complex.

To address the limited and heterogeneous resources of IoT devices, a combination of model optimization techniques, distributed computing strategies, and efficient workload management is essential. Model compression methods such as quantization, pruning, and knowledge distillation can significantly reduce the size and computational requirements of LLMs. Additionally, split computing allows IoT devices to offload heavy computations to edge servers, enabling a balance between local processing and remote inference. Furthermore, adaptive workload distribution ensures that high-performance edge nodes handle complex tasks while lightweight devices process simpler workloads, optimizing overall system efficiency.

## B. On-Demand Deployment of LLMs

Deploying LLMs in IoT environments presents significant challenges due to limited resources and dynamic workload requirements. Traditional cloud-based LLM deployment relies on centralized processing, which often results in high latency and excessive bandwidth consumption. Many IoT applications, such as real-time monitoring and smart healthcare, require low-latency responses, making static cloud-based deployment impractical. Moreover, in IoT applications, service requests of LLMs are diverse and random, and the computational demands depend on the complexity of the task, making it inefficient to continuously allocate fixed resources for model execution. Furthermore, the heterogeneous nature of IoT environments adds complexity to efficiently deploying and managing LLMs. Some devices may only require lightweight inference, while others might need full-scale LLM execution for advanced decision-making.

To enable the on-demand deployment of LLMs, a combination of edge caching and model compression is essential. Edge caching enables frequently used model components or inference results to be stored closer to IoT devices, reducing redundant computations and minimizing communication overhead. Meanwhile, a trade-off between model compression and performance must be carefully managed [14], as highly compressed models may introduce accuracy degradation, while full-scale models demand significant computational resources.

### C. Privacy and Data Security Risks

IoT devices handle sensitive data, including personal, healthcare, and location information, raising critical privacy and security concerns. Many lack secure storage and processing, making them vulnerable to breaches and cyberattacks. IoT applications require continuous data collection, increasing the risk of data leakage, especially when relying on cloudbased processing. Additionally, IoT ecosystems with inconsistent security standards are highly heterogeneous to expose devices to encryption weaknesses and data poisoning risks. Decentralized AI models face threats like model inversion attacks, complicating data integrity and regulatory compliance in large-scale deployments [15].

To mitigate privacy and data security risks, a combination of secure AI frameworks, encryption techniques, and decentralized learning approaches is crucial. End-to-end encryption and secure multiparty computation can protect sensitive data during transmission and processing, ensuring that only authorized entities can access it. Federated learning enables ondevice training without transferring raw data to centralized servers, reducing privacy risks while benefiting from collaborative model improvements. Homomorphic encryption and differential privacy techniques can further safeguard user data by allowing computations on encrypted data and preventing the extraction of sensitive information from AI models.

## VIII. CONCLUSION

In this article, we have proposed an LLM-empowered IoT architecture to support IoT applications and facilitate intelligent network management. The architecture aims to seamlessly integrate LLMs and IoT. LLM for 6G IoT aims to enhance device intelligence and efficient resource management in dynamic IoT environments. LLM on 6G IoT focuses on optimizing infrastructure to support LLM deployment, leveraging edge computing and efficient networking to accommodate the high computational and communication demands of LLMs. We have proposed a memory-efficient SFL framework for LLM fine-tuning that integrates FL and SL to efficiently reduce memory and time. A case study has validated the framework's feasibility and effectiveness. To accelerate the development of LLM-empowered IoT architecture, we have discussed the open issues.

#### REFERENCES

- ITU, "Framework and overall objectives of the future development of imt for 2030 and beyond," ITU, Tech. Rep. ITU-R M.2160-0, 2023.
- [2] X. Shen, J. Gao, W. Wu, M. Li, C. Zhou, and W. Zhuang, "Holistic network virtualization and pervasive network intelligence for 6G," *IEEE Commun. Surveys Tuts.*, vol. 24, no. 1, pp. 1–30, 2022.
- [3] W. Wu, C. Zhou, M. Li, H. Wu, H. Zhou, N. Zhang, X. S. Shen, and W. Zhuang, "AI-native network slicing for 6G networks," *IEEE Wireless Commun.*, vol. 29, no. 1, pp. 96–103, 2022.
- [4] J. Kaplan, S. McCandlish, T. Henighan, T. B. Brown, B. Chess, R. Child, S. Gray, A. Radford, J. Wu, and D. Amodei, "Scaling laws for neural language models," *arXiv:2001.08361*, 2020.
- [5] Y. Chang, X. Wang, J. Wang, Y. Wu, L. Yang, K. Zhu, H. Chen, X. Yi, C. Wang, Y. Wang *et al.*, "A survey on evaluation of large language models," *ACM Trans. Intell. Syst. Technol.*, vol. 15, no. 3, pp. 1–45, 2024.
- [6] P. Villalobos, J. Sevilla, L. Heim, T. Besiroglu, M. Hobbhahn, and A. Ho, "Will we run out of data? an analysis of the limits of scaling datasets in machine learning," *arXiv:2211.04325*, vol. 1, 2022.
- [7] E. J. Hu, Y. Shen, P. Wallis, Z. Allen-Zhu, Y. Li, S. Wang, L. Wang, and W. Chen, "LoRA: Low-rank adaptation of large language models," *arXiv*:2106.09685, 2021.
- [8] B. McMahan, E. Moore, D. Ramage, S. Hampson, and B. A. y Arcas, "Communication-efficient learning of deep networks from decentralized data," in *Proc. Int. Conf. Artif. Intell. Statist.*, 2017, pp. 1273–1282.
- [9] X. Gong, "Delay-optimal distributed edge computing in wireless edge networks," in *Proc. IEEE INFOCOM*, 2020, pp. 2629–2638.
- [10] J. Devlin, "BERT: Pre-training of deep bidirectional transformers for language understanding," arXiv:1810.04805, 2018.
- [11] E. Saravia, H.-C. T. Liu, Y.-H. Huang, J. Wu, and Y.-S. Chen, "CARER: Contextualized affect representations for emotion recognition," in *Proc. EMNLP*, 2018, pp. 3687–3697.
- [12] W. Wu, M. Li, K. Qu, C. Zhou, X. Shen, W. Zhuang, X. Li, and W. Shi, "Split learning over wireless networks: Parallel design and resource management," *IEEE J. Sel. Areas Commun.*, vol. 41, no. 4, pp. 1051– 1066, 2023.
- [13] Y. Tian, Y. Wan, L. Lyu, D. Yao, H. Jin, and L. Sun, "FedBERT: When federated learning meets pre-training," ACM Trans. Intell. Syst. Technol., vol. 13, no. 4, 2022.
- [14] Y. Yang, S. Dang, and Z. Zhang, "An adaptive compression and communication framework for wireless federated learning," *IEEE Trans. Mobile Comput.*, 2024.
- [15] G. Chen, Z. Qin, M. Yang, Y. Zhou, T. Fan, T. Du, and Z. Xu, "Unveiling the vulnerability of private fine-tuning in split-based frameworks for large language models: A bidirectionally enhanced attack," in *Proceedings of the 2024 on ACM SIGSAC Conference on Computer and Communications Security*, 2024, pp. 2904–2918.