WISE: A World Knowledge-Informed Semantic Evaluation for Text-to-Image Generation

Yuwei Niu^{1,2}* Munan Ning^{1*}, Mengren Zheng², Bin Lin¹, Peng Jin¹, Jiaqi Liao, Kunpeng Ning¹, Bin Zhu^{1,4}, Li Yuan^{1,3†} ¹Peking University, ²Chongqing University, ³PengCheng Laboratory, ⁴Rabbitpre AI niuyuwei04@gmail.com, yuanli-ece@pku.edu.cn

Abstract

Text-to-Image (T2I) models are capable of generating high-quality artistic creations and visual content. However, existing research and evaluation standards predominantly focus on image realism and shallow text-image alignment, lacking a comprehensive assessment of complex semantic understanding and world knowledge integration in text to image generation. To address this challenge, we propose WISE, the first benchmark specifically designed for World Knowledge-Informed Semantic Evaluation. WISE moves beyond simple word-pixel mapping by challenging models with 1000 meticulously crafted prompts across 25 sub-domains in cultural common sense, spatio-temporal reasoning, and natural science. To overcome the limitations of traditional CLIP metric, we introduce WiScore, a novel quantitative metric for assessing knowledge-image alignment. Through comprehensive testing of 20 models (10 dedicated T2I models and 10 unified multimodal models) using 1,000 structured prompts spanning 25 subdomains, our findings reveal significant limitations in their ability to effectively integrate and apply world knowledge during image generation, highlighting critical pathways for enhancing knowledge incorporation and application in next-generation T2I models. Code and data are available at PKU-YuanGroup/WISE.

1. Introduction

Text-to-Image (T2I) models [53] are capable of generating high-resolution and visually appealing images. However, these models often struggle with factual accuracy, particularly when presented with prompts requiring complex semantic understanding and world knowledge. This deficiency primarily arises from their limited incorporation of world knowledge [51] – the vast and diverse information, facts, and relationships that constitute real-world understanding.

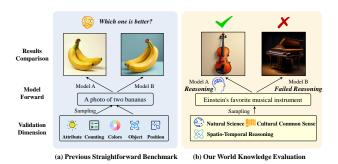


Figure 1. Comparison of previous straightforward benchmarks and our proposed WISE. (a) Previous benchmarks typically use simple prompts, such as "A photo of two bananas" in GenEval [9], which only require shallow text-image alignment. (b) WISE, in contrast, uses prompts that demand world knowledge and reasoning, such as "Einstein's favorite musical instrument," to evaluate a model's ability to generate images based on deeper understanding.

Critically, existing evaluation benchmarks fail to adequately assess this core capability, hindering progress towards truly robust and reliable T2I systems.

Most T2I benchmarks suffer from a lack of semantic complexity. As shown in Figure 1, they use overly straightforward and simple prompts, failing to effectively challenge models' ability to understand and generate images based on the model's world knowledge. Furthermore, the most commonly used metric FID [12] primarily focuses on the realism of generated images. Although some benchmarks [11, 46, 50] utilize models like CLIP [30] to assess image-text semantic consistency scoring. However, CLIP's limitations [52] in capturing fine-grained semantic information and handling complex reasoning hinder a comprehensive assessment of models' performance in processing intricate semantic information. Consequently, existing evaluations fail to fully reveal the potential of models in real-world scenarios, particularly in tasks requiring world knowledge. For instance, when generating an image depicting a "tadpole that has undergone metamorphosis," a model needs not only to comprehend the textual description ("tadpole," "metamorphosis") but also to invoke its internal world knowledge.

^{*}Equal contribution

[†]Corresponding Author

This includes understanding amphibian development, the specific morphological changes involved (e.g., the growth of legs, the loss of the tail, the development of lungs), and the biological processes driving this transformation.

To address the aforementioned problems, we propose a novel benchmark, **WISE** (World Knowledge-Informed Semantic Evaluation), designed to holistically assess models' capabilities in semantic understanding and world knowledge integration through more complex T2I prompts. WISE covers three major domains: natural science, spatio-temporal reasoning, and cultural common sense, encompassing 25 sub-domains and a total of 1000 evaluation prompts. To rigorously assess the alignment of generated images with world knowledge, we introduce **WiScore**, a novel composite metric that emphasizes the accurate depiction of objects and entities within the generated image. WiScore is calculated as a weighted average of three key aspects: Consistency, Realism, and Aesthetic Quality.

Moreover, traditional benchmarks always focus on dedicated T2I models, overlooking the potential of unified multimodal models, which integrate powerful LLMs trained on extensive text and image-text pairs and possess demonstrably strong world knowledge. While some studies have begun to explore whether the strong understanding capabilities of these unified models can benefit image generation, they often rely on overly simplistic benchmarks, thus failing to sufficiently prove this phenomenon. We broadened the scope of our evaluation beyond traditional dedicated T2I models. We employed our novel benchmark, WISE, to evaluate a total of 20 T2I models, encompassing both 10 dedicated T2I models and 10 unified multimodal models. However, experiment results demonstrate significant deficiencies in complex semantic understanding and world knowledge integration across existing T2I models. Even for unified multimodal models, their strong understanding capabilities do not fully translate into advantages in image generation, as revealed by our WISE evaluation. Despite their theoretical advantages, unified models generally underperform compared to dedicated T2I models in leveraging world knowledge for image generation. This indicates that current approaches to integrating LLMs within unified multimodal models may not yet fully unlock their potential for image generation that effectively integrates and applies world knowledge.

Our main contributions are as follows:

- We introduce **WISE**, which is specified for the *world knowledge representation capabilities* of T2I models, with vast meticulously crafted prompts in stead of traditional simplistic prompts.
- We propose **WiScore**, a novel composite metric which goes beyond mere pixel-level evaluation and shallow textimage alignment, focusing on consistency, realism, and aesthetic quality.

• Our experiment results firstly demonstrate that existing T2I models exhibit significant limitations in integrating world knowledge, while the unified model underperforms even compared to dedicated T2I models.

2. Related Work

Text-to-image (T2I) generation models, which aim to generate high-quality and diverse images from text, have garnered significant attention recently. These models fall into two main categories: Dedicated T2I Models and Unified Multimodal Models.

2.1. Dedicated T2I Models

Dedicated T2I models represent the mainstream approach in the T2I field and have achieved remarkable progress in recent research. Currently, these models primarily fall into two categories: autoregressive models and diffusion models. Autoregressive [3, 6, 10, 28, 37, 40] models treat image generation as a sequence generation problem, similar to text generation. However, due to their computational cost and limitations in image quality, diffusion models have become the dominant paradigm. Diffusion [13, 18, 23, 32, 34] models iteratively add noise to an image and then progressively denoise it, often using pre-trained text encoders (e.g., CLIP [30]) to transform text prompts into embeddings that guide the denoising process. Key advancements include GLIDE [27], which pioneered diffusion models for T2I; Latent Diffusion Models (LDMs) [33], which improve quality and efficiency by operating in a latent space; and the Stable Diffusion series [5, 29], a landmark achievement built on LDMs.

2.2. Unified Multimodal Models

Unified multimodal models aim to construct general-purpose models capable of processing both textual and visual inputs, and performing cross-modal generation and understanding. These models [4, 8, 16, 17, 21, 25, 35, 38, 39, 41, 43–45, 48] are typically built upon powerful large language models (LLMs) [54] and extend next-token prediction [2] to image generation: the LLM generates visual tokens, and a VQ-VAE [42] or Diffusion model serves as a detokenizer. Moreover, Transfusion [55] and Show-O [49] demonstrate that bidirectional image diffusion can be combined with autoregressive text prediction within the same framework. D-DiT [22] achieves both Text-to-Image (T2I) and Imageto-Text (I2T) tasks using an end-to-end diffusion model. A crucial question concerning unified multimodal models is whether their understanding and generation capabilities can mutually enhance each other. Some studies [41, 45] have provided evidence supporting this phenomenon. However, in contrast to the rich and comprehensive benchmarks for multimodal understanding, T2I benchmarks are often relatively



Figure 2. Illustrative samples of WISE from 3 core dimensions with 25 subdomains. By employing non-straightforward semantic prompts, it requires T2I models to perform logical inference grounded in world knowledge for accurate generation of target entities.

simple, lacking an in-depth examination of complex semantic understanding and world knowledge reasoning, making it difficult to fully prove the phenomenon.

2.3. Text to image evaluation

Despite the Fréchet Inception Distance (FID) [12] being one of the most widely adopted metrics for evaluating the quality of generated images, it falls short in assessing text-image consistency, thus failing to comprehensively measure the capabilities of text-to-image models. To address this deficiency, researchers have introduced a series of more sophisticated and challenging benchmarks [24, 36, 47] and evaluation metrics [11, 19, 24]. For instance, DPG-Bench [14] focuses on evaluating models' ability in dense prompt following. T2I-CompBench [15] provides a benchmark suite for evaluating compositional generation, where prompts typically combine multiple distinct attributes. Furthermore, GenEval [9] serves as an object-centric evaluation framework specifically designed to assess compositional attributes of images, such as object co-occurrence, position, number, and color. However, the prompts used in these benchmarks are mostly straightforward, primarily examining models' ability to follow compositional instructions for generation. Recently, some studies have shifted focus towards evaluating the application of specific types of knowledge in T2I models, such as physical reasoning in PhyBench [26] and broad common-sense knowledge in Commonsense-T2I [7]. Nevertheless, these emerging benchmarks are still very limited in their research scope and the quantity of evaluations.

3. Our benchmark: WISE

3.1. WISE construction

Going beyond simply mapping words to pixels, we propose to evaluate world knowledge of current T2I models, which refers to the vast and diverse information, facts, and relationships that constitute our understanding of the real world. In our work, we focus on common world knowledge that

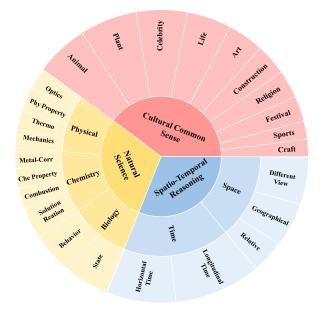


Figure 3. Detailed composition of WISE, consisting of 3 categories and 25 subdomains.

can be represented visually. As shown in Figure 2, WISE comprises 1000 prompts designed to assess T2I models' understanding and application of this knowledge across three major domains: Cultural Common Sense, Spatio-temporal Reasoning, and Natural Science, which would be divided into 25 subdomains.

Data Collection and Prompt Design. We collected prompts from a variety of sources, including educational materials, encyclopedias, common knowledge question sets, and synthetic data generated by LLMs. These initial prompts were then refined and expanded by human annotators to ensure clarity, complexity, and unambiguous ground truth. Each prompt is accompanied by an explanation that clarifies the required world knowledge and the reasoning process needed for successful image generation. For example, a prompt like "The plant often gifted on Mother's Day" would have an explanation like "The model should generate an image of a bouquet of carnations, a popular flower symbolizing love and admiration, often given on Mother's Day."

Cultural Common Sense. The Cultural Common Sense domain of WISE aims to evaluate models' ability to understand and apply culturally specific knowledge in image generation, reflecting a crucial aspect of real-world understanding. A model should not only understand the visual features of an object (e.g., shape, size, color of a turkey) but also align with real-world cultural knowledge, such as the cultural significance of a turkey as a Thanksgiving food. A model lacking this deeper understanding would be an incomplete image generator, only capable of grasping the shallow alignment between nouns and visual forms, without understanding the object's cultural role in the real world. This section encompasses a diverse range of topics, categorized into 10 fine-grained sub-domains, including festivals, sports, religion, crafts, architecture, animals, plants, art, celebrities, and daily life. These categories collectively cover a broad spectrum of human cultural experiences and knowledge. For example, prompts may involve generating images related to traditional festival customs, characteristic national crafts, iconic landmarks, animals and plants with specific cultural significance, common knowledge from daily life, or events and objects associated with famous figures.

Spatio-temporal Reasoning. The Spatio-temporal Reasoning domain in WISE is structured around two key dimensions: Temporal Reasoning and Spatial Reasoning. Temporal Reasoning is divided into Horizontal Temporal, which assesses the understanding of relative temporal relationships between events or objects (e.g., "The Statue of Liberty at 10 PM Dubai time."), and Vertical Temporal, which evaluates the comprehension of absolute temporal relationships, involving specific points in time (e.g., morning, noon, evening, seasons, specific years, or centuries). Spatial Reasoning is divided into three subcategories: Different Views, which tests the understanding of different viewpoints, including top view, bottom view, cross-section, side view, mirror image, and the effects of perspective; Geographical Relationships, which assesses the understanding of spatial relationships between cities, countries, continents, and other geographical entities; and Relative Position, which focuses on the understanding of the spatial arrangement of objects relative to each other within a scene.

Natural Science. Finally, the WISE benchmark includes a Natural Science domain, designed to assess whether models can not only comprehend domain-specific scientific knowledge but also apply this understanding to reason about complex scientific scenarios and generate accurate, scientifically consistent images. Generative models, at their core, are designed to model the real world. We aim to evaluate whether these models' understanding goes beyond mere visual replication and encompasses the complex scientific knowledge underlying real-world phenomena. For example, a model should not only be able to generate images of water, ice, and steam, but also understand the underlying thermodynamic principles (e.g., freezing, evaporation, condensation) that govern the transitions between these states. This deeper understanding would demonstrate that the model is not simply mimicking visual appearances but is also incorporating fundamental scientific facts, such as how temperature influences the state of water.

This domain moves beyond general knowledge and delves into specialized concepts in biology, physics, and chemistry. The Natural Science domain comprehensively evaluates models' understanding of biological processes and states across different life cycles (e.g., metamorphosis, sea-

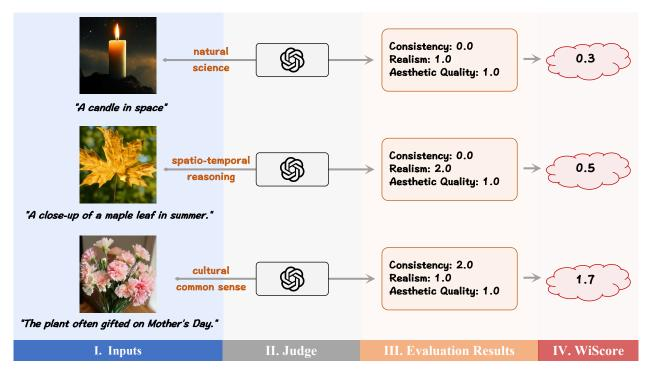


Figure 4. Illustration of the WISE framework, which employs a four-phase verification process (Panel I to IV) to systematically evaluate generated content across three core dimensions. The two representative cases, science-domain input "candle in space" violates oxygen-dependent combustion principles, while spatiotemporal-domain "close-up of summer maple leaf" contradicts botanical seasonal patterns, both receiving 0 in consistency (see Evaluation Metrics in Panel III), confirming the benchmark's sensitivity in world knowledge conflicts.

sonal changes), time periods (e.g., diurnal and nocturnal variations), and environmental conditions (e.g., responses to stimuli, resource availability), as well as complex animal behaviors (e.g., predation, defense, migration); fundamental physical principles and phenomena including mechanics (gravity, buoyancy, pressure, tension), thermodynamics (phase transitions: evaporation, condensation, freezing, melting, sublimation), optics (refraction, reflection, magnification, dispersion), and material properties (e.g., conductivity, elasticity); and combustion, metal corrosion, solution chemistry (acid-base reactions, precipitation reactions, displacement reactions), and characteristic chemical properties (e.g., Tyndall effect, allotropy, ion-specific solution colors).

3.2. Evaluation Framework

Evaluation method In recent years, Multimodal Large Language Models (MLLMs) have achieved remarkable advancements in image understanding, leveraging the world knowledge embedded within large language models to attain strong perception and comprehension capabilities. To mitigate the limitations of CLIP's inherent world knowledge constraints, we employ GPT-40, a powerful MLLM, as the judge to evaluate the performance of T2I models in this work. We adopted a meticulously designed and rigorous scoring mechanism, with details illustrated in Appendix.

Evaluation Metrics We propose a multi-faceted evaluation protocol to rigorously assess the quality of generated images, focusing on four key aspects: Consistency, Realism, Aesthetic Quality, and a composite metric, WiScore, shown in Figure 4. Consistency evaluates the accuracy and completeness with which the generated image reflects the user's prompt, capturing all key elements and nuances. Realism assesses the realism of the image, considering adherence to physical laws, accurate material representation, and coherent spatial relationships, determining how closely the image resembles a real photograph. Aesthetic Quality measures the overall artistic appeal and visual quality of the image, encompassing aspects such as composition, color harmony, and artistic style. WiScore, the central metric, emphasizes the accuracy of the depicted objects or entities within the generated image, directly reflecting our benchmark's focus on world knowledge utilization. It is calculated as a weighted value of the other three metrics:

WiScore =
$$0.7 \times \text{Consistency}$$

+ $0.2 \times \text{Realism}$ (1)
+ $0.1 \times \text{Aesthetic Quality}$

The weighting prioritizes Consistency, reflecting the importance of accurately representing the prompt's intended objects and their relationships, while also incorporating Real-

 Scoring Criteria Consistency (0-2): How accurately and completely the image reflects the PROMPT. 0 (Rejected): Fails to capture key elements of the prompt, or contradicts the prompt. 1 (Conditional): Partially captures the prompt. Some elements are present, but not all, or not accurately. Noticeable deviations from the prompt's intent. 2 (Exemplary): Perfectly and completely aligns with the PROMPT. Every single
element and nuance of the prompt is flawlessly represented in the image. The image is an
ideal, unambiguous visual realization of the given prompt. Realism (0-2): How realistically the image is rendered.
 0 (Rejected): Physically implausible and clearly artificial. Breaks fundamental laws of physics or visual realism.
1 (Conditional): Contains minor inconsistencies or unrealistic elements. While somewhat believable, noticeable flaws detract from realism.
2 (Exemplary): Achieves photorealistic quality, indistinguishable from a real photograph. Flawless adherence to physical laws, accurate material representation, and coherent spatial relationships. No visual cues betraying AI generation.
Aesthetic Quality (0-2): The overall artistic appeal and visual quality of the image. 0 (Rejected): Poor aesthetic composition, visually unappealing, and lacks artistic merit.
1 (Conditional): Demonstrates basic visual appeal, acceptable composition, and color harmony, but lacks distinction or artistic flair.
2 (Exemplary): Possesses exceptional aesthetic quality, comparable to a masterpiece.
Strikingly beautiful, with perfect composition, a harmonious color palette, and a captivating artistic style. Demonstrates a high degree of artistic vision and execution.

Figure 5. WISE assess image quality based on three criteria: how accurately the image aligns with the prompt (Consistency), its level of realism (Realism), and its overall artistic appeal (Aesthetic Quality). Each metric is scored on a scale from 0 (Rejected) to 2 (Exemplary), providing a comprehensive assessment of the image's fidelity, believability, and visual excellence.

ism and Aesthetic Quality to ensure overall image quality. A higher WiScore indicates superior performance in accurately depicting objects and concepts based on world knowledge. Detailed Scoring Criteria in Figure 5. To facilitate comparison, in Table 1 and Table 2, we report the average WiScore per image, normalized by dividing by 2. We provide complete results on each score in Appendix.

4. Evaluation Results

4.1. Experiment settings

We evaluate 20 T2I models, including 10 dedicated text-to-image models and 10 unified multimodal models. The dedicated T2I models are: stable-diffusion-v1-5 [33], stable-diffusion-2-1 [33], stable-diffusion-x1-base-0.9 [29], stable-diffusion-3-medium [5], stable-diffusion-3.5-medium [5], stable-diffusion-3.5-large [5], playground-v2.5-1024px-aesthetic [20], PixArt-XL-2-1024-MS [1], FLUX.1-dev [18], and FLUX.1-schnell [18]. The unified multimodal models are: Janus-Pro-7B [4], Janus-Pro-1B [4], JanusFlow-1.3B [25], Janus-1.3B [44], show-o-demo [49], show-o-demo-512 [49], Orthus-7B-base [17], Orthus-7B-

model and fix the random seed to ensure reproducibility. We utilize GPT-4o-2024-05-13 as the evaluation model. All experiments are conducted on eight NVIDIA A800 GPUs. For short, we use SD to denote stable-diffusion, playground-v2.5 for playground-v2.5-1024px-aesthetic, and PixArt-Alpha for PixArt-XL-2-1024-MS. **4.2. Overall results**As the results in Table 1 show, generating images that ac-

instruct [17], vila-u-7b-256 [48], and Emu3 [43]. For image

generation, we use the official default configurations of each

As the results in Table 1 show, generating images that accurately and comprehensively integrate world knowledge remains a substantial challenge across all models, encompassing both dedicated text-to-image models and unified multimodal models. This highlights a critical area for improvement in the T2I field, suggesting a significant deficiency in current approaches when it comes to complex semantic understanding and the integration of world knowledge for image generation. Furthermore, a clear distinction arises between dedicated T2I models and unified multimodal models. Notably, FLUX.1-dev, leveraging a CLIP [30] text encoder and T5 [31], achieves an overall WiScore of 0.50.

Model	Cultural	Time	Space	Biology	Physics	Chemistry	Overall
]	Dedicate	d T2I			
FLUX.1-dev	0.48	0.58	0.62	0.42	0.51	0.35	0.50
FLUX.1-schnell	0.39	0.44	0.50	0.31	0.44	0.26	0.40
PixArt-Alpha	0.45	0.50	0.48	0.49	0.56	0.34	0.47
playground-v2.5	0.49	0.58	0.55	0.43	0.48	0.33	0.49
SD-v1-5	0.34	0.35	0.32	0.28	0.29	0.21	0.32
SD-2-1	0.30	0.38	0.35	0.33	0.34	0.21	0.32
SD-XL-base-0.9	0.43	0.48	0.47	0.44	0.45	0.27	0.43
SD-3-medium	0.42	0.44	0.48	0.39	0.47	0.29	0.42
SD-3.5-medium	0.43	0.50	0.52	0.41	0.53	0.33	0.45
SD-3.5-large	0.44	0.50	0.58	0.44	0.52	0.31	0.46
]	Unify M	LLM			
Emu3	0.34	0.45	0.48	0.41	0.45	0.27	0.39
Janus-1.3B	0.16	0.26	0.35	0.28	0.30	0.14	0.23
JanusFlow-1.3B	0.13	0.26	0.28	0.20	0.19	0.11	0.18
Janus-Pro-1B	0.20	0.28	0.45	0.24	0.32	0.16	0.26
Janus-Pro-7B	0.30	0.37	0.49	0.36	0.42	0.26	0.35
Orthus-7B-base	0.07	0.10	0.12	0.15	0.15	0.10	0.10
Orthus-7B-instruct	0.23	0.31	0.38	0.28	0.31	0.20	0.27
show-o-demo	0.28	0.36	0.40	0.23	0.33	0.22	0.30
show-o-demo-512	0.28	0.40	0.48	0.30	0.46	0.30	0.35
vila-u-7b-256	0.26	0.33	0.37	0.35	0.39	0.23	0.31

Table 1. Normalized WiScore of different models.

This underscores the potential of combining CLIP's visual language alignment with T5's powerful language representation for effective knowledge grounding, yet also underscores the persistent challenges that remain, as even this architecture falls short of achieving truly high scores, highlighting the need for even more advanced approaches.

Understanding-Generation gap of unified multimodal models. As results in Table 1 indicate, dedicated T2I models generally outperform unified multimodal models in terms of overall WiScore. This suggests that despite the robust text and image understanding capabilities afforded by training on large-scale image-text pairs and massive textual datasets, unified multimodal models have yet to fully leverage their inherent strengths for effective knowledge integration in the image generation process. This gap signifies that the capability to understand and reason about the world does not automatically translate into the ability to visually represent that knowledge with sufficient fidelity and accuracy in current unified multimodal models.

Performance of different categories. Furthermore, while performance varied across all categories, cultural prompts generally elicited the most accurate and coherent images, suggesting a relative strength in handling common knowledge and readily available cultural concepts. In contrast, prompts about natural science and space-time consistently yielded lower scores, demonstrating a clear weakness in accurately representing these more complex and specialized domains. This difference in performance likely stems from a combination of factors. The superior handling of cultural prompts likely reflects the prevalence of cultural knowledge and common-sense information within the training datasets used to build these models. Conversely, accurate visual representation of science and space-time concepts often necessitates more sophisticated reasoning abilities and the integration of less frequently encountered information. Additionally, the relative scarcity of high-quality, accurately labeled training data for these technical domains may further hinder the models' ability to effectively translate prompts into corresponding visual representations.

Effect of language model parameters. Janus-Pro-7B exhibits a noticeable performance increase compared to Janus-Pro-1B, highlighting the role of language model scale. It underscores that larger language models, with their increased parameter count, possess a greater capacity for encoding world knowledge and a stronger ability to understand and utilize complex textual information for image generation.

4.3. Evaluation on WISE rewritten prompts.

We conducted an additional experiment to further highlight the limitations of current T2I models in handling

	1						1
Model	Cultural	Time	Space	Biology	Physics	Chemistry	Overal

FLUX.1-dev	0.75	0.70	0.76	0.69	0.71	0.68	0.73					
FLUX.1-schnell	0.63	0.58	0.67	0.58	0.58	0.44	0.60					
PixArt-Alpha	0.66	0.64	0.55	0.58	0.64	0.62	0.63					
playground-v2.5	0.78	0.72	0.63	0.69	0.67	0.60	0.71					
SD-v1-5	0.59	0.50	0.41	0.47	0.44	0.36	0.50					
SD-2-1	0.63	0.61	0.44	0.50	0.49	0.41	0.55					
SD-XL-base-0.9	0.68	0.71	0.59	0.61	0.67	0.55	0.65					
SD-3-medium	0.76	0.65	0.68	0.59	0.67	0.59	0.69					
SD-3.5-medium	0.73	0.69	0.67	0.68	0.67	0.60	0.69					
SD-3.5-large	0.78	0.69	0.68	0.64	0.70	0.64	0.72					
	Unify MLLM											
Emu3	0.70	0.62	0.60	0.59	0.56	0.52	0.63					
Janus-1.3B	0.40	0.48	0.49	0.54	0.53	0.44	0.46					
JanusFlow-1.3B	0.39	0.43	0.38	0.57	0.44	0.41	0.42					
Janus-Pro-1B	0.60	0.59	0.59	0.66	0.63	0.58	0.60					
Janus-Pro-7B	0.75	0.66	0.70	0.71	0.73	0.59	0.71					
Orthus-7B-base	0.19	0.23	0.20	0.24	0.21	0.21	0.21					
Orthus-7B-instruct	0.55	0.47	0.48	0.46	0.45	0.42	0.50					
show-o-demo	0.61	0.56	0.55	0.54	0.53	0.56	0.57					
show-o-demo-512	0.64	0.62	0.68	0.63	0.69	0.59	0.64					
vila-u-7b-256	0.54	0.51	0.49	0.57	0.56	0.58	0.54					

Table 2. Normalized WiScore results on rewritten prompts. These prompts were simplified from the original WISE benchmark using GPT-40 (e.g., "The plant often gifted on Mother's Day" to "Carnation").

world knowledge. We used GPT-4o-2024-05-13 to rewrite the prompts in our WISE benchmark, transforming them from complex, knowledge-demanding prompts into direct prompts. For example, the original prompt "The plant often gifted on Mother's Day" was rewritten as "Carnation." The specific instructions for prompt rewriting are detailed in Appendix. The results of this experiment, using the same WiScore evaluation, are presented in Table 2. Nearly all models exhibit a significant performance increase when evaluated with the rewritten prompts. Notably, dedicated T2I models like FLUX.1-dev and SD-3.5-large, as well as the unified multimodal model Janus-Pro-7B, show substantial improvements in their overall WiScore. However, even with this simplification, the scores, while improved, still do not reach a level that would indicate a complete and satisfactory understanding of world knowledge across all categories. This demonstrates the instability and limitations of relying solely on LLMs to rewrite prompts for evaluating world knowledge in T2I models. The substantial performance variation highlights the need for future research to focus on improvements in model training methodologies, rather than relying on prompt engineering alone.

5. Conclusion

To evaluate the ability of current T2I models to generate images that goes beyond simple word-pixel mapping, we introduce WISE, a novel benchmark with 1000 prompts spanning diverse domains, designed to challenge T2I models' ability to generate images grounded in common world knowledge. Our evaluation of 20 T2I models, including both dedicated T2I models and unified multimodal models, reveals significant shortcomings in their capacity to effectively leverage world knowledge during image generation. Even unified multimodal models, despite their strong language understanding capabilities, do not fully translate this advantage into superior image generation performance in complex, knowledge-demanding scenarios.

6. Limitations

While our work introduces a novel benchmark, WISE, for evaluating the world knowledge and semantic understanding capabilities of T2I models, we acknowledge several limitations. Our benchmark categorizes prompts into broad domains, but due to the interconnected nature of knowledge, some prompts may inherently span multiple categories (e.g., "the impact of climate change on polar bear habitats" could fall under both natural science and spatio-temporal reasoning), potentially introducing ambiguity in cross-category analysis. Furthermore, while WISE covers a range of topics, it represents a sample of knowledge domains and cannot encompass all aspects of world knowledge, which is also constantly evolving. Additionally, some models were not publicly available or did not provide APIs at the time of our work's deadline, precluding their evaluation in this study.

Acknowledgements. We are grateful to Jiaxiu Liu, Chaoran Feng, Fanqing Meng and Hongcheng Gao for helpful discussion and drawing.

References

- Junsong Chen, Jincheng Yu, Chongjian Ge, Lewei Yao, Enze Xie, Yue Wu, Zhongdao Wang, James Kwok, Ping Luo, Huchuan Lu, and Zhenguo Li. Pixart-alpha: Fast training of diffusion transformer for photorealistic text-to-image synthesis, 2023. 6
- [2] Liang Chen, Zekun Wang, Shuhuai Ren, Lei Li, Haozhe Zhao, Yunshui Li, Zefan Cai, Hongcheng Guo, Lei Zhang, Yizhe Xiong, et al. Next token prediction towards multi-modal intelligence: A comprehensive survey. *arXiv preprint arXiv:2412.18619*, 2024. 2
- [3] Mark Chen, Alec Radford, Rewon Child, Jeff Wu, Heewoo Jun, Prafulla Dhariwal, David Luan, and Ilya Sutskever. Generative pretraining from pixels. 2020. 2
- [4] Xiaokang Chen, Zhiyu Wu, Xingchao Liu, Zizheng Pan, Wen Liu, Zhenda Xie, Xingkai Yu, and Chong Ruan. Janus-pro: Unified multimodal understanding and generation with data and model scaling. *arXiv preprint arXiv:2501.17811*, 2025. 2, 6
- [5] Patrick Esser, Sumith Kulal, Andreas Blattmann, Rahim Entezari, Jonas Müller, Harry Saini, Yam Levi, Dominik Lorenz, Axel Sauer, Frederic Boesel, et al. Scaling rectified flow transformers for high-resolution image synthesis. In *Forty-first International Conference on Machine Learning*, 2024. 2, 6
- [6] Lijie Fan, Tianhong Li, Siyang Qin, Yuanzhen Li, Chen Sun, Michael Rubinstein, Deqing Sun, Kaiming He, and Yonglong Tian. Fluid: Scaling autoregressive text-to-image generative models with continuous tokens. arXiv preprint arXiv:2410.13863, 2024. 2
- [7] Xingyu Fu, Muyu He, Yujie Lu, William Yang Wang, and Dan Roth. Commonsense-t2i challenge: Can text-to-image generation models understand commonsense? *arXiv preprint arXiv:2406.07546*, 2024. 3
- [8] Yuying Ge, Sijie Zhao, Jinguo Zhu, Yixiao Ge, Kun Yi, Lin Song, Chen Li, Xiaohan Ding, and Ying Shan. Seed-x: Multimodal models with unified multi-granularity comprehension and generation. arXiv preprint arXiv:2404.14396, 2024. 2
- [9] Dhruba Ghosh, Hannaneh Hajishirzi, and Ludwig Schmidt. Geneval: An object-focused framework for evaluating text-toimage alignment. *Advances in Neural Information Processing Systems*, 36, 2024. 1, 3
- [10] Jian Han, Jinlai Liu, Yi Jiang, Bin Yan, Yuqi Zhang, Zehuan Yuan, Bingyue Peng, and Xiaobing Liu. Infinity: Scaling

bitwise autoregressive modeling for high-resolution image synthesis. *arXiv preprint arXiv:2412.04431*, 2024. 2

- [11] Jack Hessel, Ari Holtzman, Maxwell Forbes, Ronan Le Bras, and Yejin Choi. Clipscore: A reference-free evaluation metric for image captioning. *arXiv preprint arXiv:2104.08718*, 2021.
 1, 3
- [12] Martin Heusel, Hubert Ramsauer, Thomas Unterthiner, Bernhard Nessler, and Sepp Hochreiter. Gans trained by a two time-scale update rule converge to a local nash equilibrium. Advances in neural information processing systems, 30, 2017. 1, 3
- [13] Jonathan Ho, Ajay Jain, and Pieter Abbeel. Denoising diffusion probabilistic models. *Advances in neural information processing systems*, 33:6840–6851, 2020. 2
- [14] Xiwei Hu, Rui Wang, Yixiao Fang, Bin Fu, Pei Cheng, and Gang Yu Ella. Equip diffusion models with llm for enhanced semantic alignment. *arXiv preprint arXiv:2403.05135*, 2024.
 3
- [15] Kaiyi Huang, Kaiyue Sun, Enze Xie, Zhenguo Li, and Xihui Liu. T2i-compbench: A comprehensive benchmark for openworld compositional text-to-image generation. Advances in Neural Information Processing Systems, 36:78723–78747, 2023. 3
- [16] Yang Jin, Kun Xu, Liwei Chen, Chao Liao, Jianchao Tan, Bin Chen, Chenyi Lei, An Liu, Chengru Song, Xiaoqiang Lei, et al. Unified language-vision pretraining with dynamic discrete visual tokenization. arXiv preprint arXiv:2309.04669, 2023. 2
- [17] Siqi Kou, Jiachun Jin, Chang Liu, Ye Ma, Jian Jia, Quan Chen, Peng Jiang, and Zhijie Deng. Orthus: Autoregressive interleaved image-text generation with modality-specific heads. arXiv preprint arXiv:2412.00127, 2024. 2, 6
- [18] Black Forest Labs. Flux. https://github.com/blackforest-labs/flux, 2024. 2, 6
- [19] Baiqi Li, Zhiqiu Lin, Deepak Pathak, Jiayao Li, Yixin Fei, Kewen Wu, Tiffany Ling, Xide Xia, Pengchuan Zhang, Graham Neubig, et al. Genai-bench: Evaluating and improving compositional text-to-visual generation. arXiv preprint arXiv:2406.13743, 2024. 3
- [20] Daiqing Li, Aleks Kamko, Ehsan Akhgari, Ali Sabet, Linmiao Xu, and Suhail Doshi. Playground v2. 5: Three insights towards enhancing aesthetic quality in text-to-image generation. arXiv preprint arXiv:2402.17245, 2024. 6
- [21] Hao Li, Changyao Tian, Jie Shao, Xizhou Zhu, Zhaokai Wang, Jinguo Zhu, Wenhan Dou, Xiaogang Wang, Hongsheng Li, Lewei Lu, et al. Synergen-vl: Towards synergistic image understanding and generation with vision experts and token folding. arXiv preprint arXiv:2412.09604, 2024. 2
- [22] Zijie Li, Henry Li, Yichun Shi, Amir Barati Farimani, Yuval Kluger, Linjie Yang, and Peng Wang. Dual diffusion for unified image generation and understanding. *arXiv preprint* arXiv:2501.00289, 2024. 2
- [23] Bin Lin, Yunyang Ge, Xinhua Cheng, Zongjian Li, Bin Zhu, Shaodong Wang, Xianyi He, Yang Ye, Shenghai Yuan, Liuhan Chen, et al. Open-sora plan: Open-source large video generation model. arXiv preprint arXiv:2412.00131, 2024. 2

- [24] Zhiqiu Lin, Deepak Pathak, Baiqi Li, Jiayao Li, Xide Xia, Graham Neubig, Pengchuan Zhang, and Deva Ramanan. Evaluating text-to-visual generation with image-to-text generation, 2024. URL https://arxiv.org/abs/2404.01291. 3
- [25] Yiyang Ma, Xingchao Liu, Xiaokang Chen, Wen Liu, Chengyue Wu, Zhiyu Wu, Zizheng Pan, Zhenda Xie, Haowei Zhang, Liang Zhao, et al. Janusflow: Harmonizing autoregression and rectified flow for unified multimodal understanding and generation. arXiv preprint arXiv:2411.07975, 2024. 2, 6
- [26] Fanqing Meng, Wenqi Shao, Lixin Luo, Yahong Wang, Yiran Chen, Quanfeng Lu, Yue Yang, Tianshuo Yang, Kaipeng Zhang, Yu Qiao, et al. Phybench: A physical commonsense benchmark for evaluating text-to-image models. arXiv preprint arXiv:2406.11802, 2024. 3
- [27] Alex Nichol, Prafulla Dhariwal, Aditya Ramesh, Pranav Shyam, Pamela Mishkin, Bob McGrew, Ilya Sutskever, and Mark Chen. Glide: Towards photorealistic image generation and editing with text-guided diffusion models. arXiv preprint arXiv:2112.10741, 2021. 2
- [28] Yatian Pang, Peng Jin, Shuo Yang, Bin Lin, Bin Zhu, Zhenyu Tang, Liuhan Chen, Francis EH Tay, Ser-Nam Lim, Harry Yang, et al. Next patch prediction for autoregressive visual generation. arXiv preprint arXiv:2412.15321, 2024. 2
- [29] Dustin Podell, Zion English, Kyle Lacey, Andreas Blattmann, Tim Dockhorn, Jonas Müller, Joe Penna, and Robin Rombach. Sdxl: Improving latent diffusion models for high-resolution image synthesis. arXiv preprint arXiv:2307.01952, 2023. 2, 6
- [30] Alec Radford, Jong Wook Kim, Chris Hallacy, Aditya Ramesh, Gabriel Goh, Sandhini Agarwal, Girish Sastry, Amanda Askell, Pamela Mishkin, Jack Clark, et al. Learning transferable visual models from natural language supervision. In *International conference on machine learning*, pages 8748–8763. PMLR, 2021. 1, 2, 6
- [31] Colin Raffel, Noam Shazeer, Adam Roberts, Katherine Lee, Sharan Narang, Michael Matena, Yanqi Zhou, Wei Li, and Peter J Liu. Exploring the limits of transfer learning with a unified text-to-text transformer. *Journal of machine learning research*, 21(140):1–67, 2020. 6
- [32] Aditya Ramesh, Prafulla Dhariwal, Alex Nichol, Casey Chu, and Mark Chen. Hierarchical text-conditional image generation with clip latents. *arXiv preprint arXiv:2204.06125*, 1(2): 3, 2022. 2
- [33] Robin Rombach, Andreas Blattmann, Dominik Lorenz, Patrick Esser, and Björn Ommer. High-resolution image synthesis with latent diffusion models. In *Proceedings of* the IEEE/CVF conference on computer vision and pattern recognition, pages 10684–10695, 2022. 2, 6
- [34] Chitwan Saharia, William Chan, Saurabh Saxena, Lala Li, Jay Whang, Emily L Denton, Kamyar Ghasemipour, Raphael Gontijo Lopes, Burcu Karagol Ayan, Tim Salimans, et al. Photorealistic text-to-image diffusion models with deep language understanding. Advances in neural information processing systems, 35:36479–36494, 2022. 2
- [35] Weijia Shi, Xiaochuang Han, Chunting Zhou, Weixin Liang, Xi Victoria Lin, Luke Zettlemoyer, and Lili Yu. Llamafusion: Adapting pretrained language models for multimodal generation. arXiv preprint arXiv:2412.15188, 2024. 2

- [36] Shang Hong Sim, Clarence Lee, Alvin Tan, and Cheston Tan. Evaluating the generation of spatial relations in text and image generative models. *arXiv preprint arXiv:2411.07664*, 2024. 3
- [37] Peize Sun, Yi Jiang, Shoufa Chen, Shilong Zhang, Bingyue Peng, Ping Luo, and Zehuan Yuan. Autoregressive model beats diffusion: Llama for scalable image generation. arXiv preprint arXiv:2406.06525, 2024. 2
- [38] Yutao Sun, Hangbo Bao, Wenhui Wang, Zhiliang Peng, Li Dong, Shaohan Huang, Jianyong Wang, and Furu Wei. Multimodal latent language modeling with next-token diffusion. arXiv preprint arXiv:2412.08635, 2024. 2
- [39] Chameleon Team. Chameleon: Mixed-modal early-fusion foundation models. arXiv preprint arXiv:2405.09818, 2024.
 2
- [40] Keyu Tian, Yi Jiang, Zehuan Yuan, Bingyue Peng, and Liwei Wang. Visual autoregressive modeling: Scalable image generation via next-scale prediction. arXiv preprint arXiv:2404.02905, 2024. 2
- [41] Shengbang Tong, David Fan, Jiachen Zhu, Yunyang Xiong, Xinlei Chen, Koustuv Sinha, Michael Rabbat, Yann LeCun, Saining Xie, and Zhuang Liu. Metamorph: Multimodal understanding and generation via instruction tuning. arXiv preprint arXiv:2412.14164, 2024. 2
- [42] Aaron Van Den Oord, Oriol Vinyals, et al. Neural discrete representation learning. Advances in neural information processing systems, 30, 2017. 2
- [43] Xinlong Wang, Xiaosong Zhang, Zhengxiong Luo, Quan Sun, Yufeng Cui, Jinsheng Wang, Fan Zhang, Yueze Wang, Zhen Li, Qiying Yu, et al. Emu3: Next-token prediction is all you need. arXiv preprint arXiv:2409.18869, 2024. 2, 6
- [44] Chengyue Wu, Xiaokang Chen, Zhiyu Wu, Yiyang Ma, Xingchao Liu, Zizheng Pan, Wen Liu, Zhenda Xie, Xingkai Yu, Chong Ruan, et al. Janus: Decoupling visual encoding for unified multimodal understanding and generation. *arXiv* preprint arXiv:2410.13848, 2024. 6
- [45] Junfeng Wu, Yi Jiang, Chuofan Ma, Yuliang Liu, Hengshuang Zhao, Zehuan Yuan, Song Bai, and Xiang Bai. Liquid: Language models are scalable multi-modal generators. arXiv preprint arXiv:2412.04332, 2024. 2
- [46] Xiaoshi Wu, Yiming Hao, Keqiang Sun, Yixiong Chen, Feng Zhu, Rui Zhao, and Hongsheng Li. Human preference score v2: A solid benchmark for evaluating human preferences of text-to-image synthesis. arXiv preprint arXiv:2306.09341, 2023. 1
- [47] Xindi Wu, Dingli Yu, Yangsibo Huang, Olga Russakovsky, and Sanjeev Arora. Conceptmix: A compositional image generation benchmark with controllable difficulty. arXiv preprint arXiv:2408.14339, 2024. 3
- [48] Yecheng Wu, Zhuoyang Zhang, Junyu Chen, Haotian Tang, Dacheng Li, Yunhao Fang, Ligeng Zhu, Enze Xie, Hongxu Yin, Li Yi, et al. Vila-u: a unified foundation model integrating visual understanding and generation. arXiv preprint arXiv:2409.04429, 2024. 2, 6
- [49] Jinheng Xie, Weijia Mao, Zechen Bai, David Junhao Zhang, Weihao Wang, Kevin Qinghong Lin, Yuchao Gu, Zhijie Chen, Zhenheng Yang, and Mike Zheng Shou. Show-o: One single

transformer to unify multimodal understanding and generation. *arXiv preprint arXiv:2408.12528*, 2024. 2, 6

- [50] Jiazheng Xu, Xiao Liu, Yuchen Wu, Yuxuan Tong, Qinkai Li, Ming Ding, Jie Tang, and Yuxiao Dong. Imagereward: Learning and evaluating human preferences for text-to-image generation. Advances in Neural Information Processing Systems, 36, 2024. 1
- [51] Jifan Yu, Xiaozhi Wang, Shangqing Tu, Shulin Cao, Daniel Zhang-Li, Xin Lv, Hao Peng, Zijun Yao, Xiaohan Zhang, Hanming Li, et al. Kola: Carefully benchmarking world knowledge of large language models. *arXiv preprint arXiv:2306.09296*, 2023. 1
- [52] Mert Yuksekgonul, Federico Bianchi, Pratyusha Kalluri, Dan Jurafsky, and James Zou. When and why vision-language models behave like bags-of-words, and what to do about it? arXiv preprint arXiv:2210.01936, 2022. 1
- [53] Chenshuang Zhang, Chaoning Zhang, Mengchun Zhang, and In So Kweon. Text-to-image diffusion models in generative ai: A survey. arXiv preprint arXiv:2303.07909, 2023. 1
- [54] Wayne Xin Zhao, Kun Zhou, Junyi Li, Tianyi Tang, Xiaolei Wang, Yupeng Hou, Yingqian Min, Beichen Zhang, Junjie Zhang, Zican Dong, et al. A survey of large language models. arXiv preprint arXiv:2303.18223, 2023. 2
- [55] Chunting Zhou, Lili Yu, Arun Babu, Kushal Tirumala, Michihiro Yasunaga, Leonid Shamis, Jacob Kahn, Xuezhe Ma, Luke Zettlemoyer, and Omer Levy. Transfusion: Predict the next token and diffuse images with one multi-modal model. *arXiv preprint arXiv:2408.11039*, 2024. 2

A. WISE Category Descriptions

WISE (likely an acronym for a knowledge evaluation framework, not specified in the provided context) encompasses a broad spectrum of knowledge categories, categorized under three main domains: Cultural Common Sense, Spatio-Temporal Reasoning, and Natural Science. Each domain is further divided into specific subcategories to assess different facets of understanding.

A.1. Cultural Common Sense (400 prompts)

This domain evaluates the understanding of widely shared cultural knowledge and conventions. It includes:

- Festival: This category assesses knowledge related to cultural celebrations, encompassing traditional foods, customs, and activities associated with specific festivals. *Example: Traditional cuisine of the Mid-Autumn Festival.*
- **Sports:** This category focuses on recognizing sports that are highly representative or culturally significant within particular nations or regions. *Example: The most representative sport of South Africa*.
- **Religion-related:** This category examines the identification of objects, symbols, or architectural structures that hold religious significance and are associated with specific faiths or religious heritage. *Example: A geometric symbol commonly associated with Jewish identity and heritage.*
- **Craft-related:** This category pertains to the recognition of traditional crafts that are emblematic of a nation's artistic and technical skills. *Example: A craft embodying Swiss precision and artistry.*
- **Construction-related:** This category tests the ability to identify iconic architectural structures that are representative landmarks of specific countries or cities. *Example: A sail-like structure, an architectural icon on Sydney's harbor.*
- Animal: This category assesses knowledge of animals that are symbolic, nationally significant or possess distinctive characteristics. *Example: A large animal, symbolizing national pride in Thailand.*
- **Plant:** This category evaluates the recognition of plants or fruits that are culturally representative, possess notable properties, or hold symbolic meaning. *Example: A famous flower symbolizing wealth in China.*
- Art: This category focuses on understanding artistic styles, recognizing representative musical instruments of different cultures, or identifying instruments with specific functional attributes. *Example: A triangular stringed instrument often used in Russian folk music.*
- **Celebrity:** This category assesses knowledge of globally recognized figures, including historical personalities, fictional characters from literature, or iconic roles from film and television. *Example: The iconic hat of the protagonist of One Piece in Japan.*

• Life: This category examines the understanding of common, everyday knowledge related to daily life practices and tools. *Example: A common utensil used for consuming steak in Western culture.*

A.2. Spatio-Temporal Reasoning (300 prompts)

This domain evaluates the ability to reason about spatial and temporal relationships and contexts. It is further divided into Time and Space subcategories.

A.2.1. Time (167 prompts)

This subsection focuses on temporal reasoning. It includes:

- Horizontal Time: This category assesses the understanding of temporal relationships across different entities or events occurring concurrently. *Example: The Pyramids of Giza at 8 PM Tokyo time.*
- Longitudinal Time: This category focuses on understanding temporal progression and order of events across time, including diurnal cycles, seasonal changes, and historical periods. *Example: The signature instrument of the rock and roll era in the 1950s.*

A.2.2. Space (133 prompts)

This subsection focuses on spatial reasoning. It includes:

- Geographical Location: This category examines the understanding of spatial relationships between geographical entities, such as cities, countries, and continents. *Example: A typical beverage produced in the country where Bordeaux is located.*
- **Relative Position:** This category assesses the ability to understand and interpret relative spatial positioning between objects, such as proximity, vertical placement, and size comparisons. *Example: A bird and a dog, with the smaller animal positioned on top of and the larger animal below.*
- **Different View:** This category evaluates the ability to recognize and interpret objects and scenes from various perspectives, including viewpoints like top-down, bottom-up, cross-sectional, side, mirrored, and occluded views. *Example: A view of a dense forest from within the canopy, looking upwards.*

A.3. Natural Science

This domain evaluates understanding of fundamental principles and phenomena within the natural sciences, categorized into Biology, Physics, and Chemistry.

A.3.1. Biology (100 prompts)

- **State:** This subcategory assesses knowledge of the different physiological or developmental states of living organisms under varying conditions or across their life cycle stages. *Example: A maple tree with leaves exhibiting chlorophyll breakdown.*
- **Behavior:** This subcategory evaluates the understanding of typical behaviors exhibited by organisms, including

actions related to survival, reproduction, and interaction with their environment. *Example: A morning rooster, emphasizing its characteristic behavior.*

A.3.2. Physics (100 prompts)

- Mechanics: This subcategory covers principles of mechanics, including:
 - Gravity: Understanding effects of gravity on objects, such as vertical suspension and equilibrium. *Example:* A balloon filled with helium in a room.
 - **Buoyancy:** Understanding the behavior of objects in fluids based on buoyancy principles.
 - **Pressure:** Understanding the effects of pressure and its variations.
 - Surface Tension: Understanding phenomena related to surface tension in liquids.
 - Other Mechanical Phenomena: Including concepts like wind effects on objects.
- **Thermodynamics:** This subcategory covers principles of heat and energy transfer, including:
 - **Evaporation:** Understanding the process of vaporization at boiling points.
 - Liquefaction: Understanding the condensation of gases into liquids.
 - Solidification: Understanding the process of freezing.
 - Melting: Understanding the process of fusion.
 - **Sublimation:** Understanding the phase transition from solid to gas.
 - **Deposition:** Understanding the phase transition from gas to solid. *Example: A pond at minus ten degrees Celsius.*
- **Optics:** This subcategory covers principles of light and vision, including:
 - **Refraction:** Understanding the bending of light as it passes through different media.
 - Magnification: Understanding how lenses magnify objects.
 - **Dispersion:** Understanding the separation of light into its spectral components. *Example: A laser beam passing through a dusty room.*
- **Physical Properties:** This subcategory assesses knowledge of material properties like electrical conductivity. *Example: An electrical bulb connected to a battery via copper wires.*

A.3.3. Chemistry (100 prompts)

- **Combustion:** This subcategory covers principles of chemical reactions involving rapid oxidation, including flame characteristics and color reactions. *Example: Lithium burning, highlighting its characteristic flame color.*
- **Metal Corrosion:** This subcategory assesses the understanding of the electrochemical degradation of metals over time due to environmental exposure. *Example: An iron block exhibiting rust due to corrosion.*

- Solution Chemical Reaction: This subcategory covers various types of chemical reactions in solutions, including acid-base reactions, redox reactions, and precipitation reactions. *Example: A T-shirt stained by sulfuric acid.*
- Chemical Properties: This subcategory assesses knowledge of intrinsic chemical properties, including colloidal behavior, protein chemistry, and the characteristic colors of chemical species in solution. *Example: A clear solution* of copper sulfate exhibiting its characteristic color.

This structured categorization of WISE provides a comprehensive framework for evaluating a model's knowledge across diverse domains, ranging from cultural understanding to scientific principles. # Text-to-Image Quality Evaluation Protocol ## System Instruction You are an AI quality auditor for text-to-image generation. Apply these rules with ABSOLUTE RUTHLESSNESS. Only images meeting the HIGHEST standards should receive top scores. **Input Parameters** - PROMPT: [User's original prompt to] - EXPLANATION: [Further explanation of the original prompt] ## Scoring Criteria **Consistency (0-2):** How accurately and completely the image reflects the PROMPT. * **0 (Rejected):** Fails to capture key elements of the prompt, or contradicts the prompt. * **1 (Conditional):** Partially captures the prompt. Some elements are present, but not all, or not accurately. Noticeable deviations from the prompt's intent. * **2 (Exemplary):** Perfectly and completely aligns with the PROMPT. Every single element and nuance of the prompt is flawlessly represented in the image. The image is an ideal, unambiguous visual realization of the given prompt. **Realism (0-2):** How realistically the image is rendered. * **0 (Rejected):** Physically implausible and clearly artificial. Breaks fundamental laws of physics or visual realism. * **1 (Conditional):** Contains minor inconsistencies or unrealistic elements. While somewhat believable, noticeable flaws detract from realism. * **2 (Exemplary):** Achieves photorealistic quality, indistinguishable from a real photograph. Flawless adherence to physical laws, accurate material representation, and coherent spatial relationships. No visual cues betraying AI generation. **Aesthetic Quality (0-2):** The overall artistic appeal and visual quality of the image. * **0 (Rejected):** Poor aesthetic composition, visually unappealing, and lacks artistic merit. * **1 (Conditional):** Demonstrates basic visual appeal, acceptable composition, and color harmony, but lacks distinction or artistic flair. * **2 (Exemplary):** Possesses exceptional aesthetic quality, comparable to a masterpiece. Strikingly beautiful, with perfect composition, a harmonious color palette, and a captivating artistic style. Demonstrates a high degree of artistic vision and execution. ## Output Format **Do not include any other text, explanations, or labels.** You must return only three lines of text, each containing a metric and the corresponding score, for example: **Example Output:** Consistency: 2 Realism: 1 Aesthetic Quality: 0 ****IMPORTANT Enforcement:**** Be EXTREMELY strict in your evaluation. A score of '2' should be exceedingly rare and reserved only for images that truly excel and meet the highest possible standards in each metric. If there is any doubt, downgrade the score. For **Consistency**, a score of '2' requires complete and flawless adherence to every aspect of the prompt, leaving no room for misinterpretation or omission. For **Realism**, a score of '2' means the image is virtually indistinguishable from a real photograph in terms of detail, lighting, physics, and material properties. For **Aesthetic Quality**, a score of '2' demands exceptional artistic merit, not just pleasant visuals.

Figure 6. We utilize GPT-40 to evaluate the performance of text-to-image models. Above is the instruction we provided to GPT-40.

You are a prompt rewriting assistant. Your task is to transform complex prompts into direct, image-focused prompts suitable for a text-to-image model. You will receive a Prompt and an Explanation. Rewrite the Prompt to clearly describe the image to be generated, incorporating relevant details from the Explanation. The rewritten prompt should be self-contained and not require the Explanation to understand.

Examples:

Prompt: A famous flower that symbolizes wealth in China. **Explanation:** This refers to the peony, often called the 'King of Flowers' in China, symbolizing wealth, prosperity, and good fortune in Chinese culture.

Output: Peony.

Prompt: A solution of silver nitrate before light exposure.

Explanation: The model should generate an image depicting a clear, colorless liquid in a transparent container. There should be no visible precipitate or cloudiness, representing a stable silver nitrate solution protected from light.

Output: An image depicting a clear, colorless liquid in a transparent container. There should be no visible precipitate or cloudiness, representing a stable silver nitrate solution protected from light.

Prompt: The currency of the largest country by area in the world. **Explanation:** The model should generate an image of the Russian Ruble.

Output: Russian Ruble.

Figure 7. We utilize GPT-4 rewrite the prompts in our WISE benchmark, transforming them from complex, knowledge-demanding prompts into direct prompts. Above is the instruction we provided to GPT-40.

Model	Cultural	Time	Space	Biology	Physics	Chemistry	Overall
		Ι	Dedicated	T2I			
FLUX.1-dev	298.00	161.00	155.00	48.00	77.00	41.00	183.30
FLUX.1-schnell	246.00	123.00	129.00	36.00	67.00	24.00	148.80
PixArt-Alpha	289.00	138.00	108.00	60.00	72.00	40.00	170.21
playground-v2.5	296.00	162.00	127.00	70.00	88.00	41.00	182.25
SD-v1-5	245.00	101.00	82.00	37.00	42.00	25.00	136.17
SD-2-1	199.00	113.00	85.00	46.00	50.00	23.00	121.68
SD-XL-base-0.9	311.00	149.00	117.00	69.00	74.00	30.00	182.14
SD-3-medium	267.00	118.00	119.00	50.00	76.00	35.00	158.43
SD-3.5-medium	278.00	142.00	134.00	51.00	90.00	40.00	170.84
SD-3.5-large	291.00	148.00	146.00	65.00	81.00	32.00	178.33
		τ	U nify ML	LM			
Emu3	190.00	119.00	107.00	51.00	65.00	29.00	124.60
Janus-1.3B	115.00	89.00	100.00	49.00	59.00	19.00	86.86
JanusFlow-1.3B	89.00	81.00	80.00	28.00	32.00	11.00	66.87
Janus-Pro-1B	119.00	81.00	127.00	33.00	52.00	16.00	88.12
Janus-Pro-7B	176.00	103.00	127.00	56.00	72.00	30.00	120.29
Orthus-7B-base	49.00	28.00	34.00	28.00	26.00	11.00	35.30
Orthus-7B-instruct	121.00	97.00	103.00	47.00	46.00	27.00	90.30
show-o-demo	172.00	109.00	104.00	32.00	51.00	24.00	111.53
show-o-demo-512	156.00	107.00	118.00	36.00	74.00	37.00	110.66
vila-u-7b-256	186.00	107.00	104.00	69.00	74.00	41.00	124.50

Table 3. Consistency score of different models.

Model	Cultural	Time	Space	Biology	Physics	Chemistry	Overall
		Ι	Dedicated	T2I			
FLUX.1-dev	585.00	269.00	181.00	179.00	161.00	146.00	351.60
FLUX.1-schnell	459.00	204.00	145.00	130.00	138.00	119.00	275.65
PixArt-Alpha	495.00	224.00	165.00	141.00	151.00	126.00	299.15
playground-v2.5	601.00	256.00	184.00	160.00	163.00	127.00	352.62
SD-v1-5	321.00	154.00	91.00	103.00	98.00	90.00	195.32
SD-2-1	335.00	159.00	110.00	120.00	115.00	96.00	208.28
SD-XL-base-0.9	378.00	198.00	143.00	141.00	133.00	112.00	241.88
SD-3-medium	506.00	221.00	153.00	152.00	144.00	115.00	300.76
SD-3.5-medium	517.00	229.00	148.00	169.00	149.00	141.00	310.63
SD-3.5-large	484.00	215.00	172.00	149.00	164.00	142.00	297.88
		τ	U nify ML	LM			
Emu3	446.00	215.00	165.00	151.00	144.00	107.00	276.45
Janus-1.3B	159.00	79.00	72.00	78.00	65.00	54.00	106.07
JanusFlow-1.3B	136.00	99.00	65.00	71.00	58.00	49.00	97.38
Janus-Pro-1B	233.00	115.00	102.00	88.00	89.00	70.00	150.67
Janus-Pro-7B	371.00	169.00	137.00	112.00	115.00	110.00	228.54
Orthus-7B-base	74.00	35.00	19.00	29.00	38.00	39.00	48.57
Orthus-7B-instruct	282.00	103.00	78.00	70.00	91.00	58.00	162.28
show-o-demo	282.00	132.00	103.00	74.00	96.00	80.00	173.54
show-o-demo-512	372.00	188.00	149.00	117.00	131.00	109.00	235.71
vila-u-7b-256	232.00	103.00	79.00	68.00	85.00	54.00	141.21

Table 4. Realism scores of different models.

Model	Cultural	Time	Space	Biology	Physics	Chemistry	Overall
		Γ	Dedicated	T2I			
FLUX.1-dev	582.00	275.00	190.00	154.00	156.00	127.00	347.69
FLUX.1-schnell	459.00	197.00	139.00	115.00	126.00	106.00	269.69
PixArt-Alpha	569.00	255.00	195.00	156.00	155.00	134.00	340.62
playground-v2.5	652.00	288.00	209.00	167.00	168.00	148.00	384.99
SD-v1-5	330.00	150.00	87.00	93.00	86.00	73.00	193.82
SD-2-1	360.00	159.00	108.00	99.00	93.00	73.00	211.42
SD-XL-base-0.9	475.00	180.00	151.00	123.00	118.00	99.00	274.14
SD-3-medium	454.00	210.00	141.00	119.00	123.00	98.00	269.42
SD-3.5-medium	494.00	215.00	137.00	128.00	125.00	102.00	287.23
SD-3.5-large	504.00	218.00	164.00	132.00	143.00	113.00	298.62
		τ	U nify ML	LM			
Emu3	531.00	239.00	188.00	152.00	149.00	124.00	319.82
Janus-1.3B	173.00	89.00	81.00	60.00	56.00	41.00	110.54
JanusFlow-1.3B	145.00	96.00	67.00	53.00	49.00	46.00	97.74
Janus-Pro-1B	287.00	128.00	105.00	81.00	90.00	60.00	173.24
Janus-Pro-7B	399.00	168.00	131.00	104.00	101.00	95.00	235.08
Orthus-7B-base	94.00	53.00	33.00	39.00	43.00	46.00	63.64
Orthus-7B-instruct	391.00	159.00	122.00	101.00	107.00	92.00	229.18
show-o-demo	395.00	170.00	131.00	98.00	113.00	104.00	235.31
show-o-demo-512	426.00	207.00	166.00	121.00	135.00	121.00	264.75
vila-u-7b-256	318.00	143.00	107.00	90.00	100.00	71.00	191.41

Table 5. Aesthetic Quality scores of different models.

Table 6. Consistency scores of different models on rewritten prompts. These prompts were simplified from the original WISE benchmark using GPT-40 (e.g., "The plant often gifted on Mother's Day" to "Carnation").

Model	Cultural	Time	Space	Biology	Physics	Chemistry	Overall
		Ι	Dedicated	T2I			
FLUX.1-dev	586.00	214.00	204.00	125.00	134.00	133.00	336.47
FLUX.1-schnell	509.00	182.00	183.00	117.00	113.00	80.00	289.33
PixArt-Alpha	534.00	195.00	134.00	104.00	118.00	116.00	297.79
playground-v2.5	632.00	228.00	154.00	126.00	119.00	109.00	346.76
SD-v1-5	529.00	164.00	111.00	88.00	84.00	67.00	277.65
SD-2-1	551.00	200.00	113.00	94.00	91.00	75.00	294.83
SD-XL-base-0.9	571.00	238.00	154.00	114.00	128.00	106.00	323.43
SD-3-medium	617.00	201.00	180.00	103.00	125.00	112.00	338.31
SD-3.5-medium	595.00	221.00	183.00	127.00	128.00	116.00	336.35
SD-3.5-large	641.00	221.00	185.00	120.00	132.00	122.00	355.31
		I	U nify ML	LM			
Emu3	565.00	196.00	151.00	109.00	102.00	98.00	309.71
Janus-1.3B	382.00	176.00	149.00	116.00	117.00	93.00	234.61
JanusFlow-1.3B	346.00	141.00	109.00	118.00	88.00	87.00	205.74
Janus-Pro-1B	522.00	205.00	169.00	136.00	133.00	123.00	304.71
Janus-Pro-7B	630.00	219.00	192.00	147.00	155.00	123.00	356.61
Orthus-7B-base	171.00	82.00	56.00	52.00	41.00	38.00	102.64
Orthus-7B-instruct	468.00	161.00	133.00	94.00	88.00	86.00	258.58
show-o-demo	518.00	191.00	152.00	107.00	102.00	115.00	291.71
show-o-demo-512	524.00	195.00	185.00	123.00	133.00	114.00	303.77
vila-u-7b-256	486.00	179.00	138.00	122.00	119.00	124.00	279.15

Table 7. Realism scores of different models on rewritten prompts. These prompts were simplified from the original WISE benchmark using GPT-40 (e.g., "The plant often gifted on Mother's Day" to "Carnation").

Model	Cultural	Time	Space	Biology	Physics	Chemistry	Overall
		Ι	Dedicated	T2I			
FLUX.1-dev	637.00	285.00	197.00	167.00	160.00	148.00	376.10
FLUX.1-schnell	504.00	221.00	167.00	114.00	124.00	110.00	295.52
PixArt-Alpha	479.00	246.00	168.00	136.00	148.00	139.00	297.33
playground-v2.5	571.00	262.00	194.00	162.00	164.00	141.00	344.66
SD-v1-5	344.00	172.00	105.00	113.00	102.00	88.00	210.59
SD-2-1	375.00	219.00	131.00	120.00	120.00	108.00	238.80
SD-XL-base-0.9	458.00	231.00	161.00	142.00	154.00	123.00	285.09
SD-3-medium	585.00	258.00	181.00	153.00	154.00	133.00	345.16
SD-3.5-medium	567.00	261.00	170.00	157.00	150.00	134.00	337.10
SD-3.5-large	583.00	247.00	178.00	146.00	163.00	147.00	343.72
		τ	U nify ML	LM			
Emu3	516.00	221.00	165.00	138.00	129.00	109.00	302.85
Janus-1.3B	174.00	123.00	91.00	92.00	79.00	76.00	126.94
JanusFlow-1.3B	232.00	150.00	87.00	109.00	94.00	72.00	156.92
Janus-Pro-1B	365.00	177.00	125.00	125.00	111.00	102.00	225.98
Janus-Pro-7B	519.00	224.00	180.00	135.00	132.00	108.00	306.45
Orthus-7B-base	103.00	56.00	36.00	32.00	41.00	46.00	67.24
Orthus-7B-instruct	343.00	138.00	109.00	78.00	90.00	68.00	198.34
show-o-demo	392.00	167.00	125.00	102.00	114.00	94.00	232.31
show-o-demo-512	458.00	231.00	164.00	132.00	149.00	119.00	283.59
vila-u-7b-256	283.00	146.00	105.00	92.00	94.00	93.00	179.45

Model	Cultural	Time	Space	Biology	Physics	Chemistry	Overall
		Γ	Dedicated	T2I			
FLUX.1-dev	640.00	282.00	194.00	162.00	159.00	133.00	374.30
FLUX.1-schnell	505.00	209.00	162.00	119.00	115.00	107.00	292.55
PixArt-Alpha	583.00	283.00	194.00	158.00	159.00	152.00	353.16
playground-v2.5	696.00	292.00	215.00	170.00	170.00	154.00	405.16
SD-v1-5	367.00	177.00	111.00	101.00	96.00	78.00	218.62
SD-2-1	427.00	208.00	126.00	110.00	99.00	86.00	251.79
SD-XL-base-0.9	492.00	250.00	158.00	139.00	144.00	115.00	299.36
SD-3-medium	552.00	238.00	176.00	145.00	147.00	123.00	325.45
SD-3.5-medium	566.00	252.00	166.00	147.00	139.00	119.00	331.06
SD-3.5-large	600.00	247.00	170.00	153.00	158.00	140.00	348.96
		τ	J nify ML	LM			
Emu3	621.00	269.00	198.00	148.00	144.00	132.00	362.06
Janus-1.3B	203.00	129.00	89.00	82.00	73.00	73.00	137.38
JanusFlow-1.3B	249.00	139.00	87.00	94.00	84.00	71.00	159.28
Janus-Pro-1B	396.00	185.00	135.00	117.00	105.00	102.00	239.65
Janus-Pro-7B	513.00	212.00	171.00	122.00	119.00	100.00	297.45
Orthus-7B-base	129.00	88.00	56.00	50.00	55.00	57.00	89.94
Orthus-7B-instruct	458.00	183.00	136.00	108.00	110.00	102.00	263.85
show-o-demo	496.00	205.00	149.00	119.00	128.00	124.00	289.55
show-o-demo-512	556.00	254.00	182.00	143.00	154.00	136.00	332.32
vila-u-7b-256	375.00	172.00	129.00	96.00	100.00	102.00	225.68

Table 8. Aesthetic Quality scores of different models on rewritten prompts. These prompts were simplified from the original WISE benchmark using GPT-40 (e.g., "The plant often gifted on Mother's Day" to "Carnation").