New centrality measure: ksi-centrality

Mikhail Tuzhilin*

Abstract

We introduce new centrality measures called ksi-centrality and normalized ksi-centrality which defined the importance of vertex up to importance of its neighbors. First, we show that normalized ksi-centrality can be rewritten in terms of Laplacian matrix such that its expression will be similar to local clustering coefficient. After that we introduce average normalized ksi-coefficient and show that for random Erdos-Renyi graph it is almost the same as average clustering coefficient. Also, it shows similar behavior to clustering coefficient for Windmill and Wheel graphs. In the end, we show that distributions of ksi-centrality and normalized ksi-centrality differentiate networks based on real data from the artificial networks including small-world networks Watts-Strogatz and Barabasi-Albert. In addition we show the connection between normalized ksi-centrality and average normalized ksi-coefficient and algebraic connectivity of a graph.

Keywords: Centralities, small-world networks, average clustering coefficient, local and global characteristics of networks, Laplacian matrix

1 Introduction

One of the most important characteristics that differentiates the real world networks (obtained from real data) from random networks is average clustering coefficient. The networks which have big average clustering coefficient and small average shortest path is called small-world networks. Watts and Strogatz found in 1998 that most of the real networks have small-world property or small-world networks [1], but random networks (Erdos-Renyi graph) doesn't have. In 1999 Albert, Jeong and Barabási gave another characteristics which most of the real networks satisfy but random networks doesn't called scale-free property or power law distribution of degrees [2]. Watts and Strogatz and Barabási and Albert propose two models of how to construct small-world networks [1], [3]. In this article we found new centrality measure called ksi-centrality that normalized form have properties similar to clustering coefficient and its distribution differentiates real world networks from artificial networks including Watts-Strogatz model and Barabási-Albert model. We take as examples real networks: Social circles from Facebook [4] with 4039 nodes and 88234 edges, Collaboration network of Arxiv General Relativity [5] with 5242 nodes and 14496 edges, LastFM Asia Social Network [6] with 7624 nodes and 27806 edges and C.elegans connectome [7] with 279 nodes and 2290 edges and artificial networks: Watts-Strogatz, Barabási-Albert and two Erdos-Renyi graph with 4000 nodes.

2 Ksi-centrality and its properties

Let's give the basic denotations. Consider connected undirected graph G with n vertices. Denote by $A = A(G) = \{a_{ij}\}$ adjacency matrix of G and $L = L(G) = \{l_{ij}\}$ Laplacian matrix. Denote by $\mathcal{N}(i)$ a neighborhood of the vertex i (the vertices which are adjacent to i) and by d_i the degree of i. For

^{*}Affiliation: Moscow State University, Electronic address: mtu93@mail.ru;

any two disjoint subsets of vertices $H, K \subset V(G)$ denote the number of edges with one end in H and another in K by $E(H, K) = |(v, w) : v \in H, w \in K|$.

Let's introduce new centrality measure called ksi-centrality:

Definition 1. For each vertex i ksi-centrality ξ_i is the relation of total number of neighbors of i-th neighbors except between themselves divided by the total number of neighbors of i:

$$\xi_i = \xi(i) = \frac{\left| E(\mathcal{N}(i), V \setminus \mathcal{N}(i)) \right|}{|\mathcal{N}(i)|} = \frac{\left| E(\mathcal{N}(i), V \setminus \mathcal{N}(i)) \right|}{d_i}.$$

For quick computations, the value $\left| E(\mathcal{N}(i), V \setminus \mathcal{N}(i)) \right|$ can be found in terms of product of adjacency matrix by two columns of adjacency matrix.

Lemma 1.

$$E(\mathcal{N}(i), V \setminus \mathcal{N}(i)) = \sum_{j,k \in V(G)} a_{ij} a_{jk} \overline{a}_{ki},$$

where $\overline{a}_{ki} = 1 - a_{ki}$.

Proof. Let's fix i and note that

$$\sum_{j \in V(G)} a_{ij} a_{jk} = \begin{cases} d_i, & k = i, \\ 1, & i \sim j \sim k, \\ 0, & \text{otherwise,} \end{cases} \quad \text{and} \quad 1 - a_{ki} = \begin{cases} 1, & k = i, \\ 1, & k \not\sim i, \\ 0, & k \sim i. \end{cases}$$

Therefore,

$$\left| E(\mathcal{N}(i), V \setminus \mathcal{N}(i)) \right| = d_i + \left| k, j \in V(G) : i \sim j \sim k, k \not\sim i \right| = \sum_{j,k \in V(G)} a_{ij} a_{jk} \overline{a}_{ki}.$$

Corollary 1. Let's A be adjacency matrix of a graph for each vertex i

$$\xi_i = \frac{\left(A^2 \cdot \overline{A}\right)_{ii}}{\left(A^2\right)_{ii}},$$

where $\overline{A} = I - A$ for I — matrix of all ones.

Since $\frac{\left|E\left(\mathcal{N}(i),V\setminus\mathcal{N}(i)\right)\right|}{d_i}=\frac{d_i}{d_i}=1$, when vertices of $\mathcal{N}(i)\cup\{i\}$ have no adjacent vertices except themselves, let's define $\xi_i=1$ in the case, when $d_i=0$. Also note, that our vertex $i\in V\setminus\mathcal{N}(i)$, thus ksi-centrality ξ_i is always greater or equal 1. Since the maximum number of edges from the neighborhood $\mathcal{N}(i)$ to $V\setminus\mathcal{N}(i)$ can be larger than $\left|E\left(\mathcal{N}(i),V\setminus\mathcal{N}(i)\right)\right|$ let's give

Definition 2. For each vertex i normalized ksi-centrality $\hat{\xi}_i$ is defined by following

$$\hat{\xi}_i = \hat{\xi}(i) = \frac{\left| E(\mathcal{N}(i), V \setminus \mathcal{N}(i)) \right|}{\left| \mathcal{N}(i) \right| \cdot \left| V \setminus \mathcal{N}(i) \right|} = \frac{\left| E(\mathcal{N}(i), V \setminus \mathcal{N}(i)) \right|}{d_i(n - d_i)}.$$

It is easy to see that by this definition $\frac{1}{n-d_i} \leq \hat{\xi}_i \leq 1$. Since $\frac{\left| E\left(\mathcal{N}(i), V \setminus \mathcal{N}(i)\right) \right|}{d_i(n-d_i)} = \frac{d_i}{d_i(n-d_i)} = \frac{1}{n-d_i}$, when vertices of $\mathcal{N}(i) \cup \{i\}$ have no adjacent vertices except themselves, let's define $\hat{\xi}_i = \frac{1}{n}$ in the case, when $d_i = 0$.

Let's remind the definition of local clustering coefficient c_i :

$$c_{i} = c(v_{i}) = \frac{2|E(\mathcal{N}(i))|}{d_{i}(d_{i} - 1)} = \frac{\sum_{j,k \in V(G)} a_{ij}a_{jk}a_{ki}}{d_{i}(d_{i} - 1)}$$

This normalized version can be rewritten in the form similar to the local clustering coefficient but in the terms of Laplacian matrix:

Lemma 2.

$$\hat{\xi}_i = \frac{\sum_{j,k \in V(G)} l_{ij} l_{jk} l_{ki}}{d_i (n - d_i)} - \frac{d_i^2}{n - d_i}.$$

Proof. Let's rewrite the sum:

$$\begin{split} & \sum_{j,k \in V(G)} l_{ij} l_{jk} l_{ki} = d_i \sum_{k \in V(G)} l_{ik} l_{ki} - \sum_{j,k \in V(G), j \neq i} a_{ij} l_{jk} l_{ki} = d_i (d_i^2 + d_i) - d_i \sum_{j \in V(G), j \neq i} a_{ij} l_{ji} + \\ & + \sum_{j,k \neq \in V(G), j \neq i, k \neq i} a_{ij} l_{jk} a_{ki} = d_i^3 + d_i^2 - d_i^2 + \sum_{j \in V(G), j \neq i} a_{ij} d_j a_{ji} - \sum_{j,k \in V(G)} a_{ij} a_{jk} a_{ki} = d_i^3 + \sum_{j \in V(G): j \sim i} d_j - \\ & - \sum_{j,k \in V(G)} a_{ij} a_{jk} a_{ki} = d_i^3 + 2 \left| E(\mathcal{N}(i)) \right| + \left| E(\mathcal{N}(i), V \setminus \mathcal{N}(i)) \right| - 2 \left| E(\mathcal{N}(i)) \right| = d_i^3 + \left| E(\mathcal{N}(i), V \setminus \mathcal{N}(i)) \right|. \end{split}$$

By dividing to $d_i(n-d_i)$ the equality holds.

Let's define for the whole graph G in the similar way average normalized ksi-coefficient.

Definition 3. The average normalized ksi-coefficient

$$\hat{\Xi}(G) = \frac{1}{n} \sum_{i \in V(G)} \hat{\xi}_i.$$

It turns out that for the random graph (Erdos-Renyi graph (n, p)) the expected value of normalized ksi-centrality equals almost p and also the expected value of average normalized ksi-coefficient equals almost p the same as for the local clustering coefficient and the average clustering coefficient. To prove this let's first prove

Theorem 1. For any vertex $i \in V(G)$ in Erdos-Renyi graph G(n,p) the expected number of

$$\left| E(\mathcal{N}(i), V \setminus \mathcal{N}(i)) \right| = p(n-1)(1+p(1-p)(n-2)).$$

Proof. Let's denote the random variable $e = E(\mathcal{N}(i), V \setminus \mathcal{N}(i))$. First, let's note that $P(d_i = k) = C_{n-1}^k p^k (1-p)^{n-1-k}$. Since the maximum number of edges from $\mathcal{N}(i)$ to $V \setminus \mathcal{N}(i) \setminus \{i\}$ equal k(n-1-k), thus $P(e = t+k \mid d_i = k) = C_{k(n-1-k)}^t p^t (1-p)^{k(n-1-k)-t}$. Let's denote f(k) = k(n-1-k). Thus,

$$E(e) = \sum_{k=0}^{n-1} \sum_{t=0}^{k(n-1-k)} (t+k) P(e=t+k) = \sum_{k=0}^{n-1} \sum_{t=0}^{f(k)} (t+k) P(e=t+k \mid d_i = k) P(d_i = k) =$$

$$= \sum_{k=0}^{n-1} \sum_{t=0}^{f(k)} (t+k) C_{f(k)}^t p^t (1-p)^{f(k)-t} C_{n-1}^k p^k (1-p)^{n-1-k} =$$

$$= \sum_{k=0}^{n-1} C_{n-1}^k p^k (1-p)^{n-k-1} \sum_{t=0}^{f(k)} (t+k) C_{f(k)}^t (1-p)^{f(k)-t} p^t =$$

$$=\sum_{k=0}^{n-1}C_{n-1}^kp^k(1-p)^{n-k-1}\Big(k+\sum_{t=1}^{f(k)}t\,C_{f(k)}^t(1-p)^{f(k)-t}p^t\Big)$$
 Note that
$$\sum_{t=0}^{f(k)}C_{f(k)}^t(1-p)^{f(k)-t}p^t=(p+1-p)^{f(k)}=1. \text{ Also } n(x+y)^{n-1}=\Big((x+y)^n\Big)_x=\Big(\sum_{t=0}^nC_n^tx^ty^{n-t}\Big)_x=\sum_{t=1}^ntC_n^tx^{t-1}y^{n-t}, \text{ thus}$$

$$\sum_{k=0}^{n-1}C_{n-1}^kp^k(1-p)^{n-k-1}\Big(k+\sum_{t=1}^{f(k)}t\,C_{f(k)}^t(1-p)^{f(k)-t}p^t\Big)=\sum_{k=0}^{n-1}C_{n-1}^kp^k(1-p)^{n-1-k}\Big(k+pf(k)\Big)=$$

$$=p(n-1)+\sum_{k=0}^{n-1}C_{n-1}^kp^{k+1}(1-p)^{n-1-k}k(n-1-k)=$$

$$=p(n-1)+p^2(1-p)\sum_{k=1}^{n-2}C_{n-1}^kp^{k-1}(1-p)^{n-2-k}k(n-1-k)=p(n-1)+p^2(1-p)(n-1)(n-2),$$
 using the same procedure for $(n-1)(n-2)(x+y)^{n-3}=\Big((x+y)^{n-1}\Big)_{xy}=\sum_{t=1}^{n-2}t(n-1-t)C_{n-1}^tx^{t-1}y^{n-2-t}.$

Theorem 2. For any vertex $i \in V(G)$ in Erdos-Renyi graph G(n,p) the expected number of

$$\hat{\xi}_i = p\Big(1 - (1-p)^{n-1}\Big) + \frac{1-p^n}{n}, \qquad \hat{\Xi}(G) = p\Big(1 - (1-p)^{n-1}\Big) + \frac{1-p^n}{n}.$$

Proof. Let's do the same calculations as in the previous theorem, but for $\frac{\left|E\left(\mathcal{N}(i),V\setminus\mathcal{N}(i)\right)\right|}{d_i(n-d_i)}$. Note that, when k=0 we defined $\hat{\xi}_i=\frac{1}{n}$. Thus,

$$E(\hat{\xi}_{i}) = \frac{1}{n}P(e = 0 \mid d_{i} = 0) P(d_{i} = 0) + \sum_{k=1}^{n-1} \sum_{t=0}^{f(k)} \frac{t+k}{k(n-k)} P(e = t+k \mid d_{i} = k) P(d_{i} = k) =$$

$$= \frac{(1-p)^{n-1}}{n} + \sum_{k=1}^{n-1} C_{n-1}^{k} p^{k} (1-p)^{n-k-1} \sum_{t=0}^{f(k)} \frac{t+k}{k(n-k)} C_{f(k)}^{t} (1-p)^{f(k)-t} p^{t} =$$

$$= \frac{(1-p)^{n-1}}{n} + \sum_{k=1}^{n-1} C_{n-1}^{k} p^{k} (1-p)^{n-k-1} \frac{k+pf(k)}{k(n-k)} = \frac{(1-p)^{n-1}}{n} + \sum_{k=1}^{n-1} C_{n-1}^{k} p^{k} (1-p)^{n-1-k} \frac{1+p(n-1-k)}{n-k} =$$

$$= \frac{(1-p)^{n-1}}{n} + \sum_{k=1}^{n-1} C_{n-1}^{k} p^{k} (1-p)^{n-1-k} \frac{1+p(n-1-k)}{n-k} = \frac{(1-p)^{n-1}}{n} + p - p(1-p)^{n-1} +$$

$$+ \sum_{k=1}^{n-1} C_{n-1}^{k} p^{k} (1-p)^{n-k} \frac{1}{n-k} = p - p(1-p)^{n-1} + \sum_{k=0}^{n-1} \frac{(n-1)!}{(n-k)! \cdot k!} p^{k} (1-p)^{n-k} =$$

$$= p - p(1-p)^{n-1} + \frac{1}{n} \sum_{k=0}^{n-1} C_{n}^{k} p^{k} (1-p)^{n-k} = p - p(1-p)^{n-1} + \frac{1-p^{n}}{n}.$$

The same result for $\hat{\Xi}(G)$, since $\hat{\Xi}(G)$ is average of $\hat{\xi}_i$.

We see that, if the number of vertices in the Erdos-Renyi graph G(n,p) is big, then $\hat{\Xi}(G) \sim p$

like the average clustering coefficient $C_{WS}(G)$. For the sparse Erdos-Renyi graph G(n,p), $p=\frac{\lambda}{n}$ the average normalized ksi-coefficient

$$\hat{\Xi}(G) = \frac{\lambda}{n} \left(1 - \left(1 - \frac{\lambda}{n} \right)^{n-1} \right) + \frac{1 - \left(\frac{\lambda}{n} \right)^n}{n} = \frac{1 + \lambda \left(1 - e^{-\lambda} \right)}{n} + O\left(\frac{1}{n^2} \right),$$

Therefore, it is asymptotically behavior equivalent to the average clustering coefficient $C_{WS}(G)$ = $\frac{\lambda}{n}$. However, for real networks with large number of vertices or small-world networks it can tend to 0 too (in some cases) because of division by $\frac{1}{n-d_i}$. Thus, average ksi-coefficient defined in the same way might be more useful for networks with large number of vertices.

Definition 4. The average ksi-coefficient

$$\Xi(G) = \frac{1}{n} \sum_{i \in V(G)} \xi_i.$$

Theorem 3. For any vertex $i \in V(G)$ in Erdos-Renyi graph G(n,p) the expected number of

$$\xi_i = 1 + p(n-1)(1-p)\Big(1 - (1-p)^{n-2}\Big), \qquad \Xi(G) = 1 + p(n-1)(1-p)\Big(1 - (1-p)^{n-2}\Big).$$

Proof. Let's do the same calculations as in the previous theorem, but for $\frac{\left|E\left(\mathcal{N}(i),V\setminus\mathcal{N}(i)\right)\right|}{di}$. Note that, when k = 0 we defined $\xi_i = 1$. Thus,

$$E(\xi_i) = P(e = 0 \mid d_i = 0) P(d_i = 0) + \sum_{k=1}^{n-1} \sum_{t=0}^{f(k)} \frac{t+k}{k} P(e = t+k \mid d_i = k) P(d_i = k) =$$

$$= (1-p)^{n-1} + \sum_{k=1}^{n-1} C_{n-1}^k p^k (1-p)^{n-k-1} \frac{k+pf(k)}{k} = (1-p)^{n-1} + \sum_{k=1}^{n-1} C_{n-1}^k p^k (1-p)^{n-1-k} \left(1+p(n-1-k)\right) =$$

$$= 1 + p(1-p) \sum_{k=1}^{n-2} C_{n-1}^k p^k (1-p)^{n-2-k} (n-1-k) = 1 + p(1-p) \left(n-1-(1-p)^{n-2}(n-1)\right)$$

We see that, for Erdos-Renyi graph G(n,p) with big number of vertices average ksi-coefficient equals to $1+\langle k\rangle(1-p)$, where $\langle k\rangle$ is the average degree. For the sparse Erdos-Renyi $(p=\frac{\lambda}{n})$ graph

$$\Xi(G) = 1 + \frac{\lambda}{n}(n-1)\left(1 - \frac{\lambda}{n}\right)\left(1 - \left(1 - \frac{\lambda}{n}\right)^{n-2}\right) = 1 + \lambda\left(1 - e^{-\lambda}\right) + O\left(\frac{1}{n}\right).$$

Let's compare these coefficients for small-world networks.

1. Ring lattice. Consider the ring lattice or Watts-Strogatz network with n vertices, p=0 and 2k < n connections of each vertex. In this case for each vertex i

$$\left| E(\mathcal{N}(i), V \setminus \mathcal{N}(i)) \right| = 2k + 2\sum_{t=1}^{k} t = 2k + 2k(k+1) = k(k+3).$$

Therefore, for each vertex i

$$\hat{\xi}_i = \frac{k+3}{2(n-2k)}, \qquad \xi_i = \frac{k+3}{2},$$

and

$$\hat{\Xi}(G) = \frac{k+3}{2(n-2k)}, \qquad \Xi(G) = \frac{k+3}{2}.$$

Thus for the ring lattice $\hat{\Xi}(G) \to 0$ for $n \to \infty$ and $\Xi(G)$ will be constant.

2. Watts-Strogatz network. Let's see how they are changing for different parameters of the Watts-Strogatz network with n vertices, p and 2k < n. Let's denote the value of ksi-centrality and normalized ksi-centrality for ring lattice (p = 0) by ξ_0 and $\hat{\xi}_0$ respectively (it is the same for all vertices).

In the figure 1 we see that despite the fact that $\hat{\xi}_i \to 0$ with $n \to \infty$ the spread of relative value of $\frac{\hat{\xi}_i}{\hat{\xi}_0}$ is almost the same as of $\frac{\xi_i}{\xi_0}$ and also distributions of them are similar. In the figure 2 we see the similar picture for relative ksi-coefficient and normalized ksi-coefficient (they are almost the same despite the fact that $\hat{\Xi}_i \to 0$ with $n \to \infty$).

Since the normalized ksi-coefficient tends to 0 with increasing n it is better to use ksi-coefficient for big networks. In the figure 3 we see that the distribution of relative ksi-coefficient up to probability of rewiring p is almost the same for different number of vertices n = 200, 500, 1000, 2000.

3. Barabasi-Albert network. We compare them for Barabasi-Albert network with n vertices and k edges that are preferentially attached. In figure 4 we see that for Barabasi-Albert network distributions of $\hat{\xi}_i$ and ξ_i are not so similar. However, they are similar for different number of vertices of the network n=200,500 respectively up to the same relation of preferentially attached edges to n.

In the figure 5 we calculated normalized ksi-coefficient and ksi-coefficient for 8 groups with different parameters $k = \frac{n}{30}, \frac{5n}{30}, \frac{9n}{30}, \dots, \frac{29n}{30}$ (which depend of n). In each group we changed the number of vertices n = 200, 500, 750, 1000, 1500, 2000. It turns out that normalized ksi-coefficient almost didn't change for the different number of vertices and ksi-coefficient increased with the increase of n.

4. Another real-data networks. We compare the distributions of normalized ksi-centrality and ksi-centrality for different networks: Social circles from Facebook [4] (https://snap.stanford.edu/data/ego-Facebook.html), Collaboration network of Arxiv General Relativity [5] (https://snap.stanford.edu/data/ca-GrQc.html), LastFM Asia Social Network [6] (https://snap.stanford.edu/data/feather-lastfmsocial.html), C.elegans connectome [7] (https://www.wormatlas.org/neuronalwiring.html) and Barabasi-Albert (4000, 43), Watts-Strogatz networks (4000, 21, 0.3), Erdos-Renyi (4000, 0.2), Erdos-Renyi (4000, 0.001) with similar parameters. First, we see again that distributions of normalized ksi-centrality and ksi-centrality are similar (figures 6, 8 and 7, 9), thus it is better to use ksi-centrality for calculation since normalized ksi-centrality can be very small. Also, in figures 6,7 and 8,9 we see that distributions of both ksi-centralities differentiate real networks (from real data) from artificial networks and they don't depend of degree distribution (all networks except Watts-Strogatz network and Erdos-Renyi network have power-law degree distribution and the last have normal degree distribution). For real networks, distributions of both ksi-centralities are right-skewed normal distribution and for artificial — centered normal distribution. Also we calculated normalized ksi-coefficient and ksi-coefficient for these networks in table 1.

Network	Î	Ξ
Facebook	0.0202	81.1540
Collaboration	0.0013	6.9742
LastFM	0.0029	21.8505
C.elegans	0.0885	23.3842
Barabasi-Albert	0.0355	138.9953
Watts-Strogatz	0.0039	15.6413

Table 1: Normalized ksi-coefficient and ksi-coefficient for different networks: Social circles from Facebook, Collaboration network of Arxiv General Relativity, C.elegans connectome, Barabasi-Albert (4000, 43), Watts-Strogatz networks (4000, 21, 0.3).

Another interesting result, that normalized ksi-centrality (and also average normalized ksi-coefficient) is connected to algebraic connectivity λ_2 (or the second eigenvalue of Laplacian matrix) of a graph.

Theorem 4. Let's G — undirected graph with n vertices and Laplacian matrix L. For any vertex $i \in V(G)$

$$\hat{\xi}_i \ge \frac{\lambda_2}{n}, \qquad \hat{\Xi}(G) \ge \frac{\lambda_2}{n}.$$

Proof. Let's remind that $\lambda_2 = \min_{x \in \mathbb{R}^n, (x, \mathbf{1}) = 0} \frac{(Lx, x)}{(x, x)} = \min_{x \in \mathbb{R}^n, (x, \mathbf{1}) = 0} \frac{\sum\limits_{i,j \in V(G), i \sim j} (x_i - x_j)^2}{(x, x)}$, where **1** is the vector of ones and (\cdot, \cdot) is the standard dot product in \mathbb{R}^n . Let's define for the vertex i vector

$$y = (y_j) = \begin{cases} n - d_i, & j \in \mathcal{N}(i), \\ -d_i, & j \in V(G) \setminus \mathcal{N}(i). \end{cases}$$

It's easy to see that $(y, \mathbf{1}) = 0$ and $(y, y) = (n - d_i)^2 d_i + d_i^2 (n - d_i) = d_i (n - d_i) n$. Also $\sum_{k,j \in V(G), k \sim j} (y_k - y_j)^2 = n^2 \left| E(\mathcal{N}(i), V \setminus \mathcal{N}(i)) \right|.$ Therefore,

$$\lambda_2 \le \frac{\sum\limits_{k,j \in V(G), k \sim j} (y_i - y_j)^2}{(y,y)} = n \frac{\left| E(\mathcal{N}(i), V \setminus \mathcal{N}(i)) \right|}{d_i(n - d_i)} = n\hat{\xi}_i.$$

3 Another examples

1. Star graph. Let's consider the star graph with n+1 vertices. For this graph

$$\hat{\xi}_i = 1, \qquad \xi_i = \begin{cases} 1, & \text{if } i \text{ central vertex,} \\ n, & \text{otherwise,} \end{cases}$$

and thus

$$\hat{\Xi}(G) = 1, \qquad \Xi(G) = \frac{n^2 + 1}{n + 1} \sim n.$$

We see that normalized ksi-centrality doesn't differentiate vertices of star graph (like local clustering coefficient) and also its values equal the value of isolate vertex, however for ksi-centrality vertices on periphery are more important since they have weighty central neighbor. Also average normalized ksi-coefficient is constant, but average ksi-coefficient tends to infinity with increasing the number of vertices.

2. Windmill graph. Let's consider the windmill graph W(n, k), that consists of n copies of the complete graph K_k connected to the center vertex. For this graph

$$\hat{\xi}_i = \begin{cases} 1, & \text{if } i \text{ central vertex,} \\ \frac{n}{nk+1-k}, & \text{otherwise,} \end{cases} \qquad \xi_i = \begin{cases} 1, & \text{if } i \text{ central vertex,} \\ n, & \text{otherwise,} \end{cases}$$

and thus

$$\hat{\Xi}\big(W(n,k)\big) = \frac{1}{nk+1}\Big(1 + \frac{n^2}{nk+1-k}\Big) = \frac{n^2 + nk + 1 - k}{(nk+1)(nk+1-k)} \sim \frac{1}{k^2}, \qquad \Xi\big(W(n,k)\big) = \frac{1 + n^2k}{nk+1} \sim n.$$

We see that for ksi-centrality the windmill graph W(n,k) is the same as star graph, the opposite is for normalized ksi-centrality, where the center vertex is more important than others for big number of vertices in windmill graph. Ksi-coefficient is the same as for star graph and proportional to n. Normalized ksi-coefficient tends to $\frac{1}{k^2}$ for $n \to \infty$. Let's note that average clustering coefficient $C_{WS}(W(n,k)) \to 1$ for $n \to \infty$.

3. Wheel graph. Let's consider the wheel graph W(n) with n+1 vertices. For this graph

$$\hat{\xi}_i = \begin{cases} 1, & \text{if } i \text{ central vertex,} \\ \frac{n+2}{3(n-2)} = \frac{1}{3} + \frac{4}{3(n-2)}, & \text{otherwise,} \end{cases} \qquad \xi_i = \begin{cases} 1, & \text{if } i \text{ central vertex,} \\ \frac{3+2+n-3}{3} = \frac{n+2}{3}, & \text{otherwise,} \end{cases}$$

and thus

$$\hat{\Xi}(W(n)) = \frac{1}{n+1} \left(1 + \frac{n(n+2)}{3(n-2)} \right) = \frac{(n+6)(n-1)}{3(n+1)(n-2)} \to \frac{1}{3},$$

$$\Xi(W(n)) = \frac{1 + \frac{n^2 + 2n}{3}}{n+1} = \frac{n^2 + 2n + 3}{3(n+1)} \sim \frac{n+1}{3}.$$

We see that normalized ksi-coefficient tends to $\frac{1}{3}$ with $n \to \infty$. Let's note that average clustering coefficient $C_{WS}(W(n)) \to \frac{2}{3}$ for $n \to \infty$.

4. Nested triangles graph. Let's consider the nested triangles graph T(n) with n triangles and 3n vertices. Let's enumerate the nested triangles with $T_1, T_2, ... T_n$ by inclusion. For this graph

$$\hat{\xi}_i = \begin{cases} \frac{8}{9(n-1)}, & \text{if } i \in T_1 \text{ or } i \in T_n \text{ ,} \\ \frac{13}{4(3n-4)}, & \text{if } i \in T_2 \text{ or } i \in T_{n-1}, \\ \frac{7}{2(3n-4)}, & \text{otherwise,} \end{cases} \qquad \xi_i = \begin{cases} \frac{4+2+2}{3} = \frac{8}{3}, & \text{if } i \in T_1 \text{ or } i \in T_n \text{ ,} \\ \frac{3+4+3+3}{4} = \frac{13}{4}, & \text{if } i \in T_2 \text{ or } i \in T_{n-1}, \\ \frac{4+4+3+3}{4} = \frac{7}{2}, & \text{otherwise.} \end{cases}$$

and thus

$$\hat{\Xi}(T(n)) = \frac{3}{3n} \left(\frac{16}{9(n-1)} + \frac{13}{2(3n-4)} + \frac{7(n-4)}{2(3n-4)} \right) = \frac{63n^2 - 102n + 7}{18n(n-1)(3n-4)} \sim \frac{7}{6n},$$

$$\Xi(T(n)) = \frac{3}{3n} \left(\frac{16}{9} + \frac{13}{2} + (n-4)\frac{7}{2} \right) = \frac{63n - 103}{18n} \to \frac{7}{2}.$$

We see that since in the nested triangles graph the structure of $E(\mathcal{N}(i), V \setminus \mathcal{N}(i))$ is almost the same for every vertex i and it doesn't depend of n, thus $\hat{\Xi}(G) \to 0$ with $n \to \infty$ and in this case $\Xi(G)$ is more informative.

4 Discussion

In this article we proposed new centrality measure called ksi-centrality. This centrality by definition can identify important vertex based on power of its neighbors even if its neighbors don't know each other. The vertex with high ksi-centrality can be a ruler who have many contacts and its contacts also have many contacts a grey suit who have contacts with the most powerful persons and they may not know each other.

In the star graph for ksi-centrality the periphery vertices are more important than center vertex because their neighbor is more "powerfull" than neighbors of central vertex. Therefore, it doesn't satisfy Freeman's star property [8]. The distributions of ksi-centrality for star graph and windmill graph are the same since these graphs are "similar" in terms of structure of neighbors. For the wheel graph situation is the same: periphery vertices are more important. For nested triangles graph the most important vertices are inner vertices because they have better neighbors.

We showed that ksi-centrality centrality can be easily calculated (corollary 1), it normalized form have many interesting properties: is can be rewritten in the form similar to clustering coefficient (lemma 2), the average normalized ksi-coefficient has almost the same value as average clustering coefficient for Erdos-Renyi graph (theorem 2), it is connected to algebraic connectivity of a graph (theorem 4) and for Barabasi-Albert network it is only depends on the ratio of preferentially attachment edges to the number of vertices but doesn't depend on the size of network. Also it shows similar behavior to clustering coefficient for mathematical graphs: windmill graph and wheel graph. Also normalized ksi-coefficient is the same for each vertex of star graph like local clustering coefficient.

However for the real networks (with big number of vertices) normalized ksi-centrality can be very small. We showed that the ksi-centrality have very similar distribution and thus will be more useful for calculations in applications.

We showed that for real networks Facebook, Collaboration network of Arxiv General Relativity, LastFM Asia Social Network and also C.elegans connectome the distribution of ksi-centrality and normalized ksi-centrality is similar to right-skewed normal distribution and for artificial Barabasi-Albert, Watts-Strogatz and Erdos-Renyi is central normal distribution. Thus, this distribution can differentiate real networks from artificial ones regardless of degree distribution (Barabasi-Albert is scale-free network and Watts-Strogatz is not). As for average ksi-coefficient and normalized ksi-coefficient, they didn't show significant results on real data networks. May be it is possible to change their definitions to become more effective in applications. As a result, ksi-centrality measure is useful tools for analyzing social networks and real data networks and further investigation is required to understand the role of its average coefficients in applications.

References

- [1] Watts D. J., Strogatz S. H. Collective dynamics of 'small-world'networks //nature. 1998. **393.** № 6684, 440–442.
- [2] Albert, R., Jeong, H., Barabási, A. L. (1999). Diameter of the world-wide web. nature, 401(6749), 130-131.
- [3] Barabási, A. L., Albert, R. (1999). Emergence of scaling in random networks. science, 286(5439), 509-512.
- [4] J. McAuley and J. Leskovec. Learning to Discover Social Circles in Ego Networks. NIPS, 2012.
- [5] J. Leskovec, J. Kleinberg and C. Faloutsos. Graph Evolution: Densification and Shrinking Diameters. ACM Transactions on Knowledge Discovery from Data (ACM TKDD), 1(1), 2007.
- [6] B. Rozemberczki and R. Sarkar. Characteristic Functions on Graphs: Birds of a Feather, from Statistical Descriptors to Parametric Models. 2020.
- [7] Varshney, L. R., Chen, B. L., Paniagua, E., Hall, D. H., and Chklovskii, D. B. (2011). Structural properties of the Caenorhabditis elegans neuronal network. PLoS computational biology, 7(2), e1001066.
- [8] Freeman, L. C. (2002). Centrality in social networks: Conceptual clarification. Social networks: critical concepts in sociology. Londres: Routledge, 1(3), 238-263.

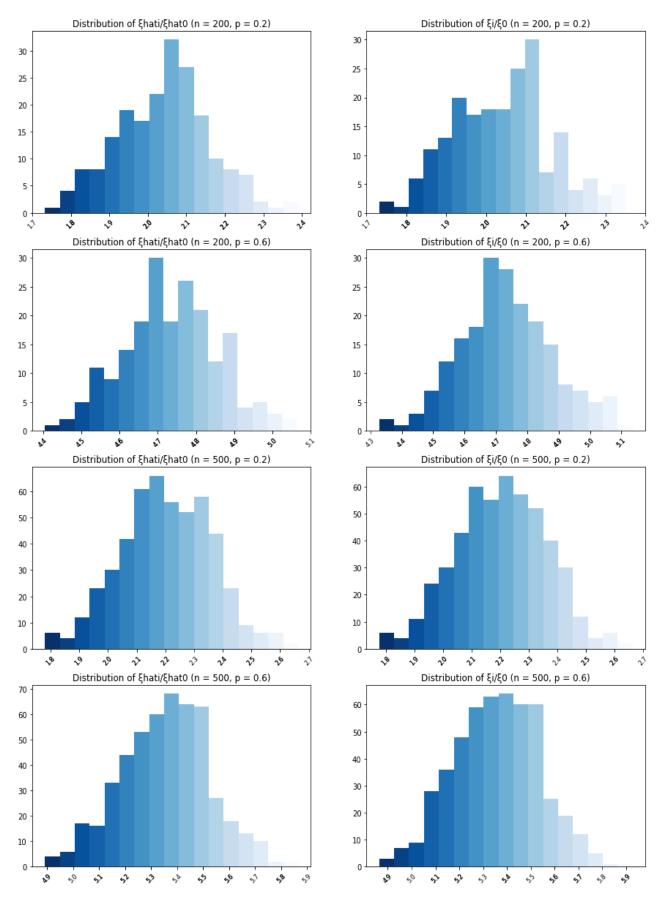


Figure 1: Comparison between distributions of $\frac{\hat{\xi}_i}{\hat{\xi}_0}$ and $\frac{\xi_i}{\xi_0}$ for vertices of Watts-Strogatz network for n=200,500, probability of rewiring p=0.2,0.6 and the value corresponded to degree 2k=100.

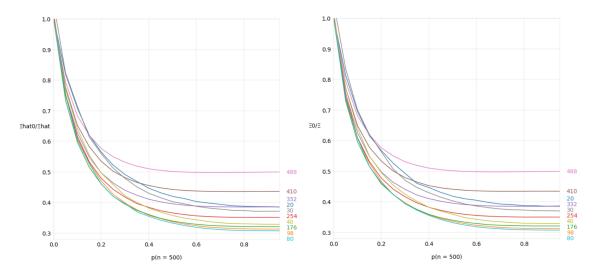


Figure 2: Comparison between relations $\frac{\hat{\Xi}(G_0)}{\hat{\Xi}(G_p)}$ and $\frac{\Xi(G_0)}{\Xi(G_p)}$ for Watts-Strogatz network G_p with n=500, probability of rewiring p and the value corresponded to degree 2k at the right side of each plot.

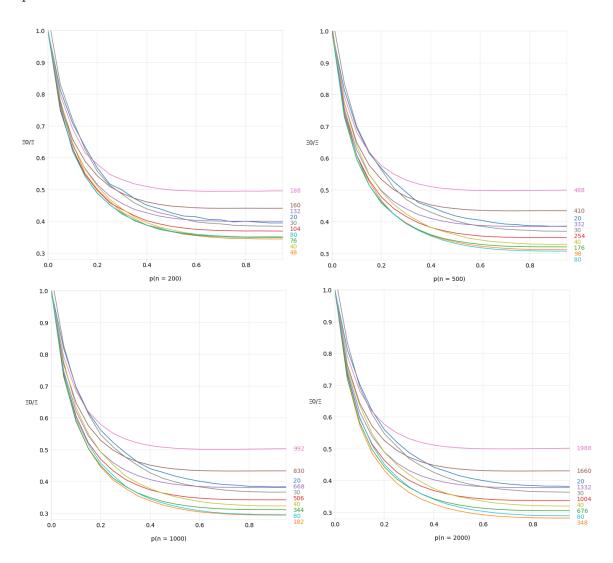


Figure 3: Comparison between relations $\frac{\Xi(G_0)}{\Xi(G_p)}$ for Watts-Strogatz network G_p with n=200,500,1000,2000, probability of rewiring p and the value corresponded to degree 2k at the right side of each plot.

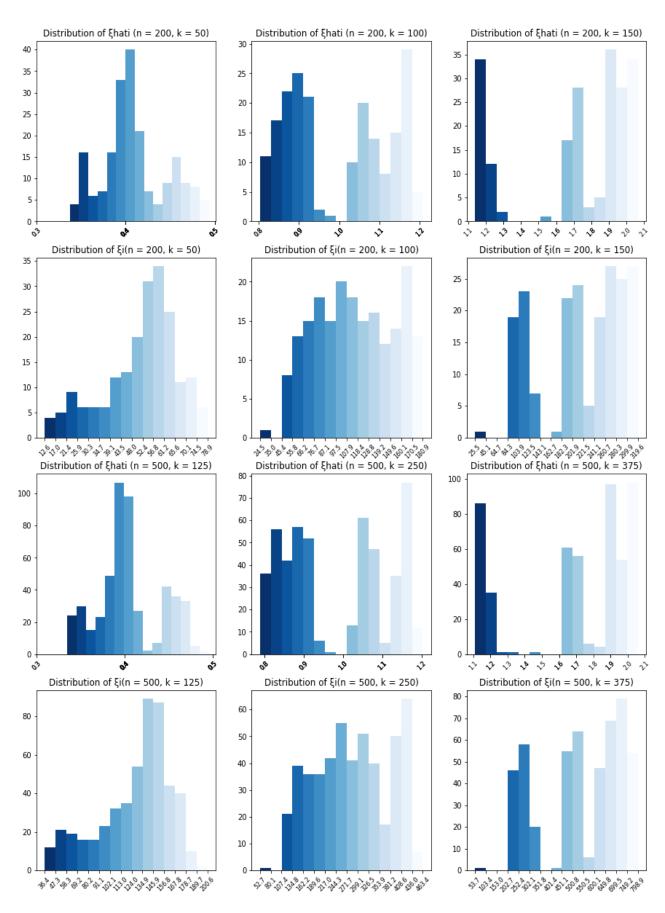


Figure 4: Comparison between distributions of $\hat{\xi}_i$ and ξ_i for vertices of Barabasi-Albert network with n=200,500 vertices and preferentially attached edges $k=\frac{n}{4},\frac{n}{2},\frac{3n}{4}$.

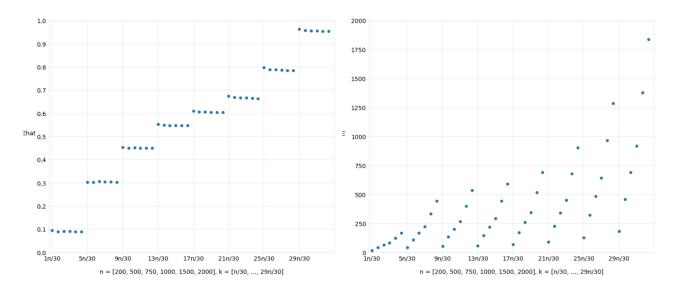


Figure 5: Comparison between distributions of $\hat{\xi}_i$ and ξ_i for vertices of Barabasi-Albert network with n=200,500,750,1000,1500,2000 vertices — 6 consequent points in each group and relative preferentially attached edges $k=\frac{n}{30},\frac{5n}{30},\frac{9n}{30},...,\frac{29n}{30}$ respectively.

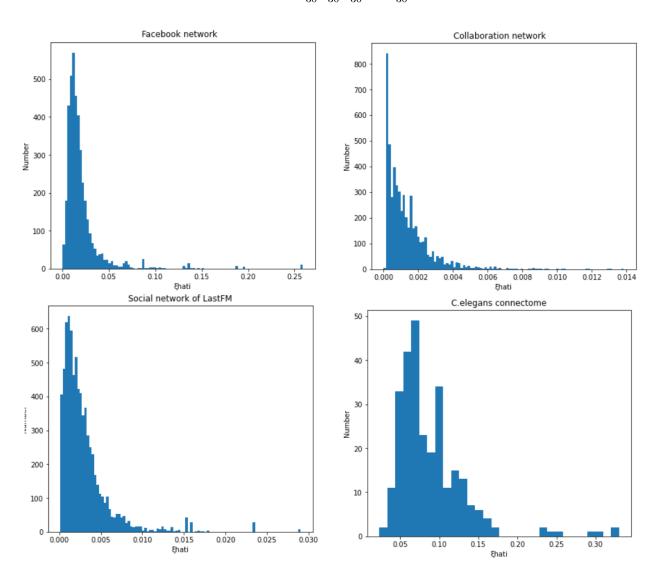


Figure 6: Distribution of $\hat{\xi}_i$ for different real networks: Social circles from Facebook, Collaboration network of Arxiv General Relativity, C.elegans connectome.

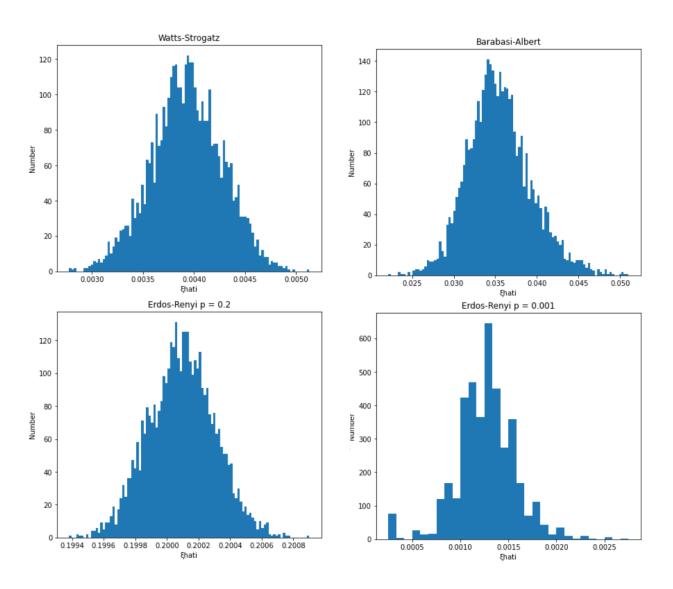


Figure 7: Distribution of $\hat{\xi}_i$ for different artificial networks Barabasi-Albert (4000, 43), Watts-Strogatz networks (4000, 21, 0.3), Erdos-Renyi (4000, 0.2), Erdos-Renyi (4000, 0.001)

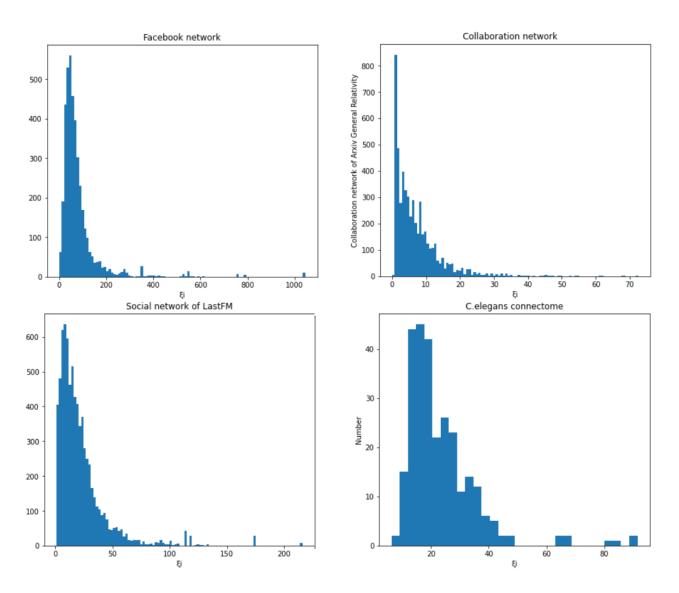


Figure 8: Distribution of ξ_i for different real networks: Social circles from Facebook, Collaboration network of Arxiv General Relativity, C.elegans connectome.

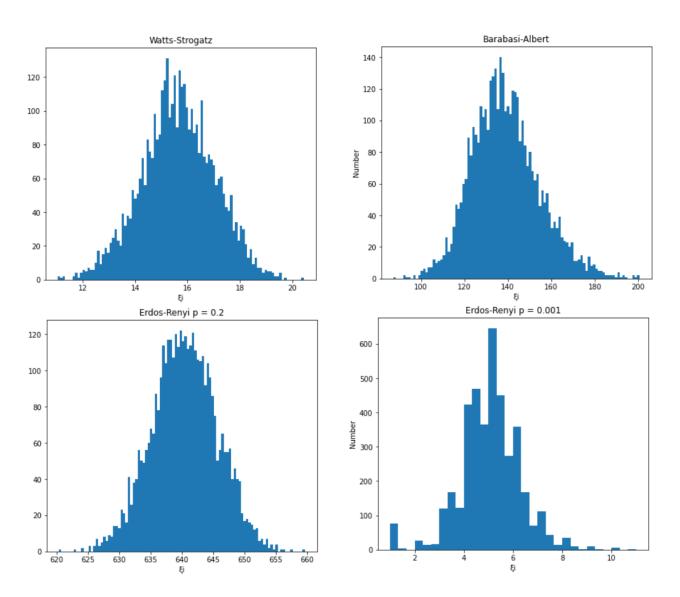


Figure 9: Distributions of ξ_i for different artificial networks Barabasi-Albert (4000, 43), Watts-Strogatz networks (4000, 21, 0.3), Erdos-Renyi (4000, 0.2), Erdos-Renyi (4000, 0.001)