MoVer: Motion Verification for Motion Graphics Animations

Jiaju Ma Stanford University

Maneesh Agrawala Stanford University

jiajuma@cs.stanford.edu

maneesh@cs.stanford.edu

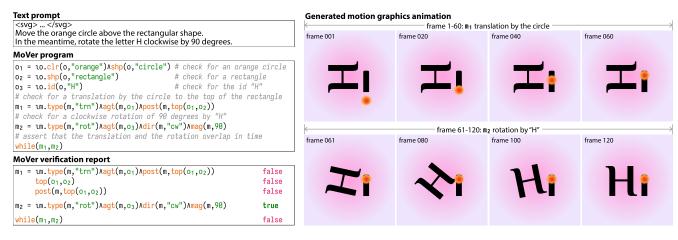


Figure 1. We present MoVer, a motion verification DSL, and apply it in an LLM-based motion graphics synthesis pipeline. Given a text prompt (top left) describing a desired animation (with a static SVG scene for context), our pipeline synthesizes both (1) an SVG motion graphics animation (right) and (2) a corresponding MoVer verification program (middle left) that captures spatio-temporal properties mentioned in the prompt as first-order logic predicates. Executing the MoVer program on the animation produces a verification report (bottom left) that specifies which predicates the animation includes (marked true) and which it does not (marked false). Here, m_1 is false because the circle motion does not end at the top of the rectangle. Motion m_2 is true because the H correctly rotates 90 degrees counterclockwise. The while() predicate is false because m_1 is invalid. Our pipeline can automatically feed the verification report back to the LLM-based animation synthesizer to iteratively correct the animation or users can examine the report to facilitate debugging.

Abstract

While large vision-language models can generate motion graphics animations from text prompts, they regularly fail to include all of spatio-temporal properties described in the prompt. We introduce MoVer, a motion verification DSL based on first-order logic that can check spatio-temporal properties of a motion graphics animation. We identify a general set of such properties that people commonly use to describe animations (e.g., the direction and timing of motions, the relative positioning of objects, etc.). We implement these properties as predicates in MoVer and provide an execution engine that can apply a MoVer program to any input SVG-based motion graphics animation. We then demonstrate how MoVer can be used in an LLM-based synthesis and verification pipeline for iteratively refining motion graphics animations. Given a text prompt, our pipeline synthesizes a motion graphics animation and a corresponding MoVer program. Executing the verification program on the animation yields a report of the predicates that failed and the report can be automatically fed back to LLM to iteratively correct the animation. To evaluate our pipeline,

we build a synthetic dataset of 5600 text prompts paired with ground truth MoVer verification programs. We find that while our LLM-based pipeline is able to automatically generate a correct motion graphics animation for 58.8% of the test prompts without any iteration, this number raises to 93.6% with up to 50 correction iterations.

1. Introduction

Advances in large vision-language models have yielded powerful tools for visual content creation via program synthesis. These models can take a natural language text prompt as input and generate program code in a domain specific language (e.g., SVG, CAD, etc.) that is then executed to produce visual output including images [16], vector graphics [37, 49], 3D scenes and CAD [21, 26, 52] and animation [11, 29, 44]. But automatically verifying that the resulting program produces *correct* visual output—output that matches the specification given in the prompt—remains a challenging task.

In some visual domains like image generation, researchers have explored automatic verification via concept matching between the input prompt and the output image [8, 17, 20, 24, 28]. This approach relies on access to concept detectors for both the natural language prompt and for the output visual asset. More importantly, the detected concepts must be relevant to the desired properties of the generated content. Verifying the prompt "A horse sitting on an astronaut" might require concept detectors for the entities "horse" and "astronaut" and the spatial relationship "sitting on".

Here we focus on such automated verification for 2D motion graphics animations. We first present MoVer, a Motion Verification DSL, that is based on first-order logic and can be used to check properties of the spatio-temporal trajectories of objects in an animation. More specifically, in MoVer, checks are written as logic statements constructed from predicates that verify the presence of specific spatiotemporal properties such as the direction, the magnitude, or the type (e.g., translation, rotation, scale) of motion of an object. We identify relevant spatio-temporal concepts based on prior work from cognitive psychology that has investigated how people think about relationships between objects and their motions in animation [41, 42, 46]. We show how to implement these concepts as MoVer predicates using Allen's [2] temporal interval algebra and its 2D spatial counterpart, the rectangle algebra [5, 35].

We then demonstrate how MoVer can be applied in an LLM-based synthesis and verification pipeline to iteratively produce motion graphics animation that accurately match an input text prompt. Given a text prompt specifying a desired animation (with a static SVG scene for context), we use in-context LLM-based program synthesis [16, 40] to produce (1) a motion graphics animation (as an SVG motion program) and (2) a corresponding MoVer verification program. Executing the MoVer program on the corresponding motion graphics animation results in a report pinpointing the spatio-temporal predicates the animation successfully passes and fails (Figure 1). Users can use the report to manually fix the animation program, or automatically feed it back to our LLM-based pipeline for iterative correction.

To evaluate our synthesis and verification pipeline, we build a synthetic text dataset of 5600 natural language text prompts describing motion graphics animations, paired with ground truth MoVer verification programs. We find that our LLM-based pipeline can synthesize correct MoVer programs for 95.1% of the test prompts. We also find that using the automatic correction iteration capability of our pipeline increases the number of correct animations from 58.8% (with no iterations) to 93.6% (up to 50 iterations).

2. Related Work

Text-to-animation. Generating animations from a natural language prompt has been a long standing challenge in computer graphics [6]. Early text-to-animation methods of-

ten used rule-based natural language processing techniques such as regular expression parsing, co-reference resolution, and sentence simplification to map the prompt to a semantic representation (e.g. a scene graph) that is rendered into an animation [1, 4, 31, 32, 51]. While effective for specialized domains such as posing virtual humans [4] or simulating car accidents [1], such methods typically require many special case rules to handle the ambiguity of general natural language.

In the current era of large generative AI models, researchers have explored end-to-end methods for directly generating animation from text prompts without passing through a semantic representation [7, 11, 14, 15, 48]. While these end-to-end methods can generate impressive animations, they regularly fail to capture all of the desired spatiotemporal properties mentioned in the text prompt. In contrast, we focus on automatically verifying such properties in synthesized motion graphics animations.

LLM-based program synthesis. Our work builds on recent techniques that use LLMs for program synthesis via in-context learning [16, 40]. These methods typically provide language documentation with code examples (pairs of text prompts with corresponding programs) as part of the system prompt context. The approach has been applied in a variety of visual synthesis domains including images [16], vector graphics [49], 3D scenes [52], CAD, and human motion animation [13]. Closest to our work are Keyframer [44] and LogoMotion [29] which apply this LLM-based program synthesis approach to the problem of generating 2D vector animations. While all these methods generate a humaneditable program representation for the visual content, none of them provide automated verification capable of checking that the resulting visuals match the prompt specification. It remains up to the user to manually identify mismatches and fix the resulting program or to update their prompt and try again. Our work aims to close this gap in the context of motion graphics by providing automated verification and thereby allowing the LLM to iteratively correct the animation without user intervention.

Visual verification. Our work is inspired by recent efforts that use visual question answering (VQA) models to check that properties mentioned in an input prompt appear in diffusion generated images [8, 20, 24]. For example, these methods convert the image generation prompt "A tree behind a motorcycle" into into a series of natural language questions like "Does the image contain a tree?" and "Is the tree behind the motorcycle?" and use a VQA model to report the answer to each one. The answers can then be converted into a score or examined individually by users. DreamSync [39] incorporates this type of VQA-based review of visual outputs into an iterative optimization loop where the output from VQA model is automatically fed

| Name | Syntax | Description |
|----------------------|--|--|
| variables | o_i, m_j | Variables that represent objects and motions in the animation scene |
| Logical operators | | |
| ∀,∃ | exists(var, expr) | expr is a logical statement, and var is an object or motion. Returns true if there is an assignment of var that satisfies expr. |
| ι | iota(var, expr) | Returns an object or motion that satisfies expr and assign it to var. |
| А | all(var, expr) | Return all objects or motions that satisfy expr and assign it to var. |
| 7 | not expr | Compute the negation of expr. |
| \wedge, \vee | $expr_1$ and $expr_2$ | Compute the conjunction or disjunction of expr1 and expr2 |
| Object attribute pre | dicates | |
| shape | <pre>shp(o_i, shp_val)</pre> | Returns true if o_i has the shape specified by shp_val, and false otherwise. |
| color | clr(o _i , clr_val) | Returns true if o_i has the color specified by clr_val, and false otherwise. |
| id | id(o _i , id_val) | Returns true if o_i has the id specified by id_val, and false otherwise. |
| Atomic motion attri | bute predicates | |
| agent | agt(m_j , o_i) | Returns a vector V of booleans (one per frame). If o_i performs m_j at frame n, then $v_n \in V$ is true, and false otherwise. |
| type | type(m_j , type_val) | If m_j has motion type of type_val (either trn, rot, or scl) at frame n , then $v_n \in V$ is true, and false otherwise. |
| direction | dir(m _i , dir_val) | If m_j is in the direction dir_val at frame n, then $v_n \in V$ is true, and false otherwise. |
| magnitude | $mag(m_j, mag_val)$ | If m_j reaches the magnitude mag_val over a sequence of frames $m,, n$, then $v_m,, v_n \in V$ are true, and false otherwise. |
| origin | orig(m _i , orig_val) | If m_i is performed around the origin original at frame n, then $v_n \in V$ is true, and false otherwise. |
| duration | $dur(m_j, dur_val)$ | If m_j lasts the duration dur_val over the sequence of frames, $m,, n$, then $v_m,, v_n \in V$ are true, and false otherwise. |
| post | post(m_j , expr) | If expr evaluates to true on the last frame of m_j , then $v_n \in V$ is true for all frames of m_j , and false otherwise. |
| Spatial and tempore | al relative predicates | |
| temporal relative | $< tmp_rel>(m_j, m_j)$ | <tmp_rel> is one of the 13 Allen's interval algebra predicates or aggregations of them (Figure 2 top).Returns true if the time intervals of m_j and m_j satisfy <tmp_rel>. MoVer includes three aggregated temporal predicates: before(), while(), and after().</tmp_rel></tmp_rel> |
| spatial relative | <pre><spt_rel>(o_i, o_j)</spt_rel></pre> | <pre><spt_rel> is one of the 169 rectangle algebra predicates or aggregations of them (Figure 2 bottom). Returns true if the spatial positions of o_i and o_j satisfy <spt_rel>. MoVer implements ten aggregated predicates: top(),bottom(),left(),right(),border(),intersect(),top_border(), bottom_border(),left_border(), and right_border().</spt_rel></spt_rel></pre> |

Table 1. The MoVer language provides logic predicates that checks for the fulfillment of various spatio-temporal properties of objects and motions in an input animation. Note that each object and motion attribute predicate has a corresponding accessor form (e.g. $get_shp()$) that returns the value of that attribute.

back to the image generating model. SceneCraft [21] applies this optimization approach in the context of 3D scene layout generation, using LLM-based question answering. Our work similarly provides an iterative optimization loop for motion graphics animation, but, instead of a VQA model, it uses an LLM to convert the prompt into a first-order logic based verification language.

Mapping language into formal logical specifications. One approach to representing the semantic meaning of natural language expressions is to map the expression into formal logical specifications. For example, Artzi et al. [3] show how to map English language navigational phrases such as "move to the chair" to a corresponding logical form λ a.move(a) \wedge to(a, ι x.chair(x)). Researchers have explored this mapping approach in the context of instructing robotic manipulators [47], VQA [19] and guidance for text-to-image generation [38]. These methods often use specialized semantic parsing techniques [25] to convert natural language into the formal logic. While our MoVer verification language is also based on formal, firstorder logic, we use the program synthesis capabilities of an LLM to map prompts to MoVer predicates. We show that

our LLM-based approach handles a wider variety of inputs than a rule-based semantic parser.

3. MoVer: A Motion Verification DSL

MoVer is a domain specific language for verifying that certain spatio-temporal concepts appear in a motion graphics animation. We first consider the design of the MoVer language (Section 3.1) and then describe how we execute a MoVer verification program (Section 3.2).

3.1. MoVer Language Design

We designed MoVer based on prior work from cognitive psychology that has analyzed how people think about and describe spatio-temporal properties and relationships in animated scenes [41, 42, 46]. This work has shown that linguistic descriptions of animation schematize the information to emphasize only the most salient aspects of the motions of each object. People break complex trajectories into basic motions; they individually describe the translation, rotation, and scaling of an object even when all three occur simultaneously. People also commonly use relative frames of reference rather than absolute frames, e.g. saying "Move the circle above the square after rotating the triangle." instead of "Move the circle to (100,100) starting at second 5.0".

In MoVer, spatio-temporal concepts are expressed as first-order logic predicates (boolean functions) over variables representing objects $o_i \in \mathbf{O}$ and their motions $m_j \in \mathbf{M}$ (Table 1). MoVer treats seven attributes as *atomic* descriptions of a motion m_j :

- 1. agt The agent object o_i performing motion m_i .
- 2. **type** The motion type of m_j: "translation," "rotation," or "scale".
- 3. **dir** The direction of motion m_j .
- 4. mag The magnitude or distance of motion m_i .
- 5. orig The origin of motion m_j when type is rotation or scale.
- 6. **dur** The duration of motion m_i .
- 7. **post** A postcondition the end state of motion m_j must satisfy.

MoVer includes predicates that can check the values for each of these attributes. For example, the predicate $dir(m_j, [1, 0])$ returns true for each frame where motion m_j is along the direction vector [1, 0] (i.e., rightwards). We can combine individual predicates into a complete logic statement to check whether an animation contains a motion m with a set of *atomic* properties as

$$\exists m.type(m,"trn") \land dir(m,[0,1]) \land mag(m,100)$$

$$agt(m,\iotao.clr(o,"black") \land shp(o,"square")).$$
(1)

This statement returns true for frames containing a motion where a square-shaped object is translating upwards by 100 px.

MoVer also includes predicates that can check relative spatio-temporal relationships between motions. These predicates are based on Allen's [2] temporal interval algebra and it's 2D analog, the rectangle algebra [5, 35]. These algebras provide a formal representation for 13 temporally relative relationships and 169 spatially relative relationships (Figure 2) and MoVer includes predicates that can check for all of them. In addition, MoVer aggregates certain relative predicates together with disjunction to form higher-level relative predicates to better accommodate for natural language's inherent ambiguity. For example, the higher-level aggregated temporal predicate while (m_i, m_j) (Figure 2 top) returns true for each frame where both m_i and m_j occur at the same time and aggregates nine lower-level Allen algebra predicates. Similarly the aggregated spatial predicate top (o_i, o_j) returns true as long as the top edge of object \circ_i is above the top edge of \circ_j and aggregates 52 lower-level rectangle algebra predicates.

Allen's Interval Algebra Predicates



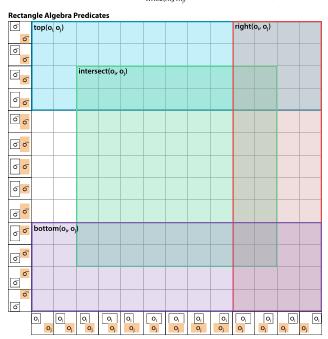


Figure 2. (top) The 13 low-level temporally relative predicates in Allen's interval algebra and the 3 aggregated predicates (disjunctions of the low level predicates) in MoVer: before(), while(), and after(). (bottom) The 169 spatially relative predicates in the rectangle algebra and 4 of the aggregated predicates in MoVer. MoVer implements 10 spatially relative aggregated predicates: top(), bottom(), left(), right(), border(), intersect(), top_border(), bottom_border(), left_border(), and right_border() as sub-regions of this table.

3.2. MoVer Execution Engine

We have implemented an execution engine for MoVer that can check whether a motion graphics animation is consistent with a MoVer program. It computes the set of frames that evaluate to false with respect to each logical statement and predicate in the verification program and outputs a verification report for each such expression (an example report is Figure 1 bottom left).

The MoVer execution engine operates on a generic, frame-level SVG representation of motion graphics animations. Specifically, each foreground object is represented as an SVG <shape> , <g>, or <image> node with motion transforms specified per-frame. This SVG motion program representation is similar to that used by Zhang et al. [50], and many high-level animation APIs, including CSS [34], anime.js [12], and GSAP [10], support rendering an animation into this type of per-frame SVG representation.

Given such an SVG motion program, our execution en-

gine first builds a 2D animation matrix data structure where each row represents an object and each column represents a frame of the animation. In each cell (i, j) of the animation matrix we store all atomic motion attributes (Section 3.1), except post, for object o_i at frame j. We compute these motion attributes by first factoring the per-frame transformation matrix of each object into a translation, rotation, and scale [43] and then depending on the type of motion, computing a direction, magnitude, and origin. We separately store static information for each object such as its color, shape, and bounding box in object local coordinates.

With these data structures in place, we implement our DSL as follows. We execute each logical predicate in the verification program on each cell of the animation matrix. We mark the cell as true if the predicate is satisfied and false otherwise. Thus each predicate produces a boolean matrix with the same shape as the animation matrix. For example, executing the predicate type (m, "rot") sets matrix cell (i, j) to true if object o_i has a non-zero rotation angle in frame j. Similarly, executing the predicate shp (o_i , "square") sets the entire matrix row (i, *) to true if object o_i is square-shaped. A predicate expression (i.e., expr) combines the results of multiple predicates by applying logical boolean operators (e.g., \land , \lor , \neg) elementwise on the predicate matrices. We can check logical quantifiers (e.g., \exists , \forall) by aggregating the the boolean matrices. Finally, the ι operator returns an object o_i or motion m_i for which a logical expression expr holds. We compute the expression on the animation matrix, identify a row for which the expression holds for at least one frame, and return the row index (if an object is requested) or the row itself (if a motion is requested).

While many predicates primarily involve looking up information in the animation and object data structures, temporal and spatial predicates based on the interval and rectangle algebras are more complex. These require comparisons between the starting and ending frames of the motions or between the relative positions and overlaps of the bounding boxes of the objects (Figure 1). An interval tree representation [9] of the motions (2D intervals per-frame for spatial predicates, frame discretized 1D intervals for temporal predicates) enables efficient execution of these predicates.

4. LLM-Based Motion Program Synthesis and Verification

We leverage MoVer within an motion graphics synthesis and verification pipeline. It takes as input a text prompt describing the desired animation along with a static SVG that

| Text Prompt with Static SVG Code | → LLM Animation Synthesizer | $$ $\longrightarrow Motion Graphics Animation$ |
|-------------------------------------|--------------------------------|--|
| \downarrow | | \downarrow |
| LLM MoVer Synthesizer | → MoVer Program | MoVer Verification Execution Engine Report |

sets the scene context for the prompt. It uses LLM-based program synthesis to produce two programs; (1) the *animation synthesizer* produces a motion graphics animation program written in a high-level animation API (GSAP [10] in our implementation) and (2) the *MoVer synthesizer* generates a corresponding MoVer verification program. In both cases we follow the LLM-based in-context learnning approach for program synthesis [16, 40], where we prompt GPT-40 [22] with annotated API/DSL documentation and examples of text prompts paired with corresponding output programs (Section A in supplemental materials gives the prompts for our implementation).

We render the resulting motion graphics animation into the generic per-frame SVG motion program representation (Section 3.2). Then we execute the MoVer program on the SVG motion program to check that spatio-temporal properties mentioned in the prompt appear in the animation. The output is a verification report specifying which spatiotemporal properties appear in the animation and which do not. If the verification report indicates a failure, our pipeline can automatically send the report back to the animation synthesizer and request it to update the motion graphics animation, thereby supporting iterative correction. Note that when the feedback is automatically sent back to the LLM, we include the documentation of our MoVer DSL in the prompt so it can interpret the error report (Section A.3 in supplemental materials). In addition, a human user can examine the verification report and either manually fix the motion program, or filter the feedback sent to the LLM. On each iteration, the LLM animation synthesizer has access to all previous animations it has generated and the corresponding verification reports in its chat history to help it make corrections.

5. Results

Figures 1, 3, 6 and 7 show examples of motion graphics animations generated with our synthesis and verification pipeline (more examples can be found in the video and supplemental materials).

In Figure 1, the prompt asks for an upward translation of the orange circle above the rectangle and a 90-degree rotation of the letter H with both motions overlapping in time. The intention is that the animation should end after the shapes form the word Hi. While the LLM-generated MoVer program captures the spatio-temporal properties described in the prompt, the LLM-generated animation does not. As shown in the animation frames and found by the verification report, there is no valid motion m_1 , where the circle translates to the top of the rectangle, and so both top() and post() are false. A valid m_2 is found as the letter H was rotated by 90 degrees clockwise. But, since m_1 fails, the temporal predicate while() also fails since one of its input motions is invalid.

| Text prompt <svq></svq> | | Generated motion graphics animation frame 1-120: m1 translation by "Y" and m2 translation by "S" | | | | |
|--|----------------|---|---|-----------|------------|--|
| The letter Y slides until it touches the left side of the letter E. Following the letter S moves to border E's right side. | that, | frame 001 | frame 020 | frame 040 | frame 060 | |
| MoVer program | | | | | | |
| <pre>o1 = to.id(o,"Y") # check for an object with id "Y" o2 = to.id(o,"E") # check for an object with id "E" o3 = to.id(o,"S") # check for an object with id "S" # check for a translation by "Y" to border "E" on its left side m1 = tm.type(m,"trn")Agt(m,o1)Apost(m,left_border(o1,o2)) # check for a translation by "S" to border "E" on its right sid m2 = tm.type(m,"trn")Agt(m,o3)Apost(m,right_border(o3,o2)) # assert that the translation and the rotation happen sequentia</pre> | le | Y • E • S | Y • E • S frame 1-120: m1 translation frame 080 | Y E S | ¥ E S ″ | |
| before(m1,m2) MoVer verification report | | | | | | |
| <pre>multiple the second secon</pre> | false false | | • YE S | • YES• | • ES• | |
| <pre>m2 = um.type(m,"trn")Aagt(m,o3)Apost(m,right_border(o3,o2))</pre> | true | | | | | |
| before(m1,m2) | false | | | | | |

Figure 3. The input text prompt (top left) aims to move the Y and the S so that they touch the E on either side. The verification report (bottom left) shows that, although the Y does border the left side of E on frame 80 and left_border() evaluates to true, it continues its rightward motion m_1 until frame 120, and so the post() predicate fails. Although m_2 , the motion of S, successfully borders the right side of E, the before() predicate fails because m_1 is false.

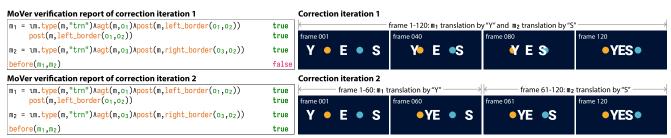


Figure 4. Our pipeline automatically feeds the verification report (Figure 3) back to the LLM animation synthesizer to correct the animation. On the first iteration, the motion of Y correctly ends adjacent to the left side of E at frame 120. But the motion incorrectly overlaps in time with the motion of S. On the second correction iteration, the sequencing of the motions is correctly updated so that Y moves first (frames 1-60) before S (frames 61-120).

In Figure 3, the prompt describes a series of motions that aim to move the letters Y and S adjacent to the letter E. The MoVer program captures these desired properties and the verification report indicates that m₁, the motion of the letter Y, is false because post () failed, even though its input predicate left_border() evaluates to true. This is because at frame 80, the letter Y does border E on its left side. However, because the Y continues its translational motion m_1 until frame 120, the post () predicate fails. Since m_1 is invalid, the temporal predicate before () also fails. Figure 4 shows the next two automatic correction iterations of our pipeline for the example in Figure 3. In correction iteration 1, the verifier reports that the letter Y now properly borders the letter E at the end of the translation motion m_1 . Although both m₁ and m₂ are valid, the temporal predicate before () still fails because the motions do not occur sequentially. In the second iteration, the animation synthesizer fixes this problem, and every statement and predicate in the MoVer program evaluates to true, confirming that the final animation correctly matches the input prompt. Figures 6 and 7 similarly walk through examples that require multiple correction iterations.

6. Evaluation

Test dataset. To evaluate our LLM-based synthesis and verification pipeline, we require a test dataset consisting of text prompts describing a motion graphics animation and the corresponding ground truth MoVer programs. Since no such dataset is readily available, we synthetically build one using a template-based approach in combination with an LLM. Section B in supplemental materials details our dataset contruction. We divide the test dataset into four categories based on the types of MoVer predicates they exercise.

- 1. *Single atomic motion.* Each prompt describes one atomic motion with up to seven of its attributes as in Table 1 (e.g., "Expand the square by 2.").
- 2. *Spatially relative motion.* Each prompt describes one atomic motion that is relative to the spatial position of another object to exercise predicates from the rectangle algebra (Figure 2 bottom) (e.g., "Move the square next to the circle.").
- 3. *Temporally relative motions*. Each prompt describes multiple atomic motions with relative temporal sequenc-

| MoVer program | | | Prompt Type | ; | |
|------------------|--------|-----------|-------------|------------|---------|
| synthesis method | Single | Spatially | Temporally | Spatio- | 011 |
| | atomic | relative | relative | temporally | Overall |
| LLM-based | 96.5% | 97.1% | 97.7% | 90.9% | 95.1% |
| Semantic Parser | 87.1% | 86.3% | 92.4% | 76.8% | 84.7% |

Table 2. Success rate for our LLM-based MoVer program synthesizer and a baseline semantic parser. We determine the success rate by first computing the string difference between the LLM synthesized MoVer program and the corresponding ground truth program. We count a success only when there is no difference. We note that requiring a perfect string match is a stringent test for success as the underlying semantics of the two programs may match even without an exact string match.

| LLM-based | | | Prompt Type | | |
|-------------|--------------|-------------|--------------|-------------|--------------|
| generation | Single | Spatially | Temporally | Spatio- | Overall |
| pipeline | atomic | relative | relative | temporally | Overall |
| pass@0 | 1060 (88.3%) | 530 (37.9%) | 1062 (88.5%) | 640 (35.6%) | 3292 (58.8%) |
| pass@1+ | 136 (11.3%) | 718 (51.3%) | 134 (11.2%) | 962 (53.4%) | 1950 (34.8%) |
| fail | 4 (0.3%) | 152 (10.9%) | 4 (0.3%) | 198 (11.0%) | 358 (6.4%) |
| avg. iters. | 1.1 (1-5) | 6.2 (1-34) | 1.8 (1-12) | 6.7 (1-38) | 5.8 (1-38) |

Table 3. Performance of our iterative LLM-based pipeline with ground-truth MoVer programs. For our test dataset of 5600 prompts, we compute the number that require 0 correction iterations (pass@0), the number that require 1 to 49 iterations (pass@1+), and the number that fail after 49 iterations. For the pass@1+ prompts we also report the average number of iterations required as well as the min-max range of the iteration count.

ing relations to exercise predicates from the Allen temporal interval algebra (Figure 2 top). (e.g., "Move the square, while scaling the circle").

4. *Spatio-temporally relative motions*: Each prompt describes multiple atomic motions with both spatially and temporally relative relationships (e.g., "Move the circle next to the square, while it rotates").

Our test dataset includes a total of 5600 pairs of prompts and MoVer programs (1200 single atomic, 1400 spatially relative, 1200 temporally relative, and 1800 spatio-temporally relative). We will release this dataset to further promote research in the field.

Accuracy of LLM-based MoVer synthesizer. Table 2 reports the success rate for our LLM-based MoVer synthesizer across our test dataset. Overall we find that it generates correct MoVer programs for 95.1% of the test prompts. It is especially successful for prompts across the first three categories (above 96%), but less so for prompts in the spatiotemporally relative category at 90.9%. Analyzing failure cases, we find that the LLM tends to confuse relative spatial and temporal concepts. For example, with a prompt of the form "The square translates. After that, the circle scales" the LLM MoVer synthesizer sometimes produces the predicate after (m_1, m_2) instead of before (m_1, m_2) . There are also cases where the LLM confuses relative positioning with absolute directions. For the prompt "Move the

square to the right of the circle," the LLM can produce dir (m, [1,0]) and right (o_1, o_2) instead of just the later, confusing rightward motion with the right-side positioning. Nevertheless, the overall success rate of the LLM MoVer synthesizer suggests that it can produce correct programs across a variety of prompts.

To better understand the generalization capabilities of our LLM-based MoVer synthesizer, we implemented a classical rule-based semantic parser [25] for converting a text prompt into a MoVer program. This parser serves as a baseline. Section C in supplemental materials describes the parser in detail. Table 2 shows that, although the semantic parser achieves a high overall success rate of 83.5%, it is not as strong as our LLM-based approach. Examining the unsuccessful prompts, we find that the semantic parser has trouble generalizing to the variety of sentence structures found in our test set prompts. For example, to describe an upward motion of an object, a prompt might say "add an upward translation to ..." or "propel the object to climb ..." The former embeds the motion type as a noun, while the latter uses multiple verbs to express the same atomic motion. Our semantic parser does not contain the rules necessary to handle the former case and produces two motions for the latter. In general, rule-based methods are brittle as it is difficult to cover all the cases that can occur in natural language.

Yet, even though our LLM-based approach generalizes well to a wide variety of sentence structures and expressions, we find that it can fail unexpectedly. For example, it can randomly fail to include a mag() predicate explicitly mentioned in the prompt (e.g., "Rotate the square by 90 degrees"). It might also output the wrong parameters for predicates, such as flipping the sign of a directional parameter for dir() or using [1,0] for an upward translation instead of [0,1]. There is no clear pattern to such failures and we also find that many similar prompts can produce correct results.

Effectiveness of LLM-based synthesis and verification *pipeline*. Table 3 evaluates the effectiveness of our fully automatic LLM-based motion graphics synthesis and verification pipeline. It shows that with 0 correction iterations the LLM-based animation synthesizer produces a motion graphic that successfully passes all the checks in the ground-truth MoVer program for 58.8% of our test prompts (pass@0 metric). It requires one or more correction iterations to successfully generate another 34.8% of the test prompts (pass@1+), and it fails to pass the ground-truth MoVer program after 49 correction iterations for 6.4% of the test prompts (fail). We also see that for the pass@1+ test prompts, the average number of iterations is 5.8 with a (min-max) range of 1-38. Overall these numbers suggest that the automatic verification and correction iterations in our pipeline (pass@0 + pass@1+) significantly improves the number of correct animations produced, compared to

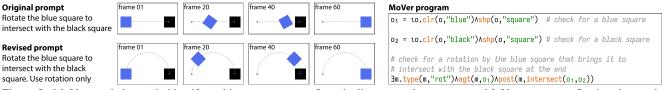


Figure 5. MoVer can help user's identify ambiguous prompts. Our pipeline correctly generates a MoVer program reflecting the user's original prompt and it generates a motion that successfully passes verification. However, the user's intention was for the blue square to make an arcing motion rather than rotating about its center and simultaneously translating. Understanding why the animation passed verification but did not meet their intentions, the user revised the prompt to ask for a rotation only motion and produced the desired result.

using only a single feed-forward pass of LLM-based animation synthesis alone (pass@0).

We also observe that correction iterations are especially effective for the spatially and spatio-temporally relative prompts, as the iterations fix 51.3% and 53.4% (pass@1+) of these cases respectively. Examining the test prompts in these categories, we find that initially our LLM-based animation synthesizer often neglects the height or width of objects when translating one to a position relative to another, but such errors are often corrected within a couple of iterations. Examining the test prompts in these categories, we find that initially the LLM-based animation synthesizer has trouble interpreting certain relative spatial concepts. For example, for the test prompt "Translate the black square to touch the blue circle," the synthesizer might initially move the square to fully overlap the circle, rather than moving it to the border of the circle. Errors like these can often be corrected within a couple of iteration as the feedback from the verification report allows the LLM to fix the problem.

Test prompts that require more correction iterations often ask for a rotation or scale motion to position one object relative to another. For example, with the prompt "The blue circle is rotated to lie on the top side of the black square", the LLM-based animation synthesizer sometimes defaults to using translation despite the explicit specification otherwise in the prompt. It insists on using a translation for a few iterations, but after the verification report marks the motion as failing, it eventually corrects the motion to use a rotation.

While the numbers in Table 3 are based on assuming the pipeline has access to ground truth MoVer programs, in practice our pipeline generates MoVer program using an LLM. As shown in Table 2 our pipeline generates incorrect MoVer programs for 272 (4.9%) test prompts. Running these prompts through our full pipeline with incorrect MoVer programs, we find 70 (25.7%) pass@0, 20 (7.4%) fail, 134 (49.3%) pass@1+ and these require an average of 6.7 (1-32) iterations, while 48 (17.6%) generate MoVer programs that fail to execute. In other words, running our full pipeline on these prompts would falsely report that it produced correct animations for 204 (75%) of the prompts and that it produced incorrect animations for the remaining 68 (25%) prompts.

Discussion. While we have focused on the automated cor-

rection iterations, one benefit of our approach is that the verification reports are human interpretable. Users can adapt their prompts based on the report feedback. Figure 5 shows an example from a user in our lab who gave the pipeline the prompt "Rotate the blue square to intersect with the black square", intending for the blue square to move in an arcing motion about the black square. Our pipeline produced an animation where the blue square only rotated around its own center, but simultaneously translated on a straight path to intersect the block square. It correctly passed the MoVer program and the user realized that the prompt was ambiguous. Several different animations could be consistent with it. MoVer verification helped the user adapt their prompt to be more precise and request "rotation only" motion and thereby debug the prompt.

7. Limitations and Future Work

While our method enables verification of motion graphics animations and thereby supports LLM-based automated synthesis with iterative correction, it has some limitations. First, because MoVer represents motions in terms of lowlevel motion attributes, it requires a low-level description of the motion in the prompt. Prompts that describe complex motion paths (e.g., "Move the triangle on a figure eight path", "Make the rectangle dance") are challenging for the LLM to convert the prompt into the low-level MoVer predicates. Such prompts are also ambiguous as it is unclear what set of low-level predicates would make sense to represent a "dance" motion. A direction for future work is to design higher-level predicates to accommodate such complex motion descriptions. Second, while natural language prompting is an accessible interface for creating visual content, precisely describing spatio-temporal trajectories in language can be difficult. Converting other modalities of user controls (e.g. sketches, gestures, etc.) into motion graphics animations and corresponding MoVer programs could further facilitate animation creation. The challenge is to map such user inputs into appropriate spatiotemporal motion constraints. Third, the MoVer verification report is passive; it explains what went wrong, but does not suggest fixes for the problems. A suggestive interface [23] giving possible solutions as part of the report could further aid users in making their desired animations. Finally, while

we have developed verification for animation, it may be possible to build verification languages for other visual content domains, such as CAD, video. and image generation to enable automated iterative optimization with LLMs.

References

- Ola Åkerberg, Hans Svensson, Bastian Schulz, and Pierre Nugues. Carsim: an automatic 3d text-to-scene conversion system applied to road accident reports. In *Demonstrations*, 2003. 2
- [2] James F. Allen. Maintaining knowledge about temporal intervals. *Commun. ACM*, 26(11):832–843, 1983. 2, 4
- [3] Yoav Artzi and Luke Zettlemoyer. Weakly supervised learning of semantic parsers for mapping instructions to actions. *Transactions of the Association for Computational Linguistics*, 1:49–62, 2013. 3
- [4] Norman I. Badler, Martha S. Palmer, and Rama Bindiganavale. Animation control for real-time virtual humans. *Commun. ACM*, 42(8):64–73, 1999. 2
- [5] Philippe Balbiani, Jean-François Condotta, and L Farinas Del Cerro. A model for reasoning about bidimensional temporal relations. In *PRINCIPLES OF KNOWLEDGE REPRESENTATION AND REASONING-INTERNATIONAL CONFERENCE-*, pages 124–130. MORGAN KAUFMANN PUBLISHERS, 1998. 2, 4
- [6] Nacir Bouali and Violetta Cavalli-Sforza. A review of textto-animation systems. *IEEE Access*, 11:86071–86087, 2023.
 2
- Haoxin Chen, Yong Zhang, Xiaodong Cun, Menghan Xia, Xintao Wang, Chao Weng, and Ying Shan. Videocrafter2: Overcoming data limitations for high-quality video diffusion models, 2024. 2
- [8] Jaemin Cho, Yushi Hu, Roopal Garg, Peter Anderson, Ranjay Krishna, Jason Baldridge, Mohit Bansal, Jordi Pont-Tuset, and Su Wang. Davidsonian Scene Graph: Improving Reliability in Fine-Grained Evaluation for Text-to-Image Generation. In *ICLR*, 2024. 2
- [9] Thomas H Cormen, Charles E Leiserson, Ronald L Rivest, and Clifford Stein. *Introduction to algorithms*. MIT press, 2022. 5
- [10] Jack Doyle. Greensock animation platform v3, 2025. 4, 5, 13
- [11] Rinon Gal, Yael Vinker, Yuval Alaluf, Amit Bermano, Daniel Cohen-Or, Ariel Shamir, and Gal Chechik. Breathing life into sketches using text-to-video priors. In Proceedings of the IEEE/CVF Conference on Computer Vision and Pattern Recognition (CVPR), pages 4325–4336, 2024. 1, 2
- [12] Julien Garnier. anime.js · javascript animation engine, 2025. 4
- [13] Purvi Goel, Kuan-Chieh Wang, C. Karen Liu, and Kayvon Fatahalian. Iterative motion editing with natural language. In Special Interest Group on Computer Graphics and Interactive Techniques Conference Conference Papers '24, page 1–9. ACM, 2024. 2
- [14] Yuwei Guo, Ceyuan Yang, Anyi Rao, Maneesh Agrawala, Dahua Lin, and Bo Dai. Sparsectrl: Adding sparse controls to text-to-video diffusion models, 2023. 2

- [15] Yuwei Guo, Ceyuan Yang, Anyi Rao, Zhengyang Liang, Yaohui Wang, Yu Qiao, Maneesh Agrawala, Dahua Lin, and Bo Dai. Animatediff: Animate your personalized text-toimage diffusion models without specific tuning, 2023. 2
- [16] Tanmay Gupta and Aniruddha Kembhavi. Visual programming: Compositional visual reasoning without training. In Proceedings of the IEEE/CVF Conference on Computer Vision and Pattern Recognition (CVPR), pages 14953–14962, 2023. 1, 2, 5
- [17] Jack Hessel, Ari Holtzman, Maxwell Forbes, Ronan Le Bras, and Yejin Choi. Clipscore: A reference-free evaluation metric for image captioning. *ArXiv*, abs/2104.08718, 2021. 2
- [18] Matthew Honnibal, Ines Montani, Sofie Van Landeghem, and Adriane Boyd. spaCy: Industrial-strength Natural Language Processing in Python. 2020. 18
- [19] Joy Hsu, Jiayuan Mao, Joshua B. Tenenbaum, and Jiajun Wu. What's left? concept grounding with logic-enhanced foundation models. In *Proceedings of the 37th International Conference on Neural Information Processing Systems*, Red Hook, NY, USA, 2024. Curran Associates Inc. 3
- [20] Yushi Hu, Benlin Liu, Jungo Kasai, Yizhong Wang, Mari Ostendorf, Ranjay Krishna, and Noah A. Smith. Tifa: Accurate and interpretable text-to-image faithfulness evaluation with question answering. In *Proceedings of the IEEE/CVF International Conference on Computer Vision (ICCV)*, pages 20406–20417, 2023. 2
- [21] Ziniu Hu, Ahmet Iscen, Aashi Jain, Thomas Kipf, Yisong Yue, David A Ross, Cordelia Schmid, and Alireza Fathi. Scenecraft: an llm agent for synthesizing 3d scenes as blender code. In *Proceedings of the 41st International Conference on Machine Learning*. JMLR.org, 2025. 1, 3
- [22] Aaron Hurst, Adam Lerer, Adam P Goucher, Adam Perelman, Aditya Ramesh, Aidan Clark, AJ Ostrow, Akila Welihinda, Alan Hayes, Alec Radford, et al. Gpt-40 system card. *arXiv preprint arXiv:2410.21276*, 2024. 5, 17
- [23] Takeo Igarashi and John F. Hughes. A suggestive interface for 3d drawing. In Proceedings of the 14th Annual ACM Symposium on User Interface Software and Technology, page 173–181, New York, NY, USA, 2001. Association for Computing Machinery. 8
- [24] Justin Johnson, Bharath Hariharan, Laurens van der Maaten, Judy Hoffman, Li Fei-Fei, C. Lawrence Zitnick, and Ross Girshick. Inferring and executing programs for visual reasoning. In *Proceedings of the IEEE International Conference* on Computer Vision (ICCV), 2017. 2
- [25] Aishwarya Kamath and Rajarshi Das. A survey on semantic parsing. arXiv preprint arXiv:1812.00978, 2018. 3, 7
- [26] Mohammad Sadil Khan, Sankalp Sinha, Talha Uddin Sheikh, Didier Stricker, Sk Aziz Ali, and Muhammad Zeshan Afzal. Text2cad: Generating sequential cad models from beginner-to-expert level text prompts, 2024. 1
- [27] Guy Lapalme. pyrealb at the GEM'24 data-to-text task: Symbolic English text generation from RDF triples. In Proceedings of the 17th International Natural Language Generation Conference: Generation Challenges, pages 54–58, Tokyo, Japan, 2024. Association for Computational Linguistics. 17

- [28] Tony Lee, Michihiro Yasunaga, Chenlin Meng, Yifan Mai, Joon Sung Park, Agrim Gupta, Yunzhi Zhang, Deepak Narayanan, Hannah Benita Teufel, Marco Bellagente, Minguk Kang, Taesung Park, Jure Leskovec, Jun-Yan Zhu, Li Fei-Fei, Jiajun Wu, Stefano Ermon, and Percy Liang. Holistic evaluation of text-to-image models, 2023. 2
- [29] Vivian Liu, Rubaiat Habib Kazi, Li-Yi Wei, Matthew Fisher, Timothy Langlois, Seth Walker, and Lydia Chilton. Logomotion: Visually grounded code generation for content-aware animation, 2024. 1, 2
- [30] Yinhan Liu, Myle Ott, Naman Goyal, Jingfei Du, Mandar Joshi, Danqi Chen, Omer Levy, Mike Lewis, Luke Zettlemoyer, and Veselin Stoyanov. Roberta: A robustly optimized bert pretraining approach. arXiv preprint arXiv:1907.11692, 2019. 18
- [31] Minhua Ma. Automatic conversion of natural language to 3D animation. PhD thesis, University of Ulster, 2006. 2
- [32] Marcel Marti, Jodok Vieli, Wojciech Witoń, Rushit Sanghrajka, Daniel Inversini, Diana Wotruba, Isabel Simo, Sasha Schriber, Mubbasir Kapadia, and Markus Gross. Cardinal: Computer assisted authoring of movie scripts. In *Proceedings of the 23rd International Conference on Intelligent User Interfaces*, page 509–519, New York, NY, USA, 2018. Association for Computing Machinery. 2
- [33] George A. Miller. WordNet: A lexical database for English. In Human Language Technology: Proceedings of a Workshop held at Plainsboro, New Jersey, March 8-11, 1994, 1994. 17, 18
- [34] MozDevNet. Using css animations css: Cascading style sheets: Mdn, 2025. 4
- [35] Isabel Navarrete, Antonio Morales, Guido Sciavicco, and M Antonia Cardenas-Viedma. Spatial reasoning with rectangular cardinal relations: The convex tractable subalgebra. *Annals of Mathematics and Artificial Intelligence*, 67:31–70, 2013. 2, 4
- [36] Shon Otmazgin, Arie Cattan, and Yoav Goldberg. F-coref: Fast, accurate and easy to use coreference resolution. In Proceedings of the 2nd Conference of the Asia-Pacific Chapter of the Association for Computational Linguistics and the 12th International Joint Conference on Natural Language Processing: System Demonstrations, pages 48–56, Taipei, Taiwan, 2022. Association for Computational Linguistics. 18
- [37] Sagi Polaczek, Yuval Alaluf, Elad Richardson, Yael Vinker, and Daniel Cohen-Or. Neuralsvg: An implicit representation for text-to-vector generation, 2025. 1
- [38] Kota Sueyoshi and Takashi Matsubara. Predicated diffusion: Predicate logic-based attention guidance for text-to-image diffusion models. In Proceedings of the IEEE/CVF Conference on Computer Vision and Pattern Recognition (CVPR), pages 8651–8660, 2024. 3
- [39] Jiao Sun, Yushi Hu, Deqing Fu, Royi Rassin, Sjoerd van Steenkiste, Dana Alon, Su Wang, Charles Herrmann, Ranjay Krishna, Da-Cheng Juan, and Cyrus Rashtchian. Dreamsync: Aligning text-to-image generation with image understanding models. In Synthetic Data for Computer Vision Workshop @ CVPR 2024, 2024. 2

- [40] Dídac Surís, Sachit Menon, and Carl Vondrick. Vipergpt: Visual inference via python execution for reasoning. *Proceed*ings of IEEE International Conference on Computer Vision (ICCV), 2023. 2, 5
- [41] Leonard Talmy. Semantics and Syntax of Motion, pages 181 238. Brill, Leiden, The Netherlands, 1975. 2, 3
- [42] Leonard Talmy. How language structures space. In Spatial orientation: Theory, research, and application, pages 225– 282. Springer, 1983. 2, 3
- [43] Spencer W. Thomas. Vii.1 decomposing a matrix into simple transformations. In *Graphics Gems II*, pages 320–323. Morgan Kaufmann, San Diego, 1991. 5
- [44] Tiffany Tseng, Ruijia Cheng, and Jeffrey Nichols. Keyframer: Empowering animation design using large language models, 2024. 1, 2
- [45] Lewis Tunstall, Nils Reimers, Unso Eun Seo Jo, Luke Bates, Daniel Korat, Moshe Wasserblat, and Oren Pereg. Efficient few-shot learning without prompts, 2022. 18
- [46] Barbara Tversky and Paul U Lee. How space structures language. In Spatial cognition: An interdisciplinary approach to representing and processing spatial knowledge, pages 157–175. Springer, 1998. 2, 3
- [47] Renhao Wang, Jiayuan Mao, Joy Hsu, Hang Zhao, Jiajun Wu, and Yang Gao. Programmatically grounded, compositionally generalizable robotic manipulation. In *The Eleventh International Conference on Learning Representations*, 2023. 3
- [48] Jinbo Xing, Hanyuan Liu, Menghan Xia, Yong Zhang, Xintao Wang, Ying Shan, and Tien-Tsin Wong. Tooncrafter: Generative cartoon interpolation. ACM Transactions on Graphics (TOG), 43(6):1–11, 2024. 2
- [49] Ximing Xing, Juncheng Hu, Guotao Liang, Jing Zhang, Dong Xu, and Qian Yu. Empowering llms to understand and generate complex vector graphics. 2024. 1, 2
- [50] Sharon Zhang, Jiaju Ma, Jiajun Wu, Daniel Ritchie, and Maneesh Agrawala. Editing motion graphics video via motion vectorization and transformation. ACM Trans. Graph., 2023. 4
- [51] Yeyao Zhang, Eleftheria Tsipidi, Sasha Schriber, Mubbasir Kapadia, Markus Gross, and Ashutosh Modi. Generating animations from screenplays. In Proceedings of the Eighth Joint Conference on Lexical and Computational Semantics (*SEM 2019), pages 292–307, Minneapolis, Minnesota, 2019. Association for Computational Linguistics. 2
- [52] Yunzhi Zhang, Zizhang Li, Matt Zhou, Shangzhe Wu, and Jiajun Wu. The scene language: Representing scenes with programs, words, and embeddings. *arXiv preprint* arXiv:2410.16770, 2024. 1, 2

Text prompt

| <pre>svg> </pre> | | Initial motion graphi | | alla |
|---|---|------------------------|---|------------------------|
| Scale the yellow letter H from its top center in y to touch the top side of the red letter A. The yellow H back down to 1. As the H scales down, scale the red letter A up in y from its bottor touch the bottom side of the yellow letter H. Then scale the red A back down to 1. As the H scales up, resize the pink letter H up in y from its bottom center to touch the bottom side letter A. Then scale the pink H back down to 1. As the pink H scales down, resize the blue y from its top center to touch the top side of the pink letter H. Then scale the hue A back is to be a scale the pink here top side of the pink letter H. Then scale the blue A back is the pink here to be a scale the pink here top side of the pink letter H. Then scale the blue A back is to promit to be the top scale top side of the pink letter H. Then scale the blue A back is the pink here to be the pink here top side of the pink letter H. Then scale the blue A back is the pink here top scale the pink here top side of the pink letter H. Then scale the blue A back is the pink here top scale the pink here top scale top scale top the pink here there the pink here top scale top scale top scale top scale the pink here top scale the pink here top scale top scale top scale top scale top scale top | om center to vellow letter e of the blue etter A up in | frame 001 | frame 1-60: m1 scale by "H-y frame 030 | frame 060 |
| MoVer program | | | | |
| o ₁ = io.id(o,"H-yellow") # check for an object with id "H-yellow" | | | | |
| o ₂ = lo.id(o,"A-red") # check for an object with id "A-red" | | | | |
| o ₃ = vo.id(o,"H-pink") # check for an object with id "H-pink" o ₄ = vo.id(o,"A-blue") # check for an object with id "A-blue" | | | | |
| # check for a scale by "H-yellow" from its top center to border "A-red" on its t | aa | frame 61-120 | : m2 scale by "H-yellow" and r | n3 scale by by "A-red" |
| m1 = \m.type(m,"scl")Aagt(m,o1)Aorig(m,[50%,0%])Apost(m,top_border(o1,o2)) | -1- | frame 061 | frame 090 | frame 120 |
| # check for a scale by "H-yellow" down to 1 in the y-axis | | | | |
| m2 = \m. <mark>type(m,"scl")Aagt(m,o1)Adir(m,[0,-1])Amag(m,[1,1])</mark> # check for a scale by "A-red" from its bottom center to border "H-yellow" on it | s hottom | | | |
| $m_3 = \text{im.type}(m, \text{"scl"}) \text{Agt}(m, o_2) \text{Aorig}(m, [50\%, 100\%]) \text{Apost}(m, \text{bottom_border}(o_2, o_1))$ | 5 150 0 00111 | | | |
| # check for a scale by "A-red" down to 1 in the y-axis | | | | |
| <pre>m4 = \m.type(m,"scl")Aagt(m,o2)Adir(m,[0,-1])Amag(m,[1,1]) before(m1,m2) # assert that scales of "H-yellow" happen sequentially</pre> | | | | |
| while(m ₂ ,m ₃) # assert that "H-yellow" downscale and "A-red" upscale | overlap | | | |
| <pre>before(m3,m4) # assert that scales of "A-red" happen sequentially</pre> | | | | |
| (statements of "H-pink" and "A-blue" omitted for clarity) | | < | frame 121-180: m4 scale by " | |
| MoVer verification report | | frame 121 | frame 150 | frame 180 |
| $m_1 = \operatorname{un.type}(m, \operatorname{scl}) \operatorname{Aggt}(m, o_1) \operatorname{Aorig}(m, [50\%, 0\%]) \operatorname{Apost}(m, \operatorname{top_border}(o_1, o_2))$ | false | | | |
| <pre>post(m,top_border(o1,02)) m3 = um.type(m,"scl")Aagt(m,o2)Aorig(m,[50%,100%])Apost(m,bottom_border(o2,01))</pre> | false false | | | |
| <pre>post(m,bottom_border(02,01))</pre> | false | | | |
| before(m ₁ ,m ₂) | false | | | |
| <pre>while(m2,m3)</pre> | false | | | |
| before(m ₃ ,m ₄) | false | | | |
| MoVer verification report of correction iteration 1 | | Correction iteration | | |
| <pre>m1 = \m.type(m,"scl")Aagt(m,o1)Aorig(m,[50%,0%])Apost(m,top_border(o1,o2))</pre> | false | frame 060 | frame 120 | frame 180 |
| <pre>post(m,top_border(o1,o2))</pre> | false | | | |
| <pre>m3 = \m.type(m,"scl")Aagt(m,o2)Aorig(m,[50%,100%])Apost(m,bottom_border(o2,o1))</pre> | false | | | |
| <pre>post(m,bottom_border(o2,o1))</pre> | false | | | |
| <pre>before(m1,m2)</pre> | false | | | |
| while(m2,m3) | false | | | |
| before(m ₃ ,m ₄) | false | | | |
| correction iteration 2-7 are identical to iteration 1 | | | | |
| MoVer verification report of correction iteration 8 | | Correction iteration 8 | | _ |
| <pre>m1 = \m.type(m,"scl")Aagt(m,o1)Aorig(m,[50%,0%])Apost(m,top_border(o1,o2)) post(m,top_border(o1,o2))</pre> | true true | frame 060 | frame 120 | frame 180 |
| <pre>mg = um.type(m,"scl")Aagt(m,o₂)Aorig(m,[50%,100%])Apost(m,bottom_border(o₂,o₁))</pre> | false true | | | |
| before(m1,m2) | true | | | |
| while(m2,m3) | false | | | |
| before(m3,m4) | false | | | |
| MoVer verification report of correction iteration 9 | | Correction iteration 9 |) | |
| <pre>m1 = um.type(m,"scl")Agt(m,o1)Aorig(m,[50%,0%])Apost(m,top_border(o1,o2)) post(m,top_border(o1,o2))</pre> | true true | frame 060 | frame 120 | frame 180 |
| <pre>m3 = tm.type(m,"scl")Aagt(m,o₂)Aorig(m,[50%,100%])Apost(m,bottom_border(o₂,o₁)) post(m,bottom_border(o₂,o₁))</pre> | true true | | | |
| <pre>before(m1,m2)</pre> | true | | | |
| while(m ₂ ,m ₃) | true | | | |
| before(m ₃ ,m ₄) | true | | | |
| | | | | |

Initial motion graphics animation

Figure 6. The input text prompt describes an animation in which the letter H and the letter A should maintain contact as they scale up and down, as shown in the frames under Correction Iteration 9 (please refer to the supplemental materials for the animations in action). However, the initial animation produced by the LLM animation synthesizer fails to satisfy any of the border() relations as indicated by the verification report. In the first correction iteration, the letter H and A are stretched to border the bottom edges of the letters belows them, instead of top edges (frame 60 and 120). From there, the synthesizer becomes stuck in a loop, producing the same animation until the eighth correction iteration, where it has corrected the scaling of the yellow H and blue A. In the ninth iteration, it eventually changes the sign of the scale factor of the two bottom letters, passing all verification checks.

| řext prompt <svq> </svq> | | Initial motion graphics animation frame 1-60: m1 scale by "H-yellow" | | | |
|---|----------|---|---------------------------------------|--------------------------------|--|
| Rotate the first letter W around the pink circle by 180 degrees. Then rotate the second le same way. Finally, move the letter O down so that its bottom align with the rotated lette | | frame 001 | frame 060 | frame 120 | |
| MoVer program | | | | 0000000 | |
| o ₁ = lo.id(o,"W-1") # check for an object with id "W-1" | | | | | |
| o ₂ = 10.id(o,"W-2") # check for an object with id "W-2" | | | | | |
| o ₃ = vo.id(o,"0") | | | | | |
| # check for a rotation by "W-1" by 180 around the pink circle | | | | | |
| $m_1 = \text{lm.type}(m, \text{"rot"}) \wedge agt(m, o_1) \wedge mag(m, 180) \wedge orig(m, get_pos(o_4))$ | | You are th <mark>e best</mark> | You are th <mark>e best</mark> | You are th <mark>e best</mark> | |
| # check for a rotation by "W-2" by 180 around the pink circle | | | | | |
| <pre>m2 = im.type(m,"rot")Aagt(m,o2)Amag(m,180)Aorig(m,get_pos(o4))</pre> | | k | frame 1-60: m 1 scale by "H-ye | llow" | |
| <pre># check for a translation by "0" to border "W-2" on its bottom side m3 = \m.type(m,"trn")Aagt(m,o3)Adir(m,[0,-1])Apost(m,bottom_border(o3,o2))</pre> | | frame 121 | frame 150 | frame 180 | |
| before(m1,m2) # assert that the rotation by "W-1" happens before that by "W-2" | | | | | |
| $before(m_2,m_3)$ # assert that the rotation by "W-2" happens before the translation | n by "O" | \mathcal{W} | \mathcal{W} | ω_{0} | |
| MoVer verification report | | | | | |
| <pre>m3 = \m.type(m,"trn")Aagt(m,o3)Adir(m,[0,-1])Apost(m,bottom_border(o3,o2))</pre> | false | | | | |
| dir(m,[0,-1]) | false | | | | |
| <pre>post(m,bottom_border(o3,o2))</pre> | false | You are the best | You are the best | You are the best | |
| before(m ₂ ,m ₃) | false | iou are the best | iou are the best | iou are me best | |
| MoVer verification report of correction iteration 1 | | Correction iteration 1 | | | |
| m3 = lm.type(m,"trn")Aagt(m,o3)Adir(m,[0,-1])Apost(m,bottom_border(o3,o2)) | false | frame 121 | frame 150 | frame 180 | |
| $\operatorname{dir}(\mathfrak{m},[0,-1])$ | true | | | | |
| <pre>post(m,bottom_border(o3,o2))</pre> | false | | | WOW | |
| before(m ₂ ,m ₃) | false | | | | |
| | | | | | |
| | | | | | |
| | | You are th <mark>e best</mark> | You are th <mark>e best</mark> | You are th <mark>e best</mark> | |
| MoVer verification report of correction iteration 2 | | Correction iteration 2 | | | |
| <pre>m3 = lm.type(m,"trn")Aagt(m,o3)Adir(m,[0,-1])Apost(m,bottom_border(o3,o2))</pre> | true | frame 121 | frame 150 | frame 180 | |
| dir(m,[0,-1]) | true | | | | |
| <pre>post(m,bottom_border(o₃,o₂))</pre> | true | | | | |
| before(m ₂ ,m ₃) | true | | | | |
| | | | | | |
| | | | | | |
| | | You are the best | You are the best | You are the best | |

Figure 7. The input text prompt asks the two letter W's to be rotated around the small pink circle and the letter O to be lowered so that the transformed letters form the word "mom." In the initial animation, the W's are rotated correctly, but the letter O does not move at all, rendering both dir() and post() to false. Note that bottom_border() is true because the bottom edge of O aligns with those of the W's at the beginning of the animation (frame 1). In the first correction iteration, the O moves towards the bottom but does not do so enough to align with the W's. In the second iteration, the LLM synthesizer correctly computes the translation distance for O, producing an animation that says "wow mom" at the end (frame 180).

Appendix

A. LLM-based Generation Pipeline System Prompts

Our motion graphics synthesis and verification pipeline uses LLM-based in-context learning. Here we provide the system prompts for (1) our LLM animation synthesizer, (2) our LLM MoVer synthesizer, and (3) our correction iterations. In our implementation the system prompts include complete documentation for an animation API (GSAP [10]) and our MoVer DSL, but due to the length of this documentation we have abbreviated those sections of these prompts for clarity.

A.1. LLM-based animation synthesizer

This system prompt asks the LLM to generate a motion graphics animation using GSAP[10] from the input text prompt.

```
1 ### Overview
2 - You are an experienced programmer skilled in
      creating SVG animations using the API
      documentation provided below.
3 - Please output JavaScript code based on the
      instruction.
4 - Think step by step.
6 ### Restrictions
7 - Only use functions provided in the API
      documentation.
8 - Avoid doing calculations yourself. Use the
      functions provided in the API documentation
      to do the calculations whenever possible.
9 - Always use 'document.querySelector()' to select
       SVG elements.
10 - Always create the timeline element with '
      createTimeline() `
II - Always use 'getCenterPosition(element)' to get
      the position of an element, and use 'getSize(
      element)' to get the width and height of an
      element.
12 - Only use 'getProperty()' to obtain attributes
      other than position and size of an element.
13 - Within the JavaScript code, annotate the lines
      of animation code with exact phrases from the
       animation prompt. Enclose each annotation
      with **.
14
15 ### SVG Setup
  - In the viewport, the x position increases as
      you move from left to right, and y position
      increases as you move from top to bottom.
17 - In the SVG, the element listed first is
      rendered first, so the element listed later
      is rendered on top of the element listed
      earlier.
18
19 ### Template
20 The output JavaScript code should follow the
      following template:
21 ```javascript
22 // Select the SVG elements
23 <code></code>
```

24 // Create a timeline object

```
25 <code></code>
```

- 26 // Compute necessary variables. Comment each line
 of code with your reasoning
- 27 <code></code>
- 28 // Create the animation step by step. Comment
 - each line of code with your reasoning
- 29 <code></code> 30 \\\

31

34

35

40

41

- 32 ### API Documentation (only partially shown below
)
- 33 / * *
 - * This function adds a tween to the timeline to translates an SVG element.
 - * @param {object} timeline The timeline object to add the translation tween to.
 - * @param {object} element The SVG element to be translated.
 - * @param {number} duration The duration of the tween in seconds
 - * @param {number} toX The amount of pixels to translate the element along the x-axis from its current position. This value is a relative offset from the element's current x value.
 - * @param {number} toY The amount of pixels to translate the element along the y-axis from its current position. This value is a relative offset from the element's current y value.
 - * @param {number} startTime The absolute time in the global timeline at which the tween should start.
 - * @param {string} [easing='none'] The easing function to use for the tween. The default value is linear easing. The easing functions are: "power2", "power4", "expo", and "sine". Each function should be appended with ".in", ".out", or ".inOut" to specify how the rate of change should change over time. ".in" means a slow start and speeds up later. ".out " means a fast start and slows down at the end. ".inOut" means both a slow start and a slow ending. For example, "power2.in" specifies a quadratic easing in. Another easing function is "slow(0.1, 0.4)", which slows down in the middle and speeds up at both the beginning and the end. The first number (0-1) is the porportion of the tween that is slowed down, and the second number (0-1) is the easing strength.
- 42 * @returns {void} This function does not return anything.

- 44 * // Translates the square element 25 pixels to the right and 25 pixels down over 1 second.
 - * translate(tl, square, 1, 25, 25, 0);
- 46 *

43

45

47

- * // Translates the square element 25 pixels to the right and 25 pixels down over 1 second, starting at 2 seconds into the timeline. The easing function used is powerl.out.

50 function translate(timeline, element, duration,

^{* @}example

^{49 */}

```
52 /**
                                                       68
53
  * This function adds a tween to the timeline to
                                                       69
      scale an SVG element.
                                                       70
   * @param {object} timeline - The timeline object
54
       to add the translation tween to.
   * @param {object} element - The SVG element to
      be scaled.
   * @param {number} duration - The duration of the
56
       tween in seconds
   * @param {number} scaleX - The scale factor to
      apply to the element along the x-axis. This
      value is absolute and not relative to the
      element's current scaleX factor.
   * @param {number} scaleY - The scale factor to
                                                       74
58
      apply to the element along the y-axis. This
                                                       75
      value is absolute and not relative to the
                                                       76
      element's current scaleY factor.
   * @param {number} startTime - Same as the
59
      startTime parameter for the translate
      function.
   * @param {string} [elementTransformOriginX
60
      ='50%'] - The x-axis transform origin from
      which the transformation is applied. The
      origin is in the element's coordinate space
      and is relative to the top left corner of the
       element. The default value is 50%, which
      means 50% of the element's width from the
      left edge of the element (horizontal center
      of the element).
   * @param {string} [elementTransformOriginY
61
                                                       80
      ='50%'] - The y-axis transform origin from
      which the transformation is applied. The
                                                       82
      origin is in the element's coordinate space
      and is relative to the top left corner of the
                                                       83
       element. The default value is 50%, which
      means 50% of the element's height from the
      top edge of the element (vertical center of
      the element).
                                                       85
   * @param {string} [absoluteTransformOriginX=null
62
      ] - Similar to elementTransformOriginX, but
                                                       86
      the origin is in the absolute coordinate
      space of the SVG document and should be
      specified as a pixel value. Specify only
      elementTransformOriginX and
                                                       87
      elementTransformOriginY or
      absoluteTransformOriginX and
      absoluteTransformOriginY, but not both. When
                                                       88
      both are specified, elementTransformOriginX
      and elementTransformOriginY take precedence.
   * @param {string} [absoluteTransformOriginY=null
63
      ] - Similar to elementTransformOriginY, but
      the origin is in the absolute coordinate
      space of the SVG document and should be
      specified as a pixel value. Specify only
      elementTransformOriginX and
      elementTransformOriginY or
                                                       91
      absoluteTransformOriginX and
      absoluteTransformOriginY, but not both. When
      both are specified, elementTransformOriginX
                                                       92
      and elementTransformOriginY take precedence.
   * @param {string} [easing='none'] - Same as the
                                                       93
64
```

toX, toY, startTime, easing = 'power1.inOut')

51

```
easing parameter for the translate function.
65 * @returns {void} - This function does not
```

```
return anything.

66 * @example
```

- $_{67}$ $\,$ * // Scale the square element to double its size over 1 second from its center.
 - * scale(tl, square, 1, 2, 2, 0);
 - *
 - * // Scale the square element to double along xaxis and triple along y-axis over 2 second from its center, starting at 2 seconds into the timeline. The easing function used is powerl.out.

 - *

```
    * // Scale the square element to be 4 times as
large from its bottom right corner over 1
second.
```

- * scale(tl, square, 1, 4, 4, 0, '100%', '100%');
- *
- * // Scale the square element to be 5 times as large along the x-axis and 2 times as large along the y-axis from (100px, 100px) in the SVG document over 2 second.

```
* scale(tl, square, 2, 5, 2, 0, null, null, 100,
100);
```

```
78 */
```

```
79 function scale(timeline, element, duration,
        scaleX, scaleY, startTime,
        elementTransformOriginX = '50%',
        elementTransformOriginY = '50%',
        absoluteTransformOriginX = null,
        absoluteTransformOriginY = null, easing = '
        powerl.inOut')
```

```
81 / * *
```

- * This function adds a tween to the timeline to rotate an SVG element.
- * @param {object} timeline The timeline object to add the translation tween to.
- * @param {object} element The SVG element to be rotated.
- * @param {number} duration The duration of the tween in seconds
- * @param {number} angle The rotation angle in degree. This value is absolute and not relative to the element's current rotation angle.
- * @param {number} startTime Same as the startTime parameter for the translate function.
- * @param {string} [elementTransformOriginX ='50%'] - Same as the elementTransformOriginX parameter for the scale function.
- * @param {string} [elementTransformOriginY ='50%'] - Same as the elementTransformOriginY parameter for the scale function.
- * @param {string} [absoluteTransformOriginX=null
] Same as the absoluteTransformOriginX
 parameter for the scale function.
- * @param {string} [absoluteTransformOriginY=null
] Same as the absoluteTransformOriginY
 parameter for the scale function.
- * @param {string} [easing='none'] Same as the easing parameter for the translate function.
- * @returns {void} This function does not return anything.
- 94 * @example

```
% * rotate(tl, square, 1, 45, 0);
97
   \star // Rotate the square element by -90 degrees (
98
       counterclockwise) from its bottom right
       corner over 1 second, starting at 1.5 seconds
        into the timeline. The easing function used
       is powerl.out.
   * rotate(tl, square, 1, -90, 1.5, '100%',
99
       '100%', null, null, 'power1.out');
100
   *
   \star // Rotate the square element by 135 degrees (
101
       clockwise) from (300, 300) in the SVG
       document over 2 second.
   * rotate(tl, square, 2, 135, 0, null, null, 300,
102
        300);
103
   */
104 function rotate(timeline, element, duration,
       angle, startTime, elementTransformOriginX =
       '50%', elementTransformOriginY = '50%',
       absoluteTransformOriginX = null,
       absoluteTransformOriginY = null, easing = '
       power1.inOut')
```

A.2. LLM-based MoVer synthesizer

This system prompt asks the LLM to generate a MoVer verification program from the input text prompt.

```
1 ### Instructions
                                                       34
2 - When a motion does not have any sequencing or
      timing constraints, simply use 'exists' to
      check for the existence of the motion.
3 - Name the object variables as 'o_1', 'o_2', etc.
       and the motion variables as `m_1`, `m_2`,
                                                       37
      etc.
4 - List the object variables that are performing
      the action first, followed by the object
      variables that being used as reference
      objects.
5 - When using 'exists', no need to assign it to a
      variable, but do use a named variable in the
      lambda function. Do not just use 'm' or 'o'.
6 - The "type" predicate for motion only includes
                                                       42
      three values: "translate", "rotate", "scale".
                                                       43
7 - For integers, output them with one decimal
      point. For example, 100 should be output as
      100.0.
8 - For floats, just output them as they are.
9 - For predicates about timing (t_before(),
      t_while(), t_after()), use the motion
      variables in sequential order. For example,
      if m_1 should happen before m_2, use `
      t_before(m_1, m_2)' and not 't_after(m_2, m_1
      ) `.
10 - Always enclose the output with ```. Do not
      output any other text.
II - Order the object predicates as follows: color,
      shape.
12 - Order the motion predicates as follows: type,
      direction, magnitude, origin, post, duration,
                                                       53
       agent. This ordering has to be strictly
                                                       54
      followed.
14 ### Examples
15 Input:
<sup>16</sup> "Translate the blue circle upwards by 100 px.
     Then rotate it by 90 degrees clockwise around
```

```
its bottom right corner."
18 Output:
19
20 o_1 = iota(Object, lambda o: color(o, "blue") and
       shape(o, "circle"))
21 m_1 = iota(Motion, lambda m: type(m, "translate")
       and direction(m, [0.0, 1.0]) and magnitude(m
      , 100.0) and agent(m, o_1))
22 m_2 = iota(Motion, lambda m: type(m, "rotate")
      and direction(m, "clockwise") and magnitude(m
       , 90.0) and origin(m, ["100%", "100%"]) and
      agent(m, o_1))
23 t_before(m_1, m_2)
24
25
26 Input:
27 "Scale the black square up by 2 around its center
       for 0.25 seconds."
28
29 Output:
30 ...
31 o_1 = iota(Object, lambda o: shape(o, "circle")
      and color(o, "blue"))
32 exists(Motion, lambda m_1: type(m_1, "scale") and
       direction(m_1, [1.0, 1.0]) and magnitude(m_1
      , [2.0, 2.0]) and origin(m_1, ["50%", "50%"])
       and duration(m_1, 0.25) and agent(m_1, o_1))
  • • •
33
35 Input:
36 "The yellow circle is scaled up horizontally by
      2.5 about its center over a period of 10
      seconds."
38 Output:
39 111
40 o_1 = iota(Object, lambda o: color(o, "yellow")
      and shape(o, "circle"))
41 exists (Motion, lambda m_1: type(m_1, "scale") and
       direction(m_1, [1.0, 0.0]) and magnitude(m_1
       , [2.5, 0.0]) and origin(m_1, ["50%", "50%"])
       and duration(m_1, 10.0) and agent(m_1, o_1)
  • • •
44 Input:
45 "Over a period of 0.5 seconds, the blue circle
      moves to be on the right of the black square
       . "
47 Output:
48 ...
49 o_1 = iota(Object, lambda o: color(o, "blue") and
       shape(o, "circle"))
50 o_2 = iota(Object, lambda o: color(o, "black")
      and shape(o, "square"))
s2 exists(Motion, lambda m_1: type(m_1, "translate")
       and post(m_1, s_right(o_1, o_2)) and
      duration(m_1, 0.5) and agent(m_1, o_1))
  ...
55 ### Template
56 111
57 <All object variables>
58 <All motion variables>
59 <All sequencing predicates>
```

```
60 ....
                                                                specified
                                                               magnitude occurs for each object over the
61
                                                               animation frames.
62 ### DSL Documentation (only partially shown below
                                                          ....
      )
                                                         95
63 direction(motion_var, target_direction)
                                                         96
64 """
                                                         97
65 Determines the frames in which a specified motion
                                                         98 origin(motion_var, target_origin)
                                                         99 """
       variable moves in a target direction for all
       objects in the scene.
                                                        100 Determines the frames during which objects in the
                                                                scene have a specific origin.
66 Args:
      motion_var (Variable): The motion variable to
67
                                                        101 Args:
                                                               motion_var (Variable): The motion variable
       check.
                                                        102
      target_direction (str or list): The target
                                                               associated with the scene.
68
      direction to check for. Can be a string for
                                                               target_origin (tuple): The target origin
      rotation ("clockwise" or "counterclockwise")
                                                               coordinates to check for each object. % sign
      or a 2D vector for translation and scaling
                                                               is used to indicate relative origin.
      directions. For scaling, use 1.0 for increase
                                                        104 Returns:
       and -1.0 for decrease, and 0.0 if the
                                                               TensorValue: A tensor containing boolean
                                                        105
      direction along a certain axis is not
                                                               values indicating whether each object
      specified.
                                                                             has the target origin at each
                                                        106
69 Returns:
                                                               frame.
      TensorValue: A tensor containing boolean
70
                                                        107
      values indicating whether the motion variable
                                                        108 Examples:
       moves in the target direction for each
                                                               Note: always output numbers with one decimal
                                                        109
      object over the frames.
                                                               points, even if they are integers.
                                                               Rotate around the point (400, 200): origin(
71 Examples:
     translate upward: direction(m_1, [0.0, 1.0])
                                                               m_1, [400.0, 200.0])
      translate to the left: direction(m_1, [-1.0,
                                                               Scale around the center: origin(m_1, ["50%",
                                                               "50%"])
      0.01)
                                                               Scale around the top left corner: origin(m_1,
      rotate clockwise: direction(m_1, "clockwise")
74
                                                                 ["0%", "0%"])
      scale down along the x-axis: direction(m_1,
75
                                                        113 """
       [-1.0, 0.0]) ## Do not use values other than
      -1.0, 0.0, 1.0 for scaling directions
                                                        114
      scale up (uniformly): direction(m_1, [1.0,
76
      1.0]) ## Do not use values other than -1.0,
                                                        116 post (motion var, spatial concept)
                                                        117 """
      0.0, 1.0 for scaling directions
      NOTE: Pay attention that, for scaling, the
                                                        118 Processes the motion data and checks if, at the
      direction is a 2D vector, where the first % \left( {{{\mathbf{T}}_{{\mathbf{T}}}}_{{\mathbf{T}}}} \right)
                                                               end of the duration of "motion_var",
      element is the x-axis direction and the
                                                        119 the spatial relationship between two objects
      second element is the y-axis direction.
                                                               expressed in "spatial_concept" has been
      If the direction along only one axis is
                                                               satisified.
78
      specified, the other axis should be 0.0.
                                                        120 Args:
79 """
                                                               motion_var (Variable): The motion variable to
80
                                                                check.
                                                               spatial_concept (TensorValue): A tensor
81
82 magnitude(motion_var, target_magnitude)
                                                               containing boolean values indicating whether
83 1111
                                                               two objects maintained a certain spatial
84 Analyzes the magnitude of a specified motion
                                                               relationship at each frame of the animation.
      variable over a series of animation frames
                                                        123 Returns:
                                                               TensorValue: A tensor containing boolean
      and determines
                                                        124
85 if it matches the target magnitude within a
                                                               values indicating whether spatial_concept has
                                                                been satisifed at the end of motion_var.
      specified tolerance.
                                                        125 """
86 Args:
      motion_var (Variable): The motion variable to
87
                                                        126
       analyze.
      target_magnitude (float or list of floats):
                                                        128 duration(motion_var, target_duration)
88
                                                        129 """
      The target magnitude to compare against.
          If the motion type is "S" (scale), this
                                                        130 Determines the frames during which a motion of a
89
      should be a list of two floats representing
                                                               specified duration occurs for each object in
          the target scale factors for x and y axes
                                                               the scene.
90
       . For scale, if a direction along a certain
                                                        131 Args:
                                                               motion_var (Variable): The motion variable to
      axis is
          not specified, the target magnitude
                                                                check.
91
      should be 0.
                                                               target_duration (float): The target duration
92 Returns:
                                                               to match for the motion.
      TensorValue: A tensor containing boolean
                                                        134 Returns:
93
      values indicating whether the motion with the
                                                        135 TensorValue: A tensor containing boolean
```

```
values indicating the frames during which the
        motion occurs for each object.
   ....
136
138
139 agent (motion var, obj var)
  .....
140
141 Determines if the motion is performed by the
       agents specified in the object variable.
142 Args:
       motion_var (Variable): The motion variable
143
       containing the name of the motion.
       obj_var (Variable): The object variable
144
       representing the object(s) involved.
145 Returns:
       TensorValue: A tensor value indicating the
146
       presence of motion for each object over the
       time steps.
147 """
```

A.3. Correction iteration

This system prompt is fed to the LLM animation synthesizer with each automated correction iteration as context for interpreting the MoVer verification report.

```
1 ### DSL Documentation
2 <same content as the DSL documentation shown in
the system prompt of the LLM-based MoVer
synthesizer>
3
4 ### MoVer Program
5 <the MoVer Program for the current text prompt>
6
7 ### MoVer Verification Report
8 <the verification report for the current
animation>
9
10 ### Instruction
11 Please correct errors in the animation program as
indicated by the report
```

B. Synthetic Test Data Generation

We synthetically generated a test dataset consisting of text prompts describing an animation, paired with ground truth MoVer programs. We include our test dataset in supplemental materials and will release the dataset along with the scripts for generating it to encourage further research.

Our approach is to first define an animation using a scene graph that explicitly represents each *atomic motion* using the seven atomic motion attributes; agt, type, dir, mag, orig, dur and post (Table 1 main paper). Each atomic motion may also include a reference object and a reference motion. From this animation scene graph, we generate a ground truth MoVer verification program by directly converting each object and atomic motion into MoVer predicates.

We also use the animation scene graph to generate multiple variations of a natural language text prompt. Our approach is to use a set of templates that can describe an atomic motion or objects in the scene in terms of their attributes. For example, a general template for an atomic motion is <motion type verb> <agent object> <dir> <mag> <orig> <dur> <post>. In English sentences verbs and objects are usually next to one another, but their ordering can be either verb-object or object-verb. Our sentence-level template for verb-object ordering, uses three different variations on imperative sentences: (1) "translate the blue square", (2) "animate the blue square to translate", and (3) "make the blue square translate." Our template for object-verb ordering, uses present tense with either active voice (e.g. "the blue circle translates") or passive voice (e.g. "the blue circle is translated"). For each atomic motion in our scene graph, we choose a sentence-level template and fill the template parameters by mapping motion attributes and their values to natural language phrases. For example, if the value of the direction attribute is [0, 1] and the motion type is "translation" we map the direction to the concept "up". To increase variation in the output prompts, we build a dictionary of synonymous expressions for each such concept sourced from thesaurus.com, synonym.com, WordNet [33], and GPT-40 [22]. For example, for the concept "up", we obtain synonymous expressions like "upward", "northward", "towards the top", etc.

To further increase prompt language variation, we vary the ordering of the motion attributes in the general template. For example, "The square translates for 0.5 seconds" can be reordered as "For 0.5 seconds, the square translates" and "The square, for 0.5 seconds, translates." Our prompt generator includes all permutations of the motion attributes. To ensure that all the different prompt ordering variations form grammatical English we use pyrealb [27] to which handles details like verb-object agreement and conjugation.

Finally, we add another class of prompt variations by taking one of the template-based prompts and asking GPT-40 to rewrite it with as many variations as possible. These LLM-generated variations tend to be more diverse in sentence structure than the variations produced by our template-based algorithm.

To produce our final test dataset, we build a set of 56 animation scene graphs. 12 of these graphs are of type single atomic motions, 12 of type temporally relative, 14 of type spatially relative, and 18 of type spatio-temporally relative. From those, we generated 56 MoVer verification programs as well as 5600 prompt variations. 80% of the prompt variations are based on synonyms and reordering, while the remaining 20% are from GPT-40 rewrites.

C. Semantic Parser Implementation

We have implemented a semantic parser that can convert a text prompt describing a desired animation into a MoVer motion verification program. It uses a rule-based approach that involves five main steps (Figure 8). Input

The black square translates upwards. While it lifts, the blue square rotates by 90 degrees

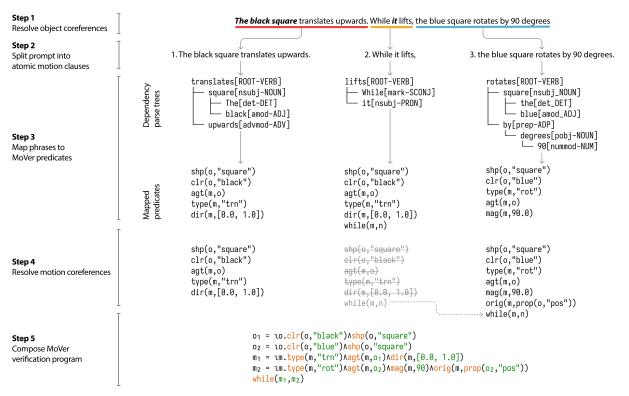


Figure 8. Our rule-based semantic parser consists of five main steps and serves as a baseline alternative to our LLM-based approach (Section 4 main paper) for converting natural language prompts into MoVer programs.

Step 1: Resolve object co-references. The first step identifies segments of text that refer to the same objects For example, in Figure 8 we identify that "it" refers to "the black square". To resolve such co-references we use the fastcoref model [36] which is primarily designed to handle noun co-references.

Step 2: Split prompt into atomic motion clauses. In step two we break the prompt into clauses, each representing a single atomic motion. Our approach uses a Roberta-based transformer model [30] trained as a dependency parser [18] to convert the input text prompt into a set of parse trees. Each resulting parse tree contains a verb at its root and represents a a complete sentence. In English, a sentence may contain more than one verb, so we further split such trees at each such internal verb. For example, in Figure 8 we split "While it lifts, the blue square rotates by 90 degrees" into individual clauses "While it lifts" and "the blue square rotates by 90 degrees".

Each original parse tree includes either a subject marked with the dependency tag *nsubj* (nominal subject) or an object marked *dobj* (direct object). However, splitting a tree at internal verbs can result in a tree that does not contain a subject or object. In such cases, we look for the closest *nsubj* or *dobj* node in the original tree and attach it to the dangling tree. English also allows the use of an auxiliary verb in addition to the main verb to introduce a motion, such as "animate the square to rotate" and "make the square expand". The dependency trees for such constructions includes non-motion verbs ("animate" and "make") as roots. We resolve these case by combining the main and auxiliary verbs into one node and reattaching their original subtrees under the combined node.

Step 3: Map phrases to MoVer predicates. In this step, we map phrases in each atomic parse tree to a corresponding predicate or logic operator in MoVer. Our approach is to finetune a transformer-based text classifier with Set-Fit [45] to build this correspondence. More specifically, for each predicate and logic operator in MoVer, we manually look-up a small set of corresponding synonyms from Word-Net [33], thesaurus.com, and synonym.com and use them for finetuning. For example, for the predicate type (m, ``rot'') that checks for a rotational motion, we look up synonyms such as "spin", "turn", etc. and the after finetuning the classifier with them, it can classify natural language words and phrases that are synonyms of the concept of type (m, ``rot'').

We process the atomic parse tree in a top-down manner. For each node of the tree, we apply the finetuned classifier to check if there is a correspondence between a MoVer predicate or operator and the word or phrase spanned by the subtree rooted at that node. Once a correspondence is found, we extract relevant parameters for the predicate by analyzing the content of the mapped subtree. For example, we extract the number "90" from the subtree attached to the verb node "rotates" after we map its content to the mag() predicate (Figure 8). As we process each node, we first check if the node is marked as a *nsubj* or *dobj*. If so, we limit the correspondence match to the agt() predicate and object attribute predicates such as shp() and clr().

Step 4: Resolve motion co-references There are cases where people might use a subordinate clause to refer to a previous motion. For example in Figure 8, the "while" clause references an existing translational motion instead of introducing a new motion. However, our earlier steps treat the "while" clause motion as a standalone atomic motion. To resolve this motion co-reference, we compare every atomic parse tree p_i that comes from a subordinate clause to all atomic trees that appear before it in the prompt. If they match in their type() and agt() predicates, we mark p_i as a co-reference and remove its predicates. However, we retain its temporal sequencing predicate (e.g., while()) and append it to the atomic motion described in the original main clause.

Step 5: Compose MoVer verification program. We compose the final MoVer program by traversing the tree top-down and outputting the the predicate or the logic operator that corresponds to each node as identified in Step 3.