MOMENT MONOTONICITY OF WEIBULL, GAMMA AND LOG-NORMAL DISTRIBUTIONS

Kang Liu* Independent Researcher liukangk11@gmail.com

ABSTRACT

This paper investigates the moment monotonicity property of Weibull, Gamma, and Log-normal distributions. We provide the first complete mathematical proofs for the monotonicity of the function $E(X^n)^{\frac{1}{n}}$ specific to these distributions. Through the derivations, we identify a key property: in many cases, one of the two parameters defining each distribution can be effectively canceled out. This finding opens up opportunities for improved parameter estimation of these random variables. Our results contribute to a deeper understanding of the behavior of these widely used distributions and offer valuable insights for applications in fields such as reliability engineering, econometrics, and machine learning.

1 Introduction

Weibull, Gamma, and Log-normal distributions are widely used in reliability engineering (Zio, 2009; Kapur and Pecht, 2014; Xu and Saleh, 2021), econometrics (Imbens and Wooldridge, 2009; Dougherty, 2011; Anselin, 2022; Hansen, 2022), medical statistics (Bland, 2015; Abiri et al., 2017), production system engineering (Alavian et al., 2018, 2019, 2020; Eun et al., 2022; Alavian et al., 2022; Liu, 2021), robotics (Cheng and Dhillon, 2011; Li et al., 2019; Liu et al., 2019), machine learning (von Hahn and Mechefske, 2022), and even natural language processing (Stanisz et al., 2024; Liu, 2024). These distributions model a broad range of random variables, particularly those related to time-to-failure or time-between-events. Examples include the uptime of a machine in a production system (Li, 2008) and the arrival time of a bus at a station (Yu et al., 2011).

In probability theory (Rényi, 2007; Laha and Rohatgi, 2020), the moments of a probability distribution provide quantitative measures of its shape. For instance, the first moment corresponds to the expected value, the second central moment to variance, the third standardized moment to skewness, and the fourth standardized moment to kurtosis. Suppose X is a random variable following probability distribution function f(x), its *n*-th moment is given by the following integral:

$$E(X^n) = \int_{-\infty}^{\infty} x^n f(x) dx \,. \tag{1}$$

In this paper, we establish moment monotonicity theorems for Weibull, Gamma, and Log-normal distributions, demonstrating the monotonicity property of the function $E(X^n)^{\frac{1}{n}}$. To the best of our knowledge, this is the first paper to present complete mathematical proofs for these three distributions. Through these proofs, we observe that $E(X^n)^{\frac{1}{n}}$ exhibits specific properties that enable the derivation of its monotonicity. These results not only deepen our understanding of moment behavior in these distributions but also facilitate further research, such as the estimation of distribution parameters (Nielsen, 2011; Gomès et al., 2008; Ginos, 2009).

2 Background

It is important to note that a general form of the moment monotonicity property (Dufour, 2022) can be proven using Jensen's inequality (Lin, 2010; Boyd, 2004). However, to the best of our knowledge, mathematical proofs for each

^{*}Personal website: https://cruyffio.github.io/mysite/

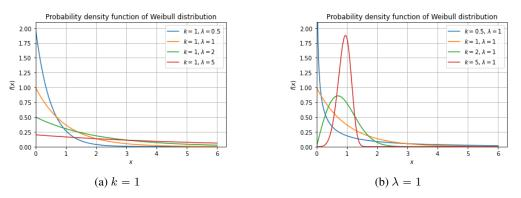


Figure 1: Probability density function of Weibull distribution.

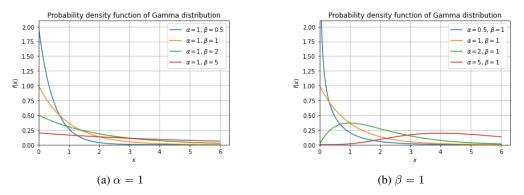


Figure 2: Probability density function of Gamma distribution.

specific probability density function are not yet available in the literature. These proofs are crucial for identifying particular patterns within these distributions, which can significantly benefit related areas of research, such as parameter estimation for these distributions.

3 Weibull, Gamma and Log-normal Distribution and their Moments

The probability density function of a Weibull random variable is given by the following formula:

$$f(x;k,\lambda) = \begin{cases} \frac{k}{\lambda} \left(\frac{x}{\lambda}\right)^{k-1} e^{-\left(\frac{x}{\lambda}\right)^k} & \text{for } x \ge 0\\ 0 & \text{for } x < 0 \end{cases},$$
(2)

where k > 0 is the shape parameter and $\lambda > 0$ is the scale parameter of the distribution. The probability density function is shown in Figure 1 for different values of k and λ . In addition, the *i*-th moment of Weibull distribution is:

$$E(X^{i}) = \lambda^{i} \Gamma\left(1 + \frac{i}{k}\right) \,. \tag{3}$$

The probability density function of a Gamma random variable is given by the following formula:

$$f(x;k,\lambda) = \begin{cases} \frac{1}{\beta^{\alpha}\Gamma(\alpha)} x^{\alpha-1} e^{\frac{-x}{\beta}} & \text{for } x \ge 0\\ 0 & \text{for } x < 0 \end{cases},$$
(4)

where $\alpha > 0$ is the shape parameter and $\beta > 0$ is the scale parameter of the distribution. The probability density function is shown in Figure 2 for different values of σ and μ . In addition, the *i*-th moment of Gamma distribution is:

$$E(X^{i}) = \frac{\beta^{i} \Gamma(i+\alpha)}{\Gamma(\alpha)}.$$
(5)

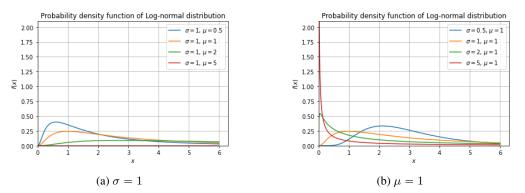


Figure 3: Probability density function of Log-normal distribution.

The probability density function of a Log-normal random variable is given by the following formula:

$$f(x;k,\lambda) = \begin{cases} \frac{1}{\sqrt{2\pi\sigma x}} e^{-\frac{(\ln x - \mu)^2}{2\sigma^2}} & \text{for } x \ge 0\\ 0 & \text{for } x < 0 \end{cases},$$
(6)

where $\mu \in \mathbb{R}$ denotes the logarithm of location, and $\sigma > 0$ denotes logarithm of scale. The probability density function is shown in Figure 3 for different values of σ and μ . In addition, the *i*-th moment of Log-normal distribution is:

$$E(X^{i}) = e^{\mu i + \frac{1}{2}\sigma^{2}i^{2}}.$$
(7)

4 Moment Monotonicity

In this section, we state and prove the moment monotonicity property for each distribution of our interest.

4.1 Moment Monotonicity of Weibull Distribution

The following theorem states the moment monotonicity property of Weibull distribution.

Theorem 1. Suppose random variable X follows Weibull distribution, and $E(X^i)$ denotes the *i*-th moment of X. Then the random variable X satisfy the following inequality:

$$E(X^n)^{\frac{1}{n}} \ge E(X^m)^{\frac{1}{m}},\tag{8}$$

where n > m.

Proof. Suppose random variable X follows Weibull distribution, where the scale parameter and shape parameter are denoted as λ and k, respectively. By definition, the two parameters satisfy $\lambda \in (0, +\infty)$ and $k \in (0, +\infty)$.

The *i*-th moment of X is given by:

$$E(X^{i}) = \lambda^{i} \Gamma\left(1 + \frac{i}{k}\right), \tag{9}$$

where

$$\Gamma(x) = \int_0^\infty t^{x-1} e^{-t} dt.$$
⁽¹⁰⁾

Thus, for any positive integers n > m, we have $E(X^n) = \lambda^n \Gamma\left(1 + \frac{n}{k}\right)$ and $E(X^m) = \lambda^m \Gamma\left(1 + \frac{m}{k}\right)$. Let

$$R = \frac{E(X^n)^m}{E(X^m)^n} = \frac{\lambda^{mn}\Gamma^m\left(1+\frac{n}{k}\right)}{\lambda^{mn}\Gamma^n\left(1+\frac{m}{k}\right)} = \frac{\Gamma^m\left(1+\frac{n}{k}\right)}{\Gamma^n\left(1+\frac{m}{k}\right)}.$$
(11)

The derivative $\frac{dR}{dk}$ is given by:

$$\frac{dR}{dk} = \frac{\Gamma^{n}(1+\frac{m}{k})mn(-k^{-2})\Gamma^{m-1}\left(1+\frac{n}{k}\right)\Gamma'\left(1+\frac{n}{k}\right) - \Gamma^{m}\left(1+\frac{n}{k}\right)mn(-k^{-2})\Gamma^{n-1}\left(1+\frac{m}{k}\right)\Gamma'\left(1+\frac{m}{k}\right)}{\Gamma^{2n}\left(1+\frac{m}{k}\right)} = \frac{mn\Gamma^{n-1}\left(1+\frac{m}{k}\right)\Gamma^{m-1}\left(1+\frac{n}{k}\right)\left(\Gamma\left(1+\frac{n}{k}\right)\Gamma'\left(1+\frac{m}{k}\right) - \Gamma\left(1+\frac{m}{k}\right)\Gamma'\left(1+\frac{n}{k}\right)\right)}{k^{2}\Gamma^{2n}\left(1+\frac{m}{k}\right)}.$$
(12)

As one can see, the denominator of (12) is positive, to show (12) is negative, we consider what is referred to as digamma function, $\psi(x)$, and its derivative, $\psi'(x)$:

$$\psi(x) = \frac{\Gamma'(x)}{\Gamma(x)},$$

$$\psi'(x) = -\int_0^1 \frac{t^{x-1}}{1-t} \ln t dt > 0 \text{ for } x > 0.$$
(13)

Thus, for x > 0, $\psi(x)$ is monotonically increasing, i.e., for n > m, $\psi(1 + \frac{n}{\beta}) > \psi(1 + \frac{m}{\beta})$. In other words,

$$\frac{\Gamma'\left(1+\frac{n}{k}\right)}{\Gamma\left(1+\frac{n}{k}\right)} > \frac{\Gamma'\left(1+\frac{m}{k}\right)}{\Gamma\left(1+\frac{m}{k}\right)}$$

$$\iff \Gamma\left(1+\frac{m}{k}\right)\Gamma'\left(1+\frac{n}{k}\right) > \Gamma\left(1+\frac{n}{k}\right)\Gamma'\left(1+\frac{m}{k}\right)$$

$$\iff \Gamma\left(1+\frac{n}{k}\right)\Gamma'\left(1+\frac{m}{k}\right) - \Gamma\left(1+\frac{m}{k}\right)\Gamma'\left(1+\frac{n}{k}\right) < 0.$$
(14)

Therefore, $\frac{dR}{dk} < 0$, i.e., R is decreasing with respect to k. Since $k \in (0, +\infty)$, and $\lim_{k \to \infty} R = \frac{\Gamma^m(1)}{\Gamma^n(1)} = 1$. Thus, we have $R \ge 1$, in other words,

$$E(X^n)^m \ge E(X^m)^n \Longrightarrow E(X^n)^{\frac{1}{n}} \ge E(X^m)^{\frac{1}{m}}.$$
(15)

4.2 Moment Monotonicity of Gamma Distribution

The following theorem states the moment monotonicity property of Gamma distribution.

Theorem 2. Suppose random variable X follows Gamma distribution, and $E(X^i)$ denotes the *i*-th moment of X. Then the random variable X satisfy the following inequality:

$$E(X^n)^{\frac{1}{n}} \ge E(X^m)^{\frac{1}{m}},\tag{16}$$

where n > m.

Proof. As given by (5), the expression of $E(X^i)$ is

$$E(X^{i}) = \frac{\beta^{i}\Gamma(i+\alpha)}{\Gamma(\alpha)}.$$
(17)

Let $R = \frac{E(X^n)^m}{E(X^m)^n}$, we have:

$$R = \left(\frac{\beta^n \Gamma(n+\alpha)}{\Gamma(\alpha)}\right)^m \left(\frac{\beta^m \Gamma(m+\alpha)}{\Gamma(\alpha)}\right)^{-n}.$$
(18)

The derivative $\frac{dR}{dk}$ is given by:

$$\frac{dR}{dk} = m\psi(n+\alpha) - n\psi(m+\alpha) + (n-m)\psi(\alpha) < 0.$$
(19)

$$\Gamma(\alpha) \approx \sqrt{2\pi} \alpha^{\alpha - \frac{1}{2}} e^{-\alpha}.$$
(20)

Applying this to each Gamma function:

$$\Gamma(n+\alpha) \approx \sqrt{2\pi} (\alpha+n)^{\alpha+n-\frac{1}{2}} e^{-(\alpha+n)},$$

$$\Gamma(m+\alpha) \approx \sqrt{2\pi} (\alpha+m)^{\alpha+m-\frac{1}{2}} e^{-(\alpha+m)},$$

$$\Gamma(\alpha) \approx \sqrt{2\pi} \alpha^{\alpha-\frac{1}{2}} e^{-\alpha}.$$
(21)

Substituting these into the expression for *R*:

$$R \approx \frac{\left[\sqrt{2\pi}(\alpha+n)^{\alpha+n-\frac{1}{2}}e^{-(\alpha+n)}\right]^m \cdot \left[\sqrt{2\pi}\alpha^{\alpha-\frac{1}{2}}e^{-\alpha}\right]^{(n-m)}}{\left[\sqrt{2\pi}(\alpha+m)^{\alpha+m-\frac{1}{2}}e^{-(\alpha+m)}\right]^n}.$$
(22)

Expanding the exponents:

$$R \approx \frac{(2\pi)^{\frac{m}{2}} (\alpha + n)^{m(\alpha + n - \frac{1}{2})} e^{-m(\alpha + n)} (2\pi)^{\frac{n - m}{2}} \alpha^{(n - m)(\alpha - \frac{1}{2})} e^{-(n - m)\alpha}}{(2\pi)^{\frac{n}{2}} (\alpha + m)^{n(\alpha + m - \frac{1}{2})} e^{-n(\alpha + m)}}.$$
(23)

Canceling 2π terms:

$$R \approx \frac{(\alpha+n)^{m(\alpha+n-\frac{1}{2})}e^{-m(\alpha+n)}\alpha^{(n-m)(\alpha-\frac{1}{2})}e^{-(n-m)\alpha}}{(\alpha+m)^{n(\alpha+m-\frac{1}{2})}e^{-n(\alpha+m)}}.$$
(24)

Rewriting exponents:

$$(\alpha + n)^{m(\alpha+n)} e^{-m(\alpha+n)} \alpha^{(n-m)\alpha} e^{-(n-m)\alpha},$$

$$(\alpha + m)^{n(\alpha+m)} e^{-n(\alpha+m)}.$$
(25)

For large α , using $(\alpha + a) \approx \alpha(1 + \frac{a}{\alpha})$, we approximate:

$$(\alpha + n)^{\alpha + n} \approx \alpha^{\alpha + n} e^n, \quad (\alpha + m)^{\alpha + m} \approx \alpha^{\alpha + m} e^m.$$
 (26)

Thus,

$$(\alpha+n)^{m(\alpha+n)} \approx \alpha^{m(\alpha+n)} e^{mn}, \quad (\alpha+m)^{n(\alpha+m)} \approx \alpha^{n(\alpha+m)} e^{nm}.$$
(27)

Substituting:

$$R \approx \frac{\alpha^{m(\alpha+n)} e^{mn} \cdot \alpha^{(n-m)\alpha} e^{-(n-m)\alpha}}{\alpha^{n(\alpha+m)} e^{nm}}.$$
(28)

Simplifying the exponent of α :

$$m(\alpha + n) + (n - m)\alpha - n(\alpha + m) = m\alpha + mn + n\alpha - m\alpha - n\alpha - nm = 0.$$
 (29)

Thus, the powers of α cancel, and the exponentials cancel:

$$R \approx e^{mn - (n-m)\alpha - nm + n\alpha + nm} = e^0 = 1.$$
 (30)

Therefore, we have $R \ge 1$, in other words,

$$E(X^n)^m \ge E(X^m)^n \Longrightarrow E(X^n)^{\frac{1}{n}} \ge E(X^m)^{\frac{1}{m}}.$$
(31)

4.3 Moment Monotonicity of Log-normal Distribution

The following theorem states the moment monotonicity property of Log-normal distribution.

Theorem 3. Suppose random variable x follows Log-normal distribution, and $E(X^i)$ denotes the *i*-th moment of X. Then the random variable X satisfy the following inequality:

$$E(X^n)^{\frac{1}{n}} \ge E(X^m)^{\frac{1}{m}},\tag{32}$$

where n > m.

Proof. The *i*-th moment of X is given by

$$E(X^{i}) = e^{\mu i + \frac{1}{2}\sigma^{2}i^{2}},$$
(33)

thus, we have

$$E(X^{i})^{\frac{1}{i}} = e^{\mu + \frac{1}{2}\sigma^{2}i}.$$
(34)

Denote $G = \frac{E(X^n)^{\frac{1}{n}}}{E(X^m)^{\frac{1}{m}}}$, we obtain

$$G = \frac{e^{\mu + \frac{1}{2}\sigma^2 n}}{e^{\mu + \frac{1}{2}\sigma^2 m}} = e^{\frac{1}{2}\sigma^2(n-m)}.$$
(35)

Since $n > m \Rightarrow \frac{1}{2}\sigma^2(n-m)$, we have $G \ge 1$, in other words,

$$E(X^n)^{\frac{1}{n}} \ge E(X^m)^{\frac{1}{m}}.$$
(36)

5 Conclusion and Future Work

In this paper, we have explored the moment monotonicity property of the Weibull, Gamma, and Log-normal distributions, providing the first complete mathematical proofs for the monotonicity of the function $E(X^n)^{\frac{1}{n}}$ specific to these distributions. Through the derivation of these proofs, we have uncovered a noteworthy phenomenon: in many cases, one of the two parameters that define each distribution can be canceled out. This insight is not only a theoretical contribution but also has practical implications for the estimation of distribution parameters. The ability to simplify these parameters could lead to more efficient methods for parameter estimation, particularly in cases where accurate modeling of random variables is crucial.

Looking forward, the potential for leveraging this property in the context of parameter estimation remains an area of significant interest, including its application in real-world scenarios and across different domains. By refining these methods, we aim to provide new tools for practitioners who rely on these distributions to model complex systems and processes.

References

Enrico Zio. Reliability engineering: Old problems and new challenges. *Reliability engineering & system safety*, 94(2): 125–141, 2009.

Kailash C Kapur and Michael G Pecht. Reliability engineering. John Wiley & Sons, 2014.

- Zhaoyi Xu and Joseph Homer Saleh. Machine learning for reliability engineering and safety applications: Review of current status and future opportunities. *Reliability Engineering & System Safety*, 211:107530, 2021.
- Guido W Imbens and Jeffrey M Wooldridge. Recent developments in the econometrics of program evaluation. *Journal* of economic literature, 47(1):5–86, 2009.

Christopher Dougherty. Introduction to econometrics. Oxford university press, USA, 2011.

Luc Anselin. Spatial econometrics. Handbook of spatial analysis in the social sciences, pages 101-122, 2022.

Bruce Hansen. Econometrics. Princeton University Press, 2022.

Martin Bland. An introduction to medical statistics. Oxford university press, 2015.

- Ahmad Abiri, Omeed Paydar, Anna Tao, Megan LaRocca, Kang Liu, Bradley Genovese, Robert Candler, Warren S Grundfest, and Erik P Dutson. Tensile strength and failure load of sutures for robotic surgery. *Surgical endoscopy*, 31:3258–3270, 2017.
- Pooya Alavian, Yongsoon Eun, Kang Liu, Semyon M Meerkov, and Liang Zhang. The (α, β) -precise estimates of mtbf and mttr: Definitions, calculations, and effect on machine efficiency and throughput evaluation in serial production lines. URL: http://web. eecs. umich. edu/~ smm/publications/mtbf_mttr_estimates. pdf, 2018.
- Pooya Alavian, Yongsoon Eun, Kang Liu, Semyon M Meerkov, and Liang Zhang. The (α, β) -precise estimates of mtbf and mttr: Definitions, calculations, and induced effect on machine efficiency evaluation. *IFAC-PapersOnLine*, 52 (13):1004–1009, 2019.
- Pooya Alavian, Yongsoon Eun, Kang Liu, Semyon M Meerkov, and Liang Zhang. The (α, β) -precise estimates of mtbf and mttr: Definition, calculation, and observation time. *IEEE Transactions on Automation Science and Engineering*, 18(3):1469–1477, 2020.
- Yongsoon Eun, Kang Liu, and Semyon M Meerkov. Production systems with cycle overrun: modelling, analysis, improvability and bottlenecks. *International Journal of Production Research*, 60(2):534–548, 2022.
- Pooya Alavian, Yongsoon Eun, Kang Liu, Semyon M Meerkov, and Liang Zhang. The (α x, β x)-precise estimates of production systems performance metrics. *International Journal of Production Research*, 60(7):2230–2253, 2022.
- K Liu. *The* (α, β) *-precision theory for production system monitoring and improvement.* PhD thesis, Ph. D. thesis, The University of Michigan, 2021.
- Shen Cheng and BS Dhillon. Reliability and availability analysis of a robot-safety system. *Journal of Quality in Maintenance Engineering*, 17(2):203–232, 2011.
- Changhai Li, Yunlong Teng, Zhonglai Wang, and Qi Huang. Imprecise reliability analysis for the robotic component based on limited lifetime data. *IEEE Access*, 7:163877–163886, 2019.
- Kang Liu, Nan Li, Ilya Kolmanovsky, and Anouck Girard. A vehicle routing problem with dynamic demands and restricted failures solved using stochastic predictive control. In 2019 American Control Conference (ACC), pages 1885–1890. IEEE, 2019.
- Tim von Hahn and Chris K Mechefske. Knowledge informed machine learning using a weibull-based loss function. *arXiv preprint arXiv:2201.01769*, 2022.
- Tomasz Stanisz, Stanisław Drożdż, and Jarosław Kwapień. Complex systems approach to natural language. *Physics Reports*, 1053:1–84, 2024.
- Kang Liu. Setcse: Set operations using contrastive learning of sentence embeddings. *arXiv preprint arXiv:2404.17606*, 2024.
- J Li. Production Systems Engineering. Springer, 2008.
- Bin Yu, William HK Lam, and Mei Lam Tam. Bus arrival time prediction at bus stop with multiple routes. *Transportation Research Part C: Emerging Technologies*, 19(6):1157–1170, 2011.
- Alfréd Rényi. Probability theory. Courier Corporation, 2007.
- Radha G Laha and Vijay K Rohatgi. Probability theory. Courier Dover Publications, 2020.
- Mark A Nielsen. Parameter estimation for the two-parameter Weibull distribution. Brigham Young University, 2011.
- Ophélie Gomès, Catherine Combes, and Alain Dussauchoy. Parameter estimation of the generalized gamma distribution. *Mathematics and Computers in Simulation*, 79(4):955–963, 2008.
- Brenda Faith Ginos. Parameter estimation for the lognormal distribution. Brigham Young University, 2009.
- Jean-Marie Dufour. Properties of moments of random variables. https://jeanmariedufour.research.mcgill. ca/ResE/ECON763_2022W/Dufour_2008_C_Moments_W.pdf, 2022. [Accessed 19-01-2025].
- Zhengyan Lin. Probability inequalities. Springer, 2010.
- Stephen Boyd. Convex optimization. Cambridge UP, 2004.