ClarAVy: A Tool for Scalable and Accurate Malware Family Labeling

Robert J. Joyce Booz Allen Hamilton McLean, VA, USA joyce8@umbc.edu Derek Everett Booz Allen Hamilton McLean, VA, USA Everett_Derek@bah.com

Edward Raff Booz Allen Hamilton McLean, VA, USA Raff_Edward@bah.com James Holt Laboratory for Physical Sciences College Park, MD, USA holt@lps.umd.edu

1 Introduction

A malware family is a collection of malicious files originating from the same source code [14]. Over time, malware authors update their malware source code to add new functionality and to evade detection, resulting in new instances of the family that are behaviorally similar to previous versions [39]. Other techniques, such as polymorphism and packing, are also responsible for creating derivative files belonging to the same family [6, 36]. Identifying the family to which a malicious file belongs is challenging, but provides valuable information to analysts and incident responders [2]. Unfortunately, doing this manually is time-consuming – an analyst may take hours or even days to fully analyze a malware specimen [20, 38].

Maya Fuchs

Booz Allen Hamilton

McLean, VA, USA

Fuchs_Maya@bah.com

Automating malware family classification is an active area of research [2, 10, 23, 25, 36]. Family labels for large malware datasets are typically derived from antivirus (AV) detections [16, 28, 40]. In particular, the leading approaches label malware by aggregating the detections of multiple AV products (which we refer to as AV scan reports, see Figure 1), rather than relying on any individual AV product [3, 22]. We developed a malware labeling tool named ClarAVy (pronounced "clarify") that aggregates AV scan reports into the following information:

- The hash of the scanned file.
- The number of AV products that detected the file as malicious and the total number of AVs that scanned the file.
- The most likely malware family and a confidence score for the prediction.
- A list of tags applied to the file.

This paper builds upon our earlier work on ClarAVy [16]. The primary contribution of this work is to add functionality for intelligent and scalable malware family labeling to our tool. We have also made incremental contributions to ClarAVy's parsing, alias resolution, and tagging modules.

2 Related Work

We now review five tools that use AV scan reports to label malware. *AVClass* is the seminal work in this area [30]. The tool has a module for generating a token taxonomy and identifying aliases, although the module is not enabled by default. AVClass's successor, *AVClass2*, adds functionality to tag malware according to file properties, behaviors, and other malicious attributes [31]. AVClass and AVClass2

Abstract

Determining the family to which a malicious file belongs is an essential component of cyberattack investigation, attribution, and remediation. Performing this task manually is time consuming and requires expert knowledge. Automated tools using that label malware using antivirus detections lack accuracy and/or scalability, making them insufficient for real-world applications. Three pervasive shortcomings in these tools are responsible: (1) incorrect parsing of antivirus detections, (2) errors during family alias resolution, and (3) an inappropriate antivirus aggregation strategy. To address each of these, we created our own malware family labeling tool called ClarAVy. ClarAVy utilizes a Variational Bayesian approach to aggregate detections from a collection of antivirus products into accurate family labels. Our tool scales to enormous malware datasets, and we evaluated it by labeling ≈40 million malicious files. ClarAVy has 8 and 12 percentage points higher accuracy than the prior leading tool in labeling the MOTIF and MalPedia datasets, respectively.

CCS Concepts

• Security and privacy \rightarrow Malware and its mitigation.

Keywords

Malware Classification, Malware Family, Antivirus

ACM Reference Format:

Robert J. Joyce, Derek Everett, Maya Fuchs, Edward Raff, and James Holt. 2025. ClarAVy: A Tool for Scalable and Accurate Malware Family Labeling. In *Companion of the 16th ACM/SPEC International Conference on Performance Engineering (WWW Companion '25), April 28-May 2, 2025, Sydney, NSW, Australia.* ACM, New York, NY, USA, 10 pages. https://doi.org/10.1145/ 3701716.3715212

WWW Companion '25, April 28-May 2, 2025, Sydney, NSW, Australia.

© 2025 Copyright held by the owner/author(s). Publication rights licensed to ACM. ACM ISBN 979-8-4007-1331-6/25/04

https://doi.org/10.1145/3701716.3715212

Permission to make digital or hard copies of all or part of this work for personal or classroom use is granted without fee provided that copies are not made or distributed for profit or commercial advantage and that copies bear this notice and the full citation on the first page. Copyrights for components of this work owned by others than the author(s) must be honored. Abstracting with credit is permitted. To copy otherwise, or republish, to post on servers or to redistribute to lists, requires prior specific permission and/or a fee. Request permissions from permissions@acm.org.

WWW Companion '25, April 28-May 2, 2025, Sydney, NSW, Australia.

Robert J. Joyce, Derek Everett, Maya Fuchs, Edward Raff, & James Holt

```
1. TR/Andromeda.B
```

- 2. Trojan.Win32.Andromeda.xyz
- 3. Backdoor.Androm.99
- 4. Win32/Gamarue.1234
- 5. Trj.Gamarue!1.23W
- 6. W32.TrojanDownloader.Wauchos.A
- 7. Trojan.TR/Backdoor.Gen
- 8. Malware (ai Score=99)
- 9. BehavesLike:W32/Zbot-abc

Figure 1: Fictitious AV scan report with detections from 9 AV products. AV products 1-6 correctly detect that this file belongs to the Andromeda family, which has the aliases Androm, Gamarue, and Wauchos. AV 7 predicts that the malware is a trojan and a backdoor. AV 8 uses an ML-based approach to detect the file as malicious. The heuristic used by AV 9 results in an incorrect detection as the Zbot family.

have since been combined into the same codebase and are collectively referred to as "AVClass" in this work [29]. EUPHONY is an AV tagging tool that was developed for labeling Android malware in particular. It uses a graph-based community detection approach for labeling clusters of similar files [11]. AVClass++ is a fork of the original AVClass tool (prior to the merge with AVClass2) that can perform label propagation [18]. Sumav automatically generates a token taxonomy by forming a graph of related tokens, from which it identifies families [17]. TagClass uses an incremental parsing strategy that accurately identifies family names appearing after behavior- and file-related tokens [12]. In subsequent work, the authors of TagClass were the first to propose a family labeling approach based on the Dawid-Skene algorithm [7, 13]. The code for TagClass' AV parsers is available online, but the authors have not yet published an implementation of their labeling methodology based on the Dawid-Skene algorithm.

Accurate malware labeling is a critical issue in both research [26] and industry [35] settings. We found that each of the surveyed tools makes crucial oversights in one or more of the following areas, leading to labeling errors.

(1) **AV Detection Parsing**. Special care must be taken to avoid mistakes when parsing AV detections. Improper parsing can result in family names being ignored or non-family tokens being treated as family names.

(2) Alias Resolution. Each AV product uses their own preferred naming conventions. Tokens with different spellings but the same meaning are called *aliases* and must be identified. Existing tools make frequent aliasing errors or ignore the alias problem entirely.

(3) **Aggregation Strategy.** Individual AV products may have better or worse coverage of particular malware families, and correlations between AV products must be taken into account. Existing tools use aggretation strategies that are naïve or that do not scale to large dataset sizes.

3 ClarAVy AV Parsing

In this section, as well as Sections 4 and 5, we discuss ClarAVy's improvements in AV detection parsing, alias resolution, and aggregation strategy. We begin with ClarAVy's AV parsing implementation. ClarAVy parses AV detections by tokenizing them and then assigning each token to one of the lexical categories in Table 1. Since our prior work, ClarAVy's parsers have been updated to support threat group tokens, and we have added special handling for family tokens [16].

ClarAVy tokenizes AV detections by separating them on nonalphanumeric characters. For example, ClarAVy would separate the AV detection Exploit:Win32/MS08067.xyz into the tokens "Exploit", "Win32", "MS08067", and "xyz". ClarAVy also identifies the structure of each AV detection. As an example, the structure of Exploit:Win32/MS08067.xyz is TOK:TOK/TOK.TOK, where "TOK" indicates the location of a token in the AV detection.

Table 1: ClarAVy's token taxonomy. Every token is assigned to one of these 10 lexical categories. For example, in the AV detection Trojan.Win32.Andromeda.xyz, "Trojan" is a BEH token, "Win32" is a FILE token, "Andromeda" is a FAM token, and "xyz" is a SUF token.

FAM	The malware family that the file belongs to
GRP	An APT group, campaign, or operation
BEH	The malware category or a malicious behavior
FILE	The OS, file format, or programming language
VULN	A vulnerability exploited by the malware
PACK	The packer used to pack the file
HEUR	Indicates the AV detection is a heuristic
SUF	A suffix token at the end of the AV detection
PRE	Ambiguous, but not a FAM or SUF token
UNK	Used in the rare case of truly ambiguous tokens

Detections from the same AV product and with the same structure can generally be parsed in a predictable manner. For example, for all detections with the TOK:TOK/TOK.TOK structure that were output by a particular AV product, we found that the first token always indicated a malicious behavior, the second token always indicated a file property, and the fourth token was always a "suffix". The third token varied; it was either the name of a malware family or a vulnerability that the file exploited.

After tokenizing an AV detection, ClarAVy identifies an appropriate parsing function based on the AV detection's structure. These parsing functions work by applying regular expressions and/or Boolean logic to the tokens. The parsing function then returns a lexical category assignment for each token in the AV detection. Figure 2 shows an example of an AV detection being parsed.

At present, ClarAVy includes 934 *manually-crafted* parsing rules for the most common AV detection structures used by 103 notable AV products. We have added support for an additional 14 AV products since our prior work [16]. The parsing functions range from ClarAVy: A Tool for Scalable and Accurate Malware Family Labeling

WWW Companion '25, April 28-May 2, 2025, Sydney, NSW, Australia.

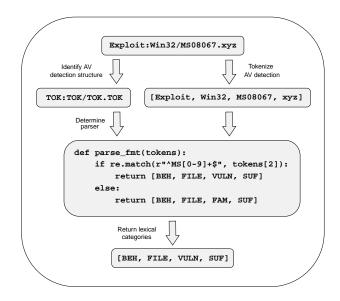


Figure 2: Parsing the detection Exploit:Win32/MS08067.xyz. ClarAVy tokenizes it and selects a parsing function based on the structure TOK:TOK/TOK.TOK. A regular expression in the parsing function finds that the third token is the MSO8-067 vulnerability, rather than a family name.

simple – as in the example shown in Figure 2 – to complex, depending on how consistent the detections of an AV product are. To create these parsing functions, we collected 39,747,485 VirusTotal reports for files in chunks 0-465 of the VirusShare corpus [1]. Each parsing function was developed and validated using at least 10,000 AV detections with the corresponding structure. Our parsing functions have coverage for over 99.5% of the 1.1 billion AV detections in this set of VirusTotal reports [16].

3.1 Handling Parsing Ambiguity

In some cases, there are no means for identifying a token's lexical category using pattern-matching. The most common instance of this is when file-related, behavior-related, and/or other generic tokens may be found in the same location of an AV detection, with no means of distinguishing them. In these cases, ClarAVy assigns the PRE lexical category (see Table 1) to denote that there is some ambiguity, but the token is not a family name or a suffix token. More rarely, there are edge cases where tokens are truly ambiguous. ClarAVy uses the UNK lexical category for these tokens.

After the entire set of AV scan reports have been parsed for the first time, ClarAVy inspects each token and attempts to assign it to a permanent lexical category. This is done by enumerating which lexical categories a token was assigned during parsing. If a token was almost always assigned a single lexical category (excluding PRE and UNK), it becomes permanently associated with that category. For example, if the parsing functions assigned Backdoor token BEH 1,000 times, PRE 200 times, and FAM 5 times, it would be permanently associated with the BEH lexical category. If an AV detection containing the Backdoor token is parsed later, it would immediately be known to be a behavior-related token.

3.2 Special Token Handling

Special handling is required for certain types of tokens. For example, tokens that are the names of threat groups are typically co-located with family tokens in AV detections. Although they can sometimes be identified using pattern matching, GRP and FAM tokens often cannot be distinguished. We manually assembled a list of over 250 known APT group, operation, and campaign names to identify GRP tokens more reliably. Another case of special handling is for the names of vulnerabilities, which are often sequences of multiple tokens (e.g. "CVE_2017_0144" is tokenized into three tokens). Clar-AVy uses regular expressions and other pattern matching logic to identify these spread-out vulnerability names.

Malware family names are treated more strictly than other types of tokens to ensure parsing accuracy. If a FAM token is used by fewer than three unrelated AV products, and it is not found to be the alias of another family, it is downgraded to an UNK token. In addition, it is common for AV products to use placeholder families when they are unable to determine a more specific family name. For instance, Razy, WisdomEyes and Artemis are placeholder family names used by Bitdefender, Baidu, and McAfee, respectively [8]. We manually curated a list of common placeholder families, and ClarAVy ignores them.

4 ClarAVy Alias Resolution

Once the token taxonomy has been built, ClarAVy attempts to handle aliases; tokens that have different spellings but identical meanings. We identify three different classes of token aliases, which we call **trivial aliases**, **sibling aliases**, and **parent-child aliases**. This section describes ClarAVy's approach for identifying and resolving each of these types of aliases. Trivial alias resolution (see Section 4.1) and parent-child alias resolution (see Section 4.3) for non-family tokens originates from our prior work on ClarAVy [16]. We have since added support for identifying malware family aliases using all three of our alias resolution approaches.

4.1 Identifying Trivial Aliases

If a token can be transformed into a second token by appending a single character (e.g. "Backdoor" to "Backdoor0"), and both tokens belong to the same lexical category, ClarAVy considers the pair to be trivial aliases. Additionally, ClarAVy uses a small list of common substrings to identify trivial aliases. If two tokens are identical except for one of those substrings at the beginning or end of a token, they become trivial aliases. For example, the families Kronos and Kronosbot would be considered trivial aliases due to the "-bot" substring that often appears at the end of family tokens.

4.2 Identifying Sibling Aliases

Malware family aliases can have very different spellings, making identification difficult. For example, the Andromeda, Gamarue, and Wauchos families are aliases. We say that two family tokens are sibling aliases if they both frequently co-occur with each other in AV scan data. ClarAVy does not search for sibling aliases between non-family tokens. To identify sibling aliases, we adapt AVClass' alias resolution methodology [30]. Let the number of scan reports containing token t_i be given by $|t_i|$, and let $|(t_i, t_j)|$ be the number

WWW Companion '25, April 28-May 2, 2025, Sydney, NSW, Australia.

Robert J. Joyce, Derek Everett, Maya Fuchs, Edward Raff, & James Holt

of scan reports containing both tokens t_i and t_j . Then, the cooccurrence percentage of t_i with t_j is given by:

$$co_occur(t_i, t_j) = \frac{|(t_i, t_j)|}{|t_i|}$$

ClarAVy accepts parameters *S* (default *S*=0.95) and *T* (default *T*=1000) to control sibling aliasing. If $\min(|t_i|, |t_j|) > T$ and $\min(co_occur(t_i, t_j), co_occur(t_j, t_i)) > S$, then t_j and t_i become sibling aliases.

ClarAVy's methodology enforces a "two-way" relationship where both tokens must co-occur with each other at a high rate to become sibling aliases. This is a slightly different approach from AVClass, which takes the maximum of the co-occurrence percentages rather than the minimum, permitting pairs of tokens with just a "one-way" co-occurrence relationship to become aliases [30]. However, when the difference between co_occur(t_i, t_j) and co_occur(t_j, t_i) is large, aliasing errors are more likely to occur.

4.3 Identifying Parent-Child Aliases

ClarAVy uses a third class of aliases, called parent-child aliases, to address pairs of tokens that have a "one-way" co-occurrence relationship. To become parent-child aliases, the less common token (the child token) must co-occur with the more common token (the parent token) in a sufficient percentage of scan reports. To reduce the number of aliasing errors, the two tokens must also be spelled similarly. We quantify this using a similarity score based on edit distance, defined as:

$$\operatorname{edit_score}(t_i, t_j) = 1 - \operatorname{edit_dist}(t_i, t_j) / \min(\operatorname{len}(t_i), \operatorname{len}(t_j))$$

ClarAVy accepts parameters E (0.6 by default) and C (0.5 by default) to control parent-child aliasing. Let t_i be the child token and t_j be the parent token. If edit_score(t_i, t_j) >= E and co_occur(t_i, t_j) × edit_score(t_i, t_j) >= C, then t_i and t_j become parent-child alias candidates.

5 ClarAVy Tagging and Family Labeling

We will now detail several design choices and algorithmic improvements to support family labeling with greater accuracy than prior tools, with the ability to scale to enormous malware corpora sizes. After generating the token taxonomy and resolving aliases, ClarAVy reprocesses each AV scan report. This time, tokens that were previously assigned PRE or UNK may receive a more informative lexical category. Additionally, tokens with known aliases are replaced with their canonical names. ClarAVy aggregates the tokens from each AV scan report into a malware family label and a list of descriptive tags. Section 5.2 will discuss how ClarAVy tags malware, and Section 5.3 will discuss ClarAVy's Variational Bayesian approach to family labeling. Before this, we must address how relationships between AV products affect tagging and family labeling.

5.1 Relationships Between AV Products

The existence of relationships between AV products is well known in the malware analysis industry [4, 42]. The leading causes include AV products sub-licensing their engines to others, AV products owned by the same company, and AV products copying other products' detection results [21, 30]. AV products with these relationships

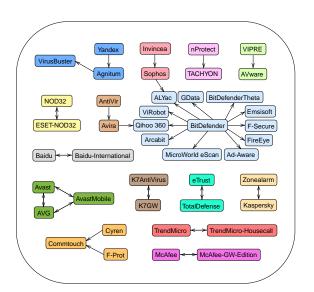


Figure 3: Known relationships between AV products [16]

can produce correlated detections and these correlations must be taken into account during tagging and family labeling. There seem to be other factors contributing to these correlations as well, but they are poorly understood [15]. The clusters in Figure 3 show groups of AV products supported by ClarAVy that are known to be related due to ownership, acquisition, engine licensing, or sharing agreement [16]. ClarAVy attempts to account for these correlations while aggregating AV detections into tags and family labels. If two or more correlated AV products output the same token, they are treated as a single "vote" for their respective tag or family.

5.2 Tagging Methodology

For each AV scan report, ClarAVy counts the number of times each BEH, FILE, PACK, VULN, and GRP token occurred in the report. If a token occurs at least M times in the outputs of unrelated AV products (where M is a threshold parameter), then that token will become a tag associated with that malicious file. M can be set for each individual token type. By default M = 5 for BEH and FILE tokens and M = 1 for VULN, PACK, and GRP tokens. These defaults were empirically selected in our prior work [16]. For each tag, ClarAVy outputs the number of unrelated AV products that contributed to that tag. When a token becomes a tag, it is normalized by converting it to lowercase and replacing all special characters with underscores.

5.3 Family Labeling

Unlike the tasks in Section 5.2 where multiple tags can be assigned to a malicious file, each malicious file can belong to (at most) one malware family. This allows us to adapt prior work on aggregating crowdsourced labels to our domain, resulting in higher accuracy than simple voting schemes. We base our approach on the Dawid-Skene algorithm, which has historically been used for aggregating the annotations of crowdsourced voters [7]. The Dawid-Skene algorithm assumes that N data points have been annotated by Kannotators, with each annotation being one of L possible classes. Annotators are permitted to abstain from voting. Dawid-Skene ClarAVy: A Tool for Scalable and Accurate Malware Family Labeling

WWW Companion '25, April 28-May 2, 2025, Sydney, NSW, Australia.

learns a confusion matrix of dimension $L \ge L$ for each of the K annotators, encoding (for each possible combination of classes) the likelihood that the annotator has mistakenly voted for one class rather than the correct one. For each of the N data points, Dawid-Skene outputs a probability distribution over the L classes.

The quadratic dependence of L in the Dawid-Skene algorithm is not usually an issue because crowdsourcing tasks are not often in an extreme multiclass domain. However, the largest public malware datasets may contain tens of millions of files and tens of thousands of malware families [1, 9]. In Section 6.3, we use ClarAVy to label 39,747,485 files from 52,371 malware families. Assuming L=50,000 families, K=103 AV product "annotators", and 32-bit floating point precision, the confusion matrices learned by the Dawid-Skene algorithm would consume more than 1TB of memory. Calculating posterior probabilities for L=50,000 families for each of N=40,000,000 files would require more than 8TB of memory. For Dawid-Skene to realistically be applied to a dataset of our required size, modifications to the algorithm are necessary.

The Dawid-Skene algorithm has been extended in numerous other works [5, 34, 41]. We adapt one such work by Simpson et al. [33], who introduces the Independent Bayesian Classifier Combination (VB–IBCC), a Variational Bayesian approach for quickly approximating the Dawid-Skene algorithm. We also closely follow the work of Servajean et al. [32], who created a sparse implementation of VB-IBCC that assumes N (the size of the dataset) and K (the number of annotators) are both extremely large, but L (the number of classes) is relatively small. Unlike Servajean et al. [32], our use case has extremely large N and L and relatively small K. To support these conditions, we created our own implementation of VB-IBCC that supports sparse confusion matrices and sparse label probabilities. ClarAVy uses our sparse VB-IBCC implementation, which we call SparseIBCC, to efficiently and accurately label massive malware datasets.

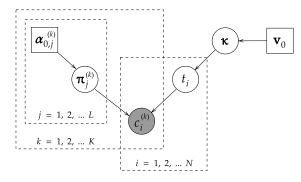


Figure 4: Plate Diagram for VB-IBCC [33]

We begin by defining the VB-IBCC statistical model [33]. The objective of VB-IBCC is to infer the latent class t_i of each data point (i = 1, 2, ...N) and where t_i is one of the valid class labels j (j = 1, 2, ...L). VB-IBCC assumes that t_i is from a Multinomial distribution where class probabilities are given by $\boldsymbol{\kappa}$: $p(t_i = j|\boldsymbol{\kappa}) = k_j$ [33]. The prior on $\boldsymbol{\kappa}$ is given by $\boldsymbol{\nu} = [\nu_{0,1} ... \nu_{0,L}]$.

The output of a single classifier k is denoted $c_i^{(k)}$. VB-IBCC assumes that $c_i^{(k)}$ is generated from a Multinomial distribution that

is dependent on t_i , denoted $\pi_j^{(k)}$: $p(c_i^{(k)} = l|t_i = j, \pi_j^{(k)}) = \pi_{jl}^{(k)}$ [33]. The hyperparameter for $c_i^{(k)}$ is $\alpha_{0,j}^{(k)} = \left[\alpha_{0,j1}^{(k)} \dots \alpha_{0,jL}^{(k)}\right]$. The set of Dirichelet distributions $\pi_j^{(k)}$ for each annotator and for each class are denoted $\Pi = \left\{\pi_j^{(k)}|j = 1...L, k = 1...K\right\}$, and the set of hyperparameters for these distributions are denoted $A_0 = \left\{\alpha_{0,j}^{(k)}|j = 1...L, k = 1...K\right\}$ [33]. VB-IBCC learns to approximate the latent variables t, Π , and κ using Variational Bayes [33]. This involves an iterative procedure where each iteration approximates the E-step and the M-step of the Expectation Maximization algorithm, until convergence [24].

5.4 Sparse Confusion Matrices in SparseIBCC

Our SparseIBCC implementation enables the VB-IBCC algorithm to support an extreme number of classes. Recall that $\pi^{(k)}$ represents the confusion matrix of k^{th} annotator in Π . If families j and l never co-occur in any AV scan reports, then there is no evidence that family j has been confused for family l or vice versa. Because of this, $\pi_{jl}^{(k)}$ and $\pi_{lj}^{(k)} = 0$, $\forall k = 1, 2, ...K$. We observe that most malware families only co-occur with a

We observe that most malware families only co-occur with a very small subset of other families. For example, we found that \approx 99.5% of possible malware family pairs never co-occur within AV scan reports in the MOTIF dataset [14]. This property permits Π , as well as its prior A_0 , to be represented using a custom sparse format. Let F_j be an ordered set of malware families that co-occur with family *j*. Then, each $\alpha_0, j^{(k)} \in A_0$ and each $\pi_j^{(k)} \in \Pi$ can be represented as arrays of length $|F_j|$, where $|F_j| \leq L$ (and typically $|F_j| << L$). To avoid the use of ragged arrays, SparseIBCC stores Π and A_0 as matrices of shape $\sum_{j=1}^{L} |F_j| \times K$, and an additional data structure is used to navigate these matrices. Under the assumption that \approx 99.5% of possible malware family pairs do not co-occur in AV scan reports, SparseIBCC uses \approx 200× less memory to store Π and A_0 than a dense implementation.

5.5 Sparse Probabilistic Labels in SparseIBCC

Computing and storing t (the posterior) for N data points over all L classes is intractable when N and L have extreme size. Therefore, we assume that $t_i \in c_i$; that is, one of the annotated labels is the correct label. Although this is a naïve assumption in the general case, it is a reasonable one in the malware labeling domain. We expect malicious files to be scanned by a set of \approx 70 AV products from VirusTotal. If none of those AV products have a particular family in their detections, then we have extremely little confidence that that family is the correct one.

The O(NL) memory consumption of VB-IBCC for storing the posterior becomes O(NK) with this alteration. In our scenario where L=50,000 and K=103, our sparse approach would still consume \approx 500× less memory than VB-IBCC for storing t in the worst case. If we conservatively assume that each AV scan report contains 10 distinct families on average, this becomes \approx 5,000× less memory consumption. In experiments with small-scale malware datasets we found this change also increased accuracy.

WWW Companion '25, April 28-May 2, 2025, Sydney, NSW, Australia.

5.6 Family Confidence Scores

We found that after convergence, the posterior probability estimate of the most likely family for each scan was often very close to one, while all other posterior probabilities tended to be near zero. We believe that this is due to an interaction between the Softmax function and the extremely multiclass nature of our data. Because of this, for each scan report, ClarAVy outputs the most likely family and a confidence score determined by a separate model. Each confidence score indicates the "difficulty" of accurately labeling a given scan report. In general, we observe that scan reports with few AV detections, few malware families, and/or high disagreement between AV products are the most difficult to correctly label. The following features are used for difficulty estimation:

- The number of distinct families that were detected.
- The Shannon's entropy the detected families.
- The number of malicious detections divided by the total number of AVs that scanned the file.
- The number of AV labels with family names divided by the total number of detections.
- The number of AV labels with family names divided by the number of AVs that scanned the file.
- The probability of SparseIBCC's most likely family.
- The Shannon's entropy of SparseIBCC's predictions.

We trained an XGBoost classifier on a combination of the MOTIF and MalPedia dataset (with duplicates removed) using five-fold cross-validation. During training, the classifier was given the features listed above as input, and it predicted the probability that SparseIBCC made the correct family prediction. ClarAVy's confidence scores allow practitioners to use only high-confidence family labels, if that is a requirement. We provide a study of ClarAVy's family labeling accuracy relative to confidence score in Section 6.2.

6 Experiments

In our prior work, we evaluated ClarAVy's AV parsing, alias resolution, and tagging performance [16]. The focus of our evaluation in this work is on the malware family labeling task. During our evaluation, we compare ClarAVy with the five tools in Section 2. We also study how ClarAVy's accuracy is affected by confidence score. Finally, we show that ClarAVy can scale to a dataset of \approx 40 million VirusTotal scan reports, and we investigate the token taxonomy and alias mapping that ClarAVy generated from that dataset.

6.1 Family Labeling Experiments

Our evaluation is performed using the MOTIF and MalPedia datasets. MOTIF contains 3,095 malicious PE files with ground truth family labels [14]. MalPedia is continuously being updated and includes malware from a variety of file formats [27]. Some files in MalPedia have not been uploaded to VirusTotal and were excluded from our evaluation. We also performed label cleaning on MalPedia to remove generic family names and to fix unresolved family aliases. After this process, we were left with 9,847 files from 2,755 families in MalPedia. Importantly, we selected the MOTIF and MalPedia datasets because they have high-quality labels that are not derived from any antivirus products. MOTIF is labeled using open source reporting, and MalPedia is labeled using a mix of open-source reporting and YARA rule detections [14, 27]. Each tool in our evaluation has its own preferences for family alias naming. For the purposes of computing accuracy, a tool is considered to have made a correct prediction if it outputs any alias of the true malware family. Family prediction accuracies are shown in Table 2, where ClarAVy dominates all prior methods, and an ablation shows our SparseIBCC improves accuracy by \approx 4-5% over plurality voting. For each tool, we describe our experimental procedure and discuss the results.

Table 2: Comparing ClarAVy's family labeling accuracy against prior tools. ClarAVy is 8 percentage points more accurate than all other tools on MOTIF, and 12 percentage points more accurate than all other tools on MalPedia.

Labeler Name	MOTIF	MalPedia
AVClass (Defaults)	51.41%	43.78%
AVClass w/ Update Module	54.09%	44.08%
EUPHONY	29.23%	OOM
AVClass++ (Defaults)	44.09%	41.07%
Sumav	DNF	DNF
TagClass w/ Plurality Voting	37.38%	33.89%
TagClass w/ Dawid-Skene	$\approx 56\%$ 1	N/A
ClarAVy w/ Plurality Voting	60.00%	51.23%
ClarAVy w/ SparseIBCC	64.16%	56.88%

6.1.1 Evaluating AVClass. AVClass comes with a default token taxonomy and alias mapping. It also has an update module that allows a token taxonomy and alias mapping to be generated from a large corpus of VirusTotal scans [30]. We ran the update module using our collection of \approx 40 million VirusTotal scans. Compared to the default settings, this increased AVClass' accuracy by 2.68 percentage points on MOTIF and 0.30 percentage points on MalPedia.

We found that AVClass' update module has a high false positive rate when identifying aliases, primarily due to downstream errors during AV parsing. When run on our set of \approx 40 million scan reports, AVClass' update module found 4,117 new pairs of token aliases. However, 1,902 of these alias pairs included at least one token which ClarAVy identifies as a suffix token. At minimum, this is an error rate of 46.20%. In a manual inspection of the new alias pairs, we found additional errors that were likely caused by AVClass' loose co-occurrence requirements during alias resolution.

6.1.2 Evaluating EUPHONY. We ran EUPHONY under default settings on both datasets [11]. EUPHONY's accuracy on the MOTIF dataset was just 29.23%. When run on the MalPedia dataset, EU-PHONY consumed 128GB of RAM and crashed with an "Out of Memory" (OOM) error. Running out of memory on fewer than 10,000 scans demonstrates EUPHONY is unable to scale to large dataset sizes, and other settings do not alleviate this constraint.

6.1.3 Evaluating AVClass++. AVClass++ is a fork of the original version of AVClass, prior to AVClass' merge with AVClass2 [18, 30, 31]. When run with default settings, AVClass++ is outperformed by the current version of AVClass, likely due to improvements made when the original AVClass was combined with AVClass2.

¹Unable to reproduce family inference accuracy experiments from [13] because code is not available.

6.1.4 Evaluating Sumav. Sumav creates a token taxonomy by building a graph of related tokens in scan reports [17]. We attempted to run Sumav's graph building module on both datasets, but after 24 hours neither program had completed. These runtime requirements make Sumav impractical to use in real-world settings.

6.1.5 Evaluating TagClass. We ran TagClass' update, clean, and parse modules on MOTIF and MalPedia with default settings to generate a token taxonomy. Potential family tokens given a score greater than or equal to 8 (out of a possible 10) were accepted as family names. We then used plurality voting to infer malware families for the files in MOTIF and MalPedia. TagClass with plurality voting was 37.38% accurate on MOTIF and 33.89% accurate on MalPedia. The primary sources of error in TagClass' predictions were suffix tokens being incorrectly identified as family tokens and a lack of alias resolution.

Unfortunately, the code implementing TagClass' Dawid-Skene malware family inference is not publicly available, so we were unable to reproduce experiments by Jiang et al. [13]. The authors reported an accuracy of \approx 56% on 1,972 files selected from MOTIF, which is \approx 19 percentage points higher than our plurality voting findings for TagClass. The difference in voting strategy is unlikely to be the sole cause of this discrepancy. When evaluating TagClass on MOTIF, Jiang et al. [13] excluded files for which TagClass identified no families. Additionally, they excluded entire malware families from MOTIF at their discretion. We believe that these actions may have inflated their reported accuracy due to selection bias.

6.1.6 Evaluating ClarAVy. We first labeled MOTIF and Malpedia with ClarAVy using plurality voting rather than SparseIBCC. This allowed us to compare ClarAVy against other AV labeling tools that use plurality voting, such as AVClass and AVClass++. On average, ClarAVy was 6.53 percentage points more accurate than AVClass (with update module), 13.04 percentage points more accurate than AVClass++, and 19.98 percentage points more accurate than Tag-Class when each tool used plurality voting. This suggests that ClarAVy has higher-fidelity AV parsing and alias resolution than the other surveyed tools, since the voting method was constant.

We then labeled both datasets using ClarAVy with default settings. The use of SparseIBCC rather than plurality voting raised ClarAVy's accuracy by an average of 4.91 percentage points. Clar-AVy was 11.44 percentage points more accurate than AVClass (with update module) on average. It was approximately 8 percentage points higher than TagClass' reported accuracy on MOTIF.

6.2 Family Confidence Score Experiments

ClarAVy provides a confidence score for each of its predictions. Users who want only high-confidence family labels can ignore family labels that recieve a confidence score below a given threshold. For example, Figure 5 shows that ClarAVy labels for the MOTIF dataset with a confidence score of 70% or above are \approx 90% accurate. Figure 6 shows that our confidence scores are stable – as family labels with the next-lowest confidence scores are ignored, the accuracy of ClarAVy's family inference on the remaining scan reports increases close to linearly.

Practitioners that build malware datasets by discarding files with low-confidence scan reports are cautioned to consider selection bias in their methodology. Family labels with higher-confidence scores are likely to correspond to malicious files that are less evasive and/or have better AV coverage [19].

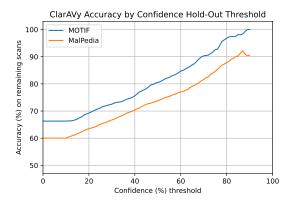


Figure 5: Accuracy of ClarAVy if scans below the given confidence are ignored. No scans had a confidence of 92% or higher. ClarAVy has more than 90% accuracy on MOTIF when using a confidence threshold of 70%.

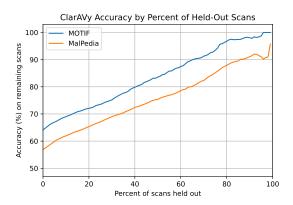


Figure 6: Accuracy of ClarAVy if a given percentage of scans with the lowest confidence scores are held out. ClarAVy's accuracy increases almost linearly as scans with the nextlowest confidence are held out.

6.3 Running ClarAVy on Large-Scale Datasets

To show that ClarAVy can scale to massive dataset sizes, we ran it on the \approx 40 million VirusTotal scans we collected for VirusShare chunks 0-465, passing flags to output the generated taxonomy and alias mapping [1, 37]. While processing this dataset, ClarAVy identified 48,417 malware families which were not part of its default token taxonomy and resolved 4,472 pairs of aliases which were not in its default alias mapping. More statistics about ClarAVy's lexical category assignments are shown in Table 3. A list of the most common families and tags output by ClarAVy is in Appendix A.

In the former experiment, ClarAVy ran on Intel Xeon E7-8870 CPUs with 128 threads. ClarAVy spent 17 hours and 44 minutes

Table 3: The number of tokens of each type in ClarAVy's default taxonomy, and the number of tokens that were identified by running ClarAVy on ≈40 million VirusTotal reports.

Туре	Default Tax.	Generated Tax.	New Tokens
FAM	3,973	52,371	48,398
GRP	240	258	18
BEH	2,626	3,092	466
FILE	381	472	91
PACK	144	145	1
HEUR	93	2,798	2705
PRE	193	1,619	1,426

parsing the set of scan reports for the first time, 35 minutes generating the token taxonomy and performing alias resolution, 18 hours and 49 minutes on the second pass over the scan reports, and 1 hour and 3 minutes on SparseIBCC. Disk I/O is ClarAVy's main bottleneck, and we believe that reading scan reports over a network-mounted drive caused AV parsing to be especially slow in this instance. SparseIBCC took up just a portion of ClarAVy's overall runtime because it has been optimized with just-in-time compilation and benefits from the high number of threads used.

To investigate how SparseIBCC runtime scales with the number of AV scan reports, we re-ran ClarAVy on the first 100K, 500K, 1M, 5M, and 10M VirusTotal reports from our VirusShare collection. We plotted the runtime of SparseIBCC in Figure 7. The figure also includes a quadratic curve of best fit for the collected data, which indicates that SparseIBCC's runtime complexity is sub-linear in practice. We expect that this is because the rate of encountering new families decreases as dataset size increases. ClarAVy is able to scale to much larger dataset sizes than TagClass (which is bound by the quadratic memory requirements of the original Dawid-Skene algorithm), EUPHONY (which ran out of memory on \approx 10,000 files), and Sumav (which took more than 24 hours to process \approx 3,000 files).

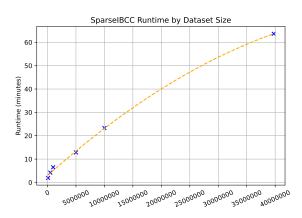


Figure 7: SparseIBCC runtime in comparison to dataset size.

6.4 Family Labeling Discussion

Family classification is an inherently difficult task due to the unreliability of AV detections, naming inconsistencies, and its extremely multiclass nature. Although ClarAVy is an improvement over prior work, its base accuracy may still not be sufficient for applications that require extremely precise family labels. There is diminishing opportunity to further raise base accuracy due to the overall difficulty of scan reports that ClarAVy mislabels. In MOTIF, 18.64% of scan reports are impossible to correctly label using AV aggregation because no AV detections contain the true family name. An additional 11.53% of scan reports are extremely difficult to label because the true family is only present in a single AV detection.

Encouragingly, many of the incorrectly predicted labels in our evaluation of ClarAVy were somehow related to the true family. For example, ClarAVy incorrectly labeled 168 files in MalPedia as the Zeus family. However, 133 of these (79%) were from the VMZeus, Citadel, KINS, Zeus Panda, Zeus Sphinx, Floki Bot, or Gameover Zeus families. Each of these are variants of Zeus; they are based on Zeus' source code but are different enough to receive a new separate family name. In another instance, ClarAVy incorrectly labeled 47 files in MalPedia as the NukeSped family. NukeSped is a remote access tool that is a signature family of the Lazarus group, which is a North Korean APT group. We found that the 47 files incorrectly labeled as NukeSped belonged to 33 other families, all of which were attributed to a North Korean threat group (one family to Kimsuky, and the rest to the Lazarus group). AV products seem to be using NukeSped as a catchall when they cannot determine a more specific family for malware associated with North Korea.

In these case studies, the lack of coverage and/or specificity by AV products led to ClarAVy outputting an incorrect family name. We observe that AV products prioritize malicious detection while accurate family identification is a secondary concern. To make significant progress possible, AV products must devote more resources to improved family coverage.

7 Industry Use and Conclusion

ClarAVy has already been in an industry setting to label more than 1.5 million VirusTotal scans collected between November 2023 and April 2024. We have confirmed that although there are minor drifts in AV detection structure and naming within this newer set of data, ClarAVy's AV parsing functions remain effective and robust. We are actively working on deploying ClarAVy to a live feed of malware, where it will label and tag \approx 400,000 files daily.

The prior version of ClarAVy is available on GitHub² as of the time of writing [16]. Following publication, ClarAVy will be updated to include the contributions of this work: support for accurate and scalable malware family labeling, as well as incremental improvements to AV parsing, alias resolution, and tagging. We plan to continue supporting ClarAVy and are actively working on new features, such as improved confidence scoring.

To our knowledge, ClarAVy is the first AV-based malware labeling tool with an intelligent aggregation strategy that can scale to datasets in the tens of millions of scan reports. We found that ClarAVy's malware family labels were an average of 11.44 percentage points more accurate than AVClass'. ClarAVy will facilitate improvements in downstream tasks that require large quantities of high-quality malware family labels, such as the training of ML classifiers.

²https://github.com/FutureComputing4AI/ClarAVy/

ClarAVy: A Tool for Scalable and Accurate Malware Family Labeling

WWW Companion '25, April 28-May 2, 2025, Sydney, NSW, Australia.

References

- [1] [n.d.]. VirusShare.com Because Sharing is Caring. https://virusshare.com/, Last accessed on 2024-11-17.
- [2] Ulrich Bayer, Paolo Milani Comparetti, Clemens Hlauschek, Christopher Kruegel, and Engin Kirda. 2009. Scalable, behavior-based malware clustering. In NDSS 2009, 16th Annual Network and Distributed System Security Symposium. http: //www.eurecom.fr/publication/2783
- [3] Marcus Botacin, Fabricio Ceschin, Paulo de Geus, and André Grégio. 2020. We need to talk about antiviruses: challenges & pitfalls of AV evaluations. *Computers & Security* 95 (2020), 101859. https://doi.org/10.1016/j.cose.2020.101859
- [4] Marcus Botacin, Felipe Duarte Domingues, Fabrício Ceschin, Raphael Machnicki, Marco Antonio Zanata Alves, Paulo Lício de Geus, and André Grégio. 2022. Antiviruses under the microscope: A hands-on perspective. *Computers & Security* 112 (2022), 102500.
- [5] Bob Carpenter. 2008. Multilevel bayesian models of categorical data annotation. Unpublished manuscript 17, 122 (2008), 45–50.
- [6] Fernando C. Colon Osorio, Hongyuan Qiu, and Anthony Arrott. 2015. Segmented sandboxing - A novel approach to Malware polymorphism detection. In 2015 10th International Conference on Malicious and Unwanted Software (MALWARE). 59-68. https://doi.org/10.1109/MALWARE.2015.7413685
- [7] Alexander Philip Dawid and Allan M Skene. 1979. Maximum likelihood estimation of observer error-rates using the EM algorithm. *Journal of the Royal Statistical Society: Series C (Applied Statistics)* 28, 1 (1979), 20–28.
- [8] Karsten Hahn. [n. d.]. Malware Naming Hell Part 1: Taming the mess of AV detection names. https://www.gdatasoftware.com/blog/2019/08/35146-tamingthe-mess-of-av-detection-names, Last accessed on 2024-11-17.
- [9] Richard Harang and Ethan M. Rudd. 2020. SOREL-20M: A Large Scale Benchmark Dataset for Malicious PE Detection. arXiv:2012.07634 [cs.CR]
- [10] Wenyi Huang and Jack Stokes. 2016. MtNet: A Multi-Task Neural Network for Dynamic Malware Classification. In International Conference on Detection of Intrusions. https://doi.org/10.1007/978-3-319-40667-1_20
- [11] Médéric Hurier, Guillermo Suarez-Tangil, Santanu Kumar Dash, Tegawendé F. Bissyandé, Yves Le Traon, Jacques Klein, and Lorenzo Cavallaro. 2017. Euphony: Harmonious Unification of Cacophonous Anti-Virus Vendor Labels for Android Malware. In 2017 IEEE/ACM 14th International Conference on Mining Software Repositories (MSR). 425–435. https://doi.org/10.1109/MSR.2017.57
- [12] Yongkang Jiang, Gaolei Li, and Shenghong Li. 2023. TagClass: A Tool for Extracting Class-Determined Tags from Massive Malware Labels via Incremental Parsing. In 2023 53rd Annual IEEE/IFIP International Conference on Dependable Systems and Networks (DSN). 193–200. https://doi.org/10.1109/DSN58367.2023.00029
- [13] Yongkang Jiang, Gaolei Li, Shenghong Li, Ying Guo, and Kai Zhou. 2024. Crowdsourcing Malware Family Annotation: Joint Class-Determined Tag Extraction and Weakly-Tagged Sample Inference. *IEEE Transactions on Network and Service Management* (2024), 1–1. https://doi.org/10.1109/TNSM.2024.3373601
- [14] Robert J Joyce, Dev Amlani, Charles Nicholas, and Edward Raff. 2023. Motif: A malware reference dataset with ground truth family labels. *Computers & Security* 124 (2023), 102921.
- [15] Robert J. Joyce, Edward Raff, and Charles Nicholas. 2021. Rank-1 Similarity Matrix Decomposition For Modeling Changes in Antivirus Consensus Through Time. In Proceedings of the Conference on Applied Machine Learning in Information Security. 54–69.
- [16] Robert J. Joyce, Edward Raff, Charles Nicholas, and James Holt. 2023. MalDICT: Benchmark Datasets on Malware Behaviors, Platforms, Exploitation, and Packers. In Proceedings of the Conference on Applied Machine Learning in Information Security. 105–121.
- [17] Sangwon Kim, Wookhyun Jung, KyungMin Lee, HyungGeun Oh, and Eui Tak Kim. 2022. Sumav: Fully automated malware labeling. *ICT Express* 8, 4 (2022), 530–538.
- [18] Yura Kurogome. 2019. AVCLASS++: Yet Another Massive Malware Labeling Tool. (2019). https://github.com/killvxk/avclassplusplus Black Hat Europe.
- [19] Peng Li, Limin Liu, Debin Gao, and Michael K. Reiter. 2010. On Challenges in Evaluating Malware Clustering. In *Recent Advances in Intrusion Detection*, Somesh Jha, Robin Sommer, and Christian Kreibich (Eds.). 238–255.
- [20] Abedelaziz Mohaisen and Omar Alrawi. 2013. Unveiling Zeus: Automated Classification of Malware Samples. In Proceedings of the 22nd International Conference on World Wide Web (Rio de Janeiro, Brazil) (WWW '13 Companion). Association for Computing Machinery, New York, NY, USA, 829–832. https://doi.org/10.1145/2487788.2488056
- [21] Aziz Mohaisen and Omar Alrawi. 2014. AV-Meter: An Evaluation of Antivirus Scans and Labels. In Detection of Intrusions and Malware, and Vulnerability Assessment - 11th International Conference, DIMVA 2014, Egham, UK, July 10-11, 2014.

Proceedings (Lecture Notes in Computer Science, Vol. 8550), Sven Dietrich (Ed.). Springer, 112–131. https://doi.org/10.1007/978-3-319-08509-8_7

- [22] Aziz Mohaisen, Omar Alrawi, Matt Larson, and Danny McPherson. 2014. Towards a Methodical Evaluation of Antivirus Scans and Labels. In *Information Security Applications*, Yongdae Kim, Heejo Lee, and Adrian Perrig (Eds.). Cham, 231–241.
 [23] Aziz Mohaisen, Omar Alrawi, and Manar Mohaisen. 2015. AMAL: High-fidelity,
- [23] Aziz Mohaisen, Omar Alrawi, and Manar Mohaisen. 2015. AMAL: High-fidelity, behavior-based automated malware analysis and classification. *Computers & Security* 52 (2015), 251 – 266. https://doi.org/10.1016/j.cose.2015.04.001
- [24] Todd K Moon. 1996. The expectation-maximization algorithm. IEEE Signal processing magazine 13, 6 (1996), 47-60.
- [25] Lakshmanan Nataraj, Shanmugavadivel Karthikeyan, Grégoire Jacob, and B. Manjunath. 2011. Malware Images: Visualization and Automatic Classification. (07 2011). https://doi.org/10.1145/2016904.2016908
- [26] Tirth Patel, Fred Lu, Edward Raff, Charles Nicholas, Cynthia Matuszek, and James Holt. 2023. Small Effect Sizes in Malware Detection? Make Harder Train/Test Splits! Proceedings of the Conference on Applied Machine Learning in Information Security (2023). https://arxiv.org/abs/2312.15813
- [27] D Plohmann, M Clauss, Steffen Enders, and Elmar Padilla. 2017. Malpedia: A Collaborative Effort to Inventorize the Malware Landscape. In *The Journal on Cybercrime & Digital Investigations*, Vol. 3. https://doi.org/10.18464/cybin.v3i1.17
- [28] Y. Qiao, X. Yun, and Y. Zhang. 2016. How to Automatically Identify the Homology of Different Malware. In 2016 IEEE Trustcom/BigDataSE/ISPA. 929–936. https: //doi.org/10.1109/TrustCom.2016.0158
- [29] Marcos Sebastián and Juan Caballero. 2023. AVClass. (2023). https://github.com/ killvxk/avclassplusplus
- [30] Marcos Sebastián, Richard Rivera, Platon Kotzias, and Juan Caballero. 2016. AVclass: A Tool for Massive Malware Labeling. In *Research in Attacks, Intrusions, and Defenses*, Fabian Monrose, Marc Dacier, Gregory Blanc, and Joaquin Garcia-Alfaro (Eds.). Cham, 230–253.
- [31] Silvia Sebastián and Juan Caballero. 2020. AVClass2: Massive Malware Tag Extraction from AV Labels. CoRR abs/2006.10615 (2020). arXiv:2006.10615 https: //arxiv.org/abs/2006.10615
- [32] Maximilien Servajean, Alexis Joly, Dennis Shasha, Julien Champ, and Esther Pacitti. 2017. Crowdsourcing Thousands of Specialized Labels: A Bayesian Active Training Approach. *IEEE Transactions on Multimedia* 19, 6 (2017), 1376–1391. https://doi.org/10.1109/TMM.2017.2653763
- [33] Edwin Simpson, Stephen Roberts, Ioannis Psorakis, and Arfon Smith. 2013. Dynamic bayesian combination of multiple imperfect classifiers. *Decision making* and imperfection (2013), 1–35.
- [34] Vaibhav B Sinha, Sukrut Rao, and Vineeth N Balasubramanian. 2018. Fast dawidskene: A fast vote aggregation scheme for sentiment classification. arXiv preprint arXiv:1803.02781 (2018).
- [35] Kyle Soska, Chris Gates, Kevin A. Roundy, and Nicolas Christin. 2017. Automatic Application Identification from Billions of Files. In Proceedings of the 23rd ACM SIGKDD International Conference on Knowledge Discovery and Data Mining (Halifax, NS, Canada) (KDD '17). Association for Computing Machinery, New York, NY, USA, 2021–2030. https://doi.org/10.1145/3097983.3098196
- [36] Daniele Ucci, Leonardo Aniello, and Roberto Baldoni. 2019. Survey of machine learning techniques for malware analysis. *Computers & Security* 81 (2019), 123 – 147. https://doi.org/10.1016/j.cose.2018.11.001
- [37] VirusTotal. [n. d.]. File statistics during last 7 days. https://www.virustotal.com/ en/statistics/, Last accessed on 2024-11-17.
- [38] Daniel Votipka, Seth Rabin, Kristopher Micinski, Jeffrey S. Foster, and Michelle L. Mazurek. 2020. An Observational Investigation of Reverse Engineers' Processes. In 29th USENIX Security Symposium (USENIX Security 20). USENIX Association, 1875–1892. https://www.usenix.org/conference/usenixsecurity20/presentation/ votipka-observational
- [39] Mayuri Wadkar, Fabio Di Troia, and Mark Stamp. 2020. Detecting malware evolution using support vector machines. *Expert Systems with Applications* 143 (2020), 113022. https://doi.org/10.1016/j.eswa.2019.113022
- [40] Limin Yang, Arridhana Ciptadi, Ihar Laziuk, Ali Ahmadzadeh, and Gang Wang. 2021. BODMAS: An open dataset for learning based temporal analysis of PE malware. In 2021 IEEE Security and Privacy Workshops (SPW). IEEE, 78–84.
- [41] Yuchen Zhang, Xi Chen, Dengyong Zhou, and Michael I Jordan. 2014. Spectral methods meet EM: A provably optimal algorithm for crowdsourcing. Advances in neural information processing systems 27 (2014).
- [42] Shuofei Zhu, Jianjun Shi, Limin Yang, Boqin Qin, Ziyi Zhang, Linhai Song, and Gang Wang. 2020. Measuring and Modeling the Label Dynamics of Online Anti-Malware Engines. In 29th USENIX Security Symposium (USENIX Security 20). USENIX Association, 2361–2378. https://www.usenix.org/conference/ usenixsecurity20/presentation/zhu

Appendix A

Table 4: The 50 most common	families and tags applied to	VirusShare chunks 0-465, descending.

FAM	GRP	BEH	FILE	VULN	РАСК
ramnit	equationgroup	downloader	js	ms04_028	nsis
blackhole	turla	iframe	pdf	cve_2017_11882	upx
coinhive	bronzebutler	backdoor	msil	cve_2017_0199	themida
aceliker	darkhotel	adware	vbs	ms03_43	vmprotect
bjack	strongpity	worm	html	cve_2012_1723	aspack
virut	apt28	redirector	android	cve_2007_0071	upack
nultiplug	apt1	dropper	dos	ms06_014	fsg
nstallcore	apt32	virus	bat	cve_2006_4777	nsanti
oftpulse	lazarusgroup	passwordstealer	autoit	cve_2014_6332	pecompact
ìrseria	apt29	spyware	w97m	cve_2010_1885	nspack
ryxos	gamaredon	startpage	java	cve_2018_0870	nspm
oadmoney	apt12	fakeantivirus	php	cve_2008_2551	mystic
zeus	lamberts	injector	lnk	cve_2017_1182	mpress
onlinegames	ta505	exploit	win64	cve_2011_2462	rlpack
lomaiq	patchwork	dialer	linux	cve_2010_0806	mew
vacatac	muddywater	pua	script	cve_2012_0158	molebox
vobfus	apt27	packed	powershell	cve 2012_0156	execryptor
nstallrex	operationtransparenttribe	rootkit	win95	ms05_009	armadillo
llaple	hellsing	banker	macosx	ms08_067	pespin
tykymber	operationirontiger	phishing	macroword	cve_2014_6352	ntkrnlpacker
codecpack	apt17	coinminer	hllo	cve_2014_0332 cve_2014_0496	privateexeprotector
upigon	operationnightdragon	autorun	shellcode	cve_2014_0490	lighty
			x97m		0,
norstar	apt33	ransom		ms06_024	zprotect
negasearch	apt36	clicker	python	cve_2012_0507	orien
olimba	operationlotusblossom fin7	bho	autocad	cve_2010_4452	pearmor
ality		antiav	perl	cve_2013_1331	asprotect
witscroll	greenbug	ircbot	win16	cve_2009_2501	yoda
99shell	unit8200	hacktool	swf	ms04_025	exestealth
vuner	operationdarkseoul	proxy	excelformula	cve_2012_1889	pex
redirme	operationgrizzlysteppe	keylogger	j2me	cve_2010_0188	expressor
oifrose	apt10	installer	symbos	cve_2012_1526	bero
ldrop	apt35	flooder	macroexcel	cve_2021_26855	enigmaprotector
lectrorat	sandworm	riskware	unix	cve_2019_0903	npack
overdoom	platinum	fakealert	vba	cve_2014_6342	packman
enos	tontoteam	fraud	msword	cve_2010_3962	obsidium
criptip	donotteam	remoteshell	msexcel	cve_2017_8759	thinstall2425
linkx	ke3chang	patcher	driver	cve_2017_2927	telock
outbrowse	operationdesertfalcons	fakejquery	rtf	cve_2010_0840	vprotect
emotet	apt34	cryptor	msoffice	ms03_043	maskpe
ouzus	apt40	joke	asp	cve_2011_3544	xcomp
bscam	apt37	bootkit	multi	cve_2013_2423	bitarts
dss	apt15	blocker	macro	cve_2012_4681	spack
ptimuminstaller	easternroppels	keygen	autolisp	cve_2021_27065	mpack
iemucod	molerats	toolbar	a97m -	cve_2017_0245	exe32pack
mrig	operationtropictrooper	constructor	delphi	cve_2011_0611	repacked
refroso	apt30	hoax	comwar	cve_2010_2586	niceprotect
lystudio	blacktech	regrun	ruby	cve_2013_0028	upc
rchsms	volatilecedar	servstart	rar	cve_2010_3333	pcmm
picololo	ta428	killfiles	corrupted	cve_2020_0601	nakedpack
fundf	ta21	antifw	winnt	cve_2014_2804	ppp