# Rational values of the weak saturation limit

Ruben Ascoli<sup>\*</sup> and Xiaoyu He<sup>†</sup>

January 28, 2025

#### Abstract

Given a graph F, a graph G is weakly F-saturated if all non-edges of G can be added in some order so that each new edge introduces a copy of F. The weak saturation number wsat(n, F) is the minimum number of edges in a weakly F-saturated graph on n vertices. Bollobás initiated the study of weak saturation in 1968 to study percolation processes, which originated in biology and have applications in physics and computer science. It was shown by Alon that for each F, there is a constant  $w_F$  such that wsat $(n, F) = w_F n + o(n)$ . We characterize all possible rational values of  $w_F$ , proving in particular that  $w_F$  can equal any rational number at least  $\frac{3}{2}$ .

### 1 Introduction

Given a (finite, simple) graph F, an F-bootstrap percolation process on a host graph G is a sequence  $G = G_0 \subseteq G_1 \subseteq \ldots \subseteq G_m$  where  $G_i$  is obtained from  $G_{i-1}$  by adding an edge which creates a new copy of F. Bollobás initiated the study of F-bootstrap percolation processes in 1968 [3] as a graph-theoretic analogue of self-reproducing cellular automata from biology [13] and percolation models prevalent in physics, see e.g. [1]. Monotone cellular automata such as bootstrap percolation have received significant attention in both mathematics and statistical physics with the resolution of the so-called universality conjecture [5].

A graph G on n vertices is weakly F-saturated (or just weakly saturated if F is clear from context) if there exists an F-bootstrap percolation process  $G = G_0 \subseteq G_1 \subseteq \ldots \subseteq G_m = K_n$ . For given F and  $n \ge 1$ , the weak saturation number weat(n, F) is the minimum number of edges in a weakly saturated graph on n vertices. We denote by wSAT(n, F) the set of all weakly saturated graphs on n vertices, and by wSAT(n, F) the subset of wSAT(n, F) of minimum weakly saturated graphs, i.e. those with exactly weat(n, F) edges.

Determining the exact value of wsat(n, F) proves to be a difficult problem in general: even the value of wsat $(n, K_s)$ , which is the original problem posed by Bollobás, was only determined by Lovász [12] in 1977, who showed that wsat $(n, K_s) = \binom{n}{2} - \binom{n-s+2}{2} = (s-2)n - \binom{s-1}{2}$ . This problem continued to attract significant attention even after its resolution; new proofs were given by Alon [2], by Frankl [8], and two different proofs were discovered by Kalai [9, 10]. The last decade has seen much progress in this direction for various classes of graphs, including stars, complete bipartite graphs, and other small graphs; see for example [6, 7, 14, 11, 19]. Recent work [15, 17] has also studied the weak saturation number for hypergraphs. However, exact values of wsat(n, F) are still only known for very specific graphs.

As for the asymptotics of wsat(n, F), Alon [2] showed via a subadditivity argument that the limit

$$w_F := \lim_{n \to \infty} \frac{\operatorname{wsat}(n, F)}{n},$$

<sup>\*</sup>School of Mathematics, Georgia Institute of Technology, Atlanta, GA 30332. Email: rascoli3@gatech.edu

<sup>&</sup>lt;sup>†</sup>School of Mathematics, Georgia Institute of Technology, Atlanta, GA 30332. Email: xhe399@gatech.edu.

which we call the *weak saturation limit* of F, always exists. Faudree, Gould, and Jacobson [7] showed that  $w_F$  is closely controlled by the minimum degree  $\delta_F$  of F, via the inequalities

$$\frac{\delta_F}{2} - \frac{1}{\delta_F + 1} \le w_F \le \delta_F - 1. \tag{1}$$

Recently, Terekhov and Zhukovskii [16] discovered an error in the proof of the lower bound in (1) and gave a new proof. They also constructed explicit examples showing that  $w_F$  can take on any multiple of  $\frac{1}{\delta_F+1}$  within the interval (1).

The purpose of this paper is to fully characterize the possible rational values of  $w_F$ .

**Theorem 1.1.** The rational values of the weak saturation limit  $w_F$  are precisely

$$\{0\} \cup \{1 - 1/k : k \ge 3\} \cup \{1\} \cup \{3/2 - 1/k : k \ge 4 even\} \cup (\mathbb{Q} \cap [3/2, \infty)).$$

Surprisingly, any rational number at least 3/2 is attainable by  $w_F$ , while below 3/2, the situation is more discrete, with only a single accumulation point at 1. Theorem 1.1 breaks naturally into two cases.

**Theorem 1.2** (Sparse Regime). Suppose  $\delta \geq 2$  and  $w < \delta/2$ . There exists a graph F with  $\delta_F = \delta$  and  $w_F = w$  if and only if  $w = \delta/2 - 1/k$  where k is the number of vertices in some  $\delta$ -regular graph, i.e.  $k \geq \delta + 1$  and k must be even if  $\delta$  is odd.

For  $w \geq \delta/2$ , the behavior is radically different.

**Theorem 1.3** (Dense Regime). For any  $\delta \geq 2$  and rational w in the following ranges, there exists a graph F with  $\delta_F = \delta$  and  $w_F = w$ :

1. 
$$\delta \in \{2, 3, 4\}$$
 and  $w \in \mathbb{Q} \cap [\delta/2, \delta - 1]$ .

2. 
$$\delta \geq 6$$
 and  $w \in \mathbb{Q} \cap [\delta/2, \delta/2 + 1/2]$ .

We believe that with more work, Theorem 1.3 can be strengthened to show that  $\mathbb{Q} \cap [\delta/2, \delta - 1]$  is achievable for all  $\delta \geq 2$ . As our arguments tend to get stronger for larger  $\delta$ , the main difficulty seems to lie in extending the delicate explicit constructions for  $\delta = 3, 4$  to  $\delta = 5$ .

By (1), we have  $w_F = 0$  if  $\delta = 1$ , so Theorem 1.1 follows immediately from Theorem 1.2 and Theorem 1.3.

This paper is organized as follows. In Section 2, we prove our main technical lemma, inspired by [16], for constructing F with a target value of  $w_F$ . In Section 3, we prove Theorem 1.2, where the main difficulty is showing that no small values of  $w_F$  are possible other than the specific family described. In Section 4, we prove Theorem 1.3 by showing that any rational value in the target interval can be achieved; the construction is obtained by carefully attaching an expander graph to a large clique. We conclude the paper in Section 5 with a few of the fascinating open problems that remain in this area.

### 2 Preliminaries

In this section we prove our main technical tool for constructing F with a given weak saturation limit. We begin with the following definitions, slightly modified from [16].

**Definition 2.1.** For a subset S of V(F), let  $m_F(S)$  denote the number of edges in F with at least one endpoint in S. Given a nonempty subset  $S \subseteq V(F)$ , define  $\gamma_F(S) = (m_F(S) - 1)/|S|$ , and let  $\gamma_F = \min_{\emptyset \subseteq S \subseteq V(F)} \gamma_F(S)$ .

Terekhov and Zhukovskii related  $w_F$  to  $\gamma_F$  as follows.

**Lemma 2.2** ([16, Theorem 2.1 and Section 3.1]). For any graph  $F, w_F \ge \gamma_F$ .

Although  $w_F$  and  $\gamma_F$  are not always equal, our key lemma states that every value attained by  $\gamma$  is attained by w.

#### **Lemma 2.3.** Given a graph F, there exists a graph $\tilde{F}$ with $\delta_{\tilde{F}} = \delta_F$ and $w_{\tilde{F}} = \gamma_F$ .

*Proof.* Let  $\emptyset \subseteq S \subseteq V(F)$  be the vertex subset achieving  $\gamma_F = \gamma_F(S)$ . We may assume that there exists  $f_0 \in V(F) \setminus S$  which is not adjacent to any vertex in S. To accomplish this, we can for example modify F by taking its disjoint union with a very large clique.

Let F be the disjoint union of all spanning supergraphs of F, including F itself. Clearly,  $\delta_{\tilde{F}} = \delta_F$ . It remains to show that  $w_{\tilde{F}} = \gamma_F$ , which we break into two claims.

#### **Claim.** With $\tilde{F}$ as above, $w_{\tilde{F}} \geq \gamma_F$ .

Proof. By Lemma 2.2, it suffices to show that  $\gamma_{\tilde{F}} = \gamma_F$ . We first reduce to the case that T lies in a single spanning supergraph of F. If T intersects multiple connected components of  $\tilde{F}$ , then by the formula  $\gamma_{\tilde{F}}(T) = (e(T) - 1)/|T|$ , if we restrict to the sparsest component of T,  $\gamma_{\tilde{F}}(T)$  can only decrease. Now, if  $T \subseteq V(\tilde{F})$  lies inside one of the supergraphs of F in  $\tilde{F}$ , then to minimize  $\gamma_{\tilde{F}}(T)$ , we should choose the corresponding subset inside F itself; but then, T = S is the  $\gamma_{\tilde{F}}$ -minimizing choice by definition of S, as desired.

### **Claim.** With $\tilde{F}$ as above, $w_{\tilde{F}} \leq \gamma_F$ .

Proof. Define weakly  $\tilde{F}$ -saturated graphs  $G_i$  as follows. Let K be a clique of size  $|V(\tilde{F})| + 1$ , and choose an arbitrary set  $U \subseteq V(K)$  of size  $|V(F) \setminus S|$ . Also, fix an arbitrary edge  $e^*$  incident to S. Let  $V(G_i) = K \sqcup S_1 \sqcup \cdots \sqcup S_i$  where each  $|S_i| = |S|$ . The edges of  $G_i$  are such that K forms a clique, and for each  $1 \leq j \leq i$ , the induced subgraph  $G_i[U \cup S_j]$  is an isomorphic copy of  $F - e^*$  where the isomorphism identifies  $S_j$  with S, except that the subgraph on U is replaced by a clique. There are no edges between two different  $S_j$ .

Clearly,  $\lim_{i\to\infty} \frac{e(G_i)}{|V(G_i)|} = \gamma_F(S) = \gamma_F$ . We argue that  $G_i$  is weakly  $\tilde{F}$ -saturated by induction on i. Take  $i \geq 1$  and assume  $G_{i-1}$  is weakly  $\tilde{F}$ -saturated. Using this assumption, we now describe an F-bootstrap percolation process that restores all the edges missing from  $G_i$ . First, since  $G_i \setminus S_i$  is isomorphic to  $G_{i-1}$ , by induction we may restore all the missing edges in  $G_i$  except for those incident to  $S_i$ . Let  $K' = V(G_i) \setminus S_i$ , which at this point forms a clique.

Next, restore the image of the deleted edge  $e^*$  incident to  $S_i$ . This creates a new copy of  $\tilde{F}$  since a new copy of F is formed by  $e^*$ , and the rest of  $\tilde{F}$  is found in K'. Next, restore the remaining edges within  $S_i$  or with one end in  $S_i$  and the other in U. Each such edge creates a new copy of  $\tilde{F}$  since a new copy of some supergraph of F is introduced on the vertex set  $S_i \cup U$ , and the rest of  $\tilde{F}$  can be found in K'.

Finally, restore all remaining edges between  $S_i$  and  $K' \setminus U$ . For each such edge uv with  $u \in S_i$  and  $v \in K' \setminus U$ , consider the graph  $F + u'f_0$ , where  $u' \in S \subseteq V(F)$  corresponds to  $u \in S_i$  and (recall)  $f_0$  is the vertex in  $V(F) \setminus S$  not adjacent to any vertex in S. In our percolation process on  $G_i$ , the edge uv creates a new copy of  $F + u'f_0$  on the vertex set  $S_i \cup \{v\} \cup U \setminus \{f'_0\}$ , where  $f'_0$  denotes the image of  $f_0$  in U.

Thus, each of these remaining edges creates a new copy of  $\tilde{F}$ , with its other components found in K' as usual.

Combining the two claims, the lemma is proved.

In the above construction, we are only concerned with the leading order of  $e(G_i)$  in n, so we were relatively wasteful about the lower-order terms. We discuss the lower order term in wsat(n, F) in greater detail in Section 5.

### 3 The Sparse Regime

In this section we prove Theorem 1.2. We begin by showing all the values described in the theorem are achievable.

**Lemma 3.1.** For any  $\delta \geq 2$ , if F is a 2-edge-connected  $\delta$ -regular graph, then  $\gamma_F = \delta/2 - 1/|V(F)|$ .

Proof. For every  $\emptyset \subseteq S \subseteq V(F)$ , since F is 2-edge-connected, S must have at least two edges to  $V(F) \setminus S$ , so  $m_F(S) \ge \delta |S|/2 + 1$ . Thus,  $\gamma_F(S) \ge \delta/2 > \gamma_F(V(F)) = \delta/2 - 1/|V(F)|$ , as desired.

Observe that if a  $\delta$ -regular graph exists on k vertices, then a 2-edge-connected one exists as well, since we can always force the graph to have a Hamilton cycle. The if direction of Theorem 1.2 thus follows from the above lemma and Lemma 2.3. It remains to show the only if direction, which states that the only possible values of  $w_F$  smaller than  $\delta/2$  are those achieved above.

The intuition for this proof is that when  $w_F$  is less than  $\delta/2$ , essentially the only way to form a large minimum weakly *F*-saturated graph is to repeatedly copy a sparse connected component. Such a component may not always be present in an arbitrary member *G* of  $\underline{\text{wSAT}}(n, F)$ , but as we show below, there is a "rotation" operation we can apply to any such *G* to obtain a  $G' \in \underline{\text{wSAT}}(n, F)$  with a sparse component.

In the remainder of this section, F is a fixed graph of minimum degree  $\delta$  with  $w_F < \delta/2$ , and  $G \in \underline{\text{wSAT}}(n_0, F)$  is a minimum weakly F-saturated graph on  $n_0$  vertices, where  $n_0$  is very large (so that e(G)/|V(G)| is very close to  $w_F$ ).

**Definition 3.2.** Fix an *F*-bootstrap percolation process on *G*. Let all vertices of *G* start out *inactive*. When an edge  $e \notin E(G)$  is restored in the process, choose a new copy of *F* formed using *e* (ignoring any other new copies of *F* if there are more) and let  $a(e) \subseteq V(G)$  be the set of inactive vertices used in that new copy. Those vertices are *activated* by *e* and are considered *active* for the rest of the process. We call *e* the *activating edge* of a(e), and we call edges that activate a nonzero number of vertices *activating edges*.

Observe that the sets  $\{a(e) : e \notin E(G), a(e) \neq \emptyset\}$  partition V(G). (Indeed, if a vertex u is never activated, then u is complete to the rest of G and is never required for new copies of F in the percolation process, contradicting that  $G \in \underline{wSAT}(n_0, F)$ .) Call this partition the *activation partition* of G, and denote it by  $\mathcal{A}$ . Say that a part  $a(e) \in \mathcal{A}$  owns edges of G with at least one end in a(e) that are used in the new copy of Fformed by e. Edges of G not owned by any  $a \in \mathcal{A}$  are called *free*.

The definition of ownership above has several important consequences.

**Proposition 3.3.** For each edge  $e \in E(G)$ , the following hold.

- 1. If there is a part  $a \in A$  which owns e, then a contains at least one end of e.
- 2. At most one part in  $\mathcal{A}$  owns e.

*Proof.* The first statement follows directly from the definition. For the second statement, suppose that an edge  $e' \in E(G)$  has one end in each of  $a(e_1)$  and  $a(e_2)$ , where  $e_1$  is restored before  $e_2$  in the percolation process. We claim that e' cannot be owned by  $a(e_1)$ . Indeed, if  $a(e_1)$  owns e', then e' is used in the new copy of F formed by  $e_1$ , so its end in  $a(e_2)$  is activated by  $e_1$  and lies in  $a(e_1)$  as well, a contradiction.

**Definition 3.4** ( $\mathcal{A}$ -matching, rotation). Let  $\hat{G}$  denote the graph obtained from G by adding the activating edge of each part in  $\mathcal{A}$ . If an activating edge has at least one end in the part it activates, then it is owned by that part; otherwise, it is free.

Define an  $\mathcal{A}$ -matching to be a subset  $M \subseteq E(\hat{G})$  consisting of exactly one edge owned by each part of  $\mathcal{A}$ . A graph G' is called a *rotation* of G if it is obtained from  $\hat{G}$  by removing an  $\mathcal{A}$ -matching.

We remark that Proposition 3.3 holds for  $\hat{G}$  as well as for G.

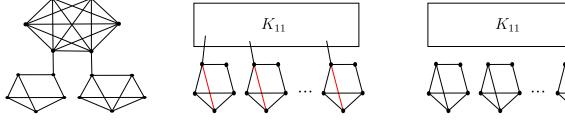
**Lemma 3.5.** Let G' be a rotation of  $G \in \underline{wSAT}(n_0, F)$ . Then,  $G' \in \underline{wSAT}(n_0, F)$ .

*Proof.* The graphs G,  $\hat{G}$ , and G' have the same vertex set. In the F-bootstrap percolation process on G, say that the parts  $a_1, \ldots, a_k$  of  $\mathcal{A}$  were activated in that order by edges  $e_1, \ldots, e_k$ . Label the edges of the  $\mathcal{A}$ -matching removed from  $\hat{G}$  to form G' as  $e'_1, \ldots, e'_k$  where part  $a_i$  owns edge  $e'_i$ . Define an F-bootstrap percolation process on G' by restoring edges in the same order as in G, but when an edge  $e_i$  is restored in G, instead restore  $e'_i$  in G'.

We see that this is a valid percolation process from the following observation, which can be proved by induction running the percolation processes for G and G' in synchrony. At every point in time, if A is the current set of activated vertices, then the induced subgraphs G[A] and G'[A] are the same. 

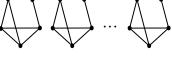
Thus  $G' \in \text{wsat}(n_0, F)$ , and the fact that  $G' \in \underline{\text{wSAT}}(n_0, F)$  follows from e(G') = e(G).

See Figure 1 for an example of the rotation procedure.



A graph F.

A weakly F-saturated graph G, plus activating edges (shown in red).



The graph G', a rotation of G.

Figure 1: Rotation. The graph F to the left has  $w_F = 7/5$  [16, Section 4]. The next graph G is weakly F-saturated and attains  $e(G) = \frac{7}{5} |V(G)| + O(1)$ ; its activating edges are included in  $\hat{G}$  but not in G. In the final rotation G', we replace the outgoing edge of each lower component with the activating edge.

The next definition applies to any partition of V(G), not necessarily the activation partition.

**Definition 3.6** (Density). Let  $\mathcal{P}$  be any partition of V(G) and suppose each edge of G is owned by exactly one part in  $\mathcal{P}$ . Denote |p| to be the number of vertices in the part  $p \in \mathcal{P}$  and  $m^*(p)$  to be the number of edges owned by p. Then, the *density* of p is given by  $d(p) = m^*(p)/|p|$ .

We emphasize that to talk about the density of a part in a partition  $\mathcal{P}$ , we require that ownership is defined for all edges of G.

The next lemma contains the bulk of the proof. It essentially says that we can find a partition of V(G)whose least dense part can be disconnected from its complement via rotation.

**Lemma 3.7.** Let F be a graph with  $w_F < \frac{\delta}{2} - \frac{1}{k+1}$ , and let  $n_0 \gg_k 1$ . Let  $G \in \underline{wSAT}(n_0, F)$  and let  $\mathcal{A}$  be the activation partition of G. Then, there exists a partition  $\mathcal{P}$  of V(G) and an ownership assignment of E(G)to parts of  $\mathcal{P}$  with the following properties.

- (1)  $\mathcal{P}$  is a coarsening of  $\mathcal{A}$ , and edges owned by a part  $a \in \mathcal{A}$  are owned by the part  $p \in \mathcal{P}$  containing a.
- (2) Every edge of G is owned by some  $p \in \mathcal{P}$ , and each edge of G is incident to the part of  $\mathcal{P}$  that owns it.

(3) The least dense  $p_0 \in \mathcal{P}$  has  $d(p_0) = \frac{\delta}{2} - \frac{1}{k'}$ , where  $k' \in \{|p_0|, 2|p_0|\}$ , k' is even if  $\delta$  is odd, and  $k' \leq k$ .

(4) There is a rotation  $G' \in wSAT(n_0, F)$  of G for which  $p_0$  is a connected component of G'.

*Proof.* Recall that  $\hat{G}$  is the graph G with activating edges added, and each new edge is owned by its respective part in  $\mathcal{A}$  if and only if it has an end in the part (otherwise it is free). Let  $G_{\mathcal{A}}$  be the multigraph (allowing parallel edges and self-loops) obtained from  $\hat{G}$  by contracting each part  $a \in \mathcal{A}$  to one vertex labeled by a; we keep all edges of  $\hat{G}$  and remember which edges are owned by which parts and which are free. An  $\mathcal{A}$ -matching in  $\hat{G}_{\mathcal{A}}$  is the image of an  $\mathcal{A}$ -matching in  $\hat{G}$  under contraction. Define a set  $U \subseteq V(\hat{G}_{\mathcal{A}})$  to be rotation-connected if for any  $\mathcal{A}$ -matching M in  $\hat{G}_{\mathcal{A}}$ , every pair of vertices in U is connected in  $\hat{G}_{\mathcal{A}} - M$  (by a path not necessarily in U). Naturally, we call maximal rotation-connected subgraphs of  $\hat{G}_{\mathcal{A}}$  rotation components. Observe that the property that a pair of vertices u and v are connected in every  $\hat{G}_{\mathcal{A}} - M$  is an equivalence relation, so each vertex lies in a unique rotation component.

The rotation components thus form a partition  $P_{\mathcal{A}}$  of  $G_{\mathcal{A}}$ . Define  $\mathcal{P}$  by pulling back  $P_{\mathcal{A}}$  through the contraction map: each part  $p \in \mathcal{P}$  consists of the vertices of G that map to a given rotation component in  $\mathcal{P}_{\mathcal{A}}$ .

We next define ownership of edges in  $\hat{G}$  for  $\mathcal{P}$ . Each part p of  $\mathcal{P}$  owns all edges of  $\hat{G}$  owned by its subparts in the activation partition  $\mathcal{A}$ , as well as any previously free edges in  $\hat{G}$  with both ends in p (since  $E(G) \subseteq E(\hat{G})$ , ownership of edges of G is inherited.) Property 1 of the lemma follows.

Since free edges are never in an  $\mathcal{A}$ -matching, two parts in  $\mathcal{A}$  with a free edge between them are necessarily in the same part of  $\mathcal{P}$ , which then owns that edge. Free edges with both ends in a single part  $a \in \mathcal{A}$  become owned by the part in  $\mathcal{P}$  containing a. Proposition 3.3 says that all edges are owned by at most one part of  $\mathcal{A}$ ; hence, all edges of  $\hat{G}$  are owned by exactly one part of  $\mathcal{P}$ . Furthermore, Proposition 3.3 says that edges of G owned by some part of  $\mathcal{A}$  have at least one end in the part. This establishes property 2 of the lemma.

We now focus on  $p_0$ , the part of  $\mathcal{P}$  with the lowest density, and prove properties 3 and 4 of the lemma. Applying Lemma 3.5, let G' be a weakly F-saturated graph which is a rotation of G, formed by removing an  $\mathcal{A}$ -matching M from  $\hat{G}$ . When choosing which edges form M, whenever possible, choose edges with exactly one end in the distinguished part  $p_0$ .

To prove property 4, first consider edges in  $\hat{G}$  with one end in  $p_0$  which are owned by a different part p. When forming M, we include edges with one end in  $p_0$  whenever possible. Thus, all edges owned by p whose other ends are in  $p_0$  are included in M and thus removed to form G'; indeed, if we could not include all such edges in M, then p and  $p_0$  would be rotation-connected in  $\hat{G}_A$ , a contradiction. Thus it remains to show that edges in G' owned by  $p_0$  have both ends in  $p_0$ .

We claim that  $d(p_0) < \delta/2 - 1/(k+1)$ . Recall that every edge in G is owned by exactly one part in  $\mathcal{P}$ ; hence,  $\sum_{p \in \mathcal{P}} m^*(p)$  counts the number of edges in G. Suppose  $d(p_0) \ge \delta/2 - 1/(k+1)$ ; since  $p_0$  has the lowest density among parts in  $\mathcal{P}$ , we have

$$e(G) = \sum_{p \in \mathcal{P}} m^*(p) = \sum_{p \in \mathcal{P}} d(p)|p| \ge \sum_{p \in \mathcal{P}} \left(\frac{\delta}{2} - \frac{1}{k+1}\right)|p| = \left(\frac{\delta}{2} - \frac{1}{k+1}\right)n_0.$$

But  $G \in \underline{\text{wSAT}}(n_0, F)$  and  $w_F < \delta/2 - 1/(k+1)$ , so since  $n_0$  is large, this is a contradiction, and the claim is proved. This claim implies in particular that

$$m^*(p_0) < \left(\frac{\delta}{2} - \frac{1}{k+1}\right)|p_0| < \frac{\delta}{2}|p_0|.$$
 (2)

We next prove a lower bound on  $m^*(p_0)$ . Say that  $p_0$  consists of s parts  $a_1, \ldots, a_s$  from  $\mathcal{A}$ . In the Fbootstrap percolation process on G, immediately after  $a_i$  is activated,  $a_i$  must own at least  $\delta$  edges incident to each vertex of  $a_i$  in that new copy of F. (In particular, recall that besides the edge that activated  $a_i$ , edges that are present at this point in the process but not in the base graph G cannot be owned by  $a_i$ , for otherwise some vertices of  $a_i$  would have been activated sooner). Thus,  $a_i$  owns at least  $\frac{\delta}{2}|a_i| + \frac{1}{2}x(a_i)$  edges in  $\hat{G}$ , where  $x(a_i)$  is the number of edges  $a_i$  owns with only one end in  $a_i$ . We use the following notation:

- $x_0$  is the number of edges in  $\hat{G}$  owned by some  $a_i$  with other end in  $p_0$  but not in  $a_i$ ;
- $x_1$  is the number of edges in  $\hat{G}$  owned by some  $a_i$  with other end outside of  $p_0$ ;
- y is the number of edges in  $\hat{G}$  with both ends in  $p_0$  which are not owned by any  $a_i$  (that is, which were free before  $p_0$  took ownership).

Recall that each part  $a \in \mathcal{A}$  owns at most one more edge in  $\hat{G}$  than in G (its activating edge, if it has at least one end in a). Thus, each  $a_i$  owns at least  $\frac{\delta}{2}|a_i| + \frac{1}{2}x(a_i) - 1$  edges in G. Summing this over i and counting the previously free edges, we obtain

$$m^*(p_0) \ge \frac{\delta}{2}|p_0| + \frac{1}{2}(x_0 + x_1) - s + y.$$
(3)

**Claim.** We have  $\frac{1}{2}x_0 + y \ge s - 1$ .

Proof. Let M be a mixed multigraph (that is, one with both directed and undirected edges) with a distinguished vertex v such that there are no out-edges from v and no undirected edges incident to v. Say that M is *out-connected* if after deleting any one out-edge from each vertex of M, any two vertices other than v are still connected in the underlying undirected graph. We first prove the following helper claim. If an out-connected mixed multigraph has  $d_0$  directed edges not to v,  $d_1$  directed edges to v, e undirected edges, and s vertices besides v, then at least one of the following inequalities hold:  $\frac{1}{2}d_0 + e \ge s - 1$ , or  $\frac{1}{2}(d_0 + d_1) + e \ge s$ .

We prove the helper claim by induction on s. The base case s = 1 is trivial, so assume s > 1 and the statement is true for smaller s. For each vertex  $m \in V(M)$  except for v, either (i) an undirected edge has m as one end and some  $m' \neq m$  as the other, (ii) there are two out-edges from m (possibly to v), or else (iii) there are two out-edges from some vertex  $m' \neq m$  to m. Indeed, if none of these occur, then by deleting an out-edge from each vertex of M, we can disconnect m from the rest of the graph.

First suppose case (i) or (iii) holds for some pair m, m'. Note that by assumption, neither m nor m' is v. Form a mixed multigraph  $\tilde{M}$  by contracting the undirected edge or the two directed edges (in case (i) or (iii) respectively). That is, remove all edges between m and m' and replace those two vertices by a single vertex  $\tilde{m}$ ; edges with an end in m or m' now have an end in  $\tilde{m}$ , with directions inherited from their directions in M. No other edges are destroyed by contraction as we allow parallel edges. Our assumptions on v clearly hold for  $\tilde{M}$ . Now  $\tilde{M}$  is out-connected since M is: if by removing an out-edge from each vertex of  $\tilde{M}$  we could disconnect two non-v vertices of  $\tilde{M}$ , then removing the corresponding edges of M disconnects the corresponding non-v vertices of M, a contradiction. Say  $\tilde{M}$  has  $d'_0$  directed edges not to  $v, d'_1$  directed edges to v, and e' undirected edges. The induction hypothesis applied to  $\tilde{M}$  tells us that either  $\frac{1}{2}d'_0 + e' \ge (s-1)-1$  or  $\frac{1}{2}(d'_0 + d'_1) + e' \ge s - 1$ . Uncontracting the undirected edge or two directed edges, we have e = e' + 1 or  $d_0 = d'_0 + 2$ ; in either case,  $\frac{1}{2}d_0 + e = \frac{1}{2}d'_0 + e' + 1$ , and furthermore,  $d_1 = d'_1$ . Thus either  $\frac{1}{2}d_0 + e \ge s - 1$  or  $\frac{1}{2}(d_0 + d_1) + e \ge s$ , as desired.

Thus we may assume cases (i) and (iii) do not hold for any pair m, m', so in particular e = 0. We now show that  $d_0 + d_1 \ge 2s$  (the second inequality). If not, then since  $d_0 + d_1$  counts the total out-degree of all vertices of M, some vertex  $m \ne v$  of M has at most one out-edge. Since cases (i) and (iii) do not hold, by removing an out-edge from each vertex of M, we can disconnect m from the rest of M, a contradiction to M being out-connected. This finishes the proof of the helper claim.

We now prove the main claim using the helper claim. Build a mixed multigraph M with vertex set  $\{a_1, \ldots, a_s\} \cup \{v\}$  corresponding to the subparts of  $p_0$  plus a distinguished vertex v. Place a directed edge  $(a_i, a_j)$  for each edge owned by  $a_i$  with other end in  $a_j$ , and place an undirected edge  $\{a_i, a_j\}$  if there is a free edge with an end in each of  $a_i$  and  $a_j$ . Also place a directed edge  $(a_i, v)$  for each edge owned by  $a_i$  with other end outside of  $p_0$ .

Observe that since  $p_0$  is rotation-connected, M is out-connected. Indeed, an  $\mathcal{A}$ -matching corresponds exactly to a set of one out-edge from each vertex of M, with edges owned by a subpart  $a_i$  with an end outside of  $p_0$  corresponding to out-edges to v. Since after removing any  $\mathcal{A}$ -matching, any two vertices in  $p_0$  are still connected, we have that after removing any one out-edge from each vertex of M, any two non-v vertices of M are still connected in the underlying undirected graph. Also observe that M has s vertices besides  $v, x_0$  directed edges not to  $v, x_1$  directed edges to v, and y undirected edges. So, by the helper claim, we have that  $\frac{1}{2}x_0 + y \ge s - 1$  or  $\frac{1}{2}(x_0 + x_1) + y \ge s$ . If the latter inequality holds, then from (3), we obtain  $m^*(p_0) \ge \frac{\delta}{2}|p_0|$ , but this contradicts (2). Thus we must have  $\frac{1}{2}x_0 + y \ge s - 1$ , as desired. Together with (3), this claim yields

$$m^*(p_0) \ge \frac{\delta}{2}|p_0| + \frac{1}{2}x_1 - 1.$$
 (4)

Combining (2) and (4), we conclude that  $x_1$  is 0 or 1. That is,  $p_0$  only owns at most one edge in  $\hat{G}$  whose other end is outside of  $p_0$ . If such an edge e is present, say it is owned by the subpart  $a_1$ . When choosing which edge of  $\hat{G}$  owned by  $a_1$  to include in our  $\mathcal{A}$ -matching M, we choose e, and e is thus removed when forming G'. This concludes the proof of property 4 of the lemma.

Finally, we prove property 3. From (2) and (4), we see that  $d(p_0) = m^*(p_0)/|p_0| = \delta/2 - 1/k'$ , where k' is either  $|p_0|$  or  $2|p_0|$ , and 1/k' > 1/(k+1) so  $k' \le k$ . If  $d(p_0) = \delta/2 - 1/|p_0|$ , then  $x_1 = 0$ , and all inequalities leading to the bound (4) hold with equality. This implies that each  $a_i$  (for  $1 \le i \le s$ ) owns *exactly*  $\delta$  edges of  $\hat{G}$  incident to each vertex of  $a_i$ , and by the arguments leading to the bound (4), the number of edges  $a_i$  owns with exactly one end in  $a_i$  is either 0 or 2. If  $\delta$  is odd, this implies that each  $|a_i|$  is even, and hence  $|p_0|$  is as well.

We can now finish the proof of the only if direction of Theorem 1.2.

Proof of Theorem 1.2, only if direction. Suppose  $w_F < \delta/2 - 1/(k+1)$ , where k+1 is even if  $\delta$  is odd. We need to show that  $w_F \le \delta/2 - 1/k$  if  $\delta$  is even, and  $w_F \le \delta/2 - 1/(k-1)$  if  $\delta$  is odd.

Let  $n_0 \gg_k 1$  be large, and let  $G \in \underline{\text{wSAT}}(n_0, F)$ . We apply Lemma 3.7 to obtain the partition  $\mathcal{P}$  and graph G' with the properties described in the lemma. From property 4 of the lemma, the least dense part  $p_0$  of  $\mathcal{P}$  is disconnected from its complement in G'. Property 1 of the lemma says that  $\mathcal{P}$  is a coarsening of  $\mathcal{A}$  and inherits ownership from  $\mathcal{A}$ , and property 2 says that parts of  $\mathcal{P}$  only own edges in G with at least one end in the part. Hence, by definition of rotation and  $\mathcal{A}$ -matchings, it also holds for  $\hat{G}$  and hence for G' that if a part  $p \in \mathcal{P}$  owns an edge, then the edge has at least one end in p. In particular,  $p_0$  owns precisely the edges of G' with both ends in  $p_0$ .

By Lemma 3.5,  $G' \in \underline{\text{wSAT}}(n_0, F)$ . We can now form a sequence of weakly *F*-saturated graphs by copying  $p_0$  and its edges, as follows.

Let  $G_0 = G'$  and, for  $i \ge 1$ , let  $G_i$  be the disjoint union of  $G_{i-1}$  and a copy of the vertex set  $p_0$  and all edges  $p_0$  owns. Since  $G_{i-1}$  is weakly *F*-saturated,  $G_i$  is too: we can first restore the missing edges of  $G_{i-1}$ , then restore the edges within the new copy of  $p_0$  and between the new copy of  $p_0$  and the vertices of  $G_{i-1}$  besides the old copies of  $p_0$  in there, in the same manner they were restored in  $G_{i-1}$ ; finally, we restore edges between the copies of  $p_0$ , which is easy since at this point both copies are complete to the rest of the graph. This last step relies on a small technicality that since  $d(p_0) \ge \delta/2 - 1/|p_0|$ ,  $|p_0| \le k+1$ , so  $p_0$  is tiny compared to the whole graph  $G_i$ .

We have

$$e(G_i) = m^*(p_0)i + |e(G_0)| = \frac{m^*(p_0)}{|p_0|}(|V(G_i)| - V(G_0)|) + |e(G_0)| = d(p_0)|V(G_i)| + O(1).$$

Hence, we conclude that

wsat
$$(n, F) \leq d(p_0)n + O(1).$$

Property 3 in Lemma 3.7 tells us that  $d(p_0) \leq \delta/2 - 1/k$  if  $\delta$  is even, and  $d(p_0) \leq \delta/2 - 1/(k-1)$  if  $\delta$  is odd. This completes the proof.

### 4 The Dense Regime

In this section we prove Theorem 1.3. By Lemma 2.3, given  $\delta$  and  $w_F = a/b$  a rational number in the desired range, it suffices to construct F with  $\delta_F = \delta$  and  $\gamma_F = a/b$ .

The constructions are quite different for  $\delta \geq 6$  compared to  $\delta = 3$  and  $\delta = 4$ . For  $\delta \geq 6$ , we choose F to be a  $\delta$ -regular expander graph G attached by a relatively small number of additional edges to a large clique K disjoint from G. The number of additional edges is chosen so that  $\gamma_F(G) = a/b$ . Bollobás showed that random regular graphs are good expanders when the degree is large enough [4]; we use a slight generalization of this result to prove that a G with sufficient expansion exists such that no subset  $S \subseteq V(F)$  can satisfy  $\gamma_F(S) < \gamma_F(G)$ .

For  $\delta = 3$  and  $\delta = 4$ , our constructions are deterministic. Beginning with a  $\delta$ -regular graph G, which is an explicit Cayley graph in a cyclic group, we first produce G' by subdividing certain edges in a well-spaced manner. To construct F from G', the subdivision edges are then attached to a large clique K disjoint from G', by a single additional edge (if  $\delta = 3$ ) or two (if  $\delta = 4$ ). The number and lengths of the subdivisions are chosen so that  $\gamma_F(G') = a/b$ .

#### 4.1 Dense regime, $\delta \ge 6$

For a subset of vertices  $S \subseteq V(G)$ , define x(S) to be the number of edges with exactly one endpoint in S. Adapting the notations of [4], for fixed  $0 < \alpha \leq 1/2$ , define the isoperimetric parameter  $i_{\alpha}(G)$  to be the minimum of x(S)/|S| over all  $S \subseteq V(G)$  with  $|S| \leq \alpha |V(G)|$ . Let  $i_{\alpha}^*(\delta)$  denote the supremum over i such that a random  $\delta$ -regular graph G on n vertices has  $i_{\alpha}(G) \geq i$  almost surely.

**Lemma 4.1.** Let  $\delta \ge 6$  and  $\alpha \in (0, 1/2]$ . Then,  $i_{\alpha}^*(\delta) > 2.01(1-\alpha)$ .

This lemma follows from a straightforward generalization of [4, Theorem 1]; for completeness we include a proof in the Appendix.

Proof of Theorem 1.3 for  $\delta \ge 6$ . Let G be a  $\delta$ -regular graph on k vertices, where k is a fixed, large, even multiple of b, with strong edge expansion as described below. Let K be a clique of size much larger than k. Let F be the disjoint union of G and K, with one edge from each of  $t := k(a/b - \delta/2) + 1$  vertices in G to arbitrary vertices of K. (Observe that  $0 < t \le k/2 + 1$  is an integer.)

With foresight, we require that

$$i_{\alpha}(G) > 2.01(1-\alpha) \quad \text{for } \alpha \in \{0.1, 0.5, t/k\}.$$
 (5)

Lemma 4.1 and the union bound ensure that w.h.p., a random G satisfies (5).

We claim that  $\gamma_F = \gamma_F(G) = \frac{\delta/2 \cdot k + t - 1}{k} = a/b$ . That is, we wish to show that every other  $S \subseteq V(F)$ satisfies  $\gamma_F(S) \ge a/b$ . First note any set S containing a vertex in K will have  $\gamma_F(S) \ge \frac{|K| + \delta k/2 - 2}{k+1} > a/b$ since |K| is large. Thus, we may assume  $S \subseteq V(G)$ . Consider the case that  $|S| \le k/2$ . Ignoring edges from S to K if they exist, we have

$$\gamma_F(S) = \frac{m_F(S) - 1}{|S|} \ge \frac{\delta}{2} + \frac{1}{2} \frac{e(S, G \setminus S)}{|S|} - \frac{1}{|S|},\tag{6}$$

where we used the fact that G has minimum degree  $\delta$ .

If |S| = 1 or 2, then we always have  $\gamma_F(S) \ge \delta - 1 \ge a/b$ . If  $3 \le |S| \le 0.1k$ , then (5) with  $\alpha = 0.1$  shows that  $e(S, G \setminus S) \ge 1.8|S|$ . Substituting this into (6) shows that  $\gamma_F(S) \ge \delta/2 + 1/2 \ge a/b$ .

Next suppose  $0.1k \le |S| \le 0.5k$ . Equation (5) with  $\alpha = 0.5$  says that  $e(S, G \setminus S) \ge 1.005|S|$ , and since k is large, 1/|S| < 0.001. Therefore,  $\gamma_F(S) \ge \delta/2 + 0.502 - 0.001 \ge \delta/2 + 1/2 \ge a/b$ .

Finally, suppose  $|S| \ge k/2$ ; say that  $S = V(G) \setminus T$ , where  $|T| \le k/2$ . Note that  $m_F(S) = m_F(G) - e(T, K)$ . We thus aim to show that

$$\frac{m_F(G) - e(T) - e(T, K) - 1}{|S|} \ge \frac{m_F(G) - 1}{|G|} = a/b.$$

This reduces to  $\frac{e(T)+e(T,K)}{|T|} \leq \frac{a}{b} = \frac{\delta}{2} + \frac{t-1}{k}$ . Since  $e(T) = \frac{\delta}{2}|T| - \frac{1}{2}e(T, G \setminus T)$ , this is equivalent to

$$\frac{e(T,K) - e(T,G \setminus T)/2}{|T|} \le (t-1)/k.$$
(7)

First suppose that  $|T| \leq t$ . Then, in the worst case, all vertices in T have an edge to K, so  $e(T, K) \leq |T|$ . To bound  $(e(T, G \setminus T)/2)/|T|$ , we apply Equation (5) with  $\alpha = t/k$ . Since  $|T| \leq t$ , we have  $e(T, G \setminus T)/(2|T|) \geq (1.005)(1 - t/k)$ , and condition (7) is satisfied for large k.

We finally consider the case  $|T| \ge t$ . By construction,  $e(T, K) \le t$ . Condition (7) now reads  $t/|T| - (e(T, G \setminus T)/2)/|T| \le (t-1)/k$ ; rearranging yields  $(e(T, G \setminus T)/2)/|T| \ge t(1/|T| - 1/k) + 1/k$ . Since |T| < k, 1/|T| - 1/k is positive, and hence this condition is strongest when t = |T|. But the previous case already verified (7) when t = |T|, so we are done.

#### 4.2 Dense regime, $\delta = 3$

We now prove Theorem 1.3 in the case  $\delta = 3$ . We need to find a graph F with  $\delta_F = 3$  and  $\gamma_F = a/b$  for any desired rational  $a/b \in [3/2, 2]$ . As discussed in the introduction,  $F = K_4$  achieves  $w_F = 2$ , so we need only prove the statement for  $a/b \in [3/2, 2]$ .

**Construction.** We now describe in detail the construction of F with  $\delta_F = 3$  achieving the desired  $\gamma_F = a/b$ . Let k be a large even integer satisfying  $k \equiv -2 \pmod{4b - 2a}$ . Let G be the 3-regular Cayley graph  $\Gamma(\mathbb{Z}/k, \{\pm 1, k/2\})$ , which consists of a k-cycle plus a perfect matching between each pair of opposite vertices (this graph is sometimes called the Möbius ladder.) We refer to the k-cycle as the outer cycle and to the perfect matching edges as long edges. We form G' by subdividing some edges of G, chosen carefully as described below. Let K be a clique much larger than G'. We let F be the disjoint union of G' and K, and then place a single edge from each internal subdivision vertex of G' to a distinct vertex of K.

For some integers  $t \in [0, 3k/2]$  and  $p \ge 1$ , we form G' by subdividing t edges of G with paths of length p + 1 and the remaining 3k/2 - t edges of G with paths of length p (or p-subdivided for short). We have  $|V(G')| = k + \frac{3}{2}k(p-1) + t = k(\frac{3}{2}p - \frac{1}{2}) + t$ , and  $m_F(G') = \frac{3}{2}kp + \frac{3}{2}k(p-1) + 2t = k(3p - \frac{3}{2}) + 2t$ . Hence,

$$\gamma_F(G') = \frac{k(3p - \frac{3}{2}) + 2t - 1}{k(\frac{3}{2}p - \frac{1}{2}) + t} = \frac{6p - 3}{3p - 1} + \frac{2t/(3p - 1) - 2}{k(3p - 1) + 2t}.$$
(8)

To obtain  $\gamma_F(G') = a/b$ , choose the unique  $p \ge 1$  satisfying  $a/b \in [\frac{6p-3}{3p-1}, \frac{6p+3}{3p+2})$ . Solving the equation  $\gamma_F(G') = a/b$  for t, we obtain

$$t = \frac{k((3p-1)a - (6p-3)b) + 2b}{4b - 2a}.$$
(9)

When k = -2, the fraction simplifies to 3p - 1, which is an integer. Hence, any  $k \equiv -2 \pmod{4b - 2a}$  will ensure that t is an integer. We can choose arbitrarily large such k, and since 4b - 2a is even, k is also even. Because  $a/b \in [\frac{6p-3}{3p-1}, \frac{6p+3}{3p+2})$ , when k is large enough we compute that t is an integer in [0, 3k/2], as required. We next describe which t edges to (p + 1)-subdivide; the remaining 3k/2 - t edges are p-subdivided. If

We next describe which t edges to (p + 1)-subdivide; the remaining 3k/2 - t edges are p-subdivided. If  $t \in [0, k/2]$ , we only (p+1)-subdivide the long edges of G, and we spread these out as much as possible. That is, labeling these edges  $0, 1, \ldots, k/2 - 1$  in consecutive order, we choose longer paths for edges  $\operatorname{round}(i \cdot (k/2)/t)$  for each  $i = 0, 1, \ldots, t - 1$ . If instead  $t \in (k/2, 3k/2]$ , we (p + 1)-subdivide all long edges as well as t - k/2 outer cycle edges, again spread out as much as possible.

An example of the graph G' is shown in Figure 2. The next lemma shows that  $\gamma_F = \gamma_F(G')$ ; that is, no other  $S \subseteq V(F)$  has lower  $\gamma_F(S)$ .

**Lemma 4.2.** With F constructed as above, we have  $\gamma_F(S) \ge \gamma_F(G')$  for any  $\emptyset \subsetneq S \subseteq V(F)$ .

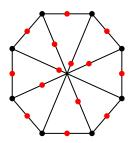


Figure 2: The construction of G' with k = 8, p = 1, and t = 2. The red vertices are subdivision vertices, so they each receive one edge to the clique K when we form F.

Proof. Let  $\emptyset \subseteq S \subseteq V(F)$ ,  $S \neq V(G')$  be chosen to minimize  $\gamma_F(S)$ , and suppose  $\gamma_F(S) < \gamma_F(G') = a/b$ . We break the proof into several claims. The first claim states that after selecting  $S_0 = S \cap V(G)$ , the optimal choice of the remaining subdivision vertices is determined.

**Claim** (Choice of S). If  $S_0 = S \cap V(G)$ , then  $S \setminus S_0$  consists of all internal vertices on subdivided paths between vertices of  $S_0$ .

*Proof.* Since K has large minimum degree, S does not include any vertices of K. We must show that if  $u, v \in V(G)$ , S must include the entire subdivided path between u and v if  $u, v \in S_0$  and no vertices of subdivided path if  $u \notin S_0$  (without loss of generality).

First suppose that  $u, v \in S_0$ , where  $uv \in E(G)$ . If all vertices of the subdivided path from u to v are included in S, then |S| increases by p-1 or p (depending on whether the length of this particular path is p or p+1, respectively), and  $m_F(S)$  increases by 2p-3 or 2p-1 (respectively). Thus, this inclusion brings  $\gamma_F(S)$  closer to  $\frac{2p-3}{p-1}$  or  $\frac{2p-1}{p}$ , both of which are less than  $\frac{6p-3}{3p-1} \leq a/b$ . Next suppose that  $u \notin S_0$ . If S includes  $\ell$  vertices of the path from u to v, then |S| increases by  $\ell$  and

Next suppose that  $u \notin S_0$ . If S includes  $\ell$  vertices of the path from u to v, then |S| increases by  $\ell$  and  $m_F(S)$  increases by at least  $2\ell$ . Thus  $\gamma_F(S)$  becomes closer to 2 > a/b. The same argument applies for why S does not include only part of a path from u to v if both are in  $S_0$ .

The next claim reduces the lemma to the case that p = 1, i.e.  $a/b \in [3/2, 9/5)$ .

**Claim** (Reducing to p = 1). Suppose that the lemma holds when p = 1. Then, the lemma holds for all  $p \ge 1$ .

*Proof.* Say  $\alpha + \beta$  edges in G have both endpoints in  $S_0$ , where  $\alpha$  of the edges are p-subdivided and  $\beta$  are (p+1)-subdivided. Also, let x be the number of edges in G with exactly one end in  $S_0$ ; by the previous claim, this is the same as the number of edges in G' with exactly one end in S.

Our goal is to show

$$\gamma_F(S) = \frac{(2p-1)\alpha + (2p+1)\beta + x - 1}{|S_0| + (p-1)\alpha + p\beta} \ge \gamma_F(G') = \frac{k(3p - \frac{3}{2}) + 2t - 1}{k(\frac{3}{2}p - \frac{1}{2}) + t}$$

Observe that when we clear denominators, the quadratic terms in p on both sides equal  $3k(\alpha + \beta)p^2$ . So in fact this reduces to a linear inequality in p and it suffices to check it as  $p \to \infty$  and when p = 1. In the limit as  $p \to \infty$ , both sides tend to 2, so the inequality is true. So, it suffices to prove the inequality for p = 1. This is the case for every choice of  $S_0$ , so if the lemma holds for p = 1, it holds for all p > 1.

For the rest of the proof, we assume p = 1; thus every subdivision path is either one (i.e. not subdivided at all) or two edges. Thus we simply describe edges of G as either subdivided or unsubdivided. We next determine the set  $S_0 \subseteq V(G)$ .

**Claim** (Choice of  $S_0$ ). The set  $S_0$  consists of a path of s consecutive vertices along the outer Hamiltonian cycle in G and their matches, for some integer s < k/2.

Proof. To prove this, suppose first that  $S_0$  does not contain any pair of matched vertices in G. Since all vertices of G' have degree 3, we have  $\gamma_F(S) = 3/2 + (x(S)/2 - 1)/|S|$ , where x(S) is the number of edges in G' with exactly one end in S. Each vertex in  $S_0$  contributes 1 to x(S) from its matching path, and each vertex in  $S \setminus S_0$  contributes 1 to x(S) from its edge to K. Furthermore, as  $S \neq V(G')$  by assumption, at least two vertices in  $S_0$  contribute 1 to x(S) from outer cycle paths. Thus,  $x(S) \geq |S| + 2$ , and hence  $\gamma_F(S) \geq 2 \geq a/b$ .

Thus  $S_0$  must contain a vertex  $s_1 \in V(G)$  and its match  $s'_1 \in V(G)$ . If  $S_0$  consists of two "parts" – that is, if  $G[S_0]$  has multiple connected components – then by the first claim S also has multiple components. Some component of S has strictly smaller  $\gamma_F$ , which is a contradiction, so we have that  $S_0$  is connected in G.

Say we include a vertex  $s_2 \in V(G)$  adjacent to  $s_1$  along the outer cycle in V(G). Suppose for contradiction that the match  $s'_2$  of  $s_2$  does not lie in  $S_0$ . We split into three cases: both  $s_2s'_2$  and  $s'_1s'_2$  are unsubdivided, exactly one of them is subdivided, or both are subdivided. Adding  $s'_2$  (along with appropriate subdivision vertices) to S increases the number of vertices in S by 1, 2, or 3 (respectively), while  $m_F(S)$  increases by 1, 3, or 5 (respectively). Thus, including  $s'_2$  causes  $\gamma_F(S)$  to get closer to 1, 3/2, or 5/3 (respectively). By choice of which edges we subdivide, this last option is only considered when t > k/2 and hence (by (9))  $a/b \ge 5/3$ . Thus in all cases, including  $s'_2$  brings  $m_F(S)$  closer to a number less than or equal to a/b, and it is thus beneficial to include it, completing the contradiction. Proceeding around the cycle, we see that the match of every vertex of  $S_0$  is also in  $S_0$ .

We now finish the proof of the lemma. We have that S consists of a path of s consecutive vertices along the outer cycle of V(G), as well as their s matches in V(G), as well as the appropriate subdivision vertices between them. Split into two cases,  $t \leq k/2$  and t > k/2. In both cases, to minimize  $\gamma_F(S)$ , we would like to minimize the number of subdivisions: a subdivided edge contributes an additional 2 to the numerator and 1 to the denominator of  $\gamma_F(S)$  compared to a unsubdivided edge, and 2 > a/b. However, we spread out the subdivisions in the construction, ensuring that S will have many subdivided edges.

When  $t \leq k/2$ , at least  $\lfloor \frac{t}{k/2}s \rfloor \geq \frac{t}{k/2}s - 1$  of the s long edges are subdivided. All of the outer cycle edges are unsubdivided. Counting gives

$$\gamma_F(S) = \frac{m_F(S) - 1}{|S|} \ge \frac{(2s+2) + s + \left(\frac{t}{k/2}s - 1\right) \cdot 2 - 1}{2s + \frac{t}{k/2}s - 1}$$
$$= \frac{3}{2} + \frac{1}{2}\frac{2st + k}{s(2k+2t) - k}$$
$$\ge \frac{3}{2} + \frac{1}{2}\frac{2st}{s(2k+2t)}$$
$$\ge \frac{3}{2} + \frac{t-2}{2k+2t} = \gamma_F(G'),$$

where in the third line we used  $k \ge 0$ .

We next consider t > k/2; now, all long edges and some outer cycle edges are subdivided. Since the subdivisions are spread out, at least  $\frac{t-k/2}{k}(s-1)-1$  of the s-1 outer cycle edges on either side are subdivided. Counting as before gives

$$\gamma_F(S) = \frac{m_F(S) - 1}{|S|} \ge \frac{2s + 2 + 2 \cdot 2 \cdot \left(\frac{t - k/2}{k}(s - 1) - 1\right) + 3s - 1}{2s + 2\left(\frac{t - k/2}{k}(s - 1) - 1\right) + s}$$
$$= \frac{3}{2} + \frac{1}{2}\frac{2st + k - 2t}{s(2k + 2t) - k - 2t}.$$

Comparing this to the expression for  $\gamma_F(G')$  given in (8), we simplify the inequality:

$$\gamma_F(S) \ge \gamma_F(G')$$

$$\frac{2st+k-2t}{s(2k+2t)-k-2t} \ge \frac{2t-4}{2k+2t}$$

$$(2st+k-2t)(2k+2t) \ge (2t-4)(s(2k+2t)-k-2t)$$

$$2k^2 \ge -4(s(2k+2t)-k-2t),$$

which is true since the left side is positive and the right side is negative.

Proof of Theorem 1.3 for  $\delta = 3$ . Given arbitrary  $a/b \in [3/2, 2)$ , we have constructed a graph F which has a subgraph G' with  $\gamma_F(G') = a/b$ , and Lemma 4.2 shows that  $\gamma_F = \gamma_F(G')$ . By Lemma 2.3, a graph  $\tilde{F}$  exists with  $\delta_{\tilde{F}} = \delta_F = 3$  and  $w_{\tilde{F}} = \gamma_F = a/b$ .

#### 4.3 Dense regime, $\delta = 4$

We now prove Theorem 1.3 in the case  $\delta = 4$ . The proof outline is exactly the same as for the  $\delta = 3$  case. We need to find a graph F with  $\delta_F = 4$  and  $\gamma_F = a/b$  for any desired rational  $a/b \in [2,3]$ . Since  $F = K_5$  achieves  $w_F = 3$ , we only need to prove the statement for  $a/b \in [2,3]$ .

**Construction.** The construction is almost the same as in the previous section. Let k be a large odd integer satisfying  $k \equiv -1 \pmod{3b-a}$ . Let G be the 4-regular Cayley graph  $\Gamma(\mathbb{Z}/k, \{\pm 1, \pm 2\})$  (i.e. the square of a k-cycle). We refer to the two kinds of edges in G as short edges and long edges, respectively. We form G' by subdividing some edges of G, chosen carefully as described below. Let K be a clique much larger than G'. We let F be the disjoint union of G' and K, and place two edges from each internal subdivision vertex of G' to distinct vertices of K.

For some integers  $t \in [0, 2k]$  and  $p \ge 1$ , we form G' by (p+1)-subdividing t edges of G and p-subdividing the remaining 2k - t edges of G. We have |V(G')| = k + pt + (p-1)(2k - t) = k(2p - 1) + t, and  $m_F(G') = 2k + t(p+2p) + (2k-t)(p-1+2(p-1)) = k(6p-4) + 3t$ . Thus,

$$\gamma_F(G') = \frac{k(6p-4) + 3t - 1}{k(2p-1) + t} = \frac{6p-4}{2p-1} + \frac{t/(2p-1) - 1}{k(2p-1) + t}.$$
(10)

To obtain  $\gamma_F(G') = a/b$ , choose the unique  $p \ge 1$  satisfying  $a/b \in \left[\frac{6p-4}{2p-1}, \frac{6p+2}{2p+1}\right)$ . Solving the equation  $\gamma_F(G') = a/b$  for t, we obtain

$$t = \frac{k((2p-1)a - (6p-4)b) + b}{3b - a}.$$
(11)

When k = -1, the fraction simplifies to an integer 2p - 1. Hence, any  $k \equiv -1 \pmod{3b - a}$  ensures that t is an integer. We choose a large odd such k (requiring k to be odd is is useful to reduce casework later in the proof). Because  $a/b \in \left[\frac{6p-4}{2p-1}, \frac{6p+2}{2p+1}\right)$ , when k is large enough we compute that t is an integer in [0, 2k], as required.

We next describe which t edges to (p + 1)-subdivide; the remaining 2k - t edges are p-subdivided. If  $t \in [0, k]$ , we only (p + 1)-subdivide short edges of G, and we spread these out as much as possible. That is, labeling the vertices of G as numbers in  $\mathbb{Z}/k$  and labeling the short edges of G by their smaller endpoint, we (p + 1)-subdivide the edges indexed round(ik/t) for each  $i = 0, 1, \ldots, t - 1$ . If instead  $t \in (k, 2k]$ , then we (p + 1)-subdivide all short edges of G, and we also (p + 1)-subdivide t - k long edges of G with paths of length p + 1, again spreading them out as much as possible in the same way as the previous case.

The next lemma shows that  $\gamma_F = \gamma_F(G')$ ; that is, no other  $S \subseteq V(F)$  has lower  $\gamma_F(S)$ .

**Lemma 4.3.** With F constructed as above, we have  $\gamma_F(S) \ge \gamma_F(G')$  for any  $\emptyset \subsetneq S \subseteq V(F)$ .

Proof. Let  $\emptyset \subseteq S' \subseteq V(F)$ ,  $S' \neq V(G')$  be chosen to minimize  $\gamma_F(S')$ . Rather than working directly with S', we argue that if  $\gamma_F(S') < \gamma_F(G') = a/b$ , then there exists a set S with nice properties also having  $\gamma_F(S) < a/b$ . We then show that such S does not exist. We prove three claims about S exactly as in the previous subsection, under the assumption that a set S' exists with  $\gamma_F(S') < a/b$ . The first claim states that we can take S to have precisely the subdivision vertices on paths between two vertices in  $S \cap V(G)$ .

Claim (Choice of S). Suppose  $\gamma_F(S') < a/b$  and write  $S'_0 := S' \cap V(G)$ . If  $S_0 := S \cap V(G) = S'_0$  and  $S \setminus S_0$  consists of all internal vertices on subdivided paths between vertices of  $S_0$ , then  $\gamma_F(S) < a/b$ .

Proof. Since K has large minimum degree, S' does not include any vertices of K. If  $u, v \in V(G)$ , we include in S the entire subdivided path between u and v if  $u, v \in S_0$  and no vertices of the subdivided path if  $u \notin S_0$ (without loss of generality). We show that this brings  $\gamma_F(S)$  closer to a number less than or equal to a/b. Since  $\gamma_F(S') < a/b$ , we thus have  $\gamma_F(S) < a/b$  as well.

First suppose that  $u, v \in S_0$ , where  $uv \in E(G)$ . If all vertices of the subdivided path from u to v are included in S, then |S| increases by p-1 or p (depending on whether the length of this particular path is p or p+1, respectively), and  $m_F(S)$  increases by 3p-4 or 3p-1 (respectively). Since  $\frac{3p-4}{p-1}, \frac{3p-1}{p} \leq \frac{6p-4}{2p-1} \leq a/b$ , we see that including the subdivided path in S makes  $\gamma_F(S)$  be closer to a number at most a/b.

Next suppose that  $u \notin S_0$ . If S includes  $\ell$  vertices of the path from u to v, then |S| increases by  $\ell$  and  $m_F(S)$  increases by at least  $3\ell$ . Thus  $\gamma_F(S)$  becomes closer to 3 > a/b. The same argument applies for why we do not include in S only part of a path from u to v if both are in  $S_0$ .

The next claim reduces the lemma to the case that p = 1, i.e.  $a/b \in [2, 8/3)$ .

**Claim** (Reducing to p = 1). Suppose that the lemma holds when p = 1. Then, the lemma holds for all  $p \ge 1$ .

*Proof.* Let  $S, S_0$  be as in the previous claim. Say  $\alpha + \beta$  edges in G have both endpoints in  $S_0$ , where  $\alpha$  of the edges are p-subdivided and  $\beta$  are (p + 1)-subdivided. Also, let x to be the number of edges in G with exactly one end in  $S_0$ ; by the previous claim, this is the same as the number of edges in G' with exactly one end in S.

Our goal is to show

$$\gamma_F(S) = \frac{(3p-2)\alpha + (3p+1)\beta + x - 1}{|S_0| + (p-1)\alpha + p\beta} \ge \gamma_F(G') = \frac{k(6p-4) + 3t - 1}{k(2p-1) + t}.$$

Observe that when we clear denominators, the quadratic terms in p on both sides equal  $6k(\alpha + \beta)p^2$ . So in fact this reduces to a linear inequality in p and it suffices to check it as  $p \to \infty$  and when p = 1. In the limit as  $p \to \infty$ , both sides tend to 3, so the inequality is true. So, it suffices to prove the inequality for p = 1. This is the case for every choice of  $S_0$ , so if the lemma holds when p = 1, it holds for all p > 1.

For the rest of the proof, we assume p = 1; thus every subdivision path is either one or two edges. We simply describe edges of G as either subdivided or unsubdivided. We next determine the set  $S_0 \subseteq V(G)$ .

**Claim** (Choice of  $S_0$ ). If  $\gamma_F(S') < a/b$ , then there exists  $S \subseteq V(G')$  with  $\gamma_F(S) < a/b$  such that  $S_0 = S \cap V(G)$  consists of a path of s consecutive vertices along the outer cycle of G, for some integer s < k.

Proof. We again use the notation  $S'_0 = S' \cap V(G)$ . We first argue that we can assume  $G[S'_0]$  is connected. Indeed, if  $G[S'_0]$  has multiple connected components, then by the first claim we can find S with  $\gamma_F(S) < a/b$  which also has multiple components. But then some component of S has strictly smaller  $\gamma_F$ , and the vertices of that component in V(G) form a connected component of G.

So, we may assume that have that  $S'_0$  is a connected subset of G. Such a set must be a path of consecutive vertices on the outer cycle of G except possibly allowing gaps of one vertex at a time. We show that if we let

 $S_0 = S \cap V(G)$  be formed from  $S'_0$  by filling in all these gaps, then  $\gamma_F(S)$  is closer than  $\gamma_F(S')$  to a number less than or equal to a/b.

We think of  $S'_0, S_0 \subseteq V(G)$  as subsets of  $\mathbb{Z}/k$ . Suppose first that  $S'_0$  contains no adjacent elements; that is,  $S'_0$  is an arithmetic progression with constant difference 2. Since k is odd,  $S'_0$  cannot wrap around all of  $\mathbb{Z}/k$ ; by direct counting, the edges on the ends of  $S'_0$  cause  $\gamma_F(S')$  to be at least 3.

Hence, we may assume there is a pair in  $S'_0$  with difference 1. Without loss of generality, say that  $0, 1 \in S'_0$ and  $2 \notin S'_0$  while  $3 \in S'_0$ . We aim to show that including 2 in  $S_0$  would bring  $\gamma_F(S)$  closer to a number at most a/b.

First suppose that  $t \leq k$ . Then, edges 02 and 24 are not subdivided, while edges 12 and 23 might be. Adding vertex 2 to  $S'_0$  means |S| is larger by 1, 2, or 3 (if neither, one, or both of the edges 12 and 23 are subdivided, respectively) and  $m_F(S)$  is larger than  $m_F(S')$  by at most 1, 4, or 7 (respectively). Note that 4/2 < a/b, and in the case that both edges 12 and 23 are subdivided, since the subdivisions are spread out among short edges as much as possible, we must have t > k/2. From (10), the only way for a/b to be less than 7/3 in this scenario is if t is either k/2 + 1/2 or k/2 + 1. Since k is odd,  $t \neq k/2 + 1$  since t is an integer. The case t = k/2 + 1/2 is handled separately below. In all other cases, including vertex 2 in  $S_0$  brings  $\gamma_F(S)$  closer to a number at most a/b.

If t = k/2 + 1/2, then vertex 2 is the only vertex in V(G) whose incident short edges are both subdivided. If  $3 \in S'_0$  is connected through elements in  $S'_0$  greater than 3 to a pair of elements in  $S'_0$  with difference 1, then the logic from the previous paragraph tells us to include all elements between 3 and that pair in  $S_0$ , including vertex 4. Then, adding vertex 2 to  $S_0$  only adds 6 to  $m_F(S)$  and 3 to |S|, so doing so decreases  $\gamma_F(S)$ . Otherwise, since we know exactly what the graph G' looks like, we can count |S'| and  $m_F(S')$  directly and compare the value of  $\gamma_F(S')$  to  $\gamma_F(G')$ . The edges with one end which are a side vertex of  $S'_0$  and other end outside of  $S'_0$  ensure that  $\gamma_F(S') > 7/3 > a/b$ , showing that this choice of  $S'_0$  is worse than choosing all of V(G).

Next suppose that  $k < t \leq 2k$ . Now, edges 12 and 23 are subdivided, while edges 02 and 24 might be. Suppose further that  $4 \in S'_0$ . Then, including vertex 2 in  $S_0$  increases |S| by 3, 4, or 5 (if neither, one, or both of the edges 02 and 24 are subdivided, respectively) and  $m_F(S)$  by 6, 9, or 12 (respectively). Since t > k, (10) gives  $a/b \geq 5/2 - 1/(2k) > 12/5$ , so including vertex 2 in  $S_0$  brings  $\gamma_F(S)$  closer to a number less than a/b. If instead  $4 \notin S'_0$ , then including vertex 2 in  $S_0$  increases |S| by 3 or 4 and  $m_F(S)$  by 7 or 10, respectively. From (10), t > k implies a/b > 7/3, and furthermore, if a/b < 5/2, then t = k + 1. This last case is handled separately below. In all other cases, including vertex 2 in  $S_0$  brings  $\gamma_F(S)$  closer to a number at most a/b.

The case of t = k+1 is similar to the case t = k/2+1/2 considered above. All short edges are subdivided, and edge 02 is the only subdivided long edge. If  $4 \in S'_0$ , then including vertex 2 in  $S'_0$  lowers  $\gamma_F(S)$ , and the logic from the previous paragraph tells us that vertex 4 is indeed included in  $S'_0$  unless there is no pair in  $S'_0$  with difference 1 which 3 is connected to through elements of  $S'_0$  greater than 3. Again in this case, we know exactly what the graph G' is, and direct counting of |S'| and  $m_F(S')$  shows that  $\gamma_F(S') > 5/2 > a/b$ , so this choice of  $S'_0$  is worse than choosing all of V(G).

We now finish the proof of the lemma. We have that S consists of a path of s consecutive vertices of V(G)and the appropriate subdivision vertices between them. Note that  $s \neq k$  since we assumed that  $S \neq V(G')$ ; also, we may assume  $s \neq k-1$  since then by a similar argument to the last claim above, the last vertex of V(G) should be added to  $S_0$ .

Split into two cases,  $t \leq k$  and  $k < t \leq 2k$ . In both cases, to minimize  $\gamma_F(S)$ , we would like to minimize the number of subdivisions: a subdivided edge contributes an additional 3 to the numerator and 1 to the denominator of  $\gamma_F(S)$  compared to an unsubdivided edge, and 3 > a/b. However, we have spread out the subdivisions in the construction, ensuring that S will have many subdivided edges.

When  $t \leq k$ , since the subdivisions are spread out, at least  $\lfloor \frac{t}{k}(s-1) \rfloor \geq \frac{t}{k}(s-1) - 1$  of the s-1 total

short edges with both ends in  $S_0$  are subdivided. All the long edges are unsubdivided. Counting gives

$$\gamma_F(S) = \frac{m_F(S) - 1}{|S|} \ge \frac{(s+1) + (s+2) + \left(\frac{t}{k}(s-1) - 1\right) \cdot 3 - 1}{s + \frac{t}{k}(s-1) - 1}$$
$$= 2 + \frac{st + k - t}{s(k+t) - k - t}$$
$$\ge 2 + \frac{st}{s(k+t)}$$
$$\ge 2 + \frac{st}{k+t} = \gamma_F(G'),$$

where in the third line we subtracted the nonnegative quantity k - t from the numerator and added k + t to the denominator.

We next consider  $k < t \leq 2k$ ; now, all short edges and some long edges are subdivided. Since the subdivisions are spread out, at least  $\frac{t-k}{k}(s-2)-1$  long edges with both ends in  $S_0$  are subdivided. Counting as before gives

$$\begin{split} \gamma_F(S) &= \frac{m_F(S) - 1}{|S|} \geq \frac{4(s-1) + 2 + (s+2) + 3\left(\frac{t-k}{k}(s-2) - 1\right) - 1}{s + (s-1) + \frac{t-k}{k}(s-2) - 1} \\ &= 2 + \frac{st + 2k - 2t}{s(k+t) - 2t} \\ &\geq 2 + \frac{st}{s(k+t)} \\ &\geq 2 + \frac{t-1}{k+t} = \gamma_F(G'). \end{split}$$

Here in the third line we added 2t - 2k to the numerator and 2t to the denominator of the fraction. This change brought the expression closer to  $2 + \frac{2t-2k}{2t} = 3 - k/t$ , which is less than  $\gamma_F(G') = 3 - (k+1)/(k+t)$ , and then the quantity was still larger than  $\gamma_F(G')$ .

Proof of Theorem 1.3 for  $\delta = 4$ . Given arbitrary  $a/b \in [2,3)$ , we have constructed a graph F which has a subgraph G' with  $\gamma_F(G') = a/b$ , and Lemma 4.3 shows that  $\gamma_F = \gamma_F(G')$ . By Lemma 2.3, a graph  $\tilde{F}$  exists with  $\delta_{\tilde{F}} = \delta_F = 4$  and  $w_{\tilde{F}} = \gamma_F = a/b$ .

### 5 Concluding remarks

#### 5.1 Tuza's conjecture and a question of Terekhov and Zhukovskii

Alon showed in [2] that for any graph F, we have  $wsat(n, F) = w_F n + o(n)$ . In 1992, Tuza conjectured that the lower order term is in fact O(1).

**Conjecture 5.1** ([18]). For any graph F, there exists  $c_F$  such that  $w_F n - c_F \leq w_F n + c_F$  for all large enough n.

In fact the lower inequality is easy to show; see [16] for a short proof, as well as a discussion of for which classes of graphs the conjecture is known. In the present paper, our proof of Theorem 1.2 establishes Tuza's conjecture for  $w_F$  in the sparse regime. That is, whenever  $w_F < \delta_F/2$ , we have  $wsat(n, F) = w_F n + O(1)$ .

Terekhov and Zhukovskii [16] gave some intuition for Tuza's conjecture by remarking that for many graphs F, an asymptotically minimum sequence of weakly F-saturated graphs can be formed by repeatedly copying some part of F minus an edge. They asked if  $w_F$  is always equal to  $\gamma_F(S)$  for some  $S \subseteq V(F)$ .

Here we answer their question in the negative. Let H be the Cayley graph  $\Gamma(\mathbb{Z}/7, \{\pm 1, \pm 2\})$ , with one additional edge (say from vertex 0 to vertex 3). Let  $K_k$  denote a clique of size k. Form the graph F by taking the disjoint union of H,  $K_7$ , and  $K_{100}$ , and then placing one edge from each of two distinct vertices of the  $K_7$  to a vertex of the  $K_{100}$  (see Figure 3). We claim that  $w_F = 15/7$ , which is clearly not attained by any  $\gamma_F(S)$ .

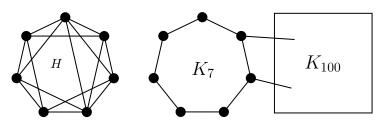


Figure 3: The graph F.

To see that  $w_F \leq 15/7$ , form a sequence of graphs by taking  $G_0$  to be  $K_{107}$  and letting, for  $i \geq 1$ ,  $G_i$  be the disjoint union of  $G_{i-1}$  and the Cayley graph  $\Gamma(\mathbb{Z}/7, \{\pm 1, \pm 2\})$ , with one edge between a vertex of the Cayley graph and a vertex of the  $K_{107}$  inside  $G_{i-1}$ . Observe that  $\lim_{i\to\infty} e(G_i)/|V(G_i)| = 15/7$ . We claim that  $G_i$  is weakly saturated for  $i \geq 1$ . We proceed by induction on i; in the base case of i = 1, we can first restore the edges inside the Cayley graph, forming a copy of H in  $G_1$  (and hence a new copy of F) with each edge restored. Then we place all edges from the Cayley graph to the  $K_{107}$ ; each such edge forms a new copy of the  $K_7$  attached to the  $K_{100}$  by two edges which appear in F.

For the lower bound, observe that each component of our graph F is two-edge-connected, so if a graph G has multiple connected components, it cannot be weakly F-saturated as it is impossible to restore any edge between them. Also, the smallest and sparsest component of F has 7 vertices and 15 edges. Thus, in any subset of vertices of a weakly F-saturated graph, we need edge density at least  $\gamma_F + 1/7 = (15-1)/7 + 1/7 = 15/7$  to be able to restore edges within the subset as well as to be sufficiently connected to the rest of the graph.

#### 5.2 Other open questions

Theorem 1.1 raises the natural question of whether weak saturation limits must be rational. We conjecture that the answer is yes.

#### **Conjecture 5.2.** For any graph F, $w_F$ is rational.

This would also follow from the stronger statement that once n is large enough, minimum weakly Fsaturated graphs on n vertices can be formed by copying a fixed subgraph many times. Note that Theorem 1.2
implies that if  $w_F < \delta_F/2$ , then  $w_F$  is rational; however, there could be irrational values of  $w_F$  between  $\delta_F/2$ and  $\delta_F - 1$ .

Another problem for future research is to extend the statement of Theorem 1.3 as follows.

**Conjecture 5.3.** For any fixed  $\delta \geq 2$  and rational  $w \in \mathbb{Q} \cap [\delta/2, \delta - 1]$ , there exists a graph F with  $\delta_F = \delta$  and  $w_F = w$ .

We have demonstrated this conjecture to be true for  $\delta \leq 4$ , and the proof of Theorem 1.3 in the  $\delta \geq 6$  case likely extends to the full interval for  $\delta \geq 6$  with more work. It would be interesting to decide if the subdivision constructions for  $\delta = 3$  and  $\delta = 4$  can be modified to accommodate  $\delta = 5$ , or alternatively if explicit bounds on expansion of 5-regular graphs can be optimized to extend the strategy from  $\delta \geq 6$  down.

We close by discussing an analog of weak saturation limits for hypergraphs. Recently, Shapira and Tyomkyn [15] proved that for any *r*-uniform hypergraph *H*, the limit  $C_H := \lim_{n\to\infty} \operatorname{wsat}(n, H)/n^{s-1}$  exists, where s = s(H) is the minimum size of a vertex subset contained in exactly one edge of *H*. It would be interesting to characterize the possible values of  $C_H$  for any given uniformity  $r \geq 3$ .

Acknowledgments. We extend our thanks to Yuval Wigderson, Hung-Hsun Hans Yu and Maksim Zhukovskii for helpful comments and conversations, and to Nikolai Terekhov for pointing out an error in an earlier version of this manuscript. The first author was partially funded by the Georgia Tech ARC-ACO fellowship.

### References

- [1] J. Adler, Bootstrap percolation, *Phys. A* **171** (1991), 453–470.
- [2] N. Alon, An extremal problem for sets with applications to graph theory, J. Combin. Theory Ser. A 40 (1985), 82–89.
- B. Bollobás, Weakly k-saturated graphs, Beiträge zur Graphentheorie (Kolloquium, Manebach, 1967), Teubner, Leipzig (1968), 25–31.
- [4] B. Bollobás, The isoperimetric number of random regular graphs, European J. Combin. 9 (1988), 241– 244.
- [5] P. Balister, B. Bollobás, R. Morris, and P. Smith, Universality for monotone cellular automata (2022), preprint available at arXiv:2203.13806 [math.PR].
- [6] R. Faudree and R. Gould, Weak saturation numbers for multiple copies, Discrete Math. 336 (2014), 1-6.
- [7] R. Faudree, R. Gould, and M. Jacobson, Weak saturation numbers for sparse graphs, *Discuss. Math. Graph Theory* 33 (2013), 677–693.
- [8] P. Frankl, An extremal problem for two families of sets, European J. Combin. 3 (1982), 125–127.
- [9] G. Kalai, Weakly saturated graphs are rigid, in: Convexity and graph theory (Jerusalem, 1981), North-Holland Math. Stud. 87, Ann. Discrete Math., 20, North-Holland, Amsterdam (1984), 189–190.
- [10] G. Kalai, Hyperconnectivity of graphs, *Graphs Combin.* 1 (1985), 65–79.
- [11] G. Kronenberg, T. Martins, and N. Morrison, Weak saturation numbers of complete bipartite graphs in the clique, J. Combin. Theory Ser. A 178 (2021), 105357.
- [12] L. Lovász, Flats in matroids and geometric graphs, in: Combinatorial surveys (Proc. Sixth British Combinatorial Conf., Royal Holloway Coll., Egham, 1977), Academic Press, London (1977), 45–86.
- [13] J. von Neumann, Theory of Self-Reproducing Automata, Univ. IL Press, Urbana, IL (1966).
- [14] L. Pu and Y. Cui, Weak saturation number for multiple copies of the complete graph with a star removed, *Discrete Appl. Math.* 204 (2016), 216–220.
- [15] A. Shapira and M. Tyomkyn, Weakly saturated hypergraphs and a conjecture of Tuza, Proc. Amer. Math. Soc. 151 (2023), 2795–2805.
- [16] N. Terekhov and M. Zhukovskii, Weak saturation in graphs: a combinatorial approach, J. Combin. Theory Ser. B 172 (2025), 146–167.
- [17] N. Terekhov and M. Zhukovskii, Weak saturation rank: a failure of linear algebraic approach to weak saturation (2024), preprint available at arXiv:2405.17857v2 [math.CO].

- [18] Z. Tuza, Asymptotic growth of sparse saturated structures is locally determined, Discrete Math. 108 (1992), 397–402.
- [19] T. Xu and B. Wu, Weak saturation number of a complete bipartite graph, Appl. Math. Comput. 455 (2023), 128097.

## Appendix A: Expansion of Random Regular Graphs

In this appendix, we prove Lemma 4.1. We begin by stating the following theorem, which is a mild generalization of [4, Theorem 1].

**Theorem A.1.** Let  $r \ge 3$ ,  $\alpha \in (0, 1/2]$ , and  $\eta \in [0, 1]$  be constants satisfying the following:

$$\left(\alpha^{-\alpha}(1-\alpha)^{-(1-\alpha)}\right)^{\frac{1}{r}} < (1-\eta)^{(1-\eta)\alpha(1-\alpha)} \left(1+\frac{1-\alpha}{\alpha}\eta\right)^{(\alpha+(1-\alpha)\eta)\alpha/2} \left(1+\frac{\alpha}{1-\alpha}\eta\right)^{((1-\alpha)+\alpha\eta)(1-\alpha)/2}.$$
 (12)

Then,  $i_{\alpha}^{*}(r) \ge (1 - \eta)r(1 - \alpha)$ .

Substituting  $\alpha = 1/2$  recovers [4, Theorem 1]. In that paper, Bollobás remarked that as  $r \to \infty$ , we have  $i_{\alpha}^*(r) = (1 - \alpha)r - o(r)$ , and (12) gives a refined asymptotic. With small r, we have no choice but to do numerical computations. To verify the numerical computations below, we invite the reader to use this Desmos link: https://www.desmos.com/calculator/5jfjpcqjy0.

In the remainder of this section, we first prove Lemma 4.1 assuming this theorem, and then we prove the theorem.

Proof of Lemma 4.1. The proof relies on numerical computations with Theorem A.1. We can deduce from Theorem A.1 that the expansion  $i^*_{\alpha}(\delta)$  is only stronger if we increase  $\delta$  or decrease  $\alpha$ . It therefore suffices to show the lemma for  $\delta = 6$ .

In the table that follows, we break into cases depending on the value of  $\alpha \in (0, 1/2]$ . Expansion is strongest when  $\alpha$  is small; in each row, the table entry on the right shows the expansion guaranteed by the highest value of  $\alpha$  in the interval, which is therefore guaranteed for that entire interval. The expansion is high enough that it is at least  $2.01(1 - \alpha)$ , where  $\alpha$  is the lowest value in the interval. This suffices to prove the lemma.

α	Lower bound on $i^*_{\alpha}(6)$
[0.481, 0.5]	1.0437
[0.461, 0.481]	1.0836
[0.44, 0.461]	1.126
[0.42, 0.44]	1.171
[0.4, 0.42]	1.215
[0.375, 0.4]	1.26
[0.345, 0.375]	1.317
[0.31, 0.345]	1.389
[0.266, 0.31]	1.4756
[0.21, 0.266]	1.591
[0.13, 0.21]	1.753
(0, 0.13]	2.033

Note that the constants in right column above are obtained numerically using Desmos; see the remark following Theorem A.1. Whenever we rounded such constants, we rounded down, which only makes the proof harder.  $\hfill \Box$ 

Proof of Theorem A.1. We use the configurations model: let  $W = \bigcup_{j=1}^{n} W_j$  be a fixed set of 2m = rn labelled vertices, where  $|W_j| = r$  for each j. A configuration F is a partition of W into m pairs of vertices, called edges of F. Let  $\Phi$  be the set of configurations. Then  $|\Phi|$  is the number of matchings on a set of 2m objects, or

$$N(m) := |\Phi| = (2m - 1)!!.$$

As usual, we turn  $\Phi$  into a probability space by taking each element with equal probability. For a configuration  $F \in \Phi$ , let  $\phi(F)$  be the graph on vertex set V = [n] with an edge ij present iff an element of  $W_i$  is matched to an element of  $W_j$  in F. It is well-known that with probability bounded away from 0, this gives a simple r-regular graph on n vertices, and all such graphs are equally likely. Define  $i_{\alpha}(F) = \min_U x(U)/|U|$ , where the minimum is taken over all  $U \subseteq V$  with  $|U| \leq \alpha n$  and where x(U) denotes the number of edges in F with exactly one endpoint in  $\bigcup_{i \in U} W_i$ . If  $\phi(F)$  is a valid r-regular graph, then  $i_{\alpha}(F) = i_{\alpha}(\phi(F))$ , so it suffices to show a lower bound on  $i_{\alpha}(F)$  for almost every configuration F.

Define P(u, s) to be the probability that a random configuration F contains a set  $U \subseteq V$  such that |U| = u and x(U) = s. Counting the number of such configurations gives:

$$P(u,s) \le \binom{n}{u} \binom{ru}{s} \binom{r(n-u)}{s} s! N((ru-s)/2) N((r(n-u)-s)/2)/N(m) =: P_0(u,s).$$

Let s(u) be the largest integer less than  $(1 - \eta)r(1 - \alpha)u$  such that ru - s(u) is even. The theorem follows if we can show that  $\sum P_0(u, s) = o(1)$ , where the sum is over all pairs (u, s) with  $1 \le u \le \alpha n$  and  $0 \le s \le s(u)$ with ru - s even.

First, note that for any  $1 \le u \le \alpha n$ , if  $0 \le s \le s' \le s(u)$ , then  $P_0(u, s) \le P_0(u, s')$ . Indeed,  $P_0(u, s)$  is highest when we ask for exactly the amount of edges with one endpoint in U that we would expect, which is ru(1-u/n). As  $1-u/n \ge 1-\alpha$  and  $1-\eta \le 1$ , we see that this maximum occurs at some  $s \ge s(u)$ , and  $P_0(u, s)$  is clearly increasing in s before this maximum.

Second, note that for each u, there are only O(u) valid choices for s. Hence, it suffices to show that  $\sum_{u=1}^{\lfloor \alpha n \rfloor} O(u) \cdot P_0(u, s(u)) = o(1).$ 

It is easy to see that the first (say) 100 terms of the sum are o(1). For  $100 < u \leq \alpha n$ , we show that  $P_0(u, s(u)) = o(n^{-2})$ , showing that the entire sum is o(1). It suffices to show that  $P_0(u, s(u)) = o(n^{-2})$  for the largest allowed value of u, or  $u = \alpha n$ .

Write  $L(\alpha, r)$  and  $R(\alpha, \eta)$  for the left hand side and the right hand side of (12), respectively. Applying Stirling's approximation repeatedly, we obtain finally

$$P_0(\alpha n, s(\alpha n)) \le O(1/n) \cdot (L(\alpha, r)/R(\alpha, \eta))^{rn}$$

Assuming condition (12), this quantity is exponentially small in n, completing the proof.