OMoE: Diversifying Mixture of Low-Rank Adaptation by Orthogonal Finetuning

Jinyuan Feng^{1,2}, Zhiqiang Pu^{1,2}, Tianyi Hu^{1,2}, Dongmin Li^{1,2}, Xiaolin Ai^{1,2}, Huimu Wang³

¹Institute of Automation, Chinese Academy of Sciences

²School of Artificial Intelligence, University of Chinese Academy of Sciences

³JD.COM

Abstract

Building mixture-of-experts (MoE) architecture for Low-rank adaptation (LoRA) is emerging as a potential direction in parameter-efficient fine-tuning (PEFT) for its modular design and remarkable performance. However, simply stacking the number of experts cannot guarantee significant improvement. In this work, we first conduct qualitative analysis to indicate that experts collapse to similar representations in vanilla MoE, limiting the capacity of modular design and computational efficiency. Ulteriorly, Our analysis reveals that the performance of previous MoE variants maybe limited by a lack of diversity among experts. Motivated by these findings, we propose Orthogonal Mixture-of-Experts (OMoE), a resource-efficient MoE variant that trains experts in an orthogonal manner to promote diversity. In OMoE, a Gram-Schmidt process is leveraged to enforce that the experts' representations lie within the Stiefel manifold. By applying orthogonal constraints directly to the architecture. OMoE keeps the learning objective unchanged, without compromising optimality. Our method is simple and alleviates memory bottlenecks, as it incurs minimal experts compared to vanilla MoE models. Experiments on diverse commonsense reasoning benchmarks demonstrate that OMoE can consistently achieve stable and efficient performance improvement when compared with the state-of-the-art methods while significantly reducing the number of required experts.

1 Introduction

Large language models (LLMs) offer a versatile and task-agnostic foundation that underpins an extensive array of applications, including text generation [Zhuang *et al.*, 2023; Song *et al.*, 2023], question answering [Huang *et al.*, 2024], reasoning [Wang *et al.*, 2024], and personalized chat-bots [Achiam *et al.*, 2023; Chan, 2023]. Due to the computational and memory resources required by full-parameter fine-tuning, Parameter-Efficient Fine-Tuning (PEFT) methods have emerged [Hu *et al.*, 2021; Hayou *et al.*, 2024; Liu *et al.*, 2024; Kalajdzievski, 2023; Li and Liang,

2021]. As a popular PEFT method, Low-Rank Adaptation (LoRA), is characterized by freezing the backbone parameters while lightweight low-rank parameter matrices are finetuned. LoRA marks a significant advancement in the practical use of LLMs.

Despite LoRA's effectiveness, the issue of compromised quality in heterogeneous tasks motivates recent studies to explore the combination of mixture-of-experts (MoE) and LoRA for its modular design and versatility. MoE enables flexible and potentially more generalizable handling of diverse data within a single model by routing them to specialized experts [Shi *et al.*, 2024; Li *et al.*, 2024; Lin *et al.*, 2023b; Zhang *et al.*, 2024; Tian *et al.*, 2024; Lin *et al.*, 2024; Chen *et al.*, 2024]. For more details, we provide a section for related works in Appendix A. Basically, for each input token, activated experts need to act synergistically to generate the output, which presents a compelling research question: *How can activated experts collaborate efficiently to maximize the utilization of the model's capacity*?

In practice, MoE stacks more experts and parameters to tackle complex problems, as it enables a broader spectrum of specialized knowledge. Recent works [Qian *et al.*, 2024; Shi *et al.*, 2024] indicate that merely raising the number of experts does not lead to significant improvements, and models' performance approximately follows a logistic growth pattern. A direct hypothesis is that most experts collapse into similar distributions, thus lacking diversity and contributing minimally to overall performance. Our visualization of representation distributions in MoE under various routing strategies verifies this hypothesis. As shown in Fig.1 (a)(b), soft routing and top-2 routing in vanilla MoE exhibit apparent redundant areas in the representation space, indicating that experts redundantly learn the same feature, which leads to the under-utilization of MoE's modular design.

MoE, similar to deep ensemble learning, has widely benefited from diversity to enhance robustness and efficiency [Kim *et al.*, 2024]. However, existing MoE-based methods do not effectively address the issue of diversity, which is essential for enhancing models' efficiency. Although selective updates in top-k routing promote dissimilarities among experts, it is not sufficient for significantly improving the diversity of experts. Current solutions promote diversity by introducing an additional objective as diversity booster, which alter the main learning objective [Lan *et al.*,

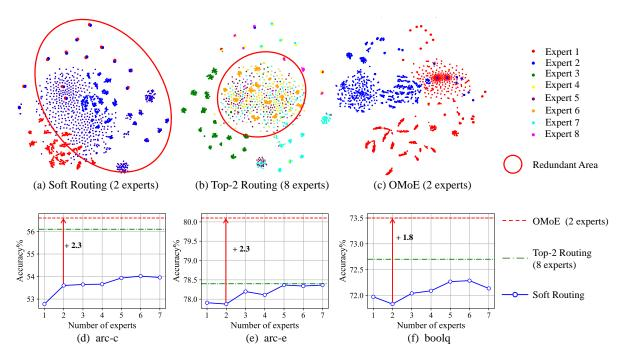


Figure 1: (a), (b) and (c) visualize representations of two activated experts using soft routing, Top-2 routing and our OMoE method, while Top-2 routing utilizes a total of 8 experts. The representations are obtained from layer 8 of LLaMA-2 7B by projecting the vectors into 2D space via t-SNE for qualitative analysis. The visualization of more layers is provided in Appendix F. (d), (e) and (f) illustrate performance comparison between soft routing, Top-2 routing and OMoE.

2024]. In contrast, OMoE applys orthogonal constraints directly without compromising optimality, achieving diversity effectively. A qualitative illustration of OMoE is presented in Fig.1(c).

Consequently, we propose a novel method named Orthogonal Mixture-of-Experts (OMoE), which is a resource-efficient MoE variant, to promote the diversity of experts. Specifically, OMoE orthogonalizes the representations generated by a mixture of experts via Gram-Schmidt precess, thus favoring dissimilarity and preserving the hyperspherical energy. The Gram-Schmidt precess applys orthogonal constraints directly to the architecture, thus OMoE keeps the learning objective unchanged, without compromising optimality. Mathematically, the manipulated orthogonal representations belong to particular Riemannian manifold where the inner producted is defined, known as Stiefel manifold [Li et al., 2020]. In this paper, we focus on fine-tuning MoE models to enhance diversity and improve the performance of LLMs. Our extensive experiments and analyses across diverse benchmarks demonstrate that OMoE consistently outperforms state-ofthe-art PEFT baselines while significantly reducing tunable parameters by approximately 75%. Summary of our contributions:

- We systemically analysis that most experts collapse into similar distributions in MoE from the perspective of representations. And we show that promoting diversity is essential for achieving efficient PEFT.
- we propose a novel and resource-efficient MoE variant, named OMoE, that trains experts in an orthogonal man-

ner to effectively promote diverity.

• Extensive expriments demonstrate that OMoE can consistently achieve stable performance while significantly reducing tunable parameters.

2 Preliminaries and Analysis

2.1 LoRA Basics

LoRA [Hu *et al.*, 2021] achieves performance comparable to fine-tuning on multiple benchmarks by introducing lowrank matrices into the model's architecture, facilitating effective adaptation to specific tasks while keeping the original model weights W_0 frozen. A LoRA block consists of two sequential low-rank matrices A and B to fit the residual weights for fine-tuning. Then the updated forward computation is calculated through:

$$y' = y + \Delta y = W_0 x + BAx \tag{1}$$

, where $y' \in \mathbb{R}^d$ is the output, y is the original model's output and $x \in \mathbb{R}^k$ denotes the input token. $B \in \mathbb{R}^{d \times r}, A \in \mathbb{R}^{r \times k}$ with rank $r \ll \min(d, k)$. Normally, matrix B is initialized with zeroes and matrix A is initialized with Kaiming Uniform [He *et al.*, 2015] to force $\Delta y = 0$.

2.2 LoRA's MoE Variants

MoE variants involes replacing the original LoRA modules with *n* parallel minor LoRA submodules, referred as experts, denoted by $\{E_i = B_i A_i\}_{i=1}^n$. During training and inference, a router $g(\cdot; \mathbf{G})$, parameterized by \mathbf{G} , assigns the input token x to a subset of LoRA experts, $g(\cdot; \mathbf{G}) \in \mathbb{R}^n$. Typically, the router g consists of a simple linear layer followed by a softmax to normalize coefficient and then the forward computation is modified as:

$$y' = y + \Delta y = W_0 x + \sum_{i=1}^n g_i(x; \mathbf{G}) E_i(x).$$
 (2)

Here, $g_i(x; \mathbf{G})$ indicates the router's output for the *i*-th expert and $g(x; \mathbf{G})$ can be designed as top-k routing, top-p routing, soft routing or top-1 switch routing.

2.3 MoE's Dilemma: An Exploratory Analysis

Compared with full fine-tuning (FFT), PEFT exhibits a notable performance disparity with limited trainable parameters, particularly in diverse or heterogeneous training corpus. This disparity can be alleviated by MoE technique. However, as depicted in Fig.1(d)(e)(f), simply increasing the number of experts does not guarantee improved performance in vanilla MoE. Inspired by this finding, we investigate the performance of MoE using different routing strategies, specifically comparing soft routing and top-2 routing, detailed as follows:

Soft routing. Soft routing in mixture of experts (MoE) networks allows for a weighted average of inputs to be assigned to multiple experts, enabling more flexible and adaptive processing. This means $g(x; \mathbf{G})_i$ is nonzero for all experts.

Top-k routing. Top-k routing is a well-performed routing strategy of LLM and PEFT, which activates the k experts with the highest values in $g(x; \mathbf{G})$. Then, the renormalized router value for the *i*-th expert, $\hat{g}(x; \mathbf{G})_i$, is defined as follows:

$$\hat{g}_i(x) = \begin{cases} \frac{g_i(x)}{\sum_{j \in \operatorname{top}(\mathbf{w},2)} g_j(x)}, & i \in \operatorname{top}(g(x),k)\\ 0, & i \notin \operatorname{top}(g(x),k) \end{cases}$$
(3)

where top(g(x), k) return the indices of the largest k elements in g(x).

From the perspective of model performance, as illustrated in Fig.1(c)(d)(e), top-2 routing exhibits superior performance compared to soft routing. In terms of representation, we visualized representations of two activated experts using soft routing and top-2 routing, with the latter utilizing a total of eight experts. A qualitative illustration is presented in Fig. 1(a)(b). The representations in top-2 routing perform greater diversity compared to soft routing, suggesting the benefits of diversity. However, redundant area sticks in top-2 routing. Our analysis supports the conclusions of [Chi *et al.*, 2022] that if the hidden states are routed to activated experts, they will be pushed closer together. In this paper, we would like to force the representations more diverse, thus they can be more expressive and discriminative. A comprehensive analysis of Fig. 1, lead us to identify three key observations:

Observation 1: Deploying multiple LoRA experts does not yield significant performance improvements. From a representation perspective, substantial representation redundancy becomes a bottleneck for model performance.

Observation 2: Top-2 routing demonstrates superior performance compared to soft routing, which can be attributed to its greater representational diversity. Enhancing the diversity of experts is essential for optimizing model performance. **Observation 3:** Top-2 routing enhances the diversity of experts by selectively updating, which inevitably introduces a large number of experts. The issue of representation redundancy among these experts persists in Top-2 routing.

Building upon our observations, OMoE is proposed to enhance expert diversity and reduce representation redundancy. In this method, experts are trained orthogonally, with their representations residing within the Stiefel manifold. As illustrated in Fig. 1 (c), OMoE effectively reduces representation redundancy while significantly reducing tunable parameters. OMoE are trained end-to-end based on MoE and LoRA, which will be detailed in section 3. This method facilitates flexibility and applicability, even in diverse or heterogeneous training corpus.

3 OMoE: Orthogonal Mixture-of-Experts

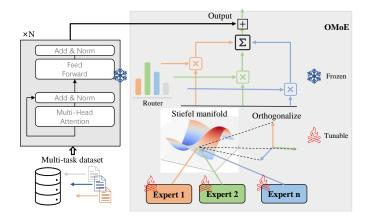


Figure 2: The architecture of OMoE. OMoE consists of n experts formed by multiple LoRAs combined with frozen transformer blocks. During the fine-tuning stage, expert representations are constrained to lie within the Stiefel manifold, thereby achieving orthogonalization.

In this section, we first introduce the basics of Stiefel manifold, and then elaborate on the architectural design of OMoE, as illustrated in Fig 2.

3.1 Optimization within Stiefel manifold

The Stiefel manifold, as a smooth and differentiable Riemannian manifold, has been widely used in neural network training [Qiu *et al.*, 2023; Hendawy *et al.*, 2023; Liu *et al.*, 2023a]. In our context, we study Riemannian optimization for MoE in PEFT, which ensures that expert representations in \mathbb{R}^d for a given token in LoRA can be transformed into orthonormal representations $E = [e_1, ..., e_k] \in \mathbb{R}^{d \times k}$ using the Gram-Schmidt process or Cayley transformation. These orthonormal representations belong to a topological space known as the Stiefel manifold, making MoE-based PEFT equivalent to Riemannian optimization on the Stiefel manifold.

Definition 1. (*Riemannian Manifold*) A *Riemannian mani*fold (\mathcal{M}, ρ) is a smooth manifold \mathcal{M} equipped with a Riemannian metric ρ defined as the inner product on the tangent space $T_x \mathcal{M}$ for each point x, $\rho_x(\cdot, \cdot) : T_x \mathcal{M} \times T_x \mathcal{M} \to \mathbb{R}$.

The Stiefel manifold S(d, k) (where $d \ge k$), is a Riemannian manifold consisting of all $d \times k$ orthonormal matrices $S \in \mathbb{R}^{d \times k}$ such that $S^T S = I$. The Stiefel manifold S(d, k) can be regarded as an embedded submanifold of a Euclidean space. Consequently, the Riemannian metric ρ is defined using the Euclidean metric as: $\rho_E(Z_1, Z_2) = tr(Z_1^T Z_2)$, where Z_1, Z_2 are vectors in the tangent $T_S \mathcal{M}$.

We assume that MoE consists of a mixture of experts with learnable parameters $\phi = [\phi_1, ..., \phi_k]$, and their representations are formulated as $E_{\phi} = [e_1, ..., e_k]$. To ensure that the expert representations lie within the Stiefel manifold and promote diversity, we impose an orthogonality constraint on the optimization target of Supervised Fine-Tuning (SFT) [Ouyang *et al.*, 2022]. This leads to the following formulation:

$$\max_{\phi} \quad J(\phi)
s.t. \quad E_{\phi}^{T} E_{\phi} = I_{k},$$
(4)

where $I_k \in \mathbb{R}^{k \times k}$ is the identity matrix and $J(\phi)$ is the objective function for SFT. During the training process of $J(\phi)$, we ensure that the orthogonality constraint is satisfied by applying the Gram-Schmidt process to force orthogonalization.

3.2 OMoE forward

The fundamental idea behind OMoE is to maximize the representation capacity of experts while avoiding the collapse of similar experts, thereby enhancing their diversity. In OMoE, to generate a response, the input token has to go through the transformer blocks in LLMs to obtain a hidden state. We denote the hidden state of the input token before Transformer layer l as $h^l \in \mathbb{R}$. The forward computation of

OMoE is formulated as:

$$h^{l+1} = W_0 h^l + \sum_{i=1}^{n} g_i(h^l) E'_i(h^l),$$
(5)

$$E' = GS(E) \tag{6}$$

where W_0 represent the frozen pretrained weights of the feedfoward network or attention layer. $g(h^l)$ denotes the router employed to assign coefficients to specific experts for different hidden states, and E' represents the orthogonalized expert representations obtained after applying the Gram-Schmidt process, denoted as $GS(\cdot)$. Specifically, in $GS(\cdot)$, given the representations of experts $E = [e_1, ..., e_k]$, we use the Gram-Schmidt process to obtain a set of k-orthonormal representations of experts $E' = [e'_1, ..., e'_k]$:

$$e'_{k} = e_{k} - \sum_{i=1}^{k-1} \frac{\langle e'_{i}, e_{k} \rangle}{\langle e'_{i}, e'_{i} \rangle} e'_{i}.$$
 (7)

The Gram-Schmidt process maps a set of linearly independent vector E to a set of orthonormal vectors E'. The representation of the *i*-th expert e_i is projected in the orthogonal direction to the subspace spanned by the representation of all i - 1 experts, which can satisfy the hard constraint in Eq. 4. Fig. 2 presents an illustration of how OMoE works. In this figure, the representations of experts are constrained to lie within the Stiefel manifold, resulting in a distinct difference in the directions of the vectors.

4 **Experiments**

In this section, we conduct a series of experiments and offer a succinct interpretation to evaluate OMoE.

4.1 Experiment Setting

Dataset and Benchmarks. we conduct experiments on a collection of tasks: (a) diverse commonsense reasoning datasets, including common-sense question-answer

Model	Method	Params	ARC-e	ARC-c	BoolQ	OBQA	PIQA	SIQA	HellaS	WinoG
	LoRA	2.9%	73.8	50.9	62.2	80.4	82.1	69.9	88.4	66.8
	DoRA	2.9%	76.5	59.8	71.7	80.6	82.7	74.1	89.6	67.3
LLaMA-2 7B	MixLoRA	2.9%	78.4*	56.1*	72.7	81.6	83.2	78.0	92.8*	76.8
	OMoE-LoRA	0.73%	<u>79.3</u>	<u>56.6</u>	73.5	<u>80.6</u>	84.5	79.6	<u>92.9</u>	67.2
	OMoE-DoRA	0.73%	80.1	55.3	<u>73.1</u>	80.0	<u>83.3</u>	<u>79.0</u>	93.0	<u>68.4</u>
	LoRA	2.6%	89.0	75.7	67.2	85.0	80.7	78.3	74.2	75.3
	DoRA	2.6%	88.1	76.4	61.7	80.6	82.3	76.2	78.8	83.7
LLaMA-3 8B	MixLoRA	3.0%	86.5	79.9	75.0	84.8	87.6	78.8	93.3	82.1
	OMoE-LoRA	0.75%	89.1	<u>76.7</u>	73.9	86.6	88.4	<u>79.7</u>	95.1	84.8
	OMoE-DoRA	0.75%	<u>89.0</u>	76.7	<u>74.7</u>	<u>86.4</u>	<u>87.8</u>	79.9	<u>95.0</u>	85.2
	LoRA	2.4%	82.7*	68.3*	72.0*	84.6*	84.4*	80.0	94.3	81.9
	DoRA	2.4%	81.6*	65.6*	72.5*	81.2*	82.8*	80.1	92.5*	82.4
LLaMA-2 13B-bf	MixLoRA	2.5%	83.5	67.5*	<u>75.3*</u>	82.8*	84.8*	79.6*	94.5*	84.5
	OMoE-LoRA	0.63%	82.8	<u>68.3</u>	75.3	<u>84.2</u>	86.5	<u>80.3</u>	95.0	81.9
	OMoE-DoRA	0.63%	<u>82.9</u>	68.9	75.2	84.0	<u>85.5</u>	80.6	<u>94.9</u>	<u>82.5</u>

Table 1: The overall comparison of different PEFT methods for single-task learning, using base models with different number of parameters. Reported results are accuracy scores and most of the results are extracted from the original papers, and * indicates that the results are reproduced by running the provided source code. Bold and Underline indicate the best and the second-best results.

Method	Params	ST/MT	ARC-e	ARC-c	BoolQ	OBQA	PIQA	Avg.
LoRA 2.9%	2.007	ST	73.8	50.9	62.2	80.4	82.1	69.9
	2.9%	MT	61.3 (-12.5)	55.7 (+4.8)	66.7 (+4.5)	71.6 (-8.8)	72.4 (<mark>-9.7</mark>)	65.5 (-4.4)
DoRA	2.9%	ST	76.5	59.8	71.7		82.7	74.3
DOKA	2.9%	MT	64.5 (-12)	54.1 (-5 .7)	65.4 (<mark>-6.3</mark>)	75.8 (<mark>-4.8</mark>)	71.9 (-10.8)	66.3 (<mark>-8</mark>)
MOELoRA	1.0%	ST	76.8	60.2	72.0		82.7	74.6
MOELOKA	1.0%	MT	76.1 (<mark>-0.7</mark>)	59.3 (<mark>-0.9</mark>)	71.5 (+0.1)	80.7 (<mark>-0.4</mark>)	82.1 (-0.3)	73.9 (<mark>-0.5</mark>)
MiLoRA	0.93%	ST	77.8	61.2	72.8		83.3	75.4
MILOKA	0.95%	MT	77.4 (<mark>-0.4</mark>)	61.5 (<mark>+0.3</mark>)	72.3 (<mark>-0.3</mark>)	81.3 (-0.4)	83.5 (+0.3)	75.2 (<mark>-0.1</mark>)
MixLoRA	2.9%	ST	78.4	56.1	72.7	81.6	83.2	74.4
MIXLOKA	2.9%	MT	76.6 (-1.8)	64.2 (+8.1)	71.2 (-1.5)	81.6 (- <mark>0.0</mark>)	82.7 (- <mark>0.5</mark>)	75.3 (+0.9)
OMoE-LoRA	0.73%	ST	79.3	56.6	73.5		84.5	74.9
OMOE-LOKA	0.75%	MT	79.8 (+0.5)	66.8 (+10.2)	72.4 (-1.1)	76.8 (-3.8)	81.6 (-2.9)	75.5 (+0.3)
OMoE-DoRA	0.73%	ST	80.1	55.3	73.1		83.3	74.4
UNIOE-DOKA	0.75%	MT	79.8 (<mark>-0.3</mark>)	67.4 (+12.1)	70.6 (<mark>-2.5</mark>)	78.0 (<mark>-2.0</mark>)	82.9 (<mark>-0.4</mark>)	75.7 (+1.3)

Table 2: The overall comparison of different PEFT methods for multi-task learning. The backbone model is LlaMA-2 7B. ST refers to the single-task setup, while MT refers to the multi-task setup. Reported results are accuracy scores, with the differences between MT and ST indicated in red font for decreases and in blue font for increases.

tasks, ARC-e and ARC-c [Clark *et al.*, 2018], Open-BookQA [Mihaylov *et al.*, 2018], PIQA [Bisk *et al.*, 2020], SocialIQA [Sap *et al.*, 2019], BoolQ [Clark *et al.*, 2019]. (b) a science completion task, Hellaswag [Zellers *et al.*, 2019]. (c) a fill-in-the-blank task, Winogrande [Sakaguchi *et al.*, 2021]. We utilize the PEFT framework provided by [Hu *et al.*, 2023; Li *et al.*, 2024] for training on these datasets. We choose LLaMA-2 7B, LLaMA-3 8B and LLaMA-2 13B as our backbone model. The detailed statistics, and evaluation metrics can be found in Appendix B.

Baselines. We compare our method with the popular and well-performed baselines. First, we compare OMoE with LoRA, its variants and MoE variants: 1) LoRA [Hu et al., 2021]; 2) DoRA [Liu et al., 2024]; 3) MixLoRA [Li et al., 2024]; 4) AdaLoRA [Zhang et al., 2023a]; 5) MoELoRA [Liu et al., 2023b]; 6) MiLoRA [Zhang et al., 2024]. Then, we compare with other recent PEFT baselines: 1) Parallel-Adapter [He et al., 2021]; 2) Learned-Adapter [Zhang et al., 2023b]; 3) P-tuning v2 [Liu et al., 2021]; 4) IAPT [Zhu et al., 2024]; 5) BitFit [Zaken et al., 2021]; 6)(IA)³ [Liu et al., 2022]; 7) SSP [Hu et al., 2022]. Most of the results are extracted from the original papers, and some baselines are reproduced by running the provided source code. In the main results subsection, we choose LoRA, DoRA and MixLORA as representative baselines and the comparison of other baselines are provided in Appendix D.

Settings. To evaluate the effectiveness of our method, we apply it on the basis of LoRA and DoRA, which are labeled as OMoE-LoRA and OMoE-DoRA respectively in the experiment. Both OMoE-LORA and OMoE-LORA are configured with rank r = 16, incorporating 2 experts and a soft routing mechanism. When fine-tuning pretrained LLMs, we only consider the SFT setting. After receiving a prompt or instruction, all the predictions are generated using the language modeling output. Due to limited length, other experimental settings for the baseline methods and the training procedure are in Appendix C.

4.2 Main results

Single-Task Setup. In this setup, we compare OMoE with the performance of LoRA, DoRA and MixLoRA by employ-

ing these methods for fine-tuning a single task. The comparison with other baselines is attached in the Appendix D. The experimental results on diverse datasets are presented in Table 1. We provide the number of tunable parameters in the third column, which shows that OMoE significantly reduces the number of experts and tunable parameters by approximately 75%. Table 1 also reveals that OMoE outperforms the baselines in most tasks, with other tasks achieve respectable performance. Additionally, in most datasets, the performance gap between OMoE-LoRA and OMoE-DoRA is smaller than that between LoRA and DoRA. This indicates that OMoE is not sensitive to underlying fine-tuning methods and effectively utilizes the model's capacity.

Multi-Task Setup. Table 2 presents the results of LoRA, DoRA, MOELORA, MiLoRA, MixLoRA and OMoE with LLaMA2-7B in multi-task learning. In contrast to the singletask setup in Table 1, during multi-task learning, we mix training data from ARC, BoolQ, OBQA, and PIQA to train the model, followed by separate evaluations to investigate the generalization ability of each method. The results indicate that, compared to single-task learning, LoRA and DoRA exhibit degradation in average accuracy in multi-task learning. In this configuration, MOELORA and MiLoRA exhibit comparable performance, showing slight degradation. MixLoRA benefits from top-2 routing with 8 experts, outperforming the single-task setup, albeit at the cost of requiring more parameters. In contrast, OMoE achieves stable performance improvements under minimal parameter conditions.

4.3 Ablation studies and further analysis

Comparisons under different budgets of tunable parameters. We vary the budget of tunable parameters for OMoE-LoRA by adjusting the values of LoRA rank r = 16 to $\{2, 4, 8, 32\}$. We also modify the tunable parameters of MiLoRA and MoELoRA as baselines, consistent with [Zhang *et al.*, 2024]. The experimental results on the BoolQ and PIQA tasks are presented in Fig. 3, while performance on other benchmarks is presented in the Appendix E. The results indicate that under varying budgets of tunable parameters, OMoE-LoRA consistently outperforms the baselines and demonstrates resource efficiency by significantly reduc-

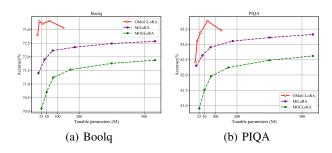


Figure 3: The Performance of OMoE under different numbers of tunable parameters.

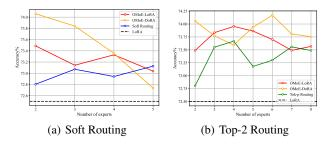


Figure 4: The Performance of OMoE with Different Numbers of Experts Using Soft Routing and Top-2 Routing.

ing tunable parameters. As r increases from 2 to 4, 8, and 16, the model's accuracy benefits from the continuous increase in parameters. When r = 32, the performance of OMoE declines due to the difficulties in convergence under limited training steps.

Effect of k and routing strategies. In Table 1 and 2, we set the number of LoRA experts, k, to 2. To investigate the effect of k, we vary k to $\{3, 4, 5, 6, 7\}$ and explore the performance of OMoE under different routing strategies. For comparison, we use Soft Routing and Top-2 Routing as baselines to validate the performance improvements brought by OMoE. The average performance results for the multi-task setting([arc-e, arc-c, boolq, obqa]) are presented in Fig. 4. The results indicate that: (a) Our OMoE method consistently outperforms both LoRA and vanilla MoE routing strategies. (b) As shown in Fig. 4(a), OMoE with Soft Routing exhibits a declining trend as the number of experts increases, likely due to excessive orthogonality among experts leading to meaningless representations and reduction that hinder overall performance. OMoE achieves its best performance with two experts, significantly surpassing vanilla MoE. (c) As illustrated in Fig. 4(b), our OMoE also benefits slightly from Top-2 routing, demonstrating that expert representation diversity enhances model performance. Furthermore, OMoE substantially reduces tunable parameters while maintaining expert diversity, allowing it to effectively integrate with various routing strategies.

Visulization of expert representations. As shown in Fig. 4(a), in our investigation of the impact of k on OMoE, we found that OMoE with soft routing suffers from larger k. This is contrary to our intuition, as greater diversity among

Method	Latency (ms)	Extra Memory (MiB)
LoRA	2,096	+1,630
DoRA		+2,184
MixLoRA		+1,776
ŌMoĒ (Soft)		+1,078
ŌMoE (Top-2)		+1,776

Table 3: The inference latency and memory cost of the LLama-2 7B model for generating a batch of responses using different PEFT methods.

experts should lead to more robust performance. We hypothesize that the presence of multiple orthogonal experts (for $k \geq 3$ introduces redundancy. To validate this hypothesis, we conducted fine-tuning experiments on the OBQA dataset, gradually increasing the number of experts in OMoE under soft routing and visualizing the representations of randomly selected expert layers in large models. As illustrated in Fig. 5, when k = 2, the experts within OMoE benefit from orthogonal constraints, leading to diversified representations. However, the increase in the number of experts $(k \ge 3)$ inevitably introduces redundancy and may generate meaningless representations, thereby limiting overall performance. As depicted in Fig. 4(a), using two orthogonal experts yields the best results, maximizing the model's capacity and minimizing the computational complexity. We also visualized representations across different layers in LLMs, please refer to the Appendix F for more details.

Analysis of Model Efficiency. To demonstrate the inference efficiency of our OMoE method, we compared the inference latency and GPU memory utilization of LoRA, DoRA, MixLoRA, and OMoE under two typical routing strategies on a batch of input instructions. We assess efficiency based on two metrics: (a) the inference time required for generating responses (ms). (b) the GPU memory cost. The results are presented in Table 3.

As illustrated in Table 3, OMoE (Soft Routing) significantly reduces memory cost and inference latency compared to the well-performing MixLoRA. Specifically, OMoE (Soft Routing) is 30.1% faster than MixLoRA while decreasing GPU memory cost by 698 MiB. Although OMoE (Top-2 Routing) slightly increases computational overhead, it sightly enhances models' performance. The advantages of OMoE (Soft Routing) and the analysis can be summarized as follows:

- OMoE (Soft Routing) reduces the number of LoRA experts to modify Transformer layers at each decoding step, making generating new tokens more efficient. Compared to top-2 routing, OMoE merely calls two experts, so even with the additional computational steps for orthogonality, the inference efficiency is still improved.
- When comparing OMoE (Top-2 Routing) to MixLoRA, it is clear that although the Gram-Schmidt process incurs additional computational overhead, the reduction in the number of experts during the mapping operation provides significantly greater benefits.

Analysis of Layer-wise Orthogonality. After demonstrat-




Figure 5: The representations under different numbers of experts in OMoE are visualized using a uniform t-SNE transformation for 2D representation reduction. The representations are obtained from layer 16 of LLaMA-2 7B. The visualization of more layers is provided in Appendix G.

Method	ARC-e	ARC-c	BoolQ	OBQA	Avg.	Method	ARC-e	ARC-c	BoolQ	OBQA	Avg.
OMoE-∆	81.3	56.4	73.4	80.2	72.8	OMoE-∆	82.6	67.2	71.9	78.8	75.1
ŌMoĒ-▽	$-\bar{80.0}$	- 57.1 -	73.1	79.8	72.5	ŌMoĒ-▽		- 67.0 -	72.9	79.4	74.9
		55.1 -	73.9		72.5	OMoĒ-⇒		$-6\bar{8}.\bar{4}$	73.6	$-\bar{80.6}$	75.9
ŌMoĒ-	78.6	54.9 -	73.1	81.0	71.9	ŌMoĒ-Ŵ	82.0	66.3	72.1	81.0	75.4

Table 4: Compare different configurations of layer-wise orthogonal experts for single-task learning.

ing that orthogonal experts possess a superior capability for handling fine-grained information, a natural question arises: "Which layers in LLMs require orthogonal experts the most?" To conduct a more detailed analysis of the role of orthogonal experts across different layers in LLMs, we take LLama-2 7b as an example and simplify the model into three levels: low (from layer 1 to 10), medium (from layer 11 to 20), and high (from layer 21 to 32), injecting OMoE into these levels. Specifically, we propose four types of layer-wise orthogonal expert configurations:

- **OMoE**-△ injects OMoE into low levels while medium and high level are vanilla MoE.
- **OMoE**-*¬* injects OMoE into high levels while low and medium level are vanilla MoE.
- OMoE
 injects OMoE into medium levels while low and high level are vanilla MoE.
- **OMoE**-*i* injects OMoE into low and high levels while medium level is vanilla MoE.

Table 4 shows the results for four types of layer-wise configurations in single-task settings. Our results indicate that in single-task settings, OMoE-⋈ performs poorly compared to other configurations, while the other three configurations exhibit similar performance. Notably, OMoE-*bigtriangleup* achieves the best results among them, suggesting that injecting OMoE into the lowest layers is more advantageous for capturing task-relevant information, thereby enhancing the model's fine-tuning effectiveness. Table 5: Compare different configurations of layer-wise orthogonal experts for multi-task learning.

Table 5 presents the results for four types of layer-wise configurations in multi-task settings. Our results indicate that OMoE- \diamond achieves a slight performance improvement compared to OMoE- \bowtie while requiring less computational resource. Conversely, OMoE- \bigtriangledown and OMoE- \triangle are unable to attain comparable performance due to the lack of OMoE in the medium levels. From the experiments, we can conclude that injecting OMoE into the medium layers is more beneficial for handling heterogeneous data.

5 Conclusion and Discussion

This paper investigates the expert collapse in MoE. We analyze the benefits of diversity in MoE and develop OMoE, a resource-efficient MoE variant designed to promote expert diversity, which facilitates stable and efficient performance improvements. In OMoE, the Gram-Schmidt process is leveraged to ensure that the experts' representations lie within the Stiefel manifold. This process enables OMoE to reduce representation redundancy when fine-tuning MoE. Additionally, OMoE keeps the learning objective unchanged by imposing constraints. Our qualitative analysis and experimental results highlight the benefits of OMoE in efficient fine-tuning for LLMs. Based on the performance of OMoE on supervised fine-tuning, we believe higher potential of OMoE can be exploited with Reinforcement Learning from Human Feedback (RLHF) in future study.

References

- [Achiam *et al.*, 2023] Josh Achiam, Steven Adler, Sandhini Agarwal, Lama Ahmad, Ilge Akkaya, Florencia Leoni Aleman, Diogo Almeida, Janko Altenschmidt, Sam Altman, Shyamal Anadkat, et al. Gpt-4 technical report. *arXiv preprint arXiv:2303.08774*, 2023.
- [Bisk et al., 2020] Yonatan Bisk, Rowan Zellers, Jianfeng Gao, Yejin Choi, et al. Piqa: Reasoning about physical commonsense in natural language. In Proceedings of the AAAI conference on artificial intelligence, volume 34, pages 7432–7439, 2020.
- [Chan, 2023] Anastasia Chan. Gpt-3 and instructgpt: technological dystopianism, utopianism, and "contextual" perspectives in ai ethics and industry. *AI and Ethics*, 3(1):53– 64, 2023.
- [Chen *et al.*, 2024] Shaoxiang Chen, Zequn Jie, and Lin Ma. Llava-mole: Sparse mixture of lora experts for mitigating data conflicts in instruction finetuning mllms. *arXiv preprint arXiv:2401.16160*, 2024.
- [Chi et al., 2022] Zewen Chi, Li Dong, Shaohan Huang, Damai Dai, Shuming Ma, Barun Patra, Saksham Singhal, Payal Bajaj, Xia Song, Xian-Ling Mao, et al. On the representation collapse of sparse mixture of experts. *Advances in Neural Information Processing Systems*, 35:34600– 34613, 2022.
- [Clark *et al.*, 2018] Peter Clark, Isaac Cowhey, Oren Etzioni, Tushar Khot, Ashish Sabharwal, Carissa Schoenick, and Oyvind Tafjord. Think you have solved question answering? try arc, the ai2 reasoning challenge. *arXiv preprint arXiv:1803.05457*, 2018.
- [Clark et al., 2019] Christopher Clark, Kenton Lee, Ming-Wei Chang, Tom Kwiatkowski, Michael Collins, and Kristina Toutanova. Boolq: Exploring the surprising difficulty of natural yes/no questions. arXiv preprint arXiv:1905.10044, 2019.
- [Hayou *et al.*, 2024] Soufiane Hayou, Nikhil Ghosh, and Bin Yu. Lora+: Efficient low rank adaptation of large models. *arXiv preprint arXiv:2402.12354*, 2024.
- [He *et al.*, 2015] Kaiming He, Xiangyu Zhang, Shaoqing Ren, and Jian Sun. Delving deep into rectifiers: Surpassing human-level performance on imagenet classification. In *Proceedings of the IEEE international conference on computer vision*, pages 1026–1034, 2015.
- [He *et al.*, 2021] Junxian He, Chunting Zhou, Xuezhe Ma, Taylor Berg-Kirkpatrick, and Graham Neubig. Towards a unified view of parameter-efficient transfer learning. *arXiv preprint arXiv:2110.04366*, 2021.
- [Hendawy *et al.*, 2023] Ahmed Hendawy, Jan Peters, and Carlo D'Eramo. Multi-task reinforcement learning with mixture of orthogonal experts. *arXiv preprint arXiv*:2311.11385, 2023.
- [Hu et al., 2021] Edward J Hu, Yelong Shen, Phillip Wallis, Zeyuan Allen-Zhu, Yuanzhi Li, Shean Wang, Lu Wang, and Weizhu Chen. Lora: Low-rank adaptation of large language models. arXiv preprint arXiv:2106.09685, 2021.

- [Hu *et al.*, 2022] Shengding Hu, Zhen Zhang, Ning Ding, Yadao Wang, Yasheng Wang, Zhiyuan Liu, and Maosong Sun. Sparse structure search for parameter-efficient tuning. *arXiv preprint arXiv:2206.07382*, 2022.
- [Hu et al., 2023] Zhiqiang Hu, Lei Wang, Yihuai Lan, Wanyu Xu, Ee-Peng Lim, Lidong Bing, Xing Xu, Soujanya Poria, and Roy Lee. Llm-adapters: An adapter family for parameter-efficient fine-tuning of large language models. In *Proceedings of the 2023 Conference on Empirical Methods in Natural Language Processing*, pages 5254–5276, 2023.
- [Huang et al., 2023] Chengsong Huang, Qian Liu, Bill Yuchen Lin, Tianyu Pang, Chao Du, and Min Lin. Lorahub: Efficient cross-task generalization via dynamic lora composition. arXiv preprint arXiv:2307.13269, 2023.
- [Huang et al., 2024] Yuzhen Huang, Yuzhuo Bai, Zhihao Zhu, Junlei Zhang, Jinghan Zhang, Tangjun Su, Junteng Liu, Chuancheng Lv, Yikai Zhang, Yao Fu, et al. C-eval: A multi-level multi-discipline chinese evaluation suite for foundation models. Advances in Neural Information Processing Systems, 36, 2024.
- [Kalajdzievski, 2023] Damjan Kalajdzievski. A rank stabilization scaling factor for fine-tuning with lora. *arXiv preprint arXiv:2312.03732*, 2023.
- [Kim *et al.*, 2024] Woojun Kim, Yongjae Shin, Jongeui Park, and Youngchul Sung. Sample-efficient and safe deep reinforcement learning via reset deep ensemble agents. *Advances in Neural Information Processing Systems*, 36, 2024.
- [Kopiczko et al., 2023] Dawid J Kopiczko, Tijmen Blankevoort, and Yuki M Asano. Vera: Vector-based random matrix adaptation. arXiv preprint arXiv:2310.11454, 2023.
- [Lan et al., 2024] Siming Lan, Rui Zhang, Qi Yi, Jiaming Guo, Shaohui Peng, Yunkai Gao, Fan Wu, Ruizhi Chen, Zidong Du, Xing Hu, et al. Contrastive modules with temporal attention for multi-task reinforcement learning. *Advances in Neural Information Processing Systems*, 36, 2024.
- [Li and Liang, 2021] Xiang Lisa Li and Percy Liang. Prefixtuning: Optimizing continuous prompts for generation. *arXiv preprint arXiv:2101.00190*, 2021.
- [Li *et al.*, 2020] Jun Li, Li Fuxin, and Sinisa Todorovic. Efficient riemannian optimization on the stiefel manifold via the cayley transform. *arXiv preprint arXiv:2002.01113*, 2020.
- [Li *et al.*, 2024] Dengchun Li, Yingzi Ma, Naizheng Wang, Zhiyuan Cheng, Lei Duan, Jie Zuo, Cal Yang, and Mingjie Tang. Mixlora: Enhancing large language models finetuning with lora based mixture of experts. *arXiv preprint arXiv*:2404.15159, 2024.
- [Lin *et al.*, 2024] Tianwei Lin, Jiang Liu, Wenqiao Zhang, Zhaocheng Li, Yang Dai, Haoyuan Li, Zhelun Yu, Wanggui He, Juncheng Li, Hao Jiang, et al. Teamlora: Boosting low-rank adaptation with expert collaboration and competition. *arXiv preprint arXiv:2408.09856*, 2024.

- [Liu et al., 2021] Xiao Liu, Kaixuan Ji, Yicheng Fu, Weng Lam Tam, Zhengxiao Du, Zhilin Yang, and Jie Tang. P-tuning v2: Prompt tuning can be comparable to finetuning universally across scales and tasks. arXiv preprint arXiv:2110.07602, 2021.
- [Liu et al., 2022] Haokun Liu, Derek Tam, Mohammed Muqeeth, Jay Mohta, Tenghao Huang, Mohit Bansal, and Colin A Raffel. Few-shot parameter-efficient fine-tuning is better and cheaper than in-context learning. Advances in Neural Information Processing Systems, 35:1950–1965, 2022.
- [Liu *et al.*, 2023a] Boan Liu, Liang Ding, Li Shen, Keqin Peng, Yu Cao, Dazhao Cheng, and Dacheng Tao. Diversifying the mixture-of-experts representation for language models with orthogonal optimizer. *arXiv preprint arXiv*:2310.09762, 2023.
- [Liu *et al.*, 2023b] Qidong Liu, Xian Wu, Xiangyu Zhao, Yuanshao Zhu, Derong Xu, Feng Tian, and Yefeng Zheng. Moelora: An moe-based parameter efficient fine-tuning method for multi-task medical applications. *arXiv preprint arXiv*:2310.18339, 2023.
- [Liu *et al.*, 2024] Shih-Yang Liu, Chien-Yi Wang, Hongxu Yin, Pavlo Molchanov, Yu-Chiang Frank Wang, Kwang-Ting Cheng, and Min-Hung Chen. Dora: Weightdecomposed low-rank adaptation. *arXiv preprint arXiv*:2402.09353, 2024.
- [Mihaylov *et al.*, 2018] Todor Mihaylov, Peter Clark, Tushar Khot, and Ashish Sabharwal. Can a suit of armor conduct electricity? a new dataset for open book question answering. *arXiv preprint arXiv:1809.02789*, 2018.
- [Ouyang et al., 2022] Long Ouyang, Jeffrey Wu, Xu Jiang, Diogo Almeida, Carroll Wainwright, Pamela Mishkin, Chong Zhang, Sandhini Agarwal, Katarina Slama, Alex Ray, et al. Training language models to follow instructions with human feedback. Advances in neural information processing systems, 35:27730–27744, 2022.
- [Qian *et al.*, 2024] Chen Qian, Zihao Xie, Yifei Wang, Wei Liu, Yufan Dang, Zhuoyun Du, Weize Chen, Cheng Yang, Zhiyuan Liu, and Maosong Sun. Scaling large-language-model-based multi-agent collaboration. *arXiv preprint arXiv:2406.07155*, 2024.
- [Qiu et al., 2023] Zeju Qiu, Weiyang Liu, Haiwen Feng, Yuxuan Xue, Yao Feng, Zhen Liu, Dan Zhang, Adrian Weller, and Bernhard Schölkopf. Controlling text-toimage diffusion by orthogonal finetuning. Advances in Neural Information Processing Systems, 36:79320–79362, 2023.
- [Sakaguchi *et al.*, 2021] Keisuke Sakaguchi, Ronan Le Bras, Chandra Bhagavatula, and Yejin Choi. Winogrande: An adversarial winograd schema challenge at scale. *Communications of the ACM*, 64(9):99–106, 2021.
- [Sap et al., 2019] Maarten Sap, Hannah Rashkin, Derek Chen, Ronan LeBras, and Yejin Choi. Socialiqa: Commonsense reasoning about social interactions. arXiv preprint arXiv:1904.09728, 2019.

- [Shi *et al.*, 2024] Chufan Shi, Cheng Yang, Xinyu Zhu, Jiahao Wang, Taiqiang Wu, Siheng Li, Deng Cai, Yujiu Yang, and Yu Meng. Unchosen experts can contribute too: Unleashing moe models' power by self-contrast. *arXiv preprint arXiv:2405.14507*, 2024.
- [Song et al., 2023] Rui Song, Zelong Liu, Xingbing Chen, Haining An, Zhiqi Zhang, Xiaoguang Wang, and Hao Xu. Label prompt for multi-label text classification. *Applied Intelligence*, 53(8):8761–8775, 2023.
- [Tian *et al.*, 2024] Chunlin Tian, Zhan Shi, Zhijiang Guo, Li Li, and Chengzhong Xu. Hydralora: An asymmetric lora architecture for efficient fine-tuning. *arXiv preprint arXiv*:2404.19245, 2024.
- [Wang *et al.*, 2024] Pengfei Wang, Huanran Zheng, Silong Dai, Wenjing Yue, Wei Zhu, and Xiaoling Wang. Ts-tcd: Triplet-level cross-modal distillation for time-series forecasting using large language models. *arXiv preprint arXiv*:2409.14978, 2024.
- [Zaken *et al.*, 2021] Elad Ben Zaken, Shauli Ravfogel, and Yoav Goldberg. Bitfit: Simple parameter-efficient finetuning for transformer-based masked language-models. *arXiv preprint arXiv:2106.10199*, 2021.
- [Zellers *et al.*, 2019] Rowan Zellers, Ari Holtzman, Yonatan Bisk, Ali Farhadi, and Yejin Choi. Hellaswag: Can a machine really finish your sentence? *arXiv preprint arXiv:1905.07830*, 2019.
- [Zhang *et al.*, 2023a] Qingru Zhang, Minshuo Chen, Alexander Bukharin, Nikos Karampatziakis, Pengcheng He, Yu Cheng, Weizhu Chen, and Tuo Zhao. Adalora: Adaptive budget allocation for parameter-efficient fine-tuning. *arXiv preprint arXiv:2303.10512*, 2023.
- [Zhang et al., 2023b] Yuming Zhang, Peng Wang, Ming Tan, and Wei Zhu. Learned adapters are better than manually designed adapters. In *Findings of the Association for Computational Linguistics: ACL 2023*, pages 7420–7437, 2023.
- [Zhang et al., 2024] Jingfan Zhang, Yi Zhao, Dan Chen, Xing Tian, Huanran Zheng, and Wei Zhu. Milora: Efficient mixture of low-rank adaptation for large language models fine-tuning. In *Findings of the Association for Computational Linguistics: EMNLP 2024*, pages 17071– 17084, 2024.
- [Zhu *et al.*, 2024] Wei Zhu, Aaron Xuxiang Tian, Congrui Yin, Yuan Ni, Xiaoling Wang, and Guotong Xie. Iapt: Instruction-aware prompt tuning for large language models. *arXiv preprint arXiv:2405.18203*, 2024.
- [Zhuang et al., 2023] Yuchen Zhuang, Yue Yu, Kuan Wang, Haotian Sun, and Chao Zhang. Toolqa: A dataset for Ilm question answering with external tools. *Advances in Neural Information Processing Systems*, 36:50117–50143, 2023.

Appendix

A Related Works

Parameter-Efficient Fine-tuning: To enhance the performance of LLMs for downstream tasks, fine-tuning is an unavoidable step. However, direct full-parameter fine-tuning is time-consuming and memory-intensive, posing challenges for practical applications. Consequently, researchers are motivated to explore parameter-efficient fine-tuning (PEFT) techniques aimed at reducing the time and memory costs during fine-tuning. The core idea of Parameter-Efficient Fine-Tuning (PEFT) is to fine-tune only a small subset of model parameters while keeping the majority of pre-trained parameters unchanged. Representative methods include Adapters, Prefix-tuning, and Prompt-tuning. Adapters [Zhang et al., 2023b; He et al., 2021; Hu et al., 2022], one of the earliest approaches, improve the adaptability of large models by optimizing their architecture through automatic search. Bit-Fit [Zaken et al., 2021] and (IA)³ [Liu et al., 2022] link learnable vectors to the hidden states of various modules within the Transformer layers using either multiplication or addition, thereby facilitating efficient fine-tuning. Prefix-tuning [Li and Liang, 2021] adds embeddings to the hidden states of the Transformer model, while Prompt-tuning [Liu et al., 2021; Zhu et al., 2024] only adds embeddings to the input layer. LoRA [Hu et al., 2021], which utilizes low-rank matrix decomposition of linear layer weights, has become one of the popular PEFT methods, with many works dedicated to improving LoRA. AdaLoRA [Zhang et al., 2023a] investigates the parameter allocation of LoRA modules. DoRA [Liu et al., 2024] decomposes pre-trained weights into magnitude and direction components to reduce the number of trainable parameters. lora+ [Hayou et al., 2024] sets different but fixed learning rates for the adapter matrices A and B in LoRA to correct the suboptimalities of LoRA. rsLoRA [Kalajdzievski, 2023] modifies LoRA by using appropriate scaling factors to achieve a computation/performance trade-off during finetuning. Vera [Kopiczko et al., 2023] randomly frozes initialized LoRA matrices and only finetunes a set of scaling vectors.

MoE variants: MoE variants utilize a combination of parallel LoRA modules, referred to as "experts," and a gating mechanism that selects which experts to activate based on the input data. This architecture achieves a better trade-off between performance and training cost, making it a popular choice for efficiently fine-tuning large language models. Mixlora [Li et al., 2024] and Moelora [Liu et al., 2023b] integrate Low-Rank Adaptation (LoRA) with MoE for multitask learning, constructing a resource-efficient sparse model. Llava-mole [Chen et al., 2024] adopts a sparse combination of LoRA experts to address data conflicts when handling instruction data from different domains. SCMoE leverages contrastive learning within an MoE framework to enhance parameter efficiency during fine-tuning processes for LLMs. HydraLoRA [Tian et al., 2024] introduces an asymmetric structure to the LoRA framework without requiring domain expertise, improving both training and inference performance and efficiency. MiLoRA [Zhang et al., 2024] employs a prompt-aware routing mechanism, allowing it to reuse these results for subsequent tokens, thereby reducing latency. Teamlora [Lin *et al.*, 2024] emphasizes collaboration and competition among experts, further enhancing the effectiveness of low-rank adaptation. Some works apply MoE architectures to the inference stage of large models to achieve better generalization. LoraHub [Huang *et al.*, 2023] and LL-MAdapters [Hu *et al.*, 2023] adopt the MoE structure by training multiple adapters and strategically selecting adapter combinations based on the domain during inference, thereby improving the model's performance in multi-task environments.

B Datasets

The detailed information about the datasets used in the experiments are presented in Table 6. All datasets are download from Hugging Face.

C Experimental settings

Computing infrastures We run all our experiments on NVIDIA A6000 (48GB) GPUs and setup with Python 3.10 and Ubuntu 20.04 on x86-64 CPUs.

Pretrained backbones The main experiments use the most recent open-sourced LLMs, LLaMA-2 7B as the pretrained backbone model. In the ablation studies, we will also use the recently released LLaMA-2 8B and LLaMA-2 13B. Prediction heads When fine-tuning LlaMA-2 7B, we only consider the supervised fine-tuning setting.

Hyper-parameters for OMoE In our experiments, unless otherwise specified, we set hyperparameter as illustrated in Table 7. Under the above setting, OMoE will introduce 0.73% tunable parameters to the LLaMA-2 7B backbone.

Hyper-parameters for LoRA/DoRA and MixLo-RA/MixDoRA In our experiments, we set hyperparameter for LoRA/DoRA and MixLoRA/MixDoRA as illustrated in Table 8, consistent with the settings in [Li *et al.*, 2024].

Hyper-parameters for other baselines In our experiments, we set hyperparameter for other baselines as follows, consistent with the settings in [Zhang *et al.*, 2024]:

- P-tuning V2: The number of prompt tokens at each layer is set to 16, and the soft prompts are initialized with dimension 640, and then is projected to dimension 4096.
- IAPT: The prompt length is 4, and the bottleneck dimension for the prompt generator is 320.
- Parallel-Adapter and Learned-Adapter: The bottleneck dimension is set to 160. Adapters are connected to both the self-attention and FFN sub-layer.
- SSP: Simply adjust the sparsity for SSP to reduce parameters.
- BitFit: The bias vectors are initialized with dimension 64, and then a learnable projection layer projects it to the same dimension with the LLama-2 backbone.
- IA³: The activation adjusting vectors are added the Query, Key, and Up activations. The adjusting vectors are initialized with dimension 128, and then a learnable

Datasets	#train	#test	Туре	Metrics
BoolQ	9,427	3,270	Text Classification	acc
OBQA	4,957	500	Question Answering	acc
ARC-e	2,251	2,376	Question Answering	acc
ARC-c	1,119	1,172	Question Answering	acc
PIQA	16,100	1,840	Question Answering	acc
SIQA	33,410	1,954	Question Answering	acc
HellaSwag	39,905	10,042	Sentence Completion	acc
WinoGrande	9,248	1,267	Fill in the Blank	acc

Table 6: The dataset statistics.

Table 7: Hyperparameter configurations of OMoE for fine-tuning LLaMA2-7B/13B, and LLaMA3-8B on datasets.

Hyperparameters	OMoE-LoRA/DoRA
Cutoff Length	512
Learning Rate	2e-4
Optimizer	AdamW
Batch size	16
Accumulation Steps	8
Dropout	0.05
# Epochs	2
Where	Q, K, V, O, Up, Down, Gate
LoRA Rank r	16
LoRA Alpha α	32
# Experts	2
Routing strategy	Soft Routing

projection layer projects it to the same dimension with the Llama-2 backbone.

- AdaLoRA: The initial rank at each module is set to 64, and half of the rank budget is pruned during fine-tuning.
- MOELoRA: The rank size r at each LoRA module is set to 32.

D Additional Results on other baselines

In the main paper, we compared OMoE with three widely recognized and well-performing baselines: LoRA, DoRA, and MixLoRA, across the LLama 7B, 8B, and 13B models. Here, in addition to the three baselines presented in Table 1, we provide results from experiments involving 11 additional strong baselines on the Llama 7B backbone in Table 9. The results indicate that OMoE demonstrates significant improvements in both parameter efficiency and performance compared to the baselines.

E The robustness of OMoE under varying ranks and different numbers of tunable parameters

We vary the budget of tunable parameters for OMoE by modifying the values of rank r = 2, 4, 8, 16, 32. We also vary the MOELoRA method's tunable parameter numbers. Futhermore, we can verify the robustness of OMoE under

Table 8: Hyperparameter configurations of LoRA/DoRA and MixLoRA/MixDoRA.

Hyperparameters	LoRA/DoRA	MixLoRA/MixDoRA
Cutoff Length		512
Learning Rate		2e-4
Optimizer		AdamW
Batch size		16
Accumulation Steps		8
Dropout		0.05
# Epochs		2
Where	Q, K, V, 0	O, Up, Down, Gate
LoRA Rank r	80	16
LoRA Alpha α	160	32
# Experts	-	8
Top-K	-	2

varing ranks, which is illustrated in Table 10. To achieve a better trade-off between performance and training costs, we set the hyperparameter r to 16.

F Additional visualization of representations using different methods

We visualize representations of two activated experts using soft routing, Top-2 routing and our OMoE model, while Top-2 routing utilizes a total of 8 experts. As illustrated in Fig. 6, Fig. 7 and Fig. 8, The representations are obtained from layer 16, 24, 32 of LLaMA-2 7B by projecting the vectors into 2D space via t-SNE for qualitative analysis.

G Additional visualization of representations using different number of experts in OMoE

As illustrated in Fig. 9, Fig. 10 and Fig. 11, the representations under different numbers of experts in OMoE are visualized using a uniform t-SNE transformation for 2D representation reduction. The representations are obtained from layer 8, 24, 32 of LLaMA-2 7B.

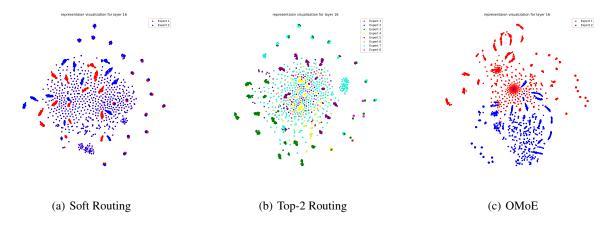


Figure 6: The representations of two activated experts using soft routing, Top-2 routing and OMoE. The representations are obtained from layer 16 of LLaMA-2 7B.




Figure 7: The representations of two activated experts using soft routing, Top-2 routing and OMoE. The representations are obtained from layer 24 of LLaMA-2 7B.




Figure 8: The representations of two activated experts using soft routing, Top-2 routing and OMoE. The representations are obtained from layer 24 of LLaMA-2 7B.

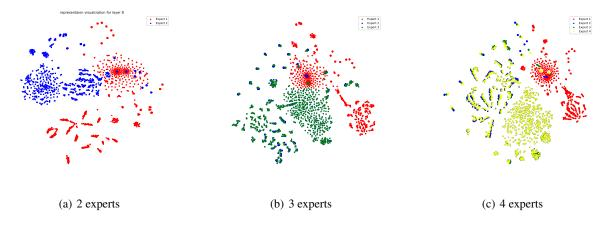


Figure 9: The representations under different numbers of experts in OMoE are visualized using a uniform t-SNE transformation for 2D representation reduction. The representations are obtained from layer 8 of LLaMA-2 7B.

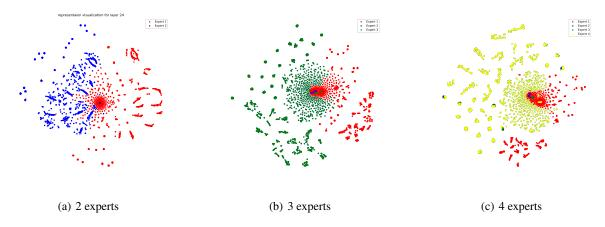


Figure 10: The representations under different numbers of experts in OMoE are visualized using a uniform t-SNE transformation for 2D representation reduction. The representations are obtained from layer 24 of LLaMA-2 7B.




Figure 11: The representations under different numbers of experts in OMoE are visualized using a uniform t-SNE transformation for 2D representation reduction. The representations are obtained from layer 32 of LLaMA-2 7B.

Method	Params	ARC-e	ARC-c	BoolQ	OBQA	PIQA			
Baselines									
Parallel-Adapter	0.96%	67.1	54.2	65.2	76.3	69.8			
Learned-Adapter	0.94%	69.3	54.4	64.9	78.4	75.6			
P-tuning v^2	0.97%	63.5	51.3	61.2	76.1	66.2			
IAPT	0.96%	66.3	54.7	67.8	79.2	77.3			
BitFit	1.00%	65.9	54.1	66.4	77.2	76.6			
$(IA)^3$	0.90%	68.1	54.6	67.2	78.1	75.4			
SSP	0.93%	71.6	57.6	69.6	79.5	79.7			
AdaLoRA	0.92%	73.8	57.9	69.2	80.4	82.1			
MOELoRA	1.00%	76.8	60.2	72.0	81.1	82.7			
MiLoRA	0.93%	77.8	61.2	72.8	81.7	83.3			
MiDoRA	0.93%	77.5	61.3	72.9	81.3	83.1			
Our proposed methods									
OMoE-LoRA (ours)	0.73%	79.3	56.6	73.5	80.6	84.5			
OMoE-DoRA (ours)	0.73%	80.1	55.3	73.1	80.0	83.3			

Table 9: The Overall comparison of different PEFT methods for single-task learning. Most of the results are extracted from the original papers or reproduced by running the provided source code. The backbone model is LlaMA-2 7B.

Table 10: Accuracy comparison of OMoE-LoRA with vary	ying ranks for LLaMA2-7B on various benchmarks.
--	---

Method	Rank r	Params (M)	ARC-e	ARC-c	BoolQ	PIQA	Average
	2	8.2	73.4	50.5	72.8	82.4	69.8
	4	16.1	75.3	51.6	73.7	83.7	71.1
OMoE-LoRA	8	31.9	77.2	52.1	73.1	83.8	71.6
	16	63.4	79.3	56.6	73.5	84.5	73.5
	32	126.6	79.7	57.7	72.5	82.8	73.2