A TIME- AND SPACE-EFFICIENT HEURISTIC APPROACH FOR LATE TRAIN-CREW RESCHEDULING

A PREPRINT

Liyun Yu, Carl Henrik Häll, Anders Peterson, Christiane Schmidt

Department of Science and Technology Linköping University Norrköping, Sweden liyun.yu@liu.se

January 15, 2025

ABSTRACT

In this paper, we reschedule the duties of train drivers one day before the operation. Due to absent drivers (e.g., because of sick leave), some trains have no driver. Thus, duties need to be rescheduled for the day of operation. We start with a feasible crew schedule for each of the remaining operating drivers, a set of unassigned tasks originally assigned to the absent drivers, and a group of standby drivers with fixed start time, end time, start depot, and end depot. Our aim is to generate a crew schedule with as few canceled or changed tasks as possible. We present a tabu-search-based approach for crew rescheduling. We also adapt a column-generation approach with the same objective function and equivalent restrictions as the benchmark for comparing the results, computational time, and space usage. Our tabu-search-based approach needs both less computation time and space than the column-generation approach to compute an acceptable result. We further test the performance of our approach under different settings. The data used in the experiments originated from a regional passenger-train system around Stockholm, Sweden and was provided by Mälartåg.

Keywords Railway crew rescheduling · Tabu search · Column generation

1 Introduction

Over decades, railway disruption has been an important topic, and canceling trains is one of the common, but not most preferred, measures. However, passengers still face possible severe delays and cancellations of trains during travel. The causes could be late changes in the railway schedule including timetable, rolling stock, and crew schedules. Changes and complete cancellations on short notice are negative, not only for the involved services, but also for the reliability of rail transport. It is also important to recover to original schedule as fast as possible after major interruptions. Railway undertakings (RUs) want to cancel as few trains as possible during rescheduling as there are significant costs associated with cancellations. The cancellation cost includes both financial loss and employees' working time loss, who need to spend extra time and energy to move the canceled train back to a specific depot. Furthermore, several rail undertakings are competing in Europe. They need to gain passengers' trust by providing a more reliable service than their competitors, for example, fewer cancellations of trains. Crew members are a resource, which, in case of lacking crew members, must be reallocated. In this paper, we explore short-term crew rescheduling and try to cancel as few trains as possible.

We consider the case where several train drivers take leave for the next day and the rail undertaking needs to generate a new schedule accordingly for the remaining on-duty drivers and some standby drivers starting from various depots. Cancellations of trains are still considered, but not preferred. We aim to cancel as few trains as possible. To do so, we need to re-assign the unassigned tasks of the absent drivers to other available drivers. We do this by introducing a tabu-search-based heuristic approach and compare it to an adapted column-generation approach [Breugem et al., 2022].

In our case, we have a set of drivers who have a feasible schedule in the original timetable, a set of unassigned tasks, and a set of standby drivers without any assigned tasks. Initially, we have feasible shift schedules for all on-duty drivers, including standby drivers and drivers with assigned tasks. We assume that there is a certain number of drivers who take leave at short notice. Thus, we need to re-assign the tasks that were assigned to the absent drivers to the remaining on-duty drivers—these tasks constitute our set of unassigned tasks.

Our goal is to develop a method suitable for handling this practical rescheduling problem. We propose a tabu-searchbased approach. To evaluate the computational time and space used by our approach, we adapt a column-generation approach by Breugem et al. [2022], such that both handle the same constraints on the resulting schedules. We compare the computational time and space between our tabu-search-based approach and a column-generation with the ILP model. We include deadheading tasks, that is, a driver using a train of the same rail undertaking to move between stations, where the train is driven by another driver. We limit ourselves to generating a one-day crew schedule and only consider deadheading by the trains of the considered rail undertaking, that is, no trains of other RUs can be used for deadheading.

This paper is organized as follows. We present the related work in Section 2. In Section 3 and 4, we present our tabu-search-based approach and the adapted column-generation approach, respectively. Then, we run experiments and analyse the results in Section 5 and conclude the paper in Section 6.

2 Related Work

Railway scheduling mainly involves the steps of train timetabling, rolling stock scheduling, and crew planning, for a general introduction to the field, see, e.g., Cacchiani et al. [2014] and Heil et al. [2020]. Crew planning includes two steps: crew scheduling and crew rostering. In crew scheduling, duties consisting of several tasks are formed and in crew rostering, duties are combined for weekly schedules that are assigned to different crew members [Jütte et al., 2011]. Abbink et al. [2018] mentioned that a duty usually covers a short time, for example, one day. A task contains several elements, including the start time, start depot, end time, and end depot.

Crew rescheduling includes both short-term (one-day schedule: a complete working shift, including breaks) and long-term (schedules of more than a day) rescheduling. The common rescheduling process in railway starts with rescheduling the timetable followed by rolling stock rescheduling, and then ends with crew rescheduling. To the best of our knowledge, most of the researchers consider crew rescheduling as long-term rescheduling [Heil et al., 2020, Huisman, 2007], or as short-term rescheduling when the crew schedules are affected by changes in railway timetables [Potthoff et al., 2010, Verhaegh et al., 2017, Abbink et al., 2018, Yuan et al., 2022]. Cacchiani et al. [2014] mentioned that although set-cover formulations are commonly used for both crew scheduling and rescheduling, they are not suitable for real-time rescheduling due to the long computational times.

We discuss the limitations considered among mathematical models and heuristic approaches in Subsection 2.1 and present the approaches used in both railway crew scheduling and rescheduling in Subsection 2.2. In Subsection 2.3, we emphasize our research goal and contributions in this paper.

2.1 Common Restrictions

There are several common types of constraints for the schedules. The basic ones include the geographical and chronological connection between consecutive tasks and the location restrictions imposed by the start and end depots of all drivers. Other time-related constraints can be classified in two main categories. In the first category, limits on the working time, including both the total working time and uninterrupted working time, are imposed. The total working time restricts the total working time for each driver including work, deadheading, transit and break time [Boschetti et al., 2004, Kokubo and Fukuyama, 2017a]. There is an alternative option for total working hours, which is to limit the total number of trips [Froger et al., 2015]. The working time gives an upper time limit on consecutive work without a break. Chen and Shen [2013] assigned a break between two consecutive tasks and limited the maximum length of each duty. Veelenturf et al. [2016] limited the length of the working time before and after a break separately. Fuentes et al. [2019] directly limited the maximum continuous driving time without any break. In the second category of time-related constraints, limits on the breaks, including the number, the duration, and the starting-time range of breaks, are imposed. The number and duration of breaks for each duty should be limited. Verhaegh et al. [2017] explored different break durations and their effects. Kokubo and Fukuyama [2017a] restricted the break duration to be within a given range. In particular, they limited the time interval in which lunch breaks may start, as did Zhou et al. [2016].

2.2 Approaches

Due to the large size of our instances, we aim to explore the possibilities of heuristic approaches instead of exact methods. Approaches based on column generation are the most common option in crew rescheduling. Huisman [2007] introduced a large-scale set covering problem for crew rescheduling and solved it with a column-generation approach. Potthoff et al. [2010] introduced another column-generation approach that can dynamically select a set of promising duties based on the approach by Huisman [2007]. Breugem et al. [2022] introduced another column-generation approach for integrating crew rescheduling problems of generating both the duties and rosters. However, Heil et al. [2020] pointed out that the computational time of column generation can be very long due to problem size and slow convergence.

Among meta-heuristics approaches, Heil et al. [2020] mentioned that genetic algorithms cannot maintain the feasibility of schedules in all iterations. Since our problem contains several remaining individual drivers with feasible schedules, we use tabu search.

There are some studies of using tabu search in crew scheduling used tabu search for their set partitioning formulation for crew scheduling. They introduced three move operators including exchanging one task in each duty, exchanging a sequence of tasks in each duty, and moving one task to another duty. Guillermo and José [2009] combined tabu search and Integer Programming to increase the diversification level and decrease the possibility of local optimal solutions. Kokubo and Fukuyama [2017b] introduced a tabu-search-based approach with three types of schedule movements for generating neighborhood schedules. To make the tabu search more powerful when scheduling, they added three more categories in Kokubo and Fukuyama [2017a]. Subsequently, they changed their approach to parallel tabu search in Kokubo and Fukuyama [2018].

There is also some research on small-scale crew rescheduling solved by other approaches involving generating possible neighboring schedules. Yuan et al. [2022] considered directly inserting the unassigned task or swapping it with assigned tasks. Verhaegh et al. [2017] introduced an iterative-deepening depth-first search for rescheduling. They considered the operation of either inserting one selected task or swapping the selected task and conflicted assigned tasks by considering deadheading at most two consecutive tasks. However, in most studies, crew rescheduling becomes necessary because of changes in the timetable. Hence, a large number of drivers with feasible schedules normally do not occur in these studies, especially in large-scale rescheduling problems.

2.3 Research Goal and Contributions

The main difference between our work and previous studies on crew rescheduling is that we start with feasible drivertask assignments for a subset of drivers/tasks that only drivers' schedules (but not the timetable) are impacted. We have a group of drivers who have a feasible schedule in the original timetable and a set of unassigned tasks, whereas other studies on rescheduling typically are motivated by external causes making the original timetable not applicable. The original crew schedule for most of the drivers then has become infeasible.

Our main contributions can be classified into two parts. The first one is that we introduce a tabu-search-based approach with several types of operations to generate neighborhood solutions. The second one is that we adapt an existing column-generating approach with equivalent restrictions and objective function as the benchmark for comparison.

3 Tabu-Search-Based Approach

In Algorithm 1, we show the overall structure of our tabu-search-based approach.

The approach starts with the initial schedule, s_0 , including the remaining drivers with feasible schedules, a set of unassigned tasks that were assigned to the absent drivers originally, and the set of standby drivers with the start and end working time and depot location. We define the set of unassigned tasks assigned to the absent drivers in the original schedule as the pool of unassigned tasks. We randomly select one unassigned task. Then we follow the structure of tabu search. To determine the best schedule among neighbouring solutions, we find the one with the minimum objective value. For the tabu tenure, we track the iteration number of each schedule in the tabu list. If the iteration number of any stored schedule exceeds the maximum limit, then we release it from the tabu list. We use three termination criteria. The first one is the limitation of the maximum number of iterations. The second criterion is an empty set of unassigned tasks left have already failed a certain number of times, then the algorithm terminates. We detail the process of generating neighbouring solutions in Subsection 3.2.

Algorithm 1	Tabu-Search-based	approach

Require: A feasible schedule for all remaining available drivers s_0 & a set of unassigned tasks **Ensure:** Historical best solution s^* 1: Current solution $s \leftarrow$ initial solution s_0

- 2: Historical best solution $s^* \Leftarrow$ initial solution s_0
- 3: for $i \leftarrow MaxIterNum$ do
- 4: Select an unassigned task g
- 5: Search for neighbourhood solutions N(s,g) of the unassigned task g with process in Figure 5
- 6: Find the best neighbourhood solution s' in N(s, g)
- 7: **if** $Obj(s') \le Obj(s^*)$ **then**
- 8: Historical best solution $s^* \leftarrow$ best neighbourhood solution s'
- 9: current solution $s \leftarrow$ historical best solution s^*
- 10: Update *Tabu List T* based on *Tabu Tenure*
- 11: else if any *Termination Criteria* satisfied then
- 12: break
- 13: **else**
- 14: continue
- 15: **end if**
- 16: end for

17: **return** Historical best solution s^*

3.1 Objective Function

The objective function (1) is a linear combination of the number of unassigned tasks, the number of drivers who work overtime for different durations, the number of operating drivers working overtime, the number of standby drivers working overtime, and the average taxi duration. The coefficients α , β^4 , β^3 , β^2 , β^1 , γ^2 , γ^1 , and λ are given weight parameters. We describe the variables in the objective function in Table 1.

$$Obj(s) = \alpha \cdot \sum_{g \in G} m_g + \beta^4 \cdot n^{>3} + \beta^3 \cdot n^{2-3} + \beta^2 \cdot n^{1-2} + \beta^1 \cdot n^{<1} + \gamma^2 \cdot t^0 + \gamma^1 \cdot t^8 + \lambda \cdot n^c$$

(1)

Table 1:	Symbol	description
----------	--------	-------------

Symbol	Description
$\frac{\sum_{g \in G} m_g}{n^{>3}}$	Number of unassigned tasks
	Number of drivers working overtime more than 3 hours
n^{2-3}	Number of drivers working overtime between 2 hours and 3 hours
n^{1-2}	Number of drivers working overtime between 1 hour and 2 hours
$n^{<1}$	Number of drivers working overtime less than 1 hour
t^{0}	Total time that operating drivers work overtime
$t^{\mathbf{s}}$	Total time that standby drivers work overtime
n ^c	Number of drivers with a changed schedule

With $\sum_{g \in G} m_g$, we denote the total number of unassigned tasks, where G is the set of all tasks. We also consider values related to working overtime, including the total number of drivers working overtime of different durations (for more than 3 hours, 2-3 hours, 1-2 hours, and less than 1 hour as $n^{>3}$, n^{2-3} , n^{1-2} , $n^{<1}$ respectively), the total overwork time of operating drivers t° , and the total overwork time of standby drivers t° . At last, we use n° to represent the number of drivers with a changed schedule.

3.2 Generate Neighboring Solutions

Figure 1 displays the process flow of generating neighbouring solutions and determining the best solution among all possible options. At the beginning, we start with the given selected task and the current best schedule s'. While exploring, we aim to maintain the feasibility of the neighbourhood solution s^{temp} through feasibility checks. Parameter m^{diff} refers to the maximum allowed difference between the number of tasks unassigned from driver d and the number

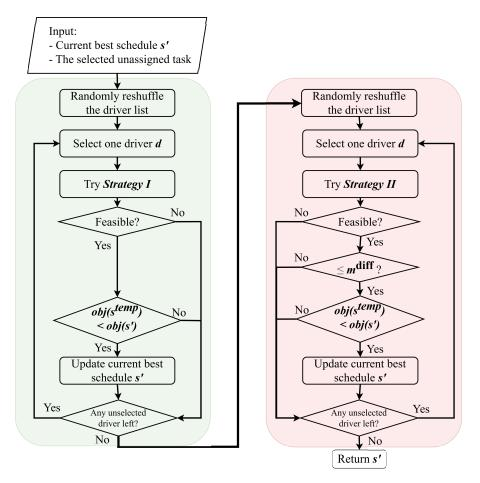


Figure 1: Generate neighbouring solutions

of tasks assigned to driver d. With this parameter, we restrict the level of freedom for the approach while searching neighbourhood solutions. To determine whether the found neighbourhood solution is better than the initial one, we compare their objective function values. The objective function is the same objective function as for the mathematical model solved in the adapted column-generation approach, see Function (2). This is a reformulation of the objective function in our tabu-search-based approach, given in Function (1).

$$\sum_{d \in D} \sum_{\delta \in \Delta_d} c_{\delta,d} x_{\delta,d}$$

$$(2)$$

$$Unassigned Tasks$$

$$Assign$$

$$The schedule of$$

$$Unassigned Tasks$$

$$Assign$$

$$Unassigned Tasks$$

$$The schedule of$$

(a) Strategy I

one available driver

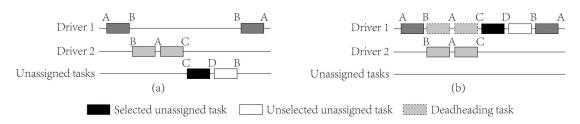
(b) Strategy II

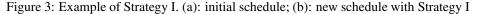
one available driver

Figure 2: Strategies of finding neighbouring solutions. (a): only assign unassigned tasks to one available driver; (b): assign the unassigned tasks while unassigning some assigned tasks

While generating the neighbouring solutions, we include two strategies, which are shown in Figure 2. For Strategy I, we only consider assigning tasks to the drivers without unassigning any tasks, see Figure 2(a). For Strategy II, we try to assign tasks to the drivers and delete some tasks from this driver's schedule, see Figure 2(b). In both strategies, we allow adding some extra tasks both before and after the selected unassigned task to maintain the consistency of depot location. We use four different types of allowed extra tasks in our strategies:

- None
- Deadheading with only 1 task
- Deadheading with several continuous tasks
- Another unassigned task





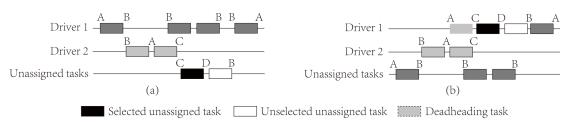


Figure 4: Example of Strategy II. (a): initial schedule; (b): new schedule with Strategy II

In Figure 3 and 4, we present examples of Strategy I and Strategy II, respectively. Figure 3(a) shows the initial schedule of Driver 1, Driver 2, and the pool of unassigned tasks. The goal is to assign the selected unassigned task (the black block indicating a task with the length of the block's width that runs from Depot C to Depot D) to Driver 1. Because Driver 1 does not have a task ending at Depot C or a task starting at Depot D, we consider deadheading two consecutive tasks from the schedule of Driver 2 in front of the selected unassigned task and assigning another unassigned task in the back of the selected unassigned task. The resulting schedule is shown in Figure 3(b). In Figure 4(a), we still try to assign the same selected unassigned task to Driver 1, however, Driver 1 has a different schedule than in Figure 3. Since there are temporal conflicts between the selected task and the initial schedule of Driver 1, we test unassigning three tasks from the schedule of Driver 1, see Figure 4(b).

Both Strategy I and II maintain the feasibility of the neighbourhood solution w.r.t. depot consistency and time. Overall, we consider the following restrictions, which are based on what Mälartåg uses today.

- Time and geographical consistency: Avoid temporal conflicts between any two consecutive tasks of one driver's duty.
- Depot consistency: Each driver should start and end their duty at the driver's home depot unless this driver was relocated in the original schedule.
- Drivers' license: The license restriction applies to both geographical area and vehicle type.
- Break: Every driver who works over 5 hours in total must have at least one break. Each break should last at least 1 hour.
- Rest time: The rest time duration between two consecutive duties of one driver should be more than 11 hours. Since we only replan a one-day schedule, we convert it to the earliest start time and latest end time restriction for each driver.
- Total working time: we allow the drivers to overwork within certain hours apart from the original total working time and the restricted maximum total working time.

4 Column Generation

In this section, we display the adapted formulation of the master problem and pricing problem. The column-generation approach is a benchmark to which we compare our tabu-search-based approach. In Subsection 4.1, we display the adapted master and pricing problem and describe its difference from the original ILP model by Breugem et al. [2022]. Then, we reveal the process of generating all possible duties, which are parameters for our adapted column-generation approach in Subsection 4.2.

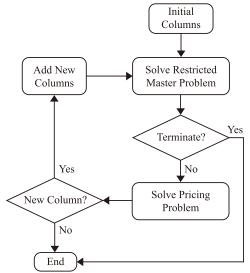


Figure 5: The process of the adapted column-generation approach

Figure 5 shows the process of the column-generation approach. We start by solving the restricted master problem with the given initial columns, and then search for new columns by solving the pricing problem. We terminate the algorithm when there are no new columns or another stopping criterion is reached, e.g., on the maximum allowed runtime.

4.1 Column Generation

Here, we present the model for the master problem and pricing problem that we adapted from Breugem et al. [2022] for short-term crew rescheduling. We adapt the ILP formulation of the column-generation approach and then simplify the master problem and pricing model. Breugem et al. [2022] reschedule the tasks on both duty and roster levels. We only consider rescheduling tasks for a one-day schedule, so only duty-level rescheduling is needed. Therefore, we simplify the master problem by removing the variables and constraints related to rostering. We also change the pricing problem accordingly. Table 2 defines the sets in the model. We also display the parameters and variables separately in Table 3 and 4, respectively.

Table 2: Sets

Sets	Description
G	Set of all tasks
$D^{\mathbf{a}}$	Set of all available drivers in the new schedule, including operating and standby drivers
$D^{\mathbf{c}}$	Set with only one shadow driver who is assigned to the unconsidered duties
D	Set of all drivers, where $D = D^{\mathbf{a}} \cup D^{\mathbf{c}}$
Δ_d	Set of possible duties for driver d , where $d \in D$, and we generate this parameter by Algorithm 2.

Table 3: Parameters

Parameters	Description
$c_{\delta,d}$	The cost of duty δ for driver d
$a_{g,\delta}$	Binary parameter, which equals 1 if task g is included in duty δ

Table 4:	Variables
----------	-----------

Variables	Description
$x_{\delta,d}$	Binary variable, which equals 1 if delta δ is assigned to driver d, where $\delta \in \Delta_d, d \in D$

We present the restricted master problem. We aim to minimize the objective function (2), which is a convex combination of the total cost of selected duties. Constraint (3) ensures that each task g should be covered. Constraint (4) ensures that each driver d should be assigned with one and only one duty. Constraint (5) indicates that variable $x_{\delta,d}$ is binary.

$$\sum_{d \in D} \sum_{\delta \in \Delta_d} a_{g,\delta} x_{\delta,d} \ge 1 \qquad \qquad \forall g \in G \ (3)$$

$$\sum_{\delta \in \Delta_d} x_{\delta,d} = 1 \qquad \qquad \forall d \in D^{\mathbf{a}}$$
 (4)

 $x_{\delta,d} \in \{0,1\} \qquad \qquad \forall \delta \in \Delta_d, \quad d \in D^{\mathbf{a}}$ (5)

We consider our reduced cost $RC_{\delta,d}$ given by Equation (6), where λ_g is the dual variable of Constraint (3) and μ_d is the dual variable of Constraint (4).

$$RC_{\delta,d} = c_{\delta,d} - \sum_{g \in G} \lambda_g \ a_{g,\delta} - \mu_d \tag{6}$$

In the pricing problem, We aim to search for the columns with the lowest reduced cost based on the result from the restricted master problem. Our pricing formula is given as:

$$\max_{\delta \in \Delta_d, \ d \in D} \left(\sum_{g \in G} \lambda_g a_{g,\delta} + \mu_d - c_{\delta,d} \right) \tag{7}$$

4.2 Generating Possible Duties

For the tabu-search approach, we only use tasks, which are part of the input. The column-generation formulation by Breugem et al. [2022] uses duties. A duty consists of a set of operating tasks and a driver can only be assigned one duty in one day. In this subsection, we display our process of generating all the possible duties. We go through all the permutations among given tasks and remove the infeasible ones in Algorithm 2.

Algorithm 2 Recursive function to generate all possible duties

Require: A set of all tasks G, Maximum number of tasks in one duty M**Ensure:** A set of all possible duties Δ 1: **procedure** PERMUTATIONREC(δ^{current}) if $|\delta^{\text{current}}| > 0$ and δ^{current} passed feasibility check then 2: $\Delta \Leftarrow \Delta \cup \{\delta^{\mathsf{current}}\}$ 3: else if $|\delta^{\text{current}}| = 0$ then 4: 5: Pass 6: else 7: return 8: end if if $|\delta^{\text{current}}| = M$ then 9: 10: return end if 11: for $q \in G \setminus \delta^{\text{current}}$ do 12: $\delta^{\text{temp}} \leftarrow \delta^{\text{current}}$ 13: Append g to δ^{temp} 14: PERMUTATIONREC(δ^{temp}) 15: end for 16: 17: end procedure 18: $\Delta \Leftarrow \emptyset$ 19: $\delta^{\text{current}} \leftarrow \emptyset$ 20: PERMUTATIONRec(G)21: return Δ

For the feasibility check, we follow the same feasibility restrictions as in our tabu-search-based approach in Section 3.2. We set the maximum number of tasks in one duty as a restriction to reduce unnecessary computational time and space.

5 Numerical Experiments

The instances we run in numerical experiments are from Mälartåg in Sweden. In Figure 6, the traffic consists of five lines, each with an end-to-end travel time of 1–3 hours. In the original Mälartåg network, there are 45 stations in total. In our experiments, we only include 20 stations and we allow drivers to swap vehicles in all these stations marked in Figure 6. Then, we further display the values of the objective-function parameters in Table 5. These coefficient values are used in both the column-generation approach and also our tabu-search-based approach.

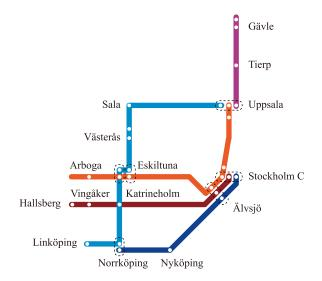


Figure 6: A map of Mälartåg's service network based on their complete network map [Mälartåg, n.d.]

Coefficient	Value
α	0.96
β^4	0.004
$egin{array}{c} eta^4 \ eta^3 \ eta^2 \end{array}$	0.003
β^2	0.002
β^1	0.001
γ^2	0.008
γ^1	0.002
λ	0.01

Table 5: Coefficient values

We run all the experiments on a computer with 12th Gen Intel(R) Core(TM) i5-12400F 2.50 GHz and 16.0GB RAM. We also use Gurobi 11.0 to solve the restricted master problems in the column-generation approach.

In this section, we present experimental results. In Subsection 5.1, we first present the instances and then show the result comparison between column generation and tabu-search-based approach. In Subsection 5.2, we present the schedule created by the tabu-search-based approach for one large instance in detail. Finally, in Subsection 5.3, we analyze the performance of the tabu search.

5.1 Instances and Parameters

In the numerical experiments, we have nine instances from three working days, which are listed in Table 6 corresponding with the number of operating and standby drivers. For example, in the medium-sized instance on April 19th, there are a total of 80 operating drivers and 10 standby drivers. The large-sized instances are the complete one-day schedules for the respective dates.

We display the results of generating all possible duties by Algorithm 2 for the column-generation approach in Table 7. To generate all the possible duties, we go through all the permutations with a maximum of 9 tasks for each duty and eliminate the infeasible permutations and the ones with non-existent start and end depot combinations. For example, the small-sized instance on April 18th contains a total of 212 tasks. There are over 60,000 possible duties for this

Date Size		Number of	Number of	
Date	Size	Operating Drivers	Standby Drivers	
Apr	small	38	4	
Apr	medium	76	11	
18th	large	99	16	
Apr	small	39	4	
Apr 19th	medium	80	10	
	large	99	16	
Apr	small	42	7	
Apr 20th	medium	60	11	
	large	100	16	
Table 6: Instances				

Table 6: Instances

Date	Size	Number of Tasks	Number of Duties	Time (s)	Space (GB)
Apr 18th	small medium large	212 406 546	60,259 1,236,193 3,108,675	17 589 2389	0.9 20.9 28.6
Apr 19th	small medium large	180 360 439	26,641 496,465 1,014,052	7 545 688	0.4 20.4 25.2
Apr 20th	small medium large	212 409 552	98,402 1,183,206 3,094,628	26 533 2654	1.3 22.9 28.6

Table 7: Generated number of possible duties for all instances

instance, which consume 17 seconds and 0.9 gigabytes (GB) to generate, while it takes around 40 minutes and 29 GB to generate all possible duties for the large-sized instance on the same day. The total number of possible duties increases with an increasing number of tasks. On April 19th, the large-sized instance contains 439 tasks, which leads to around 1 million possible duties. The large-sized instance on the 20th involves 552 tasks, which cause over 3 million possible duties. Generating possible duties for large-sized instances requires a lot of memory, varying from 25 to 30 GB.

Output	Instance Date		
Output	18th	19th	20th
Objective Value	25.16	13.9	25.08
# Unassigned Tasks	25	13	25
Assignment Rate	24.2%	50.0%	41.9%
Time (s)	2466	1366	3139
Space (GB)	1.2	0.3	0.5
Objective Value	6.18	11.04	11.53
# Unassigned Tasks	6	11	11
Assignment Rate	81.8%	57.7%	74.4%
Time (s)	38453	42185	48381
Space (GB)	0.4	0.4	0.6
Objective Value	13.65	8.94	9.92
# Unassigned Tasks	14	9	10
Assignment Rate	57.6%	65.4%	76.7%
Time (s)	18	16	21
Space (GB)	0.2	0.2	0.2
	 # Unassigned Tasks Assignment Rate Time (s) Space (GB) Objective Value # Unassigned Tasks Assignment Rate Time (s) Space (GB) Objective Value # Unassigned Tasks Assignment Rate Time (s) Space (GB) 	Output18thObjective Value25.16# Unassigned Tasks25Assignment Rate24.2%Time (s)2466Space (GB)1.2Objective Value6.18# Unassigned Tasks6Assignment Rate81.8%Time (s)38453Space (GB)0.4Objective Value13.65# Unassigned Tasks14Assignment Rate57.6%Time (s)18Space (GB)0.2	Output 18th 19th Objective Value 25.16 13.9 # Unassigned Tasks 25 13 Assignment Rate 24.2% 50.0% Time (s) 2466 1366 Space (GB) 1.2 0.3 Objective Value 6.18 11.04 # Unassigned Tasks 6 11 Assignment Rate 81.8% 57.7% Time (s) 38453 42185 Space (GB) 0.4 0.4 Objective Value 13.65 8.94 # Unassigned Tasks 14 9 Assignment Rate 57.6% 65.4% Time (s) 18 16

 Table 8: Results for small-sized instances

We compare the results between our tabu-search approach and the adapted column-generation approach in both Table 8 and 9. Table 8 displays the results of all small-sized instances, while Table 9 shows the results of all medium-sized instances. We present the objective value, the number of unassigned tasks, assignment rate, the computational time in seconds, and the computational space in gigabytes. The computational time and space for the column generation in

Approach	Output	Instance Date		
Approach		18th	19th	20th
	Objective Value	35.40	15.4	40.86
$CG^{0.5h}$	# Unassigned Tasks	35	15	40
CGeneral	Assignment Rate	31.4%	51.6%	20.0%
	Time (s)	7030	3569	7034
	Space (GB)	0.3	2.9	0.7
-	Objective Value	31.20	6.48	23.52
CG ^{12h}	# Unassigned Tasks	31	6	23
CG	Assignment Rate	39.2%	80.6%	54.0%
	Time (s)	74639	97061	82190
	Space (GB)	0.4	0.4	1.0
-	Objective Value	8.26	7.28	7.16
TS	# Unassigned Tasks	8	7	7
15	Assignment Rate	84.3%	77.4%	86.0%
	Time (s)	36	56	30
	Space (GB)	0.2	0.2	0.2

Table 9: Results for medium-sized instances

these two tables do not include the generation of all possible duties. We run the column generation with time limits. We run the column generation with the time limits: results for a time limit of 30 minutes and 12 hours are denoted by $CG^{0.5h}$ and CG^{12h} , respectively. 'TS' refers to the results of our tabu-search-based approach. We do not include the result comparison of the large-sized instances since they cause out-of-memory problems for the column-generation approach. However, our tabu-search-based approach is able to solve all these instances.

In both Table 8 and 9, we can see that the convergence process for the column-generation approach is quite slow, while our tabu-search-based approach can reach a reasonable result in less than a minute.

5.2 Results of Large Instances Solved by Tabu-Search-Based Approach

In this subsection, we display the results of tabu-search-based approach. In Table 10, we list one test-run result for each large instance, which is presented in Table 6. For each test run, we randomly select 11 absent drivers. The assignment rate varies between 85% and 88% in Table 10, while the computational time takes around 1.5 minutes and the computational space consumes around 0.2 GB.

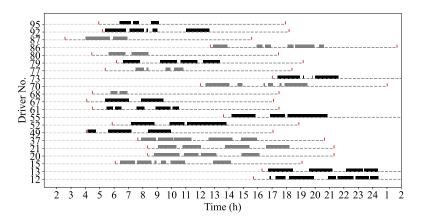


Figure 7: The original schedule of the large instance on April 19th, where grey indicates tasks that belong to drivers with changed duties in the new schedule, and black indicates tasks that belong to absent drivers; the starting and ending time of the drivers' shifts are shown in red.

Here, we further present the details of the result in Table 10 for the large instance on April 19th. The original schedule contains 99 operating drivers and 16 standby drivers in a one-day schedule. In this run, we assume that there are 11

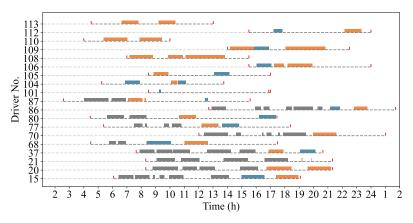


Figure 8: The new schedule of the large instance on April 19th from the tabu-search-based approach, where orange indicates unassigned tasks in the initial schedule, grey indicates tasks that were already assigned to the driver in the original schedule, and blue indicates tasks that were assigned to another driver in the original schedule.

Output	Instance Date		
	18th	19th	20th
Objective Value	7.45	6.51	10.4
# Unassigned Tasks	7	6	10
Assignment Rate	87.5%	86.0%	84.6%
Time (s)	81	57	90
Space (GB)	0.2	0.2	0.2

Table 10: Results of large-sized instances solved by tabu-search-based approach

operating drivers taking leave, and their original duties contain 43 tasks in total. Figure 7 shows part of the original schedule including all the absent drivers and the drivers with changed duties in the new schedule. The duties of standby drivers are not shown in Figure 7. Figure 8 displays all the changed duties, including those of on-duty and standby drivers. Originally, drivers 0 to 98 were assigned tasks; drivers with a number \geq 99 are standby drivers. Among the 10 runs, we have an assignment rate of ~88 percent for the 43 unassigned tasks (of 11 absent drivers). Six tasks remain unassigned in the result.

5.3 Performance Analysis of the Tabu-Search-Based Approach

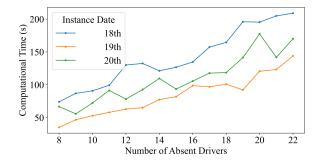


Figure 9: Computational time of the large instances under different number of absent drivers

We evaluate the performance of the tabu-search-based approach on different instances. All the experiments in this subsection are run as variations of the large instances given in Subsection 5.1.

Figure 9 shows the relation between computational time and the number of absent drivers. In our real-world scenario, typically 8 to 11 drivers are absent per day. For each number of absent drivers, we run the heuristic approach 10 times and calculate the average computational time. For each run, we randomly select the absent drivers. We extend the test

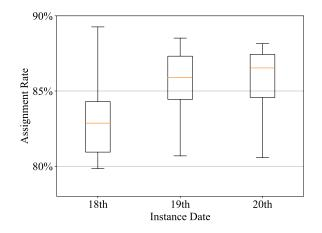


Figure 10: Assignment rate distribution of the large instances

up to 22 absent drivers and the computational time in Figure 9 increases only slowly for all three instances while the number of absent drivers increases—even when it exceeds the typical number of the real-world scenario. Figure 10 displays the assignment rate distribution for different instances. The assignment rate varies between 80% and 90% when the number of absent drivers varies between 8 and 22. The fewer absent drivers there are, the higher assignment rate we can possibly achieve.

6 Conclusions

In this paper, we consider the short-term crew rescheduling problem, where one-day schedules are considered. We formulated a tabu-search-based approach to reschedule train drivers' tasks one day before the operation and adapt a column-generated approach as the benchmark. The tabu-search-based approach and the column generation share the same objective function and restrictions, including operational limits (time conflicts and depot consistency), total working hours, drivers' license limits, rest times, and breaks. Furthermore, we developed different options for exploring neighbourhood solutions by considering deadheading one task, deadheading a group of consecutive tasks, and assigning an additional unassigned task.

We show that our tabu-search-based approach outperforms the column-generation approach in both computational time and space usage for different instances. Furthermore, the assignment rate of the tabu-search-based approach shows that the result can be considered acceptable by comparing it to the result achieved by the column generation. Our results also show that the computational time and space do not increase too much when the number of absent drivers increases.

For future work, we aim to integrate aspects that could increase the assignment rate of our approach: including the option of a taxi for deadheading and exploring more options when finding neighboring solutions. Furthermore, we also consider the possibility of violating the start and end times of duties, which equals violating the rest restriction between two consecutive duties for one driver.

Acknowledgements

We like to thank Olov Lindfeldt, Lars Swahn, Freddy Ahlström, and Viktor Reineck for the discussions and the input data from Mälartåg.

References

Thomas Breugem, BTC Van Rossum, T Dollevoet, and D Huisman. A column generation approach for the integrated crew re-planning problem. *Omega*, 107:102555, 2022.

Valentina Cacchiani, Dennis Huisman, Martin Kidd, Leo Kroon, Paolo Toth, Lucas Veelenturf, and Joris Wagenaar. An overview of recovery models and algorithms for real-time railway rescheduling. *Transportation Research Part B: Methodological*, 63:15–37, 2014.

- Julia Heil, Kirsten Hoffmann, and Udo Buscher. Railway crew scheduling: Models, methods and applications. *European journal of Operational Research*, 283(2):405–425, 2020.
- Silke Jütte, Marc Albers, Ulrich W Thonemann, and Knut Haase. Optimizing railway crew scheduling at db schenker. *Interfaces*, 41(2):109–122, 2011.
- Erwin Abbink, Dennis Huisman, and Leo Kroon. Railway crew management. *Handbook of optimization in the railway industry*, pages 243–264, 2018.
- Dennis Huisman. A column generation approach for the rail crew re-scheduling problem. *European Journal of Operational Research*, 180(1):163–173, 2007.
- Daniel Potthoff, Dennis Huisman, and Guy Desaulniers. Column generation with dynamic duty selection for railway crew rescheduling. *Transportation Science*, 44(4):493–505, 2010.
- Thijs Verhaegh, Dennis Huisman, Pieter-Jan Fioole, and Juan C Vera. A heuristic for real-time crew rescheduling during small disruptions. *Public Transport*, 9:325–342, 2017.
- Jie Yuan, Daniel Jones, and Gemma Nicholson. Flexible real-time railway crew rescheduling using depthfirst search. *Journal of Rail Transport Planning & Management*, 24:100353, 2022. ISSN 2210-9706. doi:https://doi.org/10.1016/j.jrtpm.2022.100353.
- Marco A Boschetti, Aristide Mingozzi, Salvatore Ricciardelli, et al. An exact algorithm for the simplified multiple depot crew scheduling problem. *Annals of Operations Research*, 127(1-4):177–201, 2004.
- Tatsuya Kokubo and Yoshikazu Fukuyama. Generation methods of neighborhood schedules for practical train crew scheduling problems using tabu search. In 2017 IEEE 10th International Workshop on Computational Intelligence and Applications (IWCIA), pages 39–44. IEEE, 2017a.
- Aurélien Froger, Olivier Guyon, and Eric Pinson. A set packing approach for scheduling passenger train drivers: the French experience. In *RailTokyo2015*, 2015.
- Shijun Chen and Yindong Shen. An improved column generation algorithm for crew scheduling problems. *Journal of Information and Computational Science*, 10(1):175–183, 2013.
- Lucas P Veelenturf, Daniel Potthoff, Dennis Huisman, Leo G Kroon, Gábor Maróti, and Albert PM Wagelmans. A quasi-robust optimization approach for crew rescheduling. *Transportation Science*, 50(1):204–215, 2016.
- Manuel Fuentes, Luis Cadarso, and Ángel Marín. A hybrid model for crew scheduling in rail rapid transit networks. *Transportation Research Part B: Methodological*, 125:248–265, 2019.
- Wenliang Zhou, Xia Yang, Lianbo Deng, and Jin Qin. Crew scheduling considering both crew duty time difference and cost on urban rail system. *Promet-Traffic & Transportation*, 28(5):449–460, 2016.
- Cabrera G Guillermo and Miguel Rubio L José. Hybrid algorithm of tabu search and integer programming for the railway crew scheduling problem. In 2009 Asia-Pacific Conference on Computational Intelligence and Industrial Applications (PACIIA), volume 2, pages 413–416. IEEE, 2009.
- Tatsuya Kokubo and Yoshikazu Fukuyama. Train crew scheduling using tabu search. pages 63–66, 09 2017b. doi:10.23919/SICE.2017.8105640.
- Tatsuya Kokubo and Yoshikazu Fukuyama. Practical train crew scheduling problems using parallel tabu search. pages 1673–1678, 09 2018. doi:10.23919/SICE.2018.8492563.
- Mälartåg. How to travel with mälartåg, n.d. https://malartag.se/en/malartag/, Accessed on December 18th, 2024.