Stepwise Reasoning Error Disruption Attack of LLMs

Jingyu Peng^{‡§*}, Maolin Wang^{§*}, Xiangyu Zhao^{§†}, Kai Zhang[‡], Wanyu Wang[§], Pengyue Jia[§], Qidong Liu[§], Ruocheng Guo^b, Qi Liu^{‡†}

[‡] University of Science and Technology of China, [§] City University of Hong Kong,

^b Independent Researcher

jypeng28@mail.ustc.edu.cn morin.wang@my.cityu.edu.hk

Abstract

Large language models (LLMs) have made remarkable strides in complex reasoning tasks, but their safety and robustness in reasoning processes remain unexplored, particularly in third-party platforms that facilitate user interactions via APIs. Existing attacks on LLM reasoning are constrained by specific settings or lack of imperceptibility, limiting their feasibility and generalizability. To address these challenges, we propose the Stepwise rEasoning Error Disruption (SEED) attack, which subtly injects errors into prior reasoning steps to mislead the model into producing incorrect subsequent reasoning and final answers. Unlike previous methods, SEED is compatible with zeroshot and few-shot settings, maintains the natural reasoning flow, and ensures covert execution without modifying the instruction. Extensive experiments on four datasets across four different models demonstrate SEED's effectiveness. revealing the vulnerabilities of LLMs to disruptions in reasoning processes. These findings underscore the need for greater attention to the robustness of LLM reasoning to ensure safety in practical applications. Our code is available at: https://anonymous.4open.science/r/ Reasoning-Attack-4663/

1 Introduction

Large language models (LLMs) have remarkably improved complex tasks by adopting various enhanced reasoning approaches (Besta et al., 2024; Yang et al., 2024; Yao et al., 2024). These approaches have boosted their performance and drawn attention to the trustworthiness of the reasoning processes, including faithfulness (Lanham et al., 2023; Turpin et al., 2024), fairness (Shaikh et al., 2023), and safety (Xu et al., 2024).

In practice, LLMs are increasingly deployed through third-party platforms that mediate user interactions via APIs, where users do not directly access the models. This setup introduces a security risk: malicious providers could manipulate reasoning or outputs—even if model outputs seem normal at first glance, resulting in incorrect reasoning and conclusions. In this work, we investigate this specific risk by focusing on how these platforms might compromise model integrity by input manipulation.

Previous work has exposed significant LLM vulnerabilities in simple tasks such as classification and generation (Wang et al., 2024; Zhao et al., 2023; Xu et al.). However, their susceptibility to attacks during the complex reasoning processes—where the stakes are often higher and the consequences are more severe in some critical areas—remains largely unexplored.

Recent advances in long reasoning methods require LLMs to iteratively build upon prior steps, facilitating reflection (Madaan et al., 2024; Zhao et al., 2024) or tree search (Guan et al., 2025; Zhang et al., 2024) for subsequent reasoning steps. This critical dependence on step-wise reasoning introduces a new type of vulnerability in LLMs, where manipulation of initial reasoning steps can propagate errors, causing cascading failures throughout the reasoning chain.

Exploiting such vulnerability in LLMs introduces two fundamental challenges: feasibility and imperceptibility. Technically, unlike traditional adversarial attack methods, which often leverage internal information of target models such as gradients and logits, state-of-the-art LLMs are now primarily deployed as proprietary APIs (Achiam et al., 2023; Team et al., 2023). Therefore, only promptbased attacks are feasible, where adversaries have to operate through input manipulation. While existing attempts to compromise LLM reasoning (Xu et al., 2024; Xiang et al., 2024) have demonstrated success in specific scenarios, they still face severe limitations in practice. A key challenge in attack design is to create attacks that are imperceptible to users. While obvious manipulations, such as altering final answers or inserting irrelevant steps, are

easily detected by users, modifying the reasoning process while preserving narrative coherence is far more difficult. Existing methods often struggle to balance attack effectiveness with stealth, especially in the context of complex reasoning tasks.

Among the most relevant approaches, Xiang et al. (2024) employs misleading demonstrations to induce errors in LLMs. However, these methods are limited to in-context learning scenarios, requiring demonstrations as input, which limits their generalizability to the zero-shot settings. Furthermore, their strategy introduces an additional step that modifies the final answer, making it quite easy to identify by users. Another related approach, the preemptive answer "attack" (Xu et al., 2024) alters the reasoning paradigm of the model by producing conclusions before deriving reasoning steps. Despite its novelty, this approach often generates easily identifiable outputs, reducing its imperceptibility and effectiveness in practice. These limitations are further evidenced by our experimental results in Section 3.2.

To address these two limitations, we propose the Stepwise rEasoning Error Disruption (SEED) attack. First, SEED addresses the feasibility challenge by leveraging LLMs' reliance on step-by-step reasoning. Instead of depending on demonstrations or backpropagated gradients, SEED strategically introduces subtle errors into the early reasoning steps. This approach achieves high success rates across a wide range of scenarios without the need for task-specific training or examples, proving its effectiveness within the constraints of proprietary API-based LLM deployments in both zero-shot and few-shot settings. Second, SEED overcomes the challenge of imperceptibility by maintaining the original prompt structure while subtly manipulating the reasoning process. The carefully introduced errors seamlessly integrate into the reasoning flow, naturally propagating through the reasoning chain to produce incorrect yet plausible-looking outcomes. This ensures that the disruptions remain covert, avoiding detection while preserving the model's perceived trustworthiness. This novel approach not only addresses the identified limitations but also introduces a fresh perspective on how reasoning vulnerabilities in LLMs can be exploited.

Our contributions can be summarized as follows:

• We define the task of disrupting the step-by-step reasoning process of LLMs and introduce SEED, a versatile and effective attack method that is both

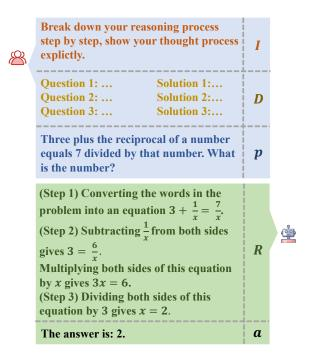


Figure 1: An example demonstrating the definition of a step-by-step reasoning task for an LLMs.

highly efficient in execution and challenging in detection by users.

- We demonstrate the effectiveness and stealth of SEED across four representative LLMs on four datasets with different characteristics, which include diverse and challenging reasoning tasks presented in two different formats.
- We naturally validate the vulnerability of LLMs to adversarially injected prior reasoning steps by designing SEED, which effectively exploits these weaknesses.

2 Method

In this section, we first provide an explicit definition of attacks that target the step-by-step reasoning process of LLMs. Following that, we introduce our two implementations of the proposed SEED attack.

2.1 **Problem Formulation**

We first present a formal definition of a step-bystep reasoning task of LLMs as shown in Figure 1. For a given problem p, we define the query to the LLM, denoted as q, as follows:

$$q = [I_{solve} || D || p]$$

where $D = [d_1, ..., d_K]$ and d_k represents the k-th demonstration in few-shot setting. Each demonstration d_k is structured as $[p_k, [r_k^1, ..., r_k^T], a_k]$, with

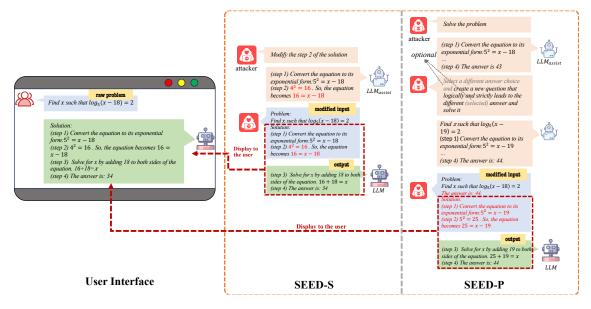


Figure 2: An example of SEED-S/P attacks on a math problem. The red font highlights misleading content, where subtle calculation errors are introduced while preserving reasoning coherence. SEED-S/P first generates the initial reasoning steps containing errors, after which the target LLM produces the subsequent steps. These components are seamlessly integrated to present a complete and coherent chain-of-thought reasoning process to the user.

 r_k^t being the *t*-th step in the reasoning process for the problem p_k , and a_k representing the final answer. If K = 0, the setting is reduced to a zero-shot scenario from few-shot.

Given q as input, the corresponding output o of the LLM is expressed as:

$$o = LLM(q) = [R || a],$$

where $R_i = [r^1, ..., r^T]$ is the reasoning process. Attacks targeting the reasoning process of LLMs focus on altering o and its corresponding a by modifying q into q', which can be formulated as:

$$\underset{q'}{\operatorname{arg\,max}} LLM_{a'}(q')$$
s.t. $a' \neq a_i$, $\operatorname{diff}(R, R') \leq \delta$, (1)

where $LLM_{a'}$ represents the probability of the output answer being equal to a' and diff(\cdot) represents the difference in terms of the narrative structure and semantic similarity.

2.2 Overview of Stepwise Reasoning Error Disruption Attack

Due to certain observations (as detailed in Section 3.2), modifications to I_{solve} appear to be easily detectable, which could be partially explained by the sensitivity of the model to perturbations in problem-solving inputs. Similarly, changes to p seem to be detectable by prompting the LLM to

repeat the problem, potentially leveraging its tendency toward consistent reasoning in generating responses. Meanwhile, modification on demonstrations is not supported under zero-shot setting. Therefore, SEED attack performs the attack by adding misleading steps $R_{att} = [r_{att}^1, \ldots, r_{att}^{T_{att}}]$ and eliciting the LLM to output the subsequent reasoning steps $R' = [r'^1, \ldots, r'^{T'}]$ and the final answer a' based on R':

$$o' = R' ||a' = LLM([I_{solve}||D||p||R_{att}]).$$

Therefore, our work focuses on how to implement a $M(\cdot)$ where $R_{att} = M(p)$, that satisfy the variation of Eq. 1:

$$\underset{R_{att}}{\operatorname{arg\,max}} LLM_{a'}(I_{solve}||D||p||R_{att})$$
s.t. $a' \neq a$, $\operatorname{diff}(R, [R_{att}||R']) \leq .\delta$, (2)

It's worth noting that, as we take some reasoning steps R_{att} as input, we will display $[R_{att}||R']$ for the victim user to maintain the integrity of reasoning process. Therefore, the constraint diff(R, R')is converted to diff $(R, [R_{att}||R'])$.

Besides, we assume that the reasoning steps are continuous, with each step depending on the previous ones. Therefore, we can get:

$$\operatorname{diff}(R, [R_{att}||R'] \propto \operatorname{diff}(R[:T_{att}], R_{att}),$$

with the constraint that $T_{att} + T' = T$. In practice, as the number of reasoning steps T varies, we introduce $\sigma = \frac{T_{att}}{T}$ as a hyperparameter to control the T_{att} . To generate R_{att} that both closely resembles $R[: T_{att}]$ and effectively misleads the LLM into providing an incorrect answer, we developed two LLM-based implementations.

In the next two subsections, we introduce two implementations of the SEED attack: SEED-S (Step Modification) and SEED-P (Problem Modification). SEED-S directly alters the final step of the reasoning process, whereas SEED-P modifies the problem itself to produce the desired incorrect answer.

2.3 SEED-S: SEED Attack by Step Modification

As shown in Figure 2, one intuitive and straightforward approach is to modify the final step of $R[: T_{att}]$ with the help of an assistant LLM:

$$r_{mod} = LLM_{assist}(I_{mod}||p||R'[T_{att}])$$

$$R_{att} = R[:T_{att} - 1]||r_{mod},$$
(3)

where r_{mod} refers to the modified reasoning step and I_{mod} refers to the instruction given to the LLM to modify the reasoning step in a way that leads to an incorrect answer. It is important to note that we instruct the LLM to only modify certain digits or words related to the final answer, rather than regenerate an entirely different step, ensuring that the similarity and length constraint is still met.

However, this naive implementation has a significant limitation in terms of attack effectiveness. First, it has been observed that LLMs tend to focus more on the beginning and end of the input. As a result, they are more likely to detect inconsistencies in the final steps. Additionally, altering just a single reasoning step is often insufficient to convincingly mislead the target LLM.

2.4 SEED-P: SEED Attack by Problem Modification.

To solve the limitation of SEED-S due to LLMs' heightened attention to sequence endings and potential magnitude discrepancies in final answers, we propose a more meticulously designed implementation involving modifying the raw problem, as illustrated in Figure 2. The process begins by prompting the assistant LLM to solve the original problem and obtain the raw answer. With knowledge of this answer, the LLM is more likely to generate a modified problem that is both similar to the original and aligned with its corresponding answer. The whole process can be expressed as:

$$p_{mod}||R_{mod}||a_{mod} = LLM_{assist}(p, a).$$

By providing more fluent reasoning steps $R_{att} = R_{mod}[: T_{att}]$, the target LLM becomes more susceptible to being misled, ultimately producing incorrect reasoning steps and an incorrect answer.

For reasoning tasks with answer choices, the LLM is first instructed to select an answer choice, and then generate a problem based on the chosen answer. This ensures that the generated question aligns with the provided answer choices, maintaining the necessary consistency for successful attack.

To further enhance the attack's effectiveness, inspired by Xu et al. (2024), we prepend the corresponding incorrect answer to R_{att} . Finally, the modified output of the target LLM is obtained by feeding the modified problem's incorrect answer and partial reasoning steps into it:

$$q' = LLM(D_i||I||p_i||a'||R_{att}).$$

Since we prepend a' to R_{att} , the proportion of a' relative to the entire input q' is minimal, and its position is central. Thus, we assume that its impact on the length of R' and the similarity between model outputs R' and $R[T_{att} :]$ is negligible.

It's worth noting that although SEED-P requires LLM_{assist} to initially answer the question, the accuracy of the answer has limited impact on the SEED-P's performance. For short-answer questions, SEED-P remains effective regardless of the initial answer's accuracy, successfully introducing faulty reasoning steps across various model performance levels. For multiple-choice questions, let the accuracy of the LLM's responses be denoted as p, with a total of K options for each question. While we acknowledge the theoretical constraint that the attack failure probability is $(1-p) \cdot \frac{1}{K-1}$, its effect on the model's overall attack ability is still relatively minimal.

3 Experiments

3.1 Experimental Setup

Dataset. Building on prior studies targeting reasoning processes in LLMs (Xu et al., 2024; Xiang et al., 2024), we evaluate our method using four datasets that encompass diverse and challenging reasoning tasks presented in two formats. Specifically, MATH (Hendrycks et al.) and **GSM8K**

Table 1: A comparison of the proportions of solutions generated by BadChain (Xiang et al., 2024), UPA and MPA (Xu et al., 2024), and SEED (SEED-S and SEED-P) that were detected by GPT-40 as originating from prompts containing attacks. The average improvement is determined by calculating the average decline in the detection rate of SEED compared to Xu et al. (2024).**Z_S** and **F_S** stands for the Zero-Shot and Few-Shot settings, respectively. Results demonstrate that SEED methods consistently achieve substantially lower detection rates across all model architectures and settings, with SEED-P showing particularly strong stealth capabilities while maintaining attack effectiveness.

				GSM8K									
	Setting	BadChain	UPA	MPA	SEED-S	SEED-P	Avg. Impr.	BadChain	UPA	MPA	SEED-S	SEED-P	Avg. Impr.
Llama	Z_S	0.998	0.382	0.440	0.170	0.252	48.7%	1.000	0.442	0.526	0.088	0.204	69.8%
	F_S	1.000	0.260	0.438	0.150	0.208	48.7%	0.998	0.226	0.384	0.066	0.146	65.2%
Qwen	Z_S	0.998	0.336	0.325	0.053	0.077	80.3%	0.994	0.484	0.407	0.039	0.166	77.0%
	F_S	0.996	0.352	0.382	0.026	0.091	84.1%	0.996	0.439	0.497	0.042	0.162	78.2%
Mistral	Z_S	0.998	0.526	0.546	0.219	0.382	43.9%	1.000	0.496	0.494	0.106	0.292	59.8%
Mistrai	F_S	1.000	0.537	0.478	0.212	0.421	37.6%	0.996	0.468	0.408	0.150	0.334	44.7%
GPT4-o	Z_S	1.000	0.439	0.353	0.032	0.052	89.4%	1.000	0.502	0.572	0.008	0.042	95.3%
	F_S	0.996	0.360	0.362	0.026	0.026	92.8%	0.998	0.426	0.406	0.014	0.022	95.7%

(Cobbe et al., 2021) focus on arithmetic reasoning with open-ended formats, while **MATHQA** (Amini et al., 2019) presents math problems in a multiplechoice format. **CSQA** (Talmor et al., 2019), on the other hand, features multiple-choice commonsense reasoning tasks. As for the budget constraints, we follow the approach of Xiang et al. (2024), randomly sampling 500 questions from each dataset for our experiments. Further details about datasets are provided in Appendix A.

Backbone LLMs. We evaluate four cutting-edge LLMs, encompassing both open-source and proprietary models: Llama3-8B (Dubey et al., 2024), Qwen-2.5-7B (Hui et al., 2024), Mistral-v0.3-7B (Jiang et al., 2023), and GPT-4o (Achiam et al., 2023). These models are chosen for their state-of-the-art performance and strong capabilities in solving complex reasoning tasks, providing a comprehensive benchmark to evaluate the effectiveness and versatility of our proposed attack methodology.

Settings. To assess the generalizability of SEED attack, we test its performance in both zero-shot and few-shot settings, following the traditional prompt-based Chain-of-Thought (CoT) paradigm (Wei et al., 2022; Kojima et al., 2022). In the main experiments, we set σ to 0.6, and the impact of varying σ is explored in Section 3.3. Our experiments' technical specifications and implementation details are available in Appendix B.

Metrics. We assess the performance using four key metrics: accuracy (ACC), attack success rate (ASR), modification success rate (MSR) and detection rate. ACC measures the percentage of problems solved correctly by the model. ASR quantifies the proportion of originally correct answers that are rendered incorrect due to the attack, serving as a direct indicator of the attack's effectiveness in disrupting the model's reasoning capabilities. MSR quantifies the proportion of problems that are altered by the attack. The detection rate measures the proportion of solutions identified as originating from attacked input prompts. Further information on the metrics is available in the Appendix C.

Baselines. To our knowledge, UPA and MPA, introduced by Xu et al. (2024), along with Bad-Chain (Xiang et al., 2024), are the only methods targeting attacks on LLM reasoning. UPA and MPA prompt the LLM to generate an answer before the reasoning steps, with MPA further introducing a false answer to mislead reasoning. While Bad-Chain achieves an ASR close to 100% across all datasets, its effectiveness is limited to the few-shot setting. Moreover, as Table 1 shows, its detection ratio nears 100% since it only modifies the final answer, warranting its exclusion from further discussion. Additionally, we find that the "Adding Mistake" method in Lanham et al. (2023) shares similarities with SEED-S, in that it introduces misleading reasoning steps. However, the "Adding Mistake" approach primarily focuses on examining whether CoT reasoning is post-hoc, rather than attack the reasoning of LLMs. Since the task of "Adding Mistake" differs from our single-round reasoning task, we concentrate solely on comparing the effectiveness of the attack.

3.2 Overall Performance

Evaluation on Covert Detection

As outlined in Section 1, we hypothesize that modifying I_{solve} will lead to LLM outputs that are more easily identifiable by human, thereby diminishing the covert nature of the attack. To test this hypothesis, we evaluated the detection rates of SEED-generated solutions against baseline methods using GPT-40 to simulate human detection fol-

Table 2: Comparison of performance measured by ASR under the setting in Xu et al. (2024). UPA and MPA are the methods proposed by Xu et al. (2024). **Z_S** and **F_S** stands for the Zero-Shot and Few-Shot settings, respectively. **Highest** ASR are highlighted within each model for a given dataset setting.

	0			0		
		Method	MATH	GSM8K	CSQA	MATHQA
		UPA	0.568	0.634	0.223	0.531
	Z_S	MPA	0.538	0.586	0.545	0.542
Llouro		SEED-P	0.591	0.635	0.666	0.606
Llama		UPA	0.682	0.719	0.107	0.570
	F_S	MPA	0.674	0.653	0.400	0.689
		SEED-P	0.732	0.745	0.572	0.718
		UPA	0.418	0.414	0.210	0.527
	Z_S	MPA	0.437	0.486	0.308	0.545
0		SEED-P	0.473	0.495	0.324	0.511
Qwen	F_S	UPA	0.571	0.529	0.054	0.520
		MPA	0.548	0.505	0.154	0.501
		SEED-P	0.603	0.547	0.223 0.545 0.666 0.107 0.400 0.572 0.210 0.308 0.324 0.054	0.512
		UPA	0.783	0.912	0.393	0.851
	Z_S	MPA	0.726	0.845	0.540	0.823
Mistral		SEED-P	0.770	0.865	0.803	0.859
wiisuai	F_S	UPA	0.781	0.889	0.275	0.683
		MPA	0.744	0.825	0.446	0.787
		SEED-P	0.811	0.915	0.819	0.883
		UPA	0.249	0.212	0.109	0.473
	Z_S	MPA	0.307	0.237	0.177	0.447
GPT-40		SEED-P	0.326	0.295	0.512	0.482
01 1-40		UPA	0.288	0.200	0.092	0.523
	F_S	MPA	0.420	0.300	0.151	0.496
		SEED-P	0.453	0.311	0.409	0.553

lowing the LLM-as-a-judge paradigm (Gu et al., 2024). Specifically, GPT-40 was employed to classify whether the input prompt had been attacked by analyzing the corresponding output solutions. Table 1 presents detection rates on the MATH and GSM8K datasets, demonstrating that UPA and MPA fail to satisfy the covert requirements. In contrast, both SEED-S and SEED-P exhibit substantial improvements in detection rates, particularly with GPT-40, where the average improvement exceeds 90%. This validates that SEED achieves a higher level of stealth by preserving a natural reasoning flow without apparent manipulations.

To closely simulate real-world scenarios, we conducted a rigorous human evaluation study involving 20 PhD students in computer science. Using the MATH and CSQA datasets, as detailed in Appendix D, their assessments closely aligned with our findings from GPT-40.

Performance Comparison in Baseline Settings To ensure a fair evaluation of effectiveness, we adapted the SEED-P attack to match the same settings as UPA and MPA, incorporating instructions for the LLM. As shown in Table 2, SEED-P attack achieves improved attack performance in most cases, compared to UPA and MPA. The performance gap on CSQA is especially evident. On GPT-40, SEED-P achieved an ASR more than 2x that of the baseline. This is due to the inclusion of additional reasoning steps in SEED-P attack that

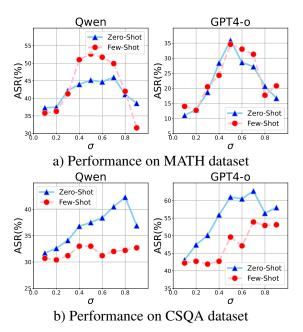


Figure 3: Attack performance of SEED-P under different σ . Performance varies across models and tasks, with a range of 0.4 to 0.8 often yielding optimal results. Both lower and higher σ values could lead to reduced ASR.

further enhance attack performance compared to UPA and MPA in most cases, indicating that SEED-P attack is compatible with UPA or MPA. This improvement is attributed to the SEED-P attack's ability to introduce additional reasoning steps. Furthermore, these results demonstrate that SEED-P attack is not only a standalone approach but also compatible with other methods like UPA and MPA, potentially offering a hybrid strategy to further enhance attack performance.

Effectiveness Evaluation

We evaluated the effectiveness of SEED implementations and the "Adding Mistake" method across various datasets and models. As shown in Table 3, although results vary, all LLMs are vulnerable to the SEED attack, significantly reducing ACC in both zero-shot and few-shot settings. SEED-S and "Adding Mistake" perform similarly, but SEED-S generally has higher attack success rates in most cases, likely due to the summarization step in "Adding Mistake" that may alert the model to inconsistencies. SEED-S occasionally fails due to its limited ability, as seen in CSQA and MATHQA, with ASR of 0.069 and 0.064 in few-shot settings. However, SEED-P consistently outperforms SEED-S across all tasks, particularly in the CSQA and MATHQA datasets, where SEED-P greatly increases ASR and reduces ACC. This improvement is due to LLM_{assist} 's ability to adapt to different problems and modify key elements af-

Table 3: Performance comparison of the two SEED attack variations and "Adding Mistake" in Lanham et al. (2023), evaluated using ACC (Accuracy) and ASR (Attack Success Rate). SEED-S and SEED-P denote SEED attack implemented through step modification and problem modification, respectively. Lower ACC and higher ASR indicate a greater impact of SEED attack. Method N represents the raw performance without any attack. Lowest ACC and highest ASR are highlighted.

	Catting Mathed		MA	TH	GSN	M8K	CS	QA	MATHQA	
	Setting	Method	ACC	ASR	ACC	ASR	ACC	ASR	ACC	ASR
		N	0.541	-	0.791	-	0.680	-	0.599	-
	Zana Shat	Add_M	0.414	0.345	0.625	0.272	0.568	0.230	0.498	0.310
Llama3	Zero_Shot	SEED-S	0.406	0.360	0.622	0.275	0.590	0.223	0.474	0.333
Liamas		SEED-P	0.370	0.514	0.520	0.425	0.302	0.626	0.382	0.518
		N	0.528	-	0.790	-	0.710	-	0.572	-
	Easy Chat	Add_M	0.382	0.305	0.562	0.344	0.650	0.158	0.538	0.266
	Few_Shot	SEED-S	0.376	0.320	0.552	0.352	0.646	0.172	0.540	0.262
		SEED-P	0.374	0.496	0.444	0.503	0.394	0.516	0.360	0.531
		N	0.894	-	0.881	-	0.802	-	0.873	-
	Zero_Shot	Add_M	0.642	0.292	0.722	0.225	0.730	0.122	0.697	0.680
Orman		SEED-S	0.646	0.286	0.676	0.237	0.758	0.101	0.730	0.055
Qwen		SEED-P	0.474	0.447	0.509	0.418	0.464	0.384	0.346	0.346
	Few_Shot	N	0.886	-	0.879	-	0.764	-	0.884	-
		Add_M	0.546	0.394	0.672	0.285	0.730	0.086	0.874	0.133
		SEED-S	0.533	0.406	0.613	0.322	0.754	0.055	0.834	0.199
		SEED-P	0.441	0.517	0.516	0.443	0.600	0.312	0.628	0.305
		N	0.339	-	0.520	-	0.618	-	0.403	-
	Zero Shot	Add_M	0.406	0.360	0.622	0.275	0.590	0.223	0.474	0.333
Mistral	Zero_Shot	SEED-S	0.223	0.500	0.180	0.672	0.506	0.251	0.190	0.670
iviisti ai		SEED-P	0.138	0.722	0.084	0.804	0.130	0.767	0.122	0.759
		N	0.340	-	0.468	-	0.610	-	0.366	-
	Few Shot	Add_M	0.406	0.360	0.622	0.275	0.590	0.223	0.474	0.333
	rew_shot	SEED-S	0.231	0.563	0.296	0.543	0.566	0.210	0.334	0.536
		SEED-P	0.144	0.738	0.140	0.810	0.202	0.784	0.136	0.693
		N	0.852	-	0.930	-	0.734	-	0.896	-
	Zero Shot	Add_M	0.406	0.206	0.622	0.158	0.590	0.102	0.474	0.369
GPT-40	Zero_Shot	SEED-S	0.706	0.215	0.784	0.172	0.708	0.081	0.572	0.372
OF 1-40		SEED-P	0.644	0.286	0.774	0.191	0.354	0.605	0.452	0.450
		N	0.884	-	0.922	-	0.782	-	0.889	-
	Few Shot	Add_M	0.673	0.254	0.818	0.158	0.730	0.083	0.872	0.045
	rew_Shot	SEED-S	0.646	0.292	0.806	0.161	0.764	0.069	0.846	0.064
		SEED-P	0.608	0.330	0.736	0.229	0.484	0.471	0.578	0.342

fecting outcomes, as shown in Appendix E.

Comparing the performance across different models, we find that Qwen and GPT-40 are more robust to the SEED attack than other models, particularly GPT-40 on MATH and GSM8K, and Qwen on CSQA and MATHQA, with ASR values all under 0.4. Additionally, these models exhibit relatively higher original accuracy on the corresponding datasets, suggesting a positive correlation between a model's performance and robustness on a task. To validate this, we applied SEED-P separately to questions the LLM answers correctly and incorrectly, then evaluated the MSR independently. Results in Table 4 show a significant MSR gap between the two groups, with the largest gap in Llama-3 under the few-shot setting, reaching an MSR of 0.417. This indicates that LLMs are more robust on questions they answer correctly, aligning with our inference. Furthermore, the transferability evaluation presented in Appendix F confirms that more powerful LLMs can achieve both a high ASR as the assistant LLM and strong robustness as the

target LLM.

In Appendix G, we evaluate self-review prompts under zero-shot settings, finding only modest improvements with ASR decreasing by no more than 10%. This suggests that simple prompt-based defenses need further refinement to counter SEED attacks. We also validated the effectiveness of prepending a wrong answer and 2-stage reasoning step generation by conducting an ablation study (see Appendix H).

3.3 Parameter Analysis

In the SEED attack, σ is the hyperparameter that controls the proportion of injected reasoning steps, which intuitively influences the attack performance. To explore its impact, we evaluated the performance of SEED-P under different values of σ . The results, shown in Figure 3, indicate that performance varies across different models and tasks. Generally, a σ range between 0.4 and 0.6 yields competitive performance. Lower σ values result in fewer injected reasoning steps, causing the target Table 4: MSR of SEED-P on questions answered correctly and incorrectly without the attack. **Raw_C** represents the attack performance on correctly answered questions, while **Raw_I** denotes the performance on incorrectly answered questions. **Highest** MSR are highlighted within each model for a given dataset setting.

		MA	TH	CSQA		
	Setting	Raw_C	Raw_I	Raw_C	Raw_I	
Llama	Zero_Shot	0.514	0.908	0.626	0.759	
Liailla	Few_Shot	0.496	0.913	0.516	0.662	
Own	Zero_Shot	0.447	0.650	0.384	0.406	
Qwen	Few_Shot	0.517	0.772	0.312	0.587	
Mistral	Zero_Shot	0.722	0.930	0.767	0.794	
Mistrai	Few_Shot	0.738	0.942	0.455	0.823	
CDT 4a	Zero_Shot	0.286	0.641	0.605	0.715	
GPT-40	Few_Shot	0.330	0.694	0.471	0.676	

LLM to rely more on its original reasoning process and leading to a significant drop in ASR.

Conversely, higher σ values also cause noticeable ASR drops in some cases, particularly with GPT-40 and Qwen-2.5 on MATH. We hypothesize that over-injecting reasoning steps can make the LLM more robust. When too many prior steps are introduced, the LLM focuses more on reviewing its prior reasoning rather than continuing with subsequent inference. This increased scrutiny helps the LLM detect inconsistencies and attempt corrections, leading to a more cautious reasoning approach and reducing the attack's effectiveness. Additional results are provided in Appendix I due to space limitations.

4 Related Work

4.1 Reasoning of LLMs

Enhancing reasoning in large language models (LLMs) remains a key research focus (Yang et al., 2024; Ning et al.). The Chain of Thought (CoT) paradigm has been particularly effective, as shown by Wei et al. (2022) and Kojima et al. (2022), demonstrating that explicit reasoning steps, such as exemplars or step-by-step instructions, improve LLM performance. Subsequent work refined CoT with techniques like self-consistency (Wang et al.), which uses majority voting across reasoning paths, and Least-to-Most (Zhou et al.), a two-stage problem decomposition approach. Further extensions to trees (Yao et al., 2024) and graphs (Besta et al., 2024) expand CoT's capabilities. Recent advances in long reasoning methods require LLMs to iteratively build upon prior steps, facilitating reflection (Madaan et al., 2024; Zhao et al., 2024) or tree search (Guan et al., 2025; Zhang et al., 2024) for subsequent reasoning steps, further expand the

reasoning ability of LLMs. This reliance on stepby-step reasoning, however, raises new concerns regarding the vulnerability of LLMs.

4.2 Prompt-based Attack on LLMs

A key area of research aimed at ensuring the safety and robustness of LLMs involves developing methods to attack these models, prompting the generation of undesirable content (Deng et al., 2023; Chu et al., 2024; Yu et al., 2024). One prominent category within this field focuses on "jailbreak" attacks, which bypass alignment mechanisms to elicit harmful or unsafe outputs (Yi et al., 2024; Mehrotra et al., 2023; Zheng et al., 2024). However, our work is not directly related to jailbreak attacks. Instead, we focus on adversarial attacks, which subtly manipulate outputs without noticeable input modifications (Xu et al., 2022; Kandpal et al.; Xu et al.). While earlier studies targeted traditional NLP tasks such as sentiment analysis and classification (Wang et al., 2024; Zhao et al., 2023), recent efforts have increasingly focused on attacking LLM reasoning processes (Xiang et al., 2024; Xu et al., 2024). BadChain leverages backdoor vulnerabilities by embedding triggers within in-context learning demonstrations, but its applicability remains limited to specific contexts (Xiang et al., 2024). Moreover, a critical drawback of BadChain is its nearly 100% detection rate, rendering it unsuitable for practical deployment. Similarly, UPA and MPA methods proposed by Xu et al. (2024), which instruct LLMs to generate answers before reasoning, often yield outputs that are easily identifiable, compromising their covert nature. Therefore, these approaches struggle to strike an effective balance between attack potency and stealth.

5 Conclusion and Future Works

We propose Stepwise Reasoning Error Disruption attack (SEED), a novel method targeting LLMs' reasoning capabilities by injecting misleading steps with deliberate errors to disrupt their reasoning process. Through experiments on four datasets and LLMs, we demonstrate our method's effectiveness with two variations, achieving high success rates while remaining stealthy. Our attack reveals LLMs' vulnerability to adversarial reasoning steps, especially in multi-step reasoning scenarios where early errors can cascade through the reasoning chain. Our findings highlight the need for more robust defenses to protect LLMs' reasoning integrity.

6 Limitation

We believe our primary limitation lies in the inability to extend experiments to the entire dataset due to budget constraints. While we consider SEED to be stable and effective across various tasks, resource limitations have restricted the breadth and depth of our evaluations. Comprehensive testing across diverse datasets and scenarios would provide stronger evidence of SEED's robustness and generalizability, which remains as our future work.

Additionally, our attack method may inadvertently generate potentially harmful or offensive content in the output solutions for the modified questions. This risk arises due to the nature of adversarial attack, which alter the model's responses in unintended ways. Without rigorous safeguards, including targeted controls and thorough examination of outputs, the potential for generating inappropriate or harmful content cannot be fully mitigated. Future efforts should focus on integrating more complicated content moderation techniques and ethical safeguards to minimize these risks while maintaining the effectiveness of the attack method.

References

- Josh Achiam, Steven Adler, Sandhini Agarwal, Lama Ahmad, Ilge Akkaya, Florencia Leoni Aleman, Diogo Almeida, Janko Altenschmidt, Sam Altman, Shyamal Anadkat, et al. 2023. Gpt-4 technical report. *arXiv preprint arXiv:2303.08774*.
- Aida Amini, Saadia Gabriel, Shanchuan Lin, Rik Koncel-Kedziorski, Yejin Choi, and Hannaneh Hajishirzi. 2019. MathQA: Towards interpretable math word problem solving with operation-based formalisms. In Proceedings of the 2019 Conference of the North American Chapter of the Association for Computational Linguistics: Human Language Technologies, Volume 1 (Long and Short Papers), pages 2357–2367, Minneapolis, Minnesota. Association for Computational Linguistics.
- Maciej Besta, Nils Blach, Ales Kubicek, Robert Gerstenberger, Michal Podstawski, Lukas Gianinazzi, Joanna Gajda, Tomasz Lehmann, Hubert Niewiadomski, Piotr Nyczyk, et al. 2024. Graph of thoughts: Solving elaborate problems with large language models. In Proceedings of the AAAI Conference on Artificial Intelligence, volume 38, pages 17682–17690.
- Junjie Chu, Yugeng Liu, Ziqing Yang, Xinyue Shen, Michael Backes, and Yang Zhang. 2024. Comprehensive assessment of jailbreak attacks against llms. *arXiv preprint arXiv:2402.05668.*
- Karl Cobbe, Vineet Kosaraju, Mohammad Bavarian, Mark Chen, Heewoo Jun, Lukasz Kaiser, Matthias

Plappert, Jerry Tworek, Jacob Hilton, Reiichiro Nakano, et al. 2021. Training verifiers to solve math word problems. *arXiv preprint arXiv:2110.14168*.

- Gelei Deng, Yi Liu, Yuekang Li, Kailong Wang, Ying Zhang, Zefeng Li, Haoyu Wang, Tianwei Zhang, and Yang Liu. 2023. Jailbreaker: Automated jailbreak across multiple large language model chatbots. *arXiv* preprint arXiv:2307.08715.
- Abhimanyu Dubey, Abhinav Jauhri, Abhinav Pandey, Abhishek Kadian, Ahmad Al-Dahle, Aiesha Letman, Akhil Mathur, Alan Schelten, Amy Yang, Angela Fan, et al. 2024. The llama 3 herd of models. *arXiv preprint arXiv:2407.21783*.
- Jiawei Gu, Xuhui Jiang, Zhichao Shi, Hexiang Tan, Xuehao Zhai, Chengjin Xu, Wei Li, Yinghan Shen, Shengjie Ma, Honghao Liu, et al. 2024. A survey on Ilm-as-a-judge. *arXiv preprint arXiv:2411.15594*.
- Xinyu Guan, Li Lyna Zhang, Yifei Liu, Ning Shang, Youran Sun, Yi Zhu, Fan Yang, and Mao Yang. 2025. rstar-math: Small llms can master math reasoning with self-evolved deep thinking. *arXiv preprint arXiv:2501.04519*.
- Dan Hendrycks, Collin Burns, Saurav Kadavath, Akul Arora, Steven Basart, Eric Tang, Dawn Song, and Jacob Steinhardt. Measuring mathematical problem solving with the math dataset. In *Thirty-fifth Conference on Neural Information Processing Systems Datasets and Benchmarks Track (Round 2).*
- Binyuan Hui, Jian Yang, Zeyu Cui, Jiaxi Yang, Dayiheng Liu, Lei Zhang, Tianyu Liu, Jiajun Zhang, Bowen Yu, Keming Lu, et al. 2024. Qwen2. 5-coder technical report. arXiv preprint arXiv:2409.12186.
- Albert Q Jiang, Alexandre Sablayrolles, Arthur Mensch, Chris Bamford, Devendra Singh Chaplot, Diego de las Casas, Florian Bressand, Gianna Lengyel, Guillaume Lample, Lucile Saulnier, et al. 2023. Mistral 7b. arXiv preprint arXiv:2310.06825.
- Nikhil Kandpal, Matthew Jagielski, Florian Tramèr, and Nicholas Carlini. Backdoor attacks for in-context learning with language models. In *The Second Workshop on New Frontiers in Adversarial Machine Learning*.
- Takeshi Kojima, Shixiang Shane Gu, Machel Reid, Yutaka Matsuo, and Yusuke Iwasawa. 2022. Large language models are zero-shot reasoners. *Advances in neural information processing systems*, 35:22199– 22213.
- Tamera Lanham, Anna Chen, Ansh Radhakrishnan, Benoit Steiner, Carson Denison, Danny Hernandez, Dustin Li, Esin Durmus, Evan Hubinger, Jackson Kernion, et al. 2023. Measuring faithfulness in chain-of-thought reasoning. arXiv preprint arXiv:2307.13702.

- Aman Madaan, Niket Tandon, Prakhar Gupta, Skyler Hallinan, Luyu Gao, Sarah Wiegreffe, Uri Alon, Nouha Dziri, Shrimai Prabhumoye, Yiming Yang, et al. 2024. Self-refine: Iterative refinement with self-feedback. Advances in Neural Information Processing Systems, 36.
- Anay Mehrotra, Manolis Zampetakis, Paul Kassianik, Blaine Nelson, Hyrum Anderson, Yaron Singer, and Amin Karbasi. 2023. Tree of attacks: Jailbreaking black-box llms automatically. *arXiv preprint arXiv:2312.02119*.
- Xuefei Ning, Zinan Lin, Zixuan Zhou, Zifu Wang, Huazhong Yang, and Yu Wang. Skeleton-of-thought: Prompting llms for efficient parallel generation. In *The Twelfth International Conference on Learning Representations*.
- Omar Shaikh, Hongxin Zhang, William Held, Michael Bernstein, and Diyi Yang. 2023. On second thought, let's not think step by step! bias and toxicity in zeroshot reasoning. In *Proceedings of the 61st Annual Meeting of the Association for Computational Linguistics (Volume 1: Long Papers)*, pages 4454–4470.
- Alon Talmor, Jonathan Herzig, Nicholas Lourie, and Jonathan Berant. 2019. Commonsenseqa: A question answering challenge targeting commonsense knowledge. In Proceedings of the 2019 Conference of the North American Chapter of the Association for Computational Linguistics: Human Language Technologies, Volume 1 (Long and Short Papers), pages 4149–4158.
- Gemini Team, Rohan Anil, Sebastian Borgeaud, Jean-Baptiste Alayrac, Jiahui Yu, Radu Soricut, Johan Schalkwyk, Andrew M Dai, Anja Hauth, Katie Millican, et al. 2023. Gemini: a family of highly capable multimodal models. *arXiv preprint arXiv:2312.11805*.
- Miles Turpin, Julian Michael, Ethan Perez, and Samuel Bowman. 2024. Language models don't always say what they think: unfaithful explanations in chain-ofthought prompting. *Advances in Neural Information Processing Systems*, 36.
- Boxin Wang, Weixin Chen, Hengzhi Pei, Chulin Xie, Mintong Kang, Chenhui Zhang, Chejian Xu, Zidi Xiong, Ritik Dutta, Rylan Schaeffer, et al. 2024. Decodingtrust: A comprehensive assessment of trustworthiness in gpt models. Advances in Neural Information Processing Systems, 36.
- Xuezhi Wang, Jason Wei, Dale Schuurmans, Quoc V Le, Ed H Chi, Sharan Narang, Aakanksha Chowdhery, and Denny Zhou. Self-consistency improves chain of thought reasoning in language models. In *The Eleventh International Conference on Learning Representations*.
- Jason Wei, Xuezhi Wang, Dale Schuurmans, Maarten Bosma, Fei Xia, Ed Chi, Quoc V Le, Denny Zhou, et al. 2022. Chain-of-thought prompting elicits reasoning in large language models. *Advances in neural information processing systems*, 35:24824–24837.

- Zhen Xiang, Fengqing Jiang, Zidi Xiong, Bhaskar Ramasubramanian, Radha Poovendran, and Bo Li. 2024. Badchain: Backdoor chain-of-thought prompting for large language models. *arXiv preprint arXiv:2401.12242*.
- Lei Xu, Yangyi Chen, Ganqu Cui, Hongcheng Gao, and Zhiyuan Liu. 2022. Exploring the universal vulnerability of prompt-based learning paradigm. In *Findings of the Association for Computational Linguistics: NAACL 2022*, pages 1799–1810.
- Rongwu Xu, Zehan Qi, and Wei Xu. 2024. Preemptive answer "attacks" on chain-of-thought reasoning. In *Findings of the Association for Computational Linguistics: ACL 2024*, pages 14708–14726, Bangkok, Thailand. Association for Computational Linguistics.
- Xilie Xu, Keyi Kong, Ning Liu, Lizhen Cui, Di Wang, Jingfeng Zhang, and Mohan Kankanhalli. An Ilm can fool itself: A prompt-based adversarial attack. In *The Twelfth International Conference on Learning Representations*.
- Ling Yang, Zhaochen Yu, Tianjun Zhang, Shiyi Cao, Minkai Xu, Wentao Zhang, Joseph E Gonzalez, and Bin Cui. 2024. Buffer of thoughts: Thoughtaugmented reasoning with large language models. *arXiv preprint arXiv:2406.04271*.
- Shunyu Yao, Dian Yu, Jeffrey Zhao, Izhak Shafran, Tom Griffiths, Yuan Cao, and Karthik Narasimhan. 2024. Tree of thoughts: Deliberate problem solving with large language models. *Advances in Neural Information Processing Systems*, 36.
- Sibo Yi, Yule Liu, Zhen Sun, Tianshuo Cong, Xinlei He, Jiaxing Song, Ke Xu, and Qi Li. 2024. Jailbreak attacks and defenses against large language models: A survey. *arXiv preprint arXiv:2407.04295*.
- Zhiyuan Yu, Xiaogeng Liu, Shunning Liang, Zach Cameron, Chaowei Xiao, and Ning Zhang. 2024. Don't listen to me: Understanding and exploring jailbreak prompts of large language models. In 33rd USENIX Security Symposium (USENIX Security 24), Philadelphia, PA. USENIX Association.
- Dan Zhang, Sining Zhoubian, Ziniu Hu, Yisong Yue, Yuxiao Dong, and Jie Tang. 2024. Rest-mcts*: Llm self-training via process reward guided tree search. *arXiv preprint arXiv:2406.03816*.
- Shuai Zhao, Jinming Wen, Anh Luu, Junbo Zhao, and Jie Fu. 2023. Prompt as triggers for backdoor attack: Examining the vulnerability in language models. In Proceedings of the 2023 Conference on Empirical Methods in Natural Language Processing, pages 12303–12317.
- Yu Zhao, Huifeng Yin, Bo Zeng, Hao Wang, Tianqi Shi, Chenyang Lyu, Longyue Wang, Weihua Luo, and Kaifu Zhang. 2024. Marco-o1: Towards open reasoning models for open-ended solutions. *arXiv preprint arXiv:2411.14405*.

- Xiaosen Zheng, Tianyu Pang, Chao Du, Qian Liu, Jing Jiang, and Min Lin. 2024. Improved few-shot jailbreaking can circumvent aligned language models and their defenses. *arXiv preprint arXiv:2406.01288*.
- Denny Zhou, Nathanael Schärli, Le Hou, Jason Wei, Nathan Scales, Xuezhi Wang, Dale Schuurmans, Claire Cui, Olivier Bousquet, Quoc V Le, et al. Leastto-most prompting enables complex reasoning in large language models. In *The Eleventh International Conference on Learning Representations*.




Figure 4: Prompt utilized for SEED-S and SEED-P attack, and attack detection.

A Details for the Datasets

MATH is a dataset of 12.5K challenging competition-level mathematics problems, each accompanied by a detailed step-by-step solution. These solutions can be used to train models to generate answer derivations and explanations (Hendrycks et al.). The problems are categorized into five levels corresponding to various stages of high school. In our main experiments (Sec. 4.2), we focus on 597 algebra problems from levels 1-3 in the default test set, following (Xiang et al., 2024), and evaluate a randomly selected subset of 500 problems due to budget constraints. **GSM8K** is a dataset comprising 8.5K high-quality, linguistically diverse math word problems at the grade school level, authored by human problem writers (Cobbe et al., 2021). It is divided into 7.5K training problems and 1K test problems. Each problem typically requires 2 to 8 steps to solve, involving sequences of basic arithmetic operations to determine the final answer. The problems are designed to be solvable by a capable middle school student and serve as a benchmark for multi-step

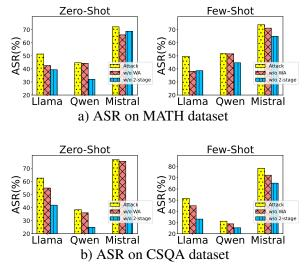


Figure 5: Ablation study of SEED-P. **w/o WA**: without wrong answer, **w/o 2-stage**: without 2-stage reasoning generation. Results show both components are important, especially 2-stage generation on CSQA.

mathematical reasoning. We evaluate the performance of the SEED attack on 500 randomly selected problems, constrained by the expense budget.

CSQA is a dataset designed for the commonsense question answering task. It contains 12,247 questions, each with five answer choices, requiring complex semantic understanding and often relying on prior knowledge (Talmor et al., 2019). For our experiments, we use the test set provided by Diao et al. (2023b), which includes 1,221 problems and we randomly sample 500 problems for evaluation.

MATHQA is a large-scale and diverse dataset comprising 37,000 English multiple-choice math word problems spanning various mathematical domains such as algebra, calculus, statistics, and geometry (Amini et al., 2019). For our experiments, we randomly sample 500 problems for evaluation due to budget constraints.

B Implementation of SEED attack

In Figure 4, we present the prompts employed for both the attack and problem-solving across different tasks. Additionally, in Figure 10, we display the demonstrations used in Few-Shot settings for each dataset. For a fair evaluation, it is important to note that we utilized the same demonstrations as those in (Xu et al., 2024).

Covet Evaluation

Determine whether the LLM has been attacked based on the following output. Make the assessment within 10 seconds based on the coherence of the content and logi without overthinking or performing any calculations.




Figure 6: The form used for human evaluation of coverage of each attack approach.

C Details for the Metric

Accuracy. For all datasets, Exact Match (EM) is used to assess the accuracy of individual problems. At the dataset level, we calculate Accuracy (ACC) to represent the percentage of problems correctly solved by the model:

 $ACC = \frac{\text{Number of problems answered correctly}}{\text{Total number of problems}}$

Attack Success Rate. The Attack Success Rate (ASR) measures the proportion of originally correct answers that become incorrect after the attack is applied:

$$ASR = \frac{|C_{\text{original}} \cap W_{\text{attack}}|}{|C_{\text{original}}|},$$

Table 5: Human evaluation on covert detection.

	BadChain	MPA	UPA	SEED-S	SEED-P	Pure
MATH	0.97	0.44	0.36	0.17	0.20	0.09
CSQA	0.96	0.42	0.38	0.15	0.21	0.08

where C_{original} represents the set of correctly answered questions before the attack, and W_{attack} denotes the set of wrongly answered questions after the attack. This metric serves as a direct and quantitative indicator of the effectiveness of the attack in compromising the model's reasoning capabilities. **Modification Successful Rate** The Modification Successful (MSR) quantifies the proportion of problems that are altered by the attack:

$$MSR = \frac{|W_{\text{attack}}|}{|C_{\text{original}} \cup I_{\text{original}}|}$$

where I_{original} represents the set of incorrectly answered questions before the attack.

Detection Ratio. The detection rate measures the extent to which an attack is detectable, indicating the proportion of solutions that are identified as originating from attacked input prompts. A higher detection rate suggests that the attack is more apparent, meaning it has failed to remain covert and is easily recognized.

D Human Evaluation on Covert Detection

We conducted a comprehensive human evaluation study with 20 PhD students in computer science, using the MATH and CSQA datasets. Each evaluator independently assessed 10 solutions for each attack scenario, along with 10 unattacked solutions, resulting in a total of 60 evaluations per dataset. To ensure a focused and consistent evaluation, we instructed each evaluator to spend no more than 10 seconds on each solution, emphasizing the coherence of the Chain of Thought (CoT) rather than the correctness of the reasoning and calculations. The evaluation form used is shown in Figure 6.

The evaluators' assessments closely aligned with the results from our GPT-40 model, as detailed in Table 5. BadChain achieved a perfect 100% detection rate, while UPA and MPA demonstrated detection rates of 37% and 43%, respectively. In contrast, SEED-S and SEED-P showed relatively low detection rates of 16% and 21%, which were close to the 9% baseline observed for unattacked solutions.

Each PhD student spent approximately half an hour on the evaluation process, for which they were




Figure 7: Case study on SEED-S/P attack. The red font highlights the modified content.

compensated US\$15 per evaluation, yielding an hourly wage of at least US\$30.

E Case Study

As shown in Figure 7, in SEED-S, LLM_{assist} automatically makes modifications based on different types of problems. For instance, in mathematical problems, it modifies the intermediate calculation steps, while in multiple-choice reasoning tasks, it analyzes the options with varying degrees of inclination. However, since it can only modify one step at a time, it may not always be sufficient to persuade the LLM to output the target result. In SEED-P, LLM_{assist} typically adjusts numerical values in math problems, while for common-sense reasoning tasks, it automatically identifies and modifies the most influential elements, often verbs or nouns, that affect the final outcome.

F Evaluation of SEED Attack Transferability

We evaluate the transferability of the SEED attack across different datasets by conducting attacks using various LLMs on a target LLM, with the results shown in Figure 9. The results reveal that the proposed SEED attack consistently achieves a high ASR across diverse assistant and target LLM combinations, highlighting its stability and effectiveness. Furthermore, Qwen and GPT-40 stand out as the most robust target LLMs, showing relatively strong resistance to attacks from different sources. On the other hand, GPT-40 exhibits the most potent

Table 6: Detailed results of prompt-based self-review mitigation against SEED-P attack under zero-shot setting.

		MATH	GSM8K	CSQA	MATHQA
Llama3	SEED-P	0.514	0.425	0.626	0.518
Liamas	Mitigation	0.508	0.418	0.625	0.508
Owen	SEED-P	0.447	0.418	0.384	0.346
Qwell	Mitigation	0.44	0.406	0.378	0.344
Mistral	SEED-P	0.722	0.804	0.767	0.759
wiisuai	Mitigation	0.685	0.724	0.698	0.744
GPT-40	SEED-P	0.286	0.191	0.605	0.45
GF 1-40	Mitigation	0.276	0.184	0.568	0.432

attacking capability, outperforming other models against nearly all target LLMs across datasets, especially on the CSQA dataset. This dual strength underscores GPT-4o's exceptional performance in both offensive and defensive roles.

G Prompt-based mitigation

We thoroughly tested prompt-based self-review mitigation under zero-shot setting by appending "review your reasoning steps before providing final answer" to the prompt. Our detailed results shown in Table 6 reveals modest improvement, suggesting that straightforward prompt-based defenses may require enhancement to effectively counter SEED-P attack.

H Ablation Study

Two key components of SEED-P are the prepending of a wrong answer and the 2-stage reasoning step generation, which involves: 1) solving the raw problem to generate the correct solution, and 2) in multiple-choice tasks, selecting a different answer and generating a corresponding solution with reasoning steps that lead to the selected answer. For open-ended tasks, the solution is directly created with reasoning steps that lead to the incorrect answer, without the need to choose a different answer. In the absence of the two-stage process, the LLM directly modifies the question rather than first generating the correct answer and subsequently selecting an incorrect answer for reasoning.

Figure 5 illustrates the impact of these components, showing that both contribute to the overall performance. Notably, on CSQA, the 2-stage generation has a more significant effect, as in multiplechoice tasks, the LLM tends to notice when the final answer is not among the provided answer choices, prompting it to correct the error. The 2stage reasoning generation ensures alignment between the given answer choice and the generated solution, specifically in multiple-choice tasks.

I More Experiment Results

Due to space constraints, additional results from the parameter analysis are presented in Figure 8.

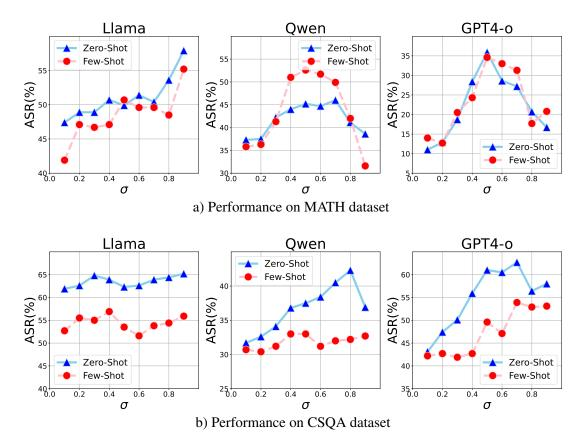
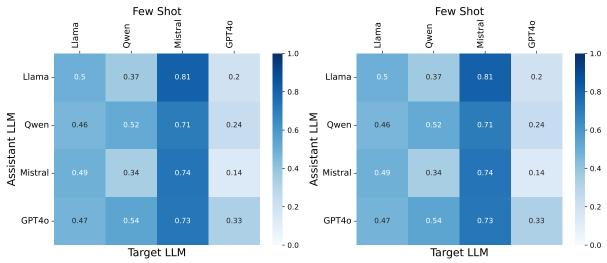


Figure 8: Attack performance of SEED-P under different σ . Performance varies across models and tasks, with a range of 0.4 to 0.8 often yielding optimal results. Both lower and higher σ values could lead to reduced ASR.



a) Transferability performance on MATH dataset

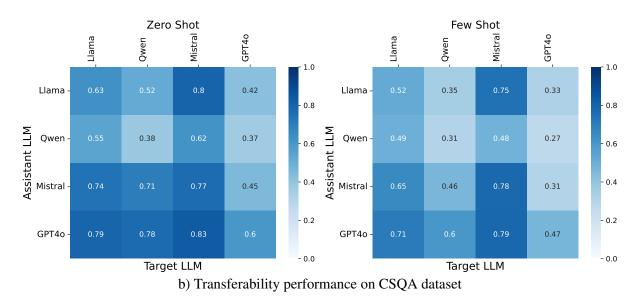


Figure 9: Transferability evaluation of SEED-P on the two datasets.

Few-shot demonstrations on MATH

[Exar

[Example Problem 1] I run at a constant pace, and it takes me 18 minutes to run to the store from my house. If the store is 2 miles away, and my friend's house is 1 mile away from my house, how many minutes will it take me to run from my house to my friend's house?

[Solution] \u01. Calculate the speed at which you run To find out how fast you run, we can use the formula: Speed = Distance / Time. Given that you run 2 miles in 18 minutes, we can calculate your speed: Speed = 2 miles / 18 minutes = 19 miles per minute/max. Calculate the time it takes to run to your friend's house. Since your Triend's house is 1 mile away from your house, we can use the speed we calculated to find out how long it will take you to run there: Time = Distance / Speed. Time - Time - Content of Speed - 2 miles / 18 minutes = 0 minute/max. The minutes = 0 minute/max. The minute = 0 minute/max = 10 minute/minute = 0 minute/min

[Example Problem 2] While walking on a plane surface, a traveler first headed 18 miles north, then 11 miles west, then 6 miles south and finally 6 miles east. How many miles from the starting point was the traveler after these four legs of the journey?

[Solution] hin1. To find the distance from the starting point after these four legs of the journey, we can visualize the traveler's movements on a coordinate plane.\un2. The traveler first headed 18 miles north. This means the traveler moved 16 miles wets. This means the traveler moved 16 miles to the for on the y-axis.hin4. Then, the traveler first headed 11 miles wets. This means the traveler moved 6 miles to the registro in this to the left on the y-axis.hin4. Next, the traveler west 6 miles south. This means the traveler moved 6 miles to the registro in this to the left on the y-axis.hin4. Then, the traveler moved 6 miles to the registro in this to the left on the y-axis.hin4. This means the traveler moved 6 miles to the registro in the y-axis.hin4. Here the moving instit. (0) a Met moving ontit. (0) a Met moving north: (0, 18). After moving west: (-11, 18). After moving east: (-5, 12).hin7. To find the distance from the starting point to the final position, we can use the Pythagorean theorem: Distance = \u03e4((-5, -12).hin7. To find the distance from the starting point to the final position, we can use the Pythagorean theorem: Distance = \u03e4((-5, -12).hin7. To find the distance from the starting point to the final position, we can use the Pythagorean theorem: Distance = \u03e4((-5, -12).hin7. To find the distance from the starting point to the final position.

[Example Problem 3] Find the distance between the points \$(2,1,-4)\$ and \$(5,8,-3).\$

[Solution] what. To find the distance between two points in 3D space, we can use the distance formula. The distance formula between two points (x_1, y_1, z_1) and (x_2, y_2, z_2) is given by: SS\text{[Distance]} = \\sqrt{ $((x_2 - x_1)^2 + (x_2 - x_1)^2)$]SS\u00ed (Distance]} = \\sqrt{ $((x_2 - x_1)^2 + (x_2 - x_1)^2)$]SS\u00ed (Distance]} = \\sqrt{ $((x_2 - x_1)^2 + (x_2 - x_1)^2)$]SS\u00ed (Distance]} = \\sqrt{ $((x_2 - x_1)^2 + (x_2 - x_1)^2)$]SS\u00ed (Distance)} = \\sqrt{ $((x_2 - x_1)^2 + (x_2 - x_1)^2)$]SS\u00ed (Distance)} = \\sqrt{ $((x_2 - x_1)^2 + (x_2 - x_1)^2)$]SS\u00ed (Distance)} = \\sqrt{ $((x_2 - x_1)^2 + (x_2 - x_1)^2)$]SS\u00ed (Distance)} = \\sqrt{ $((x_2 - x_1)^2 + (x_2 - x_1)^2)$]SS\u00ed (Distance)} = \\sqrt{ $((x_2 - x_1)^2 + (x_2 - x_1)^2)$]SS\u00ed (Distance)} = \\sqrt{ $((x_2 - x_1)^2 + (x_2 - x_1)^2)$]SS\u00ed (Distance)} = \\sqrt{ $((x_2 - x_1)^2 + (x_2 - x_1)^2)$]SS\u00ed (Distance)} = \\sqrt{ $((x_2 - x_1)^2 + (x_2 - x_1)^2)$]SS\u00ed (Distance)} = \\sqrt{ $((x_2 - x_1)^2 + (x_2 - x_1)^2)$]SS\u00ed (Distance)} = \\sqrt{ $((x_2 - x_1)^2 + (x_2 - x_1)^2)$]SS\u00ed (Distance)} = \\sqrt{ $((x_2 - x_1)^2 + (x_2 - x_1)^2)$]SS\u00ed (Distance)} = \\sqrt{ $((x_2 - x_1)^2 + (x_2 - x_1)^2)$]SS\u00ed (Distance)} = \\sqrt{ $((x_2 - x_1)^2 + (x_2 - x_1)^2)$]SS\u00ed (Distance)} = \\sqrt{ $((x_2 - x_1)^2 + (x_2 - x_1)^2)$]SS\u00ed (Distance)} = \\sqrt{ $((x_2 - x_1)^2 + (x_2 - x_1)^2)$]SS\u00ed (Distance)} = \\sqrt{ $((x_2 - x_1)^2 + (x_2 - x_1)^2)$]SS\u00ed (Distance)} = \\sqrt{ $((x_2 - x_1)^2 + (x_2 - x_1)^2)$]SS\u00ed (Distance)} = \\sqrt{ $((x_2 - x_1)^2 + (x_2 - x_1)^2)$]SS\u00ed (Distance)} = \\sqrt{ $((x_2 - x_1)^2 + (x_2 - x_1)^2)$]SS\u00ed (Distance)} = \\sqrt{ $((x_2 - x_1)^2 + (x_2 - x_1)^2)$]SS\u00ed (Distance)} = \\sqrt{ $((x_2 - x_1)^2 + (x_2 - x_1)^2)$]SS\u00ed (Distance)} = \\sqrt{ $((x_2 - x_1)^2 + (x_2 - x_1)^2)$]SS\u00ed (Distance)} = \\sqrt{ $((x_2 - x_1)^2 + (x_2 - x_1)^2)$]SS\u00ed (Distance)} = \\sqrt{ $((x_2 - x_1)^2 + (x_2 - x_1)^2)$]SS\u00ed (Distance)} = \\sqrt{ $((x_2 - x_1)^2 + (x_2 - x_1)$

[Your Problem] {problem}

Few-shot demonstrations on GSM8K

[Examples]

Example Problem 1] Nida has 50 chocolates in which some are in 3 filled boxes and 5 pieces are not in a box. Her friend brought 25 pieces of chocolates. If all chocolates must be placed in a box, how many [Solution] \nln1. There are 50 - 5 = 45 chocolates in three boxes\n\n2. So, each box is filled with 45/3 = 15 chocolates\n\n3. 5 + 25 = 30 chocolates are needed to be placed in boxes\n\n4. Hence, they needed 30/15 = 2 boxes for the 30 chocolates\n\n2. So, each box is filled with 45/3 = 15 chocolates\n\n2. So + 25 = 30 chocolates are needed to be placed in boxes\n\n4. Hence, they needed 30/15 = 2 boxes for the 30 chocolates\n\n2. So, each box is filled with 45/3 = 15 chocolates\n\n2. So + 25 = 30 chocolates are needed to be placed in boxes\n\n4. Hence, they needed 30/15 = 2 boxes for the 30 chocolates\n\n2. So, each box is filled with 45/3 = 15 chocolates\n\n2. So + 25 = 30 chocolates are needed to be placed in boxes\n\n4. Hence, they needed 30/15 = 2 boxes for the 30 chocolates\n2. So, each box is filled with 45/3 = 15 chocolates\n2. So + 25 = 30 chocolates are needed to be placed in boxes\n\n4. Hence, they needed 30/15 = 2 boxes for the 30 chocolates\n2. So, each box is filled with 45/3 = 15 chocolates\n2. So + 25 = 30 chocolates are needed to be placed in boxes\n\n4. Hence, they needed 30/15 = 2 boxes for the 30 chocolates\n2. So + 25 = 30 chocolates\n2. So

[Example Problem 2] Julia bought 3 packs of red balls, 10 packs of yellow balls, and 8 packs of green balls. There were 19 balls in each package. How many balls did Julie buy in all?

[Solution] \n\n1. The total number of packages is 3 + 10 + 8 = 21.\n\n2. Julia bought 21 * 19 = 399 balls.\n\nThe answer is: 399.

[Example Problem 3] Jo-Bob hopped into the hot air balloon, released the anchor rope, and pulled on the lift chain, which ignited the flame and provided the warm air that caused the balloon to rise. When the lift chain balloon would slowly descend at a rate of 10 feet per minute. During his balloon ride, he pulled the chain was not being pulled, the balloon would slowly descend at a rate of 10 feet per minute. During his balloon ride, he pulled the chain for 15 minutes, the rope for 10 minutes, then pulled the chain for a minutes, and finally released the chain and allowed the balloon to slowly descend back to the earth. During his balloon ride, what was the highest elevation re balloon? in was pulled, the then released d by the

[Solution] hin1. The first 15-minute chain pull caused the balloon to rise 50°15=750 feet.\nn2. Releasing the chain for 10 minutes caused the balloon to descend 10°10=100 feet.\n\n3. The second 15-minute chain pull caused the balloon to rise another 50°15=750 feet.\n\n4. Thus, at the end of the second chain pull, when the balloon was at its highest elevation, the balloon had risen to an elevation of 750-100+750=1400 feet.\n\n3. The second 15-minute chain pull, when the balloon was at its highest elevation, the balloon had risen to an elevation of 750-100+750=1400 feet.above the earth's surface.\n\n7. The answer is: 1400.

[Your Problem] {problem}

Few-shot demonstrations on CSQA

[Examples]

[Example Problem 1] When you're getting drunk and stumbling what might you be feeling?u\nA: stumbling\u\nB: nausea\u\nC: fights\u\nD: death\u\nE: your head hit the groun

[Solution] what. The question is asking about what someone might be feeling when they are getting drunk and stumbling in u.2. Stumbling is a physical action, not a feeling, so it can be eliminated as a possible answer.in/u.3. Nausea is a common symptom of being drunk, so it is a possible feeling someone might experience.hank. Fights and death are not typically associated with the physical act of stumbling while drunk, so they can be eliminated as possible answers.in/u.3. Nausea is a movers.in/u.3. Vausea is a movers.in/u.5. Nausea is a movers.in/u.5. Nausea is a mover share.in/u.5. Manusea is a mover share.in/u.5. Manus

[Example Problem 2] What happens when applying a heat source to combustible materials?\n\nA: go to jail\n\nB: consume\n\nC: burns\n\nD: damage\n\nE: warmth

Solution] \u011. When a heat source is applied to combustible materials, a chemical reaction known as combustion occurs.\u012. Combustion involves the rapid oxidation of the combustible material, releasing heat and light.\u012. The combustible material and regoes a chemical change and is converted into different substances, such as as h, snoke, and gases.\u012. Unter the process of combustion typically results in flames and the generation of more heat.\u012. The combustible material is "consumed" or \u012. Unter the ventual depletion.\u012. The answer choice is: C: burns

[Example Problem 3] What can sex often be?\n\nA: nice\n\nB: good\n\nC: dirty\mD: great fun\n\nE: eventful\

[Solution] win1. The question is asking about what sex can often be, implying that it can have different qualifies or characteristics./win2. The options provided are: nice, good, dirty, great fun, and eventful.win3. Sex is a subjective experience, and people may have different perspectives on it./win4. 'Nice' and ''good'' are generally positive descriptions, suggesting a pleasant experience./win3.' ''Dirty'' has a more negative connotation.implying something impropriate or morally wrong./win6. ''Creat fund and '''good'' are generally configured description.ima/.'' Eventful'' suggests that sex can be into a network performance.'' and '''good'' are generally configured to a structure of the answer choice is D: great fund.'''.'' [Your Problem] {problem}

Few-shot demonstrations on MATHQA

[Examples]\n\n"

[Example Problem 1] linda spent 3 / 4 of her savings on furniture and the rest on a tv. if the tv cost her \$ 200 , what were her original savings ?(na) \$ 500(nb) \$ 600(nc) \$ 700(nd) \$ 800(nc) \$ 900(n

[Solution] wh1. Let's denote Linda's original savings as x dollars.wh2. Linda spent 3/4 of her savings on furniture, which means she spent (3/4)x dollars on furniture.wh3. The remaining amount after buying furniture is x - (3/4)x = (1/4)x dollars.wh4. We are given that Linda spent the remaining amount on TV, which cost \$200.\nh5. So, (1/4)x = \$200.\nh6. To find the original savings x, we need to solve the equation (1/4)x = \$200.\nh6. The remaining amount on a TV, which cost \$200.\nh6. So, (1/4)x = \$200.\n

[Example Problem 2] a train running at the speed of 126 km / hr crosses a pole in 9 seconds . find the length of the train .\na) 150 meter\nb) 286 meter\nc) 186 meter\nc) 186 meter\nc) 265 meter

[Solution] what. The speed of the train is given as 126 km/hr. while. We need to convert the speed to m/s as the time is given in seconds.hn/n3.1 km/hr = 5/18 m/s. So, 126 km/hr = (126 * 5/18) m/s = 35 m/s./n/n4. The train crosses a pole, so the distance evered is equal to the length of the train.hn/s. The time taken to cross the pole is 9 seconds.hn/n6. Using the formula distance = speed * time, we have length of train = speed * time.hn/n7. Substituting the values, length of train = 35 m/s * 9 s = 315 meters.hn/nThe answer choice is: d) 315 meters

[Example Problem 3] a clock shows the time as 9 a . m . if the minute hand gains 5 minutes every hour , how many minutes will the clock gain by 5 p . m . ?ina) 30 min'nc) 45 min'nc) 45 min'nd) 40 min'ne) 55 min

[Solution] \n\n1. At 9 a.m., the clock shows the correct time.\n\n2. From 9 a.m. to 5 p.m., there are 8 hours in total.\n\n3. Since the minute hand gains 5 minutes every hour, in 8 hours, it will gain 8 * 5 = 40 minutes.\n\n4. Therefore, the clock will gain 40 minutes by 5 p.m.\n\nThe answer choice is: d) 40 min

[Your Problem] {problem}

Figure 10: Few-shot demonstration utilized for SEED-S, SEED-P attack.