Yutong Xie* yutxie@umich.edu University of Michigan Ann Arbor, Michigan, USA

Hua Xu hua.xu@yale.edu Yale University New Haven, Connecticut, USA

Abstract

Artificial Intelligence has proven to be a transformative tool for advancing scientific research across a wide range of disciplines. However, a significant gap still exists between AI and scientific communities, limiting the full potential of AI methods in driving broad scientific discovery. Existing efforts in bridging this gap have often relied on qualitative examination of small samples of literature, offering a limited perspective on the broader AI4Science landscape. In this work, we present a large-scale analysis of the AI4Science literature, starting by using large language models to identify scientific problems and AI methods in publications from top science and AI venues. Leveraging this new dataset, we quantitatively highlight key disparities between AI methods and scientific problems in this integrated space, revealing substantial opportunities for deeper AI integration across scientific disciplines. Furthermore, we explore the potential and challenges of facilitating collaboration between AI and scientific communities through the lens of link prediction. Our findings and tools aim to promote more impactful interdisciplinary collaborations and accelerate scientific discovery through deeper and broader AI integration.

Keywords

AI for Science, Large-Scale Literature Analysis, Link Prediction

1 Introduction

The 2024 Nobel Prizes in Physics and Chemistry were both awarded to Artificial Intelligence (AI) researchers. In particular, the developers of AlphaFold [9] were recognized for their groundbreaking work, which is based on the Transformer network and has revolutionized the prediction of protein structures, providing a transformative approach to solving complex biological problems. This is just one example of how AI has emerged as a powerful tool to facilitate scientific research across various disciplines [8, 11, 15, 31, 34].

However, despite the transformative potential of using AI for advancing scientific research (AI4Science), a considerable gap persists between AI and scientific communities, hindering the full exploitation of AI for scientific discovery. On one side, advanced AI methodologies might remain mysterious or underutilized by scientists; on the other side, AI researchers may lack awareness of the Yijun Pan* panyijun@umich.edu University of Michigan Ann Arbor, Michigan, USA

Qiaozhu Mei qmei@umich.com University of Michigan Ann Arbor, Michigan, USA

specific challenges and potential applications in scientific domains, missing the opportunities for interdisciplinary collaborations.

Existing efforts to identify and bridge this gap have predominantly involved qualitative reviews of AI's application in science [11, 31], particularly in specialized areas like drug discovery and materials science [8, 15, 34]. Based on qualitative examination of small samples of literature, these reviews often rely on heuristic insights from domain experts to suggest potential uses of AI in solving scientific problems. While valuable, such focused reviews are limited in providing a comprehensive and diverse perspective on the AI4Science landscape.

While recent research from the Science of Science community has conducted larger-scale studies that quantify AI's impact on publications in scientific fields [5, 6], they often heavily rely on established scientific taxonomies in "AI-heavy" fields. There remains a lack of delivering a holistic, dynamic, and data-driven overview of AI4Science. Such analysis is crucial for understanding the barriers and identifying new opportunities for deep engagement of fast-evolving AI methodology in scientific research.

In this work, we aim to depict the AI4Science landscape via a large-scale and comprehensive analysis of relevant literature in both scientific and AI communities over the past decade. We start by using large language models (LLMs) to identify the scientific problems and AI methods addressed in publications from top science and AI venues, through which we assemble a novel and balanced AI4Science dataset to analyze the role of AI in scientific research (Sec. 3). Then with projection maps (Fig. 1) and a bipartite graph (Fig. 2) constructed from this dataset, we quantitatively reveal the discrepancies between AI and science, leading to several key findings and implications (Sec. 4). Finally, through the lens of link prediction, we demonstrate the potential and challenges in advancing the bridge between AI and science (Sec. 5). We anticipate that our findings and tools will foster more effective interdisciplinary collaborations, ultimately accelerating scientific discovery through a more diverse and deeper integration of AI methods.

2 Related Work

2.1 Qualitative Literature Reviews of AI4Science

To identify potential applications of AI techniques in science, researchers typically turn to qualitative literature reviews of relevant papers. These reviews include general explorations of AI's usage

^{*}These authors contributed equally to this work.



Last decade publications

- Scientific journals
- Al conferences



LLM extraction
Scientific problems
Al methods



Example Publication (AlphaFold)

Title: Highly accurate protein structure prediction with AlphaFold

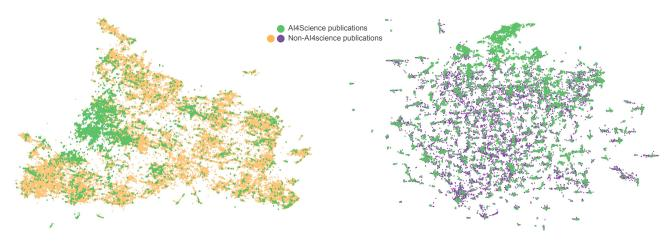
Abstract: Proteins are essential to life, and understanding their structure can facilitate a mechanistic understanding of their function. Through an enormous experimental effort, the structures of around 100,000 unique proteins have been determined, but this represents a small fraction of the billions of known protein sequences. Structural coverage is bottlenecked by the months to years of painstaking effort required to determine a single protein structure. Accurate computational approaches are needed to address this gap and to enable large-scale structural bioinformatics. Predicting the three-dimensional structure that a protein will adopt based solely on its amino acid sequence—the structure prediction component of the 'protein folding problem'—has been an important open research problem for more than 50 years. Despite recent progress, existing methods fall far short of atomic accuracy, especially when no homologous structure is available. Here we provide the first computational amethod that can regularly predict protein structures with atomic accuracy even in cases in which no similar structure is known. We validated an entirely redesigned version of our neural network-based model, AlphaFold, in the challenging 14th Critical Assessment of protein Structure Prediction (CASP14), demonstrating accuracy competitive with experimental structures in a majority of cases and greatly outperforming other methods. Underpinning the latest version of AlphaFold is a novel machine learning approach that incorporates physical and biological knowledge about protein structure, leveraging multi-sequence alignments, into the design of the deep learning algorithm.

Scientific Problem

Extraction (p.): Protein structure prediction. The challenge of accurately predicting the three-dimensional structure that a protein will adopt based solely on its amino acid sequence, which has implications for understanding protein function and addressing the large gap between known protein sequences and experimentally determined structures. **Cluster label** (P): Protein Structure and Design

Al Method

Extraction (m): Neural network-based model. A computational model that uses a network of algorithms inspired by the way the human brain operates to analyze and predict outcomes based on input data, employing deep learning techniques to improve the accuracy of predictions. Cluster label (*M*): Neural Networks Al Usage Extraction (*ui*): The method is utilized to predict protein structures by processing amino acid sequences and leveraging various forms of biological and physical knowledge to achieve high accuracy in predictions.



(a) Scientific problems (123,773 extractions, 369 clusters).

(b) AI methods (35,552 extractions, 345 clusters).

Figure 1: Illustration of the AI4Science dataset: (1) LLM-based extraction of scientific problem p_i , AI method m_i , and AI usage u_i from an example publication. (2) 2D projections of the extracted scientific problems $\{p_i\}$ and AI methods $\{m_i\}$. Each dot represents a publication, with coordinates obtained by reducing the dimensionality of the problem/method embeddings. (a) Green dots correspond to *AI4Science* work, where AI is utilized to address scientific problems; Orange dots are papers addressing scientific problems with non-AI techniques; (b) Purple dots indicate using AI to address non-scientific problems. The visualizations reveal a noticeable discrepancy in the distribution of *AI4Science* work (green) versus *non-AI4Science* work (orange and purple) in both the problem and method spaces.

across various scientific domains [11, 31], as well as more focused examinations in specific fields such as drug discovery [2, 4, 15, 21], materials design [8, 13, 23], and social sciences [34].

While these reviews provide valuable insights, they often rely on interdisciplinary experts to manually identify and categorize scientific problems and potential AI methods, limiting their scope. Such an approach often could not offer a comprehensive and datadriven overview of the broader "AI4Science" landscape.

2.2 Quantitative Literature Analysis

In addition to heuristic and qualitative literature reviews, a few recent papers from the Science of Science community have focused on quantitatively analyzing the AI4Science publications. For instance, Gao and Wang [6] examined how AI benefits scientific research, finding that AI use is prevalent across various scientific disciplines, and that papers incorporating AI tend to receive a citation advantage. Similarly, Duede et al. [5] explored AI's engagement in different fields, uncovering an "oil-and-water" phenomenon –

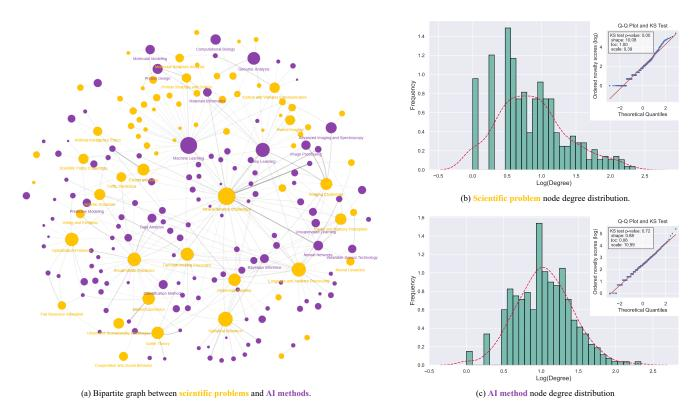


Figure 2: The AI-Science bipartite graph and node distributions. (a) The bipartite graph with scientific problem clusters and AI method clusters as nodes. The size of each node corresponds to its unweighted degree, representing the number of AI methods applied to a scientific problem, or the number of scientific problems that applied an AI method. For clarity, we omit edges representing fewer than five publications, and isolated nodes are removed thereafter. The distribution of links indicates an imbalanced connectivity. (b-c) The degree of AI method nodes follows a log-normal distribution, and the degree distribution of scientific problem nodes is even more heavily tailed, suggesting the existence of "hubs" in linking AI and science.

Notation	Value
-	2014-2024
N	159,295
$ \{p_i\} $	123,773
$ \{P_i\} $	369
$ \{m_i\} $	35,522
$ \{M_i\} $	345
$ \{u_i\} $	35,522
-	7,024
	$ \begin{array}{c} - \\ N \\ \{p_i\} \\ \{P_i\} \\ \{m_i\} \\ \{M_i\} \end{array} $

Table 1: AI4Science dataset $\mathcal{D} = \{(p_i, P_i, m_i, M_i, u_i)\}_{i=1}^N$.

while AI-engaged work is spreading across disciplines, it does not integrate well with non-AI-engaged work within each specific field.

Although these studies offer valuable insights into AI4Science, they primarily focus on areas where AI and science are already "blended" effectively, and overlook the broader and underexplored parts of the landscape. As a result, these approaches often fail to offer insights into the disparities between AI and scientific communities. In contrast, our work offers a more comprehensive view of the AI4Science landscape by showing and quantifying the connections and gaps between scientific problems and AI methods, as well as insights to uncover potential collaborations.

3 A New Dataset of AI4Science

A major challenge in understanding the disparities and potential of AI4Science is the lack of a comprehensive, balanced dataset. Existing literature data are often biased toward success stories, such as areas where AI and science are already deeply intertwined. Or they reflect the perspective of either the scientific or AI communities, but not both. For example, the AI methods discussed in the scientific literature may not represent the full range of advancements in AI, while the scientific applications explored in AI literature may fail to capture the nuances and challenges of real-world scientific problems. We take the initiative to create a broad and balanced literature dataset to provide a wide-angled lens for understanding AI4Science research.

3.1 Curation of AI4Science Literature

We collect publications from leading science and AI venues to offer a balanced view from both communities:

- For science domains, we include three top multidisciplinary journals that represent cutting-edge and high-quality research (*Nature, Science,* and *PNAS*) and two of their subjournals (*Nature Communications,* and *Science Advances*).
- For AI communities, we include six top conferences from the list of CSRankings.org, comprising two AI-focused venues (AAAI,

IJCAI), three machine learning venues (*ICLR*, *ICML*, *NeurIPS*), and the *Web Conference* (*WWW*) as a venue of applied AI research.

Our data spans the past decade, from 2014 to 2024, including a total of 159,295 publications from both AI and science venues. More details of the data curation process can be found in Appendix A.1.

3.2 Extracting Scientific Problems and AI Methods with LLMs

To understand how AI is applied to science, we need to extract paired entries of scientific problems and AI solutions from relevant publications. Traditionally, this is accomplished through literature reviews and surveys which involve manual examinations of small samples of papers [11, 31], a labor-intensive and time-consuming process. Recent quantitative studies in the Science of Science field have started using metadata entries, such as keywords, to identify AI usage and categorize scientific topics [5, 6]. While this method enables larger-scale analysis, it offers only a coarse-grained view, potentially missing the nuanced details of scientific problems and AI methods. Additionally, it can suffer from issues such as incomplete data entries, limiting the effectiveness of analysis.

In contrast, our work leverages large language models (LLMs) to extract detailed descriptions of scientific problems and AI methods from publication titles and abstracts, allowing for a more nuanced, scalable, and data-driven analysis. Such LLM-based extraction techniques have also been employed in recent studies for extracting aspects from scientific literature, such as Zhang et al. [36].

Particularly, for each publication of interest, we use OpenAI GPT-40 mini to extract the following three key aspects:

- **Scientific Problem** (*p_i*): The primary scientific problem addressed in the paper, including both a keyword or keyphrase summarizing the problem and a detailed definition.
- AI Method (*m_i*): The main AI method applied in the paper, including a keyword or keyphrase summarizing the method and a detailed description.
- AI Usage (*u_i*): A detailed explanation of how the AI method is specifically applied to the scientific problem.

It is possible that a publication did not address a scientific problem or did not use an AI method, in which case the corresponding field(s) would remain empty. If a paper addresses a scientific problem using an AI method – i.e., p_i , m_i , and u_i are all non-empty – it is considered as an *AI4Science* work. Figure 1 presents an example of the extraction results of an AI4Science publication.

To assess the reliability of GPT extractions, we conducted a small-scale human evaluation on 100 papers. Each extraction record was reviewed by at least two annotators, resulting in an average accuracy of 91.0%. For more details on the extraction prompts, additional examples of the extracted data, and verification with human annotations, please refer to Appendix A.2.

3.3 Semantic Clustering of Scientific Problems and AI methods

One of the key differences between this new AI4Science dataset and the data used in existing studies [5, 6] is that our dataset contains detailed textual descriptions of the identified scientific problems and AI methods rather than pre-defined taxonomies, allowing for a deeper semantic analysis of their relationships.

To achieve this, we generate semantic embeddings for the scientific problems p_i , AI methods m_i , and AI usages u_i using the InstructorEmbedding model [25]. We then apply LargeVis [27] to project these high-dimensional embeddings into 2D coordinates. Next, HDBSCAN [3] is utilized to group similar scientific problems and AI methods. For each cluster, we use GPT-40 to summarize the main topic based on frequent keywords and samples of extraction results. This process results in 369 and 345 clusters respectively, with corresponding cluster labels P_i and M_i to each data point. Fig. 1 displays the 2D visualizations, and Fig. 4-5 in the Appendix presents the maps with cluster names annotated. Details of the process can be found in Appendix A.3.

Unlike directly using keywords or categorizations from publication metadata [5, 6], our approach employs a data-driven methodology. By using clustering and summarization, relevant AI methods discussed in both scientific and AI literature are grouped together, as are the scientific problems mentioned in both fields. This ensures greater consistency and generalizability of the data entries.

3.4 Dataset Overview and the Bipartite Graph

Through LLM-based extraction and semantic clustering, we form a comprehensive dataset, $\mathcal{D} = \{(p_i, P_i, m_i, M_i, u_i)\}_{i=1}^N$, which includes the scientific problems, AI methods, their corresponding cluster labels, and the usage of AI for science. The basic statistics of this dataset are listed in Table 1.

To better illustrate the connections between AI and science, we construct a bipartite graph based on the clusters. In this bipartite graph, scientific problem clusters and AI method clusters represent two types of nodes, and the publications act as edges connecting them. Formally, the graph is defined as $\mathcal{G} = (\mathcal{V}, \mathcal{E})$, where $\mathcal{V} = \{P_i\} \cup \{M_i\}$ and $\mathcal{E} = \mathcal{D}$. As shown in Fig. 2(a), the graph provides an intuitive visual representation of how AI is linked to scientific challenges and vice versa.

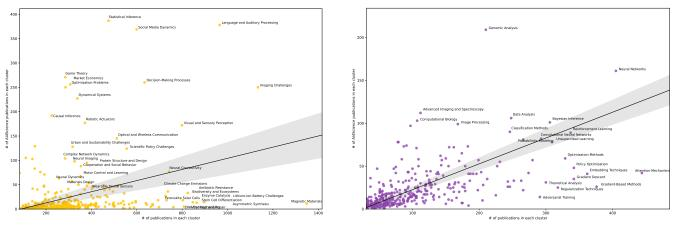
4 Discrepancy Between AI and Science

Both Fig. 1 and 2 show a noticeable pattern of discrepancy between AI and science. This section quantitatively assesses these disparities, providing a deeper understanding of the gaps.

4.1 Uneven Distribution of AI4Science Research

The projection maps in Fig. 1 illustrate the distribution of AI4Science work within the semantic spaces of scientific problems and AI methods (the **green** dots among **orange** and **purple** dots). The uneven distributions suggest that AI4Science work is heavily clustered in certain subareas, while sit remains underrepresented in wide ranges of both the problem and the method spaces.

In Fig. 3, we plot the clusters of scientific problems and AI methods, showing the relation between cluster sizes and the presence of AI4Science publications within each cluster. The slopes of the regression lines represent the average proportions of AI4Science work in the literature of each scientific problem cluster or AI method cluster. Clusters below the regression line indicate problems or



(a) Scientific problem clusters.

(b) AI method clusters.

Figure 3: Scientific problem clusters (a) and AI method clusters (b) are visualized as circles in the scatter plots. In both plots, the *x*-axis represents the total number of publications in each cluster, while the *y*-axis reflects the number of interdisciplinary AI4Science publications in each cluster. Three outstanding points are skipped for clarity¹. The black lines show the regression results on the clusters. Clusters falling below the regression line highlight the *under-investigated* regions, where the integration of AI and science remains limited. These areas represent potential opportunities for further interdisciplinary collaboration.

Node type	Partition	Avg. Deg.
Scientific problem	All nodes	15.7
clusters (n=369)	Well-investigated	63.2
	Under-investigated	6.3
AI method	All nodes	16.5
clusters (n=345)	Well-investigated	29.2
	Under-investigated	8.5

Table 2: Average degree of nodes in the bipartite graph.

AI methods in which the integration of AI4Science is underrepresented (noted the *under-investigated* regions), suggesting potential opportunities for further interdisciplinary collaboration.

Under-investigated scientific problems. In the bottom-right section of Fig. 3(a), below the regression line, several scientific problem clusters are highlighted as being rarely addressed by AI techniques. Notable examples include *Magnetic Materials, Asymmetric Synthe*sis, Lithium-Ion Battery Challenges, Antibiotic Resistance, Stem Cell Differentiation, Viral Mechanisms, Climate Change Emissions, and Enzyme Catalysis. These scientific problems could benefit from more engagement of AI methods.

Under-investigated AI methods. Similarly, Fig. 3(b) reveals AI techniques that have not yet been widely applied to sciences, including: Attention Mechanism, Gradient-Based Methods/Gradient Descent, Embedding Techniques, Policy Optimization, Regularization Techniques, Theoretical Analysis, Adversarial Training, Contrastive Learning, and Variational Inference. These techniques could have been explored in a wider range of scientific applications.

4.2 Uneven Distribution of Bipartite Links

Fig. 2 reveals an uneven distribution of node sizes in the bipartite graph, indicating the presence of "hub" and "peripheral" nodes among both scientific problems and AI methods. This implies that certain scientific challenges and AI techniques play a central role in interdisciplinary AI4Science work, while others are less explored.

Quantitatively, *heavy-tailed* degree distributions are observed as visualized in Fig. 2(b-c). Specifically, the degrees for AI method nodes follow a log-normal distribution, while the degree distribution for scientific problem nodes exhibits an even heavier tail, though not as extreme as a power-law distribution. These findings support the idea that a small number of "hubs" are linked to a large variety of AI methods or scientific problems, while many other nodes remain peripheral to these interdisciplinary connections. Heavy-tailed distributions, particularly log-normals, are also commonly observed in other bipartite networks [30], such as documentterm graphs [32], and in collaborative networks [19, 26]. This suggests that the structure of the AI4Science bipartite graph reflects a general pattern of interdisciplinary and collaborative work.

Table 12 in the Appendix lists the "hubs" with the highest node degrees, representing the most interconnected scientific problems and AI methods. From the table, we observe that the scientific problems linked to the widest variety of AI methods are primarily computational or data-processing problems, such as: *Neural Network Challenges, Statistical Inference, Language and Auditory Processing.* These are followed by more domain-specific problems like: *Social Media Dynamics, Decision-Making Processes, Market Economics.* On the AI methods side, the techniques applied to the greatest number of scientific challenges include general methods such as: *Machine Learning, Deep learning, Neural Networks, Classification Methods, Data Analysis, Bayesian Inference.* In addition, there are specialized techniques tailored to scientific domains, including: *Genomic Analysis, Computational Biology, Protein Design, Molecular Modeling, Material Informatics.*

¹Three outstanding data points are skipped from the scatter plots for visualization clarity: *Neural Network Challenges* (838, 653) in (a), *Machine Learning* (601, 446) and *Deep Learning* (577, 308) in (b).

We further break down the node degree distribution based on cluster partitions. Specifically, we calculate the average node degree for well-investigated and under-investigated clusters, as identified earlier in Sec. 4.1. The statistics are listed in Table 2. We observe a higher average degree for well-investigated scientific problems and AI methods. This suggests that under-investigated regions not only have fewer AI4Science publications, but also exhibit a lesser variety, or limited connectivity in the bipartite graph.

4.3 Discrepancy Between the AI and Science Communities

Our dataset includes publications from both scientific journals and AI conferences, allowing us to explore how these two communities approach the integration of AI into science in distinct ways.

Table 13 lists the top clusters emphasized by each community. In terms of facilitating scientific discovery with AI, the science community places greater emphasis on challenges such as: Protein Structure and Design, Materials Design, Artificial Intelligence Ethics, and Single-Cell RNA Sequencing; In contrast, the AI community tends to focus more on areas like: Social Media Dynamics, Game Theory, Market Economics, etc. When it comes to applying AI methods to scientific problems, the two communities also show different preferences. In addition to general approaches like Machine Learning and Deep Learning, the science community frequently employs AI techniques specifically tailored for scientific challenges, such as: Genomic Analysis, Protein Design, and Computational Biology. In comparison, the AI community utilizes a broader range of general AI methodologies, covering diverse areas such as: Data Analysis, Game Theory, Causal Inference, Probabilistic Modeling, Reinforcement Learning, Optimization Methods, Generative Models, etc.

In addition, by comparing Table 13 with Table 12, we also find that the scientific problems addressed by the AI community, tend to be connected to a wider variety of AI methods. Similarly, AI methods frequently used by the science community are applied across a broader range of scientific challenges. Similarly, AI methods frequently used by the science community are also more likely to be applied across a broader range of scientific challenges. This highlights the discrepancy between the two communities, where the science community engages with a limited range of AI methods compared to the AI community, and vice versa.

The distribution of AI4Science work published in scientific journals and AI conferences in the semantic maps (Fig. 6 in the Appendix) also illustrates the different focuses of these two communities.

4.4 Findings and Implications

Through our analysis of the distribution of AI4Science work, bipartite graph node degrees, and the discrepancies between the AI and science communities, we derive the following key findings:

- (F1) Different AI and science subdomains exhibit varying degrees of engagement in AI4Science research, leaving a substantial number of scientific problems and AI methods underinvestigated in the collaboration context (Sec. 4.1);
- (F2) The connectivity between scientific problems and AI methods is highly imbalanced, with certain nodes acting as "hubs" while other peripheral nodes are less connected (Sec. 4.2);

(F3) The science and AI communities take distinct approaches to integrate AI into scientific research, prioritizing different problems and methods (Sec. 4.3).

These key findings lead to two important implications for fostering a wider and deeper exploration of AI4Science:

- (I1) More attention should be directed toward exploring the underinvestigated areas, incorporating a broader range of scientific challenges and AI techniques into the AI4Science landscape.
- (I2) Efforts should be made to discover new connections between AI and science, uncovering innovative ways to apply AI methods to scientific research.

5 Bridging AI and Science: Through the Lens of Link Prediction

Building on the findings and implications above, we delve deeper into the potentials and challenges of advancing the connections between AI and science from the perspective of link prediction.

5.1 Methodology

In the curated AI4Science dataset $\mathcal{D} = \{(p_i, P_i, m_i, M_i, u_i)\}_{i=1}^N$, the extracted and clustered scientific problems $\{p_i\}$ and $\{P_i\}$, as well as AI methods $\{m_i\}$ and $\{M_i\}$, represent the respective landscapes of these two domains. The AI4Science publications, along with their descriptions of AI usage $\{u_i\}$, highlight the connections between scientific challenges and AI methods. To model these connections, we employ the link prediction formulation.

Data. We split the data into training and test sets based on publication dates. The training set includes papers published between 2014 and 2022 (5,829 AI4Science publications), which are used for training models, retrieving data points for generation augmentation, and identifying well/under-investigated areas, as illustrated in Fig. 3. The testing set consists of publications from 2023 and 2024 (1,195 AI4Science publications), serving as the ground truth for evaluating link prediction models. The statistics are provided in Table 14 in the Appendix. It is important to note that the analyses prior to this section involve the full AI4Science dataset, spanning the period from 2014 to 2024.

Model and evaluation. We employ two types of models to predict links between scientific problems and AI methods. The first category includes conventional bipartite link prediction models [16], such as those based on the Katz index [10] and node2vec embeddings [7]. Formally, given a source node P_i (or M_i) in the bipartite graph, we predict K potential target nodes for linking. We then compare the predicted set with the ground truth target node set and report Precision, Recall, and F1 scores @K [1, 35]. The bipartite graph is constructed and the models are trained using only the training data, with evaluation performed on the testing data. Please note that existing links may also be counted in constructing the ground truth set, because a new AI4Science work may reuse an existing connection between a scientific problem and an AI method.

In addition to conventional link prediction, we utilize a large language model (LLM) for generative predictions. Specifically, given a scientific problem p_i from cluster P_i , we generate potential AI methods m_i that could be applied. These generated texts are then

Setting	Method		Prec	ision			Ree	call			F	1	
		@1	@3	@5	@10	@1	@3	@5	@10	@1	@3	@5	@10
	Katz index	0.430	0.335	0.320	0.272	0.093	0.223	0.311	0.450	0.153	0.267	0.315	0.339
$\mathrm{Sci} \rightarrow \mathrm{AI}$	Node2vec	0.988	0.836	0.719	0.530	0.259	0.505	0.625	0.765	0.411	0.630	0.669	0.626
	LLM+RAG	0.326	0.216	0.200	0.140	0.058	0.096	0.129	0.150	0.099	0.132	0.157	0.145
	LLM+Graph	0.541	0.594	0.530	0.437	0.137	0.311	0.419	0.558	0.218	0.408	0.468	0.490
	Katz index	0.485	0.402	0.362	0.291	0.095	0.205	0.262	0.344	0.160	0.271	0.304	0.316
$AI \rightarrow Sci$	Node2vec	0.997	0.904	0.837	0.717	0.197	0.371	0.470	0.622	0.329	0.526	0.602	0.666
	LLM+RAG	0.368	0.293	0.267	0.210	0.036	0.057	0.077	0.098	0.066	0.096	0.120	0.133
	LLM+Graph	0.458	0.316	0.300	0.201	0.068	0.113	0.163	0.152	0.118	0.167	0.211	0.173
			Table 2.	T : 1			f .j:ff	anont m	a dala				

Table 3: Link prediction results of different models.

		@1	~ ~			Recall			F1				
		e i	@3	@5	@10	@1	@3	@5	@10	@1	@3	@5	@10
	Well-investigated	1.000	0.980	0.922	0.799	0.115	0.295	0.417	0.606	0.207	0.453	0.574	0.689
$i \rightarrow AI$	Under-investigated	0.960	0.726	0.535	0.310	0.392	0.734	0.841	0.928	0.557	0.730	0.654	0.465
	Well-investigated	0.996	0.956	0.916	0.807	0.126	0.293	0.414	0.616	0.224	0.448	0.571	0.699
\rightarrow Sci	Under-investigated	0.978	0.651	0.481	0.284	0.560	0.836	0.918	0.978	0.712	0.732	0.631	0.440
	Well-investigated	0.422	0.271	0.247	0.189	0.031	0.054	0.074	0.102	0.057	0.090	0.113	0.132
$i \rightarrow AI$	Under-investigated	0.240	0.178	0.157	0.111	0.081	0.149	0.182	0.224	0.121	0.162	0.169	0.148
	Well-investigated	0.344	0.259	0.267	0.206	0.027	0.053	0.076	0.098	0.050	0.088	0.118	0.133
\rightarrow Sci	Under-investigated	0.188	0.115	0.089	0.066	0.090	0.140	0.159	0.167	0.122	0.126	0.114	0.095
	→ Sci → AI	Well-investigated → Sci Under-investigated Well-investigated Well-investigated → AI Under-investigated Well-investigated Well-investigated → Sci Under-investigated	Well-investigated0.996 \rightarrow SciUnder-investigated0.978Well-investigated0.422 \rightarrow AIUnder-investigated0.240Well-investigated0.344 \rightarrow SciUnder-investigated0.188	Well-investigated 0.996 0.956 \rightarrow SciUnder-investigated 0.978 0.651 Well-investigated 0.422 0.271 \rightarrow AIUnder-investigated 0.240 0.178 Well-investigated 0.344 0.259 \rightarrow SciUnder-investigated 0.188 0.115	Well-investigated 0.996 0.956 0.916 \rightarrow SciUnder-investigated 0.978 0.651 0.481 Well-investigated 0.422 0.271 0.247 \rightarrow AIUnder-investigated 0.240 0.178 0.157 Well-investigated 0.344 0.259 0.267 \rightarrow SciUnder-investigated 0.188 0.115 0.089	$\begin{array}{c ccccc} & Well-investigated & {\bf 0.996} & 0.956 & 0.916 & 0.807 \\ & Under-investigated & 0.978 & 0.651 & 0.481 & 0.284 \\ & Well-investigated & {\bf 0.422} & 0.271 & 0.247 & 0.189 \\ & \rightarrow AI & Under-investigated & 0.240 & 0.178 & 0.157 & 0.111 \\ & Well-investigated & {\bf 0.344} & 0.259 & 0.267 & 0.206 \\ & \rightarrow Sci & Under-investigated & 0.188 & 0.115 & 0.089 & 0.066 \\ \end{array}$	$\begin{array}{c ccccccccccccccccccccccccccccccccccc$	$\begin{array}{c ccccccccccccccccccccccccccccccccccc$	$\begin{array}{c ccccccccccccccccccccccccccccccccccc$	$\begin{array}{c c c c c c c c c c c c c c c c c c c $	$ \begin{array}{c c c c c c c c c c c c c c c c c c c $	$ \begin{array}{c c c c c c c c c c c c c c c c c c c $	$\begin{array}{c c c c c c c c c c c c c c c c c c c $

Table 4: Link prediction results on well- and under-explored regions.

mapped to cluster labels M_i through embedding similarity matching. Similarly, given an AI method m_i , we can generate potential scientific problems p_i that it could address. We use the OpenAI gpt-3.5-turbo-0125 model as the generator. Since this model's knowledge is current up to September 2021, there is no risk of data leakage. The prediction process is further enhanced by retrieving similar papers from the training set using retrieval-augmented generation (RAG) [12].

While we can use large language models for generative predictions leveraging embedding similarity matching, the large language model is only exposed to a small neighborhood of literature through RAG and has no access to the higher-level linked bipartite graph structure. Thus, we include results where the entire graph (training links) is provided to the model. Given a scientific problem cluster P_i , all possible AI method clusters M and past links between the clusters, we directly generate AI method cluster labels M_i . Similarly, given a AI methods cluster M_i , all possible scientific problem clusters P and past links between the clusters, we directly generate scientific problem cluster labels P_i .

For more detailed descriptions of the models and evaluation metrics, please refer to Appendix C.

5.2 Overall Link Prediction Results

Table 3 presents models' performances on the test data, where conventional link prediction methods show strong results in both Precision and Recall. Particularly, while both Katz and node2vec rely on suggesting similar nodes to link, node2vec outperforms Katz, suggesting the underlying mechanism connecting scientific problems and AI methods goes beyond homophily in the local neighborhood and potentially considers the broader structures of the AI4Science network.

Notably, the LLM+RAG approach lags behind conventional link prediction methods, emphasizing the challenge of generative link prediction at the individual paper level. A potential explanation is that, unlike node-level link prediction in a bipartite graph, LLMs struggle to obtain a comprehensive global view of the AI4Science landscape, even with the aid of RAG. This implies the benefit of considering the global bipartite graph structures and the opportunity to build knowledge graphs in the AI4Science domain to help LLMs better understand the broader context.

This is further elaborated by the results for LLM+Graph, where the model is provided with global bipartite graph structure. LLM+Graph outperforms LLM+RAG, suggesting that LLM benefits from bipartite linked graph information. Moreover, LLM+Graph achieves comparable results with Katz index, which implies LLM's ability to understand graph-level features and make informed link predictions.

Nevertheless, LLM+RAG offers a unique advantage: it can generate detailed ideas in texts for AI4Science applications. Table 19 in the appendix reports evaluation results on text generation metrics, where LLM+RAG demonstrates notable results.

5.3 Prediction in the Well- and Under-investigated Regions

Fig. 3 reveals the presence of well- and under-investigated areas in both the scientific problem and AI method spaces. Echoing Implication (I1), we comparatively explore the potentials and challenges in facilitating interdisciplinary work for these regions.

Formally, we refer to scientific problem clusters or AI method clusters above the regression lines as *well-investigated* areas, while those that fall below the lines are the *under-investigated* regions. Clusters that reside within the 95% confidence intervals of the regression results are excluded from this analysis.

Table 4 compares the link prediction results for well-investigated and under-investigated clusters. In both categories of link prediction methods, we observe a similar trend: Precision scores are generally higher for well-investigated scientific problems and AI methods,

Reference	Method	# of novel (unseen) links				
		@1	@3	@5	@10	
Train	Node2vec	254	820	1,369	2,722	
Train	LLM+RAG	870	2,502	3,983	6,775	
Train+Test	Node2vec	4	396	899	2,203	
Irain+Iest	LLM+RAG	760	2,308	3,748	6,505	

Table 5: Number of novel links discovered by models compared with the training set and the whole dataset. The test data introduced 554 new links compared to the training data.

even as K increases. In contrast, Recall is relatively higher for underinvestigated clusters. These results are consistent with the node degree statistics in Table 2, where the average degree of underinvestigated nodes is much lower, making it easier for the models to predict links, resulting in higher Recall. For instance, node2vec can retrieve nearly all ground truth links with K=10.

Additionally, in the under-investigated partition, the rapid decline in Precision as K increases suggests that link prediction models are capable of discovering novel links that have not been identified by human researchers in the test data. This highlights great opportunities for expanding the connections between AI methods and scientific challenges.

5.4 Discovering Novel Links

Previous discussions highlight the capability of link prediction models to uncover novel links. Building on this, we further investigate the newly discovered connections in response to Implication (I2).

Compared to the training data up to 2022, human researchers identified 554 new links between scientific problems and AI methods during 2023 and 2024. In contrast, link prediction methods have demonstrated the potential to discover even more connections, especially as K increases, as shown in Table 5.

Remarkably, the LLM+RAG approach demonstrates strong potential in generating new links, even with a relatively small number of predictions per data point (e.g., @1). This observation aligns with recent research suggesting that LLMs are capable of proposing novel research ideas [24]. Many of the predicted links involve applying *Machine Learning*, *Deep Learning*, and various types of *Neural Networks* (e.g., GNN, RNN, GAN), as well as *Reinforcement Learning*, to address a wide range of scientific challenges.

In comparison, conventional link prediction methods like node2vec, which leverage cluster-level bipartite graph structures, exhibit high accuracy in identifying new links in the test data but show lower novelty compared to LLM+RAG. For instance, in the @1 predictions, the node2vec model successfully identifies 250 of the 254 new links (98.4%) that were also discovered by human researchers. The four remaining links, not identified by human researchers, include: *Cardiac Pathophysiology – Matrix Factorization, Mycobacterium Tuberculosis – Contrastive Learning, Plant Stress Responses – Topological Data Analysis*, and *Prostate Cancer – Ensemble Learning.* Some of these links have since been developed into publications [17, 18, 29, 33], highlighting the model's ability to suggest valuable connections ahead of human exploration.

6 Limitations, Challenges, and Future Work

Potential bias in data selection. Our analysis focuses on publications from leading science and AI venues, specifically top-tier journals and conferences. While this ensures high-quality and influential work, it introduces a selection bias that may overlook significant contributions from less prominent venues, potentially resulting in an incomplete representation of the AI4Science landscape. To mitigate this bias, future work could expand the dataset to include a broader range of publications. Given that our analysis framework is flexible and can easily accommodate new data sources, such an expansion would be a valuable direction for achieving a more comprehensive understanding of the AI4Science field.

Abstract-based extraction. The extraction of scientific problems, AI methods, and AI usages in this study rely solely on paper titles and abstracts, due to limited access to full texts and cost considerations. This approach aligns with the existing AI4Science literature analysis efforts, which also focus on the title and abstract as in the metadata [5, 6]. While this method provides useful insights, it may miss important details present in the full text of publications. For example, when extracting the AI methods used in the AlphaFold paper [9], as illustrated in Fig. 1, GPT identifies only the general use of a *Neural Networks* approach from the abstract. However, the specific use of the backbone Transformer model is detailed in the full text. In future work, efforts can be directed toward incorporating full-text analysis to enrich the extracted content and capture more nuanced AI methodologies used in scientific research.

The definition of "AI4Science". There is no universally accepted standard for defining the boundaries of the broad terms "AI", "science", and "AI4Science", which presents a challenge for accurate classification. Previous studies have relied on keywords and human annotations [5, 6], but this method can overlook less-known techniques and lacks the ability to capture the full semantic space of AI methods used in science. In contrast, our approach leverages the knowledge and capabilities of LLMs to classify AI4Science work, with human verification on a small-scale subset. To foster more consistent and scalable analyses, the AI4Science community should work toward developing standardized classification guidelines for automatic large-scale literature analysis.

Evaluation of link prediction. Another limitation of our study is the reliance on publication data as the ground truth for evaluating link prediction models. While this provides a reliable benchmark, it may not fully capture the breadth of potential AI4Science connections, and overlook novel or unconventional links that the models might suggest. Future work could consider incorporating more comprehensive evaluation strategies, such as expert reviews or realworld validation, to assess the effectiveness of the link predictions.

Limited exploration in link prediction models. Our primary goal in this study is not to optimize the link prediction model, but rather to use link prediction as a lens to explore the potential of connecting AI methods and scientific problems. As a result, we only included a few link prediction models, leaving room for further research to improve the performance of AI4Science link prediction or building recommender systems for AI methods or scientific problems.

7 Conclusion

This paper aims to identify and bridge the gaps between AI and science in the context of AI4Science research. We introduce a comprehensive, large-scale dataset of AI4Science publications, with scientific problems and AI methods extracted using large language models (LLMs). Through quantitative analysis of this dataset, we uncover several key disparities: (1) Different AI and science subdomains exhibit varying degrees of engagement in AI4Science research, leaving a substantial number of scientific problems and AI methods under-investigated; (2) The connectivity between scientific problems and AI methods is highly imbalanced, with certain nodes acting as "hubs" while other peripheral nodes are less connected; (3) The science and AI communities take distinct approaches to integrating AI into scientific research, prioritizing different problems and methods. We further investigate the potential and challenges of fostering AI4Science collaboration through the lens of link prediction. The experiment results demonstrate great opportunities for using link prediction models to explore the under-investigated scientific problems and AI methods, as well as discover novel connections. We anticipate that our findings and tools will provide valuable insights to enhance interdisciplinary collaboration and accelerate scientific discovery through the integration of AI.

Acknowledgments

The authors would like to extend their sincere appreciation to Shixuan Liu and Sicheng Shen for their contributions as annotators.

References

- Mohammad Al Hasan, Vineet Chaoji, Saeed Salem, and Mohammed Zaki. 2006. Link prediction using supervised learning. In SDM06: workshop on link analysis, counter-terrorism and security, Vol. 30. 798–805.
- [2] Alexandre Blanco-Gonzalez, Alfonso Cabezon, Alejandro Seco-Gonzalez, Daniel Conde-Torres, Paula Antelo-Riveiro, Angel Pineiro, and Rebeca Garcia-Fandino. 2023. The role of AI in drug discovery: challenges, opportunities, and strategies. *Pharmaceuticals* 16, 6 (2023), 891.
- [3] Ricardo JGB Campello, Davoud Moulavi, and Jörg Sander. 2013. Density-based clustering based on hierarchical density estimates. In Pacific-Asia conference on knowledge discovery and data mining. Springer, 160–172.
- [4] Suresh Dara, Swetha Dhamercherla, Surender Singh Jadav, CH Madhu Babu, and Mohamed Jawed Ahsan. 2022. Machine learning in drug discovery: a review. *Artificial intelligence review* 55, 3 (2022), 1947–1999.
- [5] Eamon Duede, William Dolan, André Bauer, Ian Foster, and Karim Lakhani. 2024. Oil & water? diffusion of ai within and across scientific fields. arXiv preprint arXiv:2405.15828 (2024).
- [6] Jian Gao and Dashun Wang. 2023. Quantifying the benefit of artificial intelligence for scientific research. arXiv preprint arXiv:2304.10578 (2023).
- [7] Aditya Grover and Jure Leskovec. 2016. node2vec: Scalable feature learning for networks. In Proceedings of the 22nd ACM SIGKDD international conference on Knowledge discovery and data mining. 855–864.
- [8] Kai Guo, Zhenze Yang, Chi-Hua Yu, and Markus J Buehler. 2021. Artificial intelligence and machine learning in design of mechanical materials. *Materials Horizons* 8, 4 (2021), 1153–1172.
- [9] John Jumper, Richard Evans, Alexander Pritzel, Tim Green, Michael Figurnov, Olaf Ronneberger, Kathryn Tunyasuvunakool, Russ Bates, Augustin Žídek, Anna Potapenko, et al. 2021. Highly accurate protein structure prediction with AlphaFold. *nature* 596, 7873 (2021), 583–589.
- [10] Leo Katz. 1953. A new status index derived from sociometric analysis. Psychometrika 18, 1 (1953), 39–43.
- [11] Georgios Leontidis. 2024. Science in the age of AI: How artificial intelligence is changing the nature and method of scientific research. (2024).
- [12] Patrick Lewis, Ethan Perez, Aleksandra Piktus, Fabio Petroni, Vladimir Karpukhin, Naman Goyal, Heinrich Küttler, Mike Lewis, Wen-tau Yih, Tim Rocktäschel, et al. 2020. Retrieval-augmented generation for knowledge-intensive nlp tasks. Advances in Neural Information Processing Systems 33 (2020), 9459–9474.
- [13] Jiali Li, Kaizhuo Lim, Haitao Yang, Zekun Ren, Shreyaa Raghavan, Po-Yen Chen, Tonio Buonassisi, and Xiaonan Wang. 2020. AI applications through the whole life cycle of material discovery. *Matter* 3, 2 (2020), 393–432.
- [14] Chin-Yew Lin. 2004. Rouge: A package for automatic evaluation of summaries. In *Text summarization branches out*. 74–81.
- [15] Kit-Kay Mak, Yi-Hang Wong, and Mallikarjuna Rao Pichika. 2023. Artificial intelligence in drug discovery and development. Drug Discovery and Evaluation: Safety and Pharmacokinetic Assays (2023), 1–38.
- [16] Şükrü Demir İnan Özer, Günce Keziban Orman, and Vincent Labatut. 2024. Link Prediction in Bipartite Networks. arXiv preprint arXiv:2406.06658 (2024).
- [17] Sourabh Palande, Joshua AM Kaste, Miles D Roberts, Kenia Segura Abá, Carly Claucherty, Jamell Dacon, Rei Doko, Thilani B Jayakody, Hannah R Jeffery, Nathan Kelly, et al. 2023. Topological data analysis reveals a core gene expression backbone that defines form and function across flowering plants. *PLoS Biology* 21, 12 (2023), e3002397.
- [18] Neel Patel, Alexander Wong, and Ashkan Ebadi. 2024. Empowering Tuberculosis Screening with Explainable Self-Supervised Deep Neural Networks. arXiv preprint arXiv:2406.13750 (2024).
- [19] Matjaž Perc. 2010. Growth and structure of Slovenia's scientific collaboration network. *Journal of Informetrics* 4, 4 (2010), 475–482.
- [20] Bryan Perozzi, Rami Al-Rfou, and Steven Skiena. 2014. Deepwalk: Online learning of social representations. In Proceedings of the 20th ACM SIGKDD international conference on Knowledge discovery and data mining. 701–710.
- [21] Rizwan Qureshi, Muhammad Irfan, Taimoor Muzaffar Gondal, Sheheryar Khan, Jia Wu, Muhammad Usman Hadi, John Heymach, Xiuning Le, Hong Yan, and Tanvir Alam. 2023. AI in drug discovery and its clinical relevance. *Heliyon* 9, 7 (2023).
- [22] Thibault Sellam, Dipanjan Das, and Ankur P Parikh. 2020. BLEURT: Learning robust metrics for text generation. arXiv preprint arXiv:2004.04696 (2020).
- [23] Wuxin Sha, Yaqing Guo, Qing Yuan, Shun Tang, Xinfang Zhang, Songfeng Lu, Xin Guo, Yuan-Cheng Cao, and Shijie Cheng. 2020. Artificial intelligence to power the future of materials science and engineering. Advanced Intelligent Systems 2, 4 (2020), 1900143.
- [24] Chenglei Si, Diyi Yang, and Tatsunori Hashimoto. 2024. Can LLMs Generate Novel Research Ideas? arXiv preprint arXiv:2409.04109 (2024).
- [25] Hongjin Su, Weijia Shi, Jungo Kasai, Yizhong Wang, Yushi Hu, Mari Ostendorf, Wen-tau Yih, Noah A Smith, Luke Zettlemoyer, and Tao Yu. 2022. One embedder, any task: Instruction-finetuned text embeddings. arXiv preprint arXiv:2212.09741 (2022).

- [26] Huan Sun, Mudhakar Srivatsa, Shulong Tan, Yang Li, Lance M Kaplan, Shu Tao, and Xifeng Yan. 2014. Analyzing expert behaviors in collaborative networks. In Proceedings of the 20th ACM SIGKDD international conference on Knowledge discovery and data mining. 1486–1495.
- [27] Jian Tang, Jingzhou Liu, Ming Zhang, and Qiaozhu Mei. 2016. Visualizing large-scale and high-dimensional data. In Proceedings of the 25th international conference on world wide web. 287–297.
- [28] Jian Tang, Meng Qu, Mingzhe Wang, Ming Zhang, Jun Yan, and Qiaozhu Mei. 2015. Line: Large-scale information network embedding. In Proceedings of the 24th international conference on world wide web. 1067–1077.
- [29] Gary Tse, Jiandong Zhou, Sharen Lee, Tong Liu, George Bazoukis, Panagiotis Mililis, Ian CK Wong, Cheng Chen, Yunlong Xia, Tsukasa Kamakura, et al. 2020. Incorporating latent variables using nonnegative matrix factorization improves risk stratification in Brugada syndrome. *Journal of the American Heart Association* 9, 22 (2020), e012714.
- [30] Demival Vasques Filho and Dion RJ O'Neale. 2018. Degree distributions of bipartite networks and their projections. *Physical Review E* 98, 2 (2018), 022307.
- [31] Hanchen Wang, Tianfan Fu, Yuanqi Du, Wenhao Gao, Kexin Huang, Ziming Liu, Payal Chandak, Shengchao Liu, Peter Van Katwyk, Andreea Deac, et al. 2023. Scientific discovery in the age of artificial intelligence. *Nature* 620, 7972 (2023), 47–60.
- [32] Yan Wang, Jie Liang, and Jianguo Lu. 2014. Discover hidden web properties by random walk on bipartite graph. *Information retrieval* 17 (2014), 203–228.
- [33] Yuyan Wang, Dujuan Wang, Na Geng, Yanzhang Wang, Yunqiang Yin, and Yaochu Jin. 2019. Stacking-based ensemble learning of decision trees for interpretable prostate cancer detection. Applied Soft Computing 77 (2019), 188-204.
- [34] Ruoxi Xu, Yingfei Sun, Mengjie Ren, Shiguang Guo, Ruotong Pan, Hongyu Lin, Le Sun, and Xianpei Han. 2024. AI for social science and social science of AI: A survey. Information Processing & Management 61, 3 (2024), 103665.
- [35] Yang Yang, Ryan N Lichtenwalter, and Nitesh V Chawla. 2015. Evaluating link prediction methods. *Knowledge and Information Systems* 45 (2015), 751–782.
- [36] Xingjian Zhang, Yutong Xie, Jin Huang, Jinge Ma, Zhaoying Pan, Qijia Liu, Ziyang Xiong, Tolga Ergen, Dongsub Shim, Honglak Lee, et al. 2024. MASSW: A New Dataset and Benchmark Tasks for AI-Assisted Scientific Workflows. arXiv preprint arXiv:2406.06357 (2024).

A AI4Science Dataset

A.1 Curation of Literature

Data source.

• For the science domain, we obtained our data via the NCBI Entrez database, encompassing the following papers: Nature, Science, PNAS, Nature Communications, Science Advances. Only papers with both title and abstract available and within 2014 to 2024 are kept. A brief statistics of science domain papers are as follows:

Journal	#Pub.	#AI4Science Pub.
Nature	10,890	254
Science	10,998	207
PNAS	35,556	997
Nature Communications	54,243	2,027
Science Advances	12,086	488
Total	123,773	3,973

- **Table 6: Science Domain dataset statistics**
- For AI domain, we obtained our data from MASSW [36], which encompasses the following six top AI conferences: AAAI, IJCAI, ICLR, ICML, NeurIPS, WWW. Only papers with both title and abstract available and within 2014 to 2024 are kept. A brief statistics of AI domain papers are as follows:

Conference	#Pub.	#AI4Science Pub.
NeurIPS	11,250	889
AAAI	8,994	915
ICML	5,641	530
WWW	3,777	241
IJCAI	2,953	271
ICLR	2,907	205
Total	35,522	3,051

Table 7: AI Domain dataset statistics

A.2 Extraction with LLMs

Extracting key aspects. As aforementioned, we asked large language models to extract the following three key aspects: Scientific Problem, AI Method, Usage. To help LLM better understand the three aspects, we further break down the three key aspects into the following six aspects when prompting the model:

- Scientific Problem (keyword/keyphrase): A few keywords or key phrases that summarize the primary scientific problem addressed in the paper.
- Scientific Problem (definition): A detailed definition of the primary scientific problem addressed in the paper.
- · Scientific Problem discipline: The scientific discipline that the primary scientific problem addressed in the paper falls into.
- AI method (keywords/keyphrase): A few keywords or key phrases that summarize the AI method used in the paper.
- AI method (definition): A detailed definition of the AI method used in the paper.
- AI Usage: A detailed explanation of how the AI method is specifically applied to the scientific problem.

Prompting Template. We used the following prompt to extract the six key aspects of a paper:

Background and Task Description

You are an expert in both science and artificial intelligence (AI), where AI generally refers to intelligence exhibited by machines (particularly computer systems), including models, algorithms, etc. Given a scientific paper, your task is to extract the following aspects from the title and abstract:

Problem (keyword/keyphrase): A keyword or a keyphrase that summarizes the main problem to be addressed in this paper.

Problem (definition): The detailed definition of the problem.

Problem discipline: The discipline in which the main problem best fits.

Method (keyword/keyphrase): A keyword or a keyphrase that summarizes the main method used in this paper to address the above problem.

Method (definition): The detailed definition of the method. **Usage:** How the method is specifically applied to address the problem.

Scientific Paper to Be Extracted Title: {title} Abstract: {abstract}

Requirements

* Please do not include any method-specific information in problem extraction.

Similarly, please do not include any problem-specific information in method extraction. The extracted method description (keyword/keyphrase and definition) should be generic and can be applied across all application domains. * Please do not use abbreviations as keywords/keyphrases.

Please output the extraction results in the JSON format as below. Fields could be "N/A" if no relevant information can be found in the paper title and abstract.

"Problem (keyword/keyphrase)": "...", "Problem (definition)": "...", "Problem Discipline": "...", "Method (keyword/keyphrase)": "...", "Method (definition)": "...", "Usage": "..." }

Classifying AI4Science. Given the extracted key aspects of papers, we leveraged the following prompt to ask LLM to judge whether the paper solves scientific problems and whether the paper uses AI methods:

Task Description

Given the extraction results of a research paper, please determine if the main research problem is a scientific problem from traditional disciplines in Science (not including disciplines like Computer Science and Information Science), and if the main method involves the use of Artificial Intelligence.

Research Paper to Be Extracted Title: {title} Abstract: {abstract}

Extraction Results

results

}

}

Note

* Don't consider research problem disciplines that involves Computer Science, Information/Data Science as traditional scientific problems.

Response Format: Only a dictionary containing the following

"Scientific problem": True/False, "AI method": True/False,

Model. For the LLM extraction, we utilized gpt-4o-mini-2024-07-18, which represents a good balance between extraction capability and affordability. We use default generation hyperparameters (e.g., temperature) for all extraction tasks.

Human evaluation. To evaluate LLM's ability as an annotator for scholarly papers, we conducted a human evaluation of 50 papers from scientific journals papers and 50 papers from AI conferences, which were randomly selected within our dataset.

Two trained human experts who are familiar with reading scientific literature are assigned to annotate key aspects extraction of each paper, based on the title and abstract, following a carefully designed codebook. They are asked to judge whether the LLM extraction of key aspects is accurate. After that, they are asked whether the paper of interest is an AI4Science paper.

The results are shown in Table 8 9, in which the human agreement is calculated by treating one annotation as the reference and the other as the prediction for each paper. The average extraction accuracy reported by human annotators is 0.910. Together with high human agreement F1 scores (0.876 and 0.946 respectively), this shows that LLM extractions of key aspects are aligned with human preferences. The evaluations for AI4Science classification are also reported, where the F1 score reaches 0.836 for publications from scientific journals. For publications from AI conferences, the F1 score is relatively low (0.647), because of the difficulty in distinguishing research problems in Computer Science domains and general Science domains. However, the high Recall score (0.866) provides a guarantee of avoiding missing important AI4Science work. The difficulty of AI4Science classification is further illustrated by relatively low human agreement(F1 score of 0.632 for both genres), which shows the lack of universally accepted standard of AI4Science. Moreover, this shows that our LLM extraction results are more consistent compared with a group of human annotators.

	Extraction acc.	Human agreement F1
Scientific pubs.	0.890	0.876
AI pubs.	0.930	0.946

Table 8: Human evaluation	on of gpt-40-mini-2024-07-18 (ex-
tractions.		

	Class	sification	1 acc.	Human Agreement F1
	Prec.	Recall	F1	
Scientific pubs.	0.833	0.840	0.836	0.632
AI pubs.	0.516	0.866	0.647	0.632

Table 9: Human evaluation of gpt-4o-mini-2024-07-18AI4Science Classification.

Extraction examples. Listed below are some examples of key aspects extracted by LLM within the human annotation set and whether the paper involves the use of AI methods or tries to solve scientific problems.

Scientific journal paper examples: Please refer to table 10 AI conference paper examples: Please refer to table 11

A.3 Semantic Clustering

Embedding. After obtaining the six key aspects of the papers, we first leverage the InstructionEmbedding model(instructor large [25]) to obtain the semantic embeddings of the scientific problems and AI methods extracted.

For scientific problems, we embed the problem keywords/keyphrases concatenated with the problem definition with the following instructions:

Represent the keyphrase and definition of a scientific problem for clustering and visualizing scientific problems

For AI methods, we embed the AI method keywords/keyphrases concatenated with the AI method definition with the following instructions:

Represent the Artificial Intelligence method paragraph for clustering and visualizing Artificial Intelligence methods

Clustering. After we obtained the semantic embeddings, we used LargeVis [27] for dimension reduction followed by HDBSCAN [3] for clustering.

Summarization. To have more consistent and generalizable knowledge of the clusters, we asked GPT (gpt-4o-2024-08-06) to summarize each cluster. We first perform TF-IDF on each of the clusters, obtaining a list of top words. Then we provide the top words as well as examples of paper key aspects from a certain cluster to the LLM for summarization.

Title: A machine learning approach to integrate big data for precision medicine in acute myeloid leukemia

Abstract: Cancers that appear pathologically similar often respond differently to the same drug regimens. Methods to better match patients to drugs are in high demand. We demonstrate a promising approach to identify robust molecular markers for targeted treatment of acute myeloid leukemia (AML) by introducing: data from 30 AML patients including genome-wide gene expression profiles and in vitro sensitivity to 160 chemotherapy drugs, a computational method to identify reliable gene expression markers for drug sensitivity by incorporating multi-omic prior information relevant to each gene's potential to drive cancer. We show that our method outperforms several state-of-the-art approaches in identifying molecular markers replicated in validation data and predicting drug sensitivity accurately. Finally, we identify SMARCA4 as a marker and driver of sensitivity to topoisomerase II inhibitors, mitoxantrone, and etoposide, in AML by showing that cell lines transduced to have high SMARCA4 expression reveal dramatically increased sensitivity to these agents.

LLM Summarized Core Aspects:

Problem (keyword/keyphrase): Patient-Drug Matching in Acute Myeloid Leukemia

Problem (definition): The need for identifying effective drug regimens for patients with acute myeloid leukemia, as similar cancers can respond differently to the same treatments, necessitating a method to better match patients with suitable therapies based on molecular markers.

Problem discipline: Medical Science/Oncology

Method (keyword/keyphrase): Computational Method for Gene Expression Analysis

Method (definition): A computational approach that utilizes data analysis techniques to identify reliable markers from gene expression profiles, potentially incorporating additional omic data to enhance the predictive accuracy for drug sensitivity. **Usage:** The method is applied by analyzing gene expression data from acute myeloid leukemia patients to identify molecular markers that are associated with sensitivity to various chemotherapy drugs, thereby improving the precision of treatment matching for individual patients.

AI4Science Classification:

Scientific problem: True

AI method: True

Title: Dynamic microscale flow patterning using electrical modulation of zeta potential

Abstract: Cancers that appear pathologically similar often respond differently to the same drug regimens. Methods to better match patients to drugs are in high demand. We demonstrate a promising approach to identify robust molecular markers for targeted treatment of acute myeloid leukemia (AML) by introducing: data from 30 AML patients including genome-wide gene expression profiles and in vitro sensitivity to 160 chemotherapy drugs, a computational method to identify reliable gene expression markers for drug sensitivity by incorporating multi-omic prior information relevant to each gene's potential to drive cancer. We show that our method outperforms several state-of-the-art approaches in identifying molecular markers replicated in validation data and predicting drug sensitivity accurately. Finally, we identify SMARCA4 as a marker and driver of sensitivity to topoisomerase II inhibitors, mitoxantrone, and etoposide, in AML by showing that cell lines transduced to have high SMARCA4 expression reveal dramatically increased sensitivity to these agents.

LLM Summarized Core Aspects:

Problem (keyword/keyphrase): Microscale flow control

Problem (definition): The limitations associated with moving fluids at the microscale, particularly the constraints imposed by discrete channels, mechanical valves, and fixed geometries, which restrict the ability to manipulate fluid dynamics effectively. **Problem discipline:** Fluid Mechanics

Method (keyword/keyphrase): Field-effect electroosmosis

Method (definition): A technique that utilizes electric fields to induce fluid flow in a medium, allowing for the manipulation of fluid dynamics through the controlled application of electrical signals.

Usage: The method is applied by controlling gate electrodes with an alternating current voltage to generate dynamic flow patterns in a fluidic chamber, enabling real-time modulation of flow characteristics without physical barriers.

AI4Science Classification:

Scientific problem: True

AI method: False

Table 10: Examples of scientific paper extraction and AI4Science judging results

For scientific problem clusters we use the following prompt:

Background and Task Description You are an assistant in scientific research. Given a cluster of scientific problems/challenges, please help summarizing the cluster into a keyword or keyphrase less than 3 words. The top appearing words in the cluster together with some Title: A region-based model for estimating urban air pollution

Abstract: Air pollution has a direct impact to human health, and data-driven air quality models are useful for evaluating population exposure to air pollutants. In this paper, we propose a novel region-based Gaussian process model for estimating urban air pollution dispersion, and applied it to a large dataset of ultrafine particle (UFP) measurements collected from a network of sensors located on several trams in the city of Zurich. We show that compared to existing grid-based models, the region-based model produces better predictions across aggregates of all time scales. The new model is appropriate for many useful user applications such as exposure assessment and anomaly detection.

LLM Summarized Core Aspects:

Problem (keyword/keyphrase): urban air pollution **Problem (definition):** The challenge of estimating and predicting the dispersion of air pollutants in urban environments, which directly impacts human health and exposure assessments. **Problem discipline:** Environmental Science

Method (keyword/keyphrase): Gaussian process model

Method (definition): A statistical method used for regression and classification tasks that relies on the principles of Bayesian inference and provides a flexible way to model complex relationships in data.

Usage: The method is applied to a large dataset of ultrafine particle measurements to estimate urban air pollution dispersion and improve prediction accuracy compared to traditional grid-based models.

AI4Science Classification:

Scientific problem: True

AI method: True

Title: Dependent Relational Gamma Process Models for Longitudinal Networks

Abstract: A probabilistic framework based on the covariate-dependent relational gamma process is developed to analyze relational data arising from longitudinal networks. The proposed framework characterizes networked nodes by nonnegative node-group memberships, which allow each node to belong to multiple latent groups simultaneously, and encodes edge probabilities between each pair of nodes using a Bernoulli Poisson link to the embedded latent space. Within the latent space, our framework models the birth and death dynamics of individual groups via a thinning function. Our framework also captures the evolution of individual node-group memberships over time using gamma Markov processes. Exploiting the recent advances in data augmentation and marginalization techniques, a simple and efficient Gibbs sampler is proposed for posterior computation. Experimental results on a simulation study and three real-world temporal network data sets demonstrate the model's capability, competitive performance and scalability compared to state-of-the-art methods.

LLM Summarized Core Aspects:

Problem (keyword/keyphrase): Longitudinal networks analysis

Problem (definition): The challenge of analyzing relational data that evolves over time within networks, specifically focusing on the dynamics of node-group memberships and the interactions between nodes in a temporal context

Problem discipline: Statistics and Network Science

Method (keyword/keyphrase): Bayesian inference using Gibbs sampling

Method (definition): A statistical method that involves making inferences about unknown parameters in a model through the use of a sampling technique that generates samples from the posterior distribution of those parameters.

Usage: The method is applied to perform posterior computation for the parameters of the covariate-dependent relational gamma process model, enabling the analysis of the evolving structures of longitudinal networks.

AI4Science Classification:

Scientific problem: False

AI method: True

Table 11: Examples of AI paper LLM extraction and AI4Science judging results

examples of extracted paper from that cluster will be provided. Please summarize based on the provided information.

* Problem (keyword/keyphrase): A keyword or a keyphrase that summarizes the main problem to be addressed in this paper.

* Problem (definition): The detailed definition of the problem.
* Problem discipline: The discipline in which the main problem best fits.

Top words from texual information Below are some top words in we extracted from texual information of this cluster using TF-IDF {top words}

Examples of scientific papers Below are some specific examples of scientific challenges in this cluster. For each sample the problem keyword, definition and discipline will be provided.

{examples}

Summarization Requirement

Based on the above information, please find a keyword or a keyphrase less than *three* words to summarize this cluster of scientific problems, satisfying the following requirements:

* The summarization should be able to cover all the given top words and examples (i.e., with a high "recall") * The summarization should be specific enough so that it only covers contents in this cluster (i.e., with a high "precision") * If the summarization is not possible due to lack of information, output "N/A" when applicable.

Response Format

Please output the summarization as a list, which has exactly *one* elements. The output should be in the format of a python list.

["Keyword"]

For AI method clusters we use the following prompt:

Background and Task Description

You are an assistant in Artificial Intelligence research, where where AI generally refers to intelligence exhibited by machines (particularly computer systems), including models, algorithms. Given a cluster of Artificial Intelligence methods, please help summarizing the cluster into a keyword or keyphrase less than 3 words. The top appearing words in the cluster together with some examples of Artificial Intelligence metho from that cluster will be provided. Please summarize based on the provided information.

* Method (keyword/keyphrase): A keyword or a keyphrase that summarizes the main method used in this paper to address the above problem.

* Method (definition): The detailed definition of the method.

Top words from texual information Below are some top words in we extracted from texual information of this cluster using TF-IDF {top words}

Examples of Artificial Intelligence methods Below are some specific examples of Artificial Intelligence methods in this cluster. For each sample the problem keyword, definition and discipline will be provided. {examples}

Summarization Requirement

Based on the above information, please find a keyword or a keyphrase less than *three* words to summarize this cluster of AI methods, satisfying the following requirements:

* The summarization should be able to cover all the given top words and examples (i.e., with a high "recall")

* The summarization should be specific enough so that it only covers contents in this cluster (i.e., with a high "precision") * If the summarization is not possible due to lack of information, output "N/A" when applicable.

Response Format

Please output the summarization as a list, which has exactly *one* elements. The output should be in the format of a python list.

["Keyword"]

Merging Clusters. To refine previous clustering results and obtain more consistent clusters, We perform cluster merging based on LLM summarization. If LLM gives the same summary for a group of adjacent clusters on the 2D projection map, we merge them into a large cluster with the same summary. After merging, we have 369 scientific problems clusters and 345 AI methods clusters as the final clusters for further analysis.

B Discrepancy Analysis

Bipartite graph node degrees. Table 12 presents the nodes with the highest degrees in the bipartite graph, representing the most connected scientific challenges and AI methods in the AI4Science landscape. These high-degree nodes act as key "hubs," indicating their central role in bridging AI techniques with scientific problems

Discrepancies between the AI and science communities. Fig. 4-5 illustrates the distribution of AI4Science and non-AI4Science publications across different communities, highlighting how AI and scientific fields engage with interdisciplinary research distinctively. Table.

Table 13 lists the top clusters emphasized by each community, revealing distinct focus areas and approaches in integrating AI into scientific research.

C Experiment Details

C.1 Experiment Setups

Data. Table 14 lists the statistics of the training and test data splits.

Models. We examine two approaches to link prediction based on different data representations:

- Bipartite graph link prediction ("P_i → M_i" or "M_i → P_i"): In this approach, scientific problems and AI methods are represented as high-level cluster labels, serving as nodes in a bipartite graph (as defined in Sec. ??). This captures more generalized connections between similar scientific problems and AI methods.
- Generative link prediction ("p_i → m_i, u_i" or "m_i → p_i, u_i"): Here, scientific problems and AI methods are expressed in detailed text descriptions rather than coarse cluster labels. This approach leverages textual generative models, such as

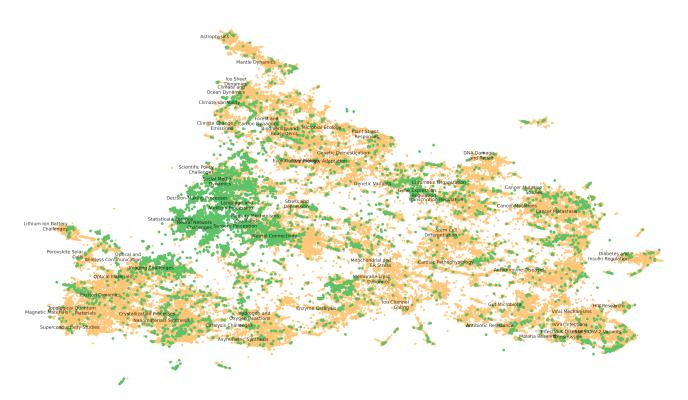


Figure 4: Distribution of scientific problems of all publications, annotated with gpt-4o-2024-08-06 summary.

	Scientific Problem Node	Deg.	AI Method Node	Deg.
1	Neural Network Challenges	229	Machine Learning	218
2	Statistical Inference	162	Deep Learning	149
3	Language and Auditory Processing	149	Genomic Analysis	122
4	Optimization Problems	135	Advanced Imaging and Spectroscopy	91
5	Social Media Dynamics	134	Computational Biology	79
6	Decision-Making Processes	126	Protein Design	76
7	Market Economics	118	Neural Networks	70
8	Game Theory	115	Molecular Modeling	65
9	Dynamical Systems	115	Image Processing	64
10	Imaging Challenges	106	Classification Methods	60
11	Causal Inference	105	Data Analysis	58
12	Visual and Sensory Perception	97	Bayesian Inference	57
13	Robotic Actuators	92	Materials Informatics	55
14	Urban and Sustainability Challenges	84	Unsupervised Learning	52
15	Optical and Wireless Communication	79	Wearable Sensor Technology	51
16	Complex Network Dynamics	78	Predictive Modeling	51
17	Scientific Policy Challenges	76	Drug Screening	49
18	Neural Imaging	72	Deep Neural Networks	49
19	Traffic Prediction	69	Convolutional Neural Networks	46
20	Protein Structure and Design	63	Artificial Intelligence Techniques	44

Table 12: Nodes in the bipartite graph (Fig. 2a) with the highest degrees.

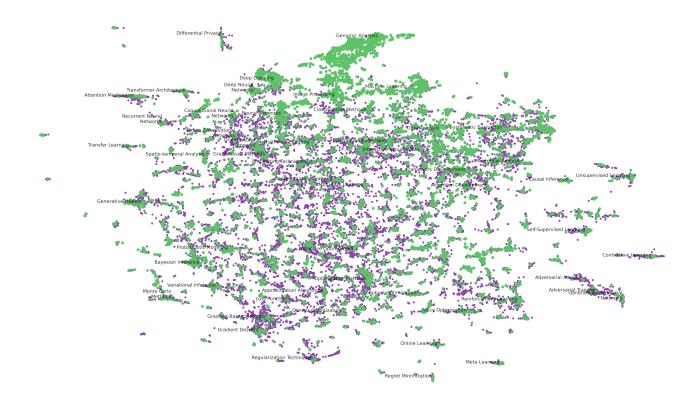


Figure 5: Distribution of AI methods of all publications, annotated with gpt-4o-2024-08-06 summary.

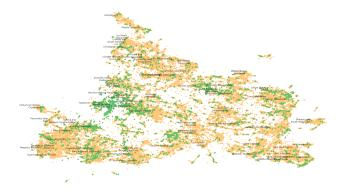
		s in AI4Science research	Top AI methods in AI	4Science research
	In the science community	In the AI community	In the science community	In the AI community
1	Neural Network Challenges	Neural Network Challenges	Machine Learning	Deep Learning
2	Imaging Challenges	Social Media Dynamics	Deep Learning	Machine Learning
3	Language and Auditory Processing	Statistical Inference	Genomic Analysis	Data Analysis
4	Visual and Sensory Perception	Language and Auditory Processing	Advanced Imaging and Spectroscopy	Neural Networks
5	Protein Structure and Design	Game Theory	Protein Design	Game Theory
6	Materials Design	Market Economics	Neural Networks	Bayesian Inference
7	Artificial Intelligence Ethics	Optimization Problems	Computational Biology	Causal Inference
8	Statistical Inference	Decision-Making Processes	Molecular Modeling	Probabilistic Modeling
9	Single-Cell RNA Sequencing	Dynamical Systems	Optical Computing	Reinforcement Learning
10	Single-Cell Omics	Causal Inference	Materials Informatics	Optimization Methods
11	Decision-Making Processes	Robotic Actuators	Image Processing	Predictive Modeling
12	Cancer Detection	Imaging Challenges	Neuroimaging Techniques	Sequential Decision Making
13	Gene Expression Regulation	Optical and Wireless Communication	Memory-augmented Systems	Convolutional Neural Networks
14	Genetic Variants	Traffic Prediction	Drug Screening	Spatio-temporal Analysis
15	Dynamical Systems	Urban and Sustainability Challenges	Wearable Sensor Technology	Fair Resource Allocation
16	Chemical Reaction Dynamics	Fair Resource Allocation	Unsupervised Learning	Regret Minimization
17	Protein-Protein Interactions	Voting and Elections	Molecular Dynamics	Policy Optimization
18	Wearable Tactile Sensors	Visual and Sensory Perception	Classification Methods	Auction Mechanism Design
19	Antibiotic Resistance	Scientific Policy Challenges	Deep Neural Networks	Classification Methods
20	Motor Control and Learning	Complex Network Dynamics	Bayesian Inference	Generative Models

Table 13: Top scientific problem and AI method clusters in AI4Science research, identified within both the science and AI communities. The clusters are ranked based on the number of AI4Science publications contributed by each community.

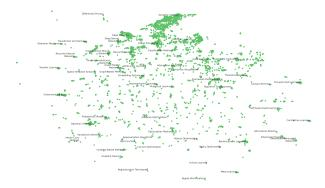
large language models (LLMs), to capture more fine-grained distinctions and predict links based on textual data.

Following Özer et al. [16], we employ three categories of bipartite graph link prediction models: (1) link score-based predictions, where we utilize the Katz index calculated using common neighbors [10]; and (2) embedding-based link predictions [20, 28], in which we apply spectral embedding and node2vec embedding techniques [7].

The Katz index between two nodes x and y are calculated as below:

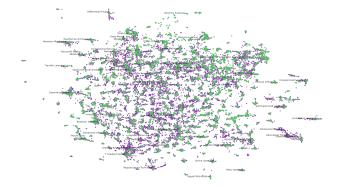


(a) Distribution of scientific problems of scientific journal papers, annotated with gpt-40-2024-08-06 summary.



ALCAN AL

(b) Distribution of scientific problems of AI conference papers, annotated with gpt-4o-2024-08-06 summary.



(c) Distribution of AI methods of scientific journal papers, annotated with gpt-40-2024-08-06 summary.

(d) Distribution of AI methods of AI conference papers, annotated with gpt-4o-2024-08-06 summary.

For generative link prediction, we employ two OpenAI GPT mod-

		Train	Test
	Publication year range	2014-2022	2023-2024
	All publications	138,577	20,718
of	AI4Science publications	5,829	1,195
	Pub. in well-investigated sci. clusters	3,503	512
Number	Pub. in under-investigated sci. clusters	1,129	379
Nu	Pub. in well-investigated AI clusters	3,038	687
	Pub. in under-investigated AI clusters	1,336	186
	Scientific problem nodes	14.4	3.7
of	Well-investigated sci. nodes	59.5	8.9
eg.	Under-investigated sci. nodes	5.3	2.5
Avg. deg.	AI method nodes	14.7	4.7
Avg	Well-investigated AI nodes	25.6	7.4
,	Under-investigated AI nodes	7.8	1.8

Figure 6: Distribution of scientific problems and AI methods, annotated with gpt-4o-2024-08-06 summary.

Table 14: The training and test splits of data.

$$\operatorname{Katz}(x, y) = \sum_{l=1}^{\infty} \alpha^{l} (A^{l})_{xy}, \tag{1}$$

where *A* is the connectivity matrix and α is a penalty factor for path length (In all of our experiments we chose $\alpha = 0.1$).

els, gpt-3.5-turbo-0125 and gpt-4o-2024-08-06, which represent different levels of generative capabilities. It's important to note that the training data for gpt-3.5-turbo-0125 extends only up to September 2021, meaning there is no risk of data leakage based on our training/test data splitting strategy. However, the training data for gpt-4o-2024-08-06 includes information up to October 2023, which may introduce potential data leakage and could lead to artificially higher performance. We will discuss the impact of this potential data leakage in the results section.

Evaluation metrics. For bipartite link prediction, we evaluate performance using Recall, Precision, and F1 scores @K, where K represents the number of generated candidate links, as is standard in the literature [1, 35]. Particularly, for a source node *s*, supposing in the test data, it is connected to a set of target nodes T(s), and the model generates *K* predictions P(s). The metrics are calculated as below:

$$Precision := \frac{|\{p \in T(s) \mid p \in P(s)\}|}{K},$$

$$(2)$$

Recall :=
$$\frac{|\{t \in P(s) \mid t \in T(s)\}|}{|T(s)|}$$
. (3)

For link generation, we adopt three widely used evaluation metrics for text generation: ROUGE [14], BLEURT [22], and the cosine similarity of text embeddings. The best scores @K are reported for each of these metrics.

For ROUGE, we report rouge-1-f, which is defined as follows (given a reference's unigrams r and extraction's unigrams s):

$$p = \frac{|s \cap r|}{|s|}$$
$$r = \frac{|s \cap r|}{|r|}$$
$$f = \frac{2 * p * r}{p + r}$$

For BLEURT [22], we use the pre-trained checkpoint BLEURT-20 For instruction embedding, we first calculate reference's and extraction's embedding (*r* and *e* respectively) via pre-trained checkpoint Instructor-large [25] and calculate the cosine similarity:

$$cos(r, e) = \frac{\langle r, e \rangle}{||r|| ||e||}$$

LLM generation setup. For generative link prediction, we consider both Sci \rightarrow AI and AI \rightarrow Sci generations:

- Sci → AI. Given the scientific problem description, generate the AI method that can solve the scientific problem.
- AI → Sci. Given the AI method description, generate the scientific problem that the AI methods can solve.

To evaluate LLM link generation quality, we consider the following experiments:

- Imitation @ K: The nearest K descriptions (scientific problems or AI methods) are imitated to be the predictions. Distance is measured by semantic embedding cosine similarity (Appendix A.3).
- Direct @ K: In this scenario, we directly ask the LLM to generate K predictions given the extracted scientific problem/AI methods description.
- RAG @ K: We first find *n* most similar examples (similarity measure by cosine similarity of semantic embedding) and provide these examples to the LLM to generate K predictions given the extracted scientific problem/AI methods descriptions. We experiment with n = 1, 3, 5. In the main paper, we report the results with n = 5.

Prompts. For generative link prediction with LLMs (LLM+RAG), we use the following prompt¹:

Background and Task Description

You are an expert in both science and artificial intelligence (AI), where AI generally refers to intelligence exhibited by

machines (particularly computer systems), including models, algorithms, etc. Given a scientific problem, your task is to recommend potential Artificial Intelligence methods that can be used to address this scientific problem. A few examples of relevant papers with similar scientific problems will be provided.

* Problem (keyword/keyphrase): A keyword or a keyphrase that summarizes the main problem to be addressed in this paper.

* Problem (definition): The detailed definition of the problem.

* Problem discipline: The discipline in which the main problem best fits.

* Method (keyword/keyphrase): A keyword or a keyphrase that summarizes the main method used in this paper to address the above problem.

* Method (definition): The detailed definition of the method. * Usage: How the method is specifically applied to address the problem.

Scientific Problem

Please recommend an AI method to address the below scientific problem for writing an academic paper: {Key Aspects Extraction}

Examples of AI usage in similar scientific papers: {examples}

Notes

 * If no potential AI method can be used, mark it as "N/A" (not applicable).

* Please respond with specific AI methods instead of high-level AI methods.

* Exactly output one recommendation.

Response Format

Please output the recommendation of AI methods as a list, which has exactly *one* element. The output should be in the format of a list as below:

```
[
{
"AI Method (keyword/keyphrase)": "...",
"AI Usage": "..."
},
....
]
```

For graph-level link prediction with LLMs (LLM+Graph), we use the following prompt: 2 :

Background and Task Description You are an expert in both science and artificial intelligence (AI), where AI generally refers to intelligence exhibited by

 $^{^1 \}mathrm{For}\ \mathrm{brevity}\ \mathrm{only}\ \mathrm{Sci} \to \mathrm{AI}\ \mathrm{RAG}\ \mathrm{prompt}\ \mathrm{is}\ \mathrm{provided}$

 $^{^2 \}mathrm{For}$ brevity only Sci \rightarrow AI RAG prompt is provided

machines (particularly computer systems), including models, algorithms, etc. Given a scientific problem domain and past usage of Artificial Intelligence methods in solving scientific problems, your task is to recommend potential Artificial Intelligence methods that can be used to address the scientific problem.

Scientific problem domain
{sci cluster}

Possible Artificial Intelligence domains {AI clusters}

Format of past usage of AI methods to solve Scientific problems:

(u,v,k): Scientific problem u has been solved with AI method v for k times in previous scientific literature.

Past usage of AI methods to solve Scientific problems:

{example links}

Notes

 * If no potential AI method can be used, mark it as "N/A" (not applicable).

* The AI methods recommended should be within the possible Artificial Intelligence domains.

* The AI methods recommended may or may not be within the given observed links.

* Exactly recommend {k} AI methods.

Response Format

please output the recommended AI methods as a list, which contains exactly $\{k\}$ elements. The output should be in the list format as below:

[

"Artificial Intelligence Method 1",

...]

C.2 Experiment Results

Tables 15-19 summarize the detailed LLM link generation experiment results with different models and evaluation metrics. These results show that:

- Including RAG examples helps the model make more informed predictions, as all evaluation metric results improve when we increase the examples given from *n* = 1 to *n* = 5.
- While Imitation can achieve higher rouge scores, it has less semantic similarity compared with LLM generations.

$Sci \rightarrow AI$		ROUC	GE-1-F			BLE	URT		CosineSim				
	@1	@3	@5	@10	@1	@3	@5	@10	@1	@3	@5	@10	
Imitation	0.254	0.297	0.313	0.330	0.365	0.397	0.407	0.420	0.853	0.871	0.877	0.883	
Direct	0.263	0.286	0.288	0.292	0.407	0.428	0.429	0.429	0.889	0.895	0.895	0.896	
RAG $n = 1$	0.276	0.291	0.300	0.309	0.416	0.434	0.439	0.444	0.888	0.895	0.898	0.901	
RAG $n = 3$	0.286	0.296	0.304	0.313	0.417	0.434	0.439	0.443	0.888	0.895	0.897	0.901	
RAG $n = 5$	0.290	0.297	0.305	0.314	0.417	0.432	0.440	0.444	0.887	0.894	0.897	0.900	

Table 15: gpt-3.5-turbo-0125 AI method link generation results

$Sci \rightarrow AI$		ROUC	GE-1-F			BLE	URT		CosineSim				
	@1	@3	@5	@10	@1	@3	@5	@10	@1	@3	@5	@10	
Imitation	0.254	0.297	0.313	0.330	0.365	0.397	0.407	0.420	0.853	0.871	0.877	0.883	
Direct	0.245	0.273	0.284	0.286	0.380	0.410	0.429	0.435	0.885	0.891	0.894	0.895	
RAG $n = 1$	0.266	0.283	0.289	0.294	0.391	0.424	0.438	0.443	0.889	0.894	0.897	0.898	
RAG $n = 3$	0.273	0.292	0.295	0.300	0.395	0.426	0.441	0.447	0.890	0.895	0.898	0.899	
RAG n = 5	0.277	0.296	0.300	0.304	0.397	0.430	0.442	0.449	0.890	0.896	0.898	0.900	

Table 16: gpt-4o-2024-08-06 AI method link generation results

$AI \rightarrow Sci$		ROUC	GE-1-F			BLE	URT		CosineSim				
	@1	@3	@5	@10	@1	@3	@5	@10	@1	@3	@5	@10	
Imitation	0.241	0.281	0.293	0.310	0.342	0.372	0.379	0.389	0.795	0.819	0.826	0.836	
Direct	0.221	0.236	0.242	0.255	0.383	0.394	0.397	0.403	0.822	0.834	0.837	0.846	
RAG $n = 1$	0.248	0.249	0.253	0.265	0.389	0.390	0.398	0.402	0.823	0.832	0.837	0.845	
RAG $n = 3$	0.246	0.257	0.263	0.261	0.388	0.399	0.402	0.404	0.818	0.832	0.839	0.842	
RAG n = 5	0.255	0.267	0.266	0.276	0.387	0.395	0.402	0.407	0.818	0.829	0.838	0.845	

Table 17: gpt-3.5-turbo-0125 scientific problem link generation results

$AI \rightarrow Sci$		ROUC	GE-1-F			BLE	URT		CosineSim				
	@1	@3	@5	@10	@1	@3	@5	@10	@1	@3	@5	@10	
Imitation	0.241	0.281	0.293	0.310	0.342	0.372	0.379	0.389	0.795	0.819	0.826	0.836	
Direct	0.227	0.251	0.256	0.254	0.352	0.379	0.388	0.392	0.822	0.840	0.845	0.850	
RAG $n = 1$	0.248	0.267	0.274	0.287	0.356	0.386	0.392	0.406	0.820	0.839	0.845	0.853	
RAG $n = 3$	0.243	0.272	0.283	0.288	0.355	0.385	0.397	0.403	0.820	0.836	0.841	0.851	
RAG $n = 5$	0.249	0.279	0.280	0.285	0.357	0.390	0.397	0.400	0.821	0.838	0.844	0.845	

Table 18: gpt-4o-2024-08-06 scientific problem link generation results

Link p		ROUG	GE-1-F			BLE	URT		CosineSim				
	@1	@3	@5	@10	@1	@3	@5	@10	@1	@3	@5	@10	
	All test data	0.290	0.297	0.305	0.314	0.417	0.432	0.440	0.444	0.887	0.894	0.897	0.900
$Sci \rightarrow AI$	Well-investigated	0.284	0.300	0.308	0.317	0.418	0.439	0.446	0.447	0.882	0.890	0.893	0.885
	Under-investigated	0.301	0.316	0.324	0.333	0.429	0.451	0.459	0.460	0.896	0.904	0.906	0.902
	All test data	0.255	0.267	0.266	0.276	0.387	0.395	0.402	0.407	0.818	0.829	0.838	0.845
$AI \rightarrow Sci$	Well-investigated	0.243	0.251	0.258	0.262	0.383	0.389	0.395	0.399	0.827	0.840	0.848	0.852
	Under-investigated	0.246	0.255	0.265	0.264	0.390	0.398	0.406	0.410	0.822	0.833	0.844	0.848

Table 19: LLM+RAG performances on text generation metrics.